

THE COLOR COMPUTER MONTHLY MAGAZINE

## Music, Games and Graphics in Celebration of the Season

Our Best Arcade Game Ever — It's a 50-Level Gold Mine!

Win Millions (of Microdollars) in Bill Barden's Pentomino Contest

A Talking Spelling Tutor

### Plus:

Prevent Screen Image Burn-In, Make Composition Writing Simple, Get Rid of Slow Graphics Scrolls, OS-9 Parameter Changes Made Easy, Etc.








# Season's Greetings

From all of us at The Rainbow









- 1-800-343-8124
- LOWEST POSSIBLE PRICES
- BEST POSSIBLE WARRANTY
- KNOWLEDGEABLE SALES STAFF
- TIMELY DELIVERY
- SHOPPING CONVENIENCE

CALEGIZAN)





#### Features

20 The Christmas Tree Puzzle Mike Moore Can you plant the royal Christmas trees as the king desires?

#### 28 Have a 🖘

Jazzy Christmas Val Burke Liven up those old melodies

#### 36 Solitaire, the ☞ Next Generation

George Quellhorst Adding color to Solitaire on the CoCo 3



#### 42 EduSpell

Samuel D. Johnson Developing a new talking spelling tutor

#### 100 What Disk Drive?

Jeremy Spiller Get more memory from your CoCo 3 without unplugging the disk drive

#### 58 For the Love 🕸 of Gold

Lee J. Chapel Enter an underground world containing 50 levels, strange creatures and elevating platforms, or create exciting screens of your own

#### 104 I Draw the Line William P. Nee

William P. Nee Part VI: Machine Language Made BASIC

108 Save that Screen! Paul E. Jones Prevent image burn-in

#### 112 The Singing Card 🕸

Rebecca Kastack Send your favorite CoCoist a musical holiday greeting

#### **Table of Contents**

December 1988 Vol. VII No. 5


> The cassette tape/disk symbols beside features and columns indicate that the program listings with those articles are on this month's RAINBOW ON TAPE and RAIN-BOW ON DISK. Those with only the disk symbol are not available on RAINBOW ON TAPE. For details, check the RAINBOW ON TAPE and RAINBOW ON DISK ad on Page 44.

116 All the Right Moves

Barry J. Mitchel Get rid of slow graphics scrolls

160 Parameter Changes Made Easy Steve Goldberg Take the drudgery out of changing parameters

58



4

Novices Niche

89 Holidays at the Hearth Peter E. Davies

90 Setting for One **Rick Cooper** 

90 **Keeping a Card Count** Ernie Thompson

91 Hacker, Beware Steve Knapik

92 News Flash! News Flash! Keiran Kenny

#### 92 And for My Next Trick . . . Paul Ruby, Jr.

93 **Play Your Piano** Gip Wayne Plaster

#### Departments

Advertisers Index	_192
Back Issue Info	_171
CoCo Cat	_ 41
CoCo Gallery	_ 26
Letters to Rainbow	_ 6
Racksellers	_190
Received & Certified	_142
Scoreboard	_122
Scoreboard Pointers	_124
Submitting Material	
to Rainbow	_188
Subscription Info	_163
Two Liner	_120

### Columns

144 **BASICally Speaking Bill Bernico** BASIC problems solved here 10

146

150

186

164

178

PRINT#-2

Editor's notes

Lawrence C. Falk

**Turn of the Screw** 

Tony DiStefano

Project expansion

Wishing Well

Hold that thought!

Richard A. White

Boot modifications

Barden's Buffer 🍣

KISSable OS-9

Better tools are here

Dale L. Puckett

The puzzling pentomino

William Barden, Jr.

Rainbowtech

Accessible Applications

Fred Scerbo

94 **BASIC Training** Joseph Kolar Shall we dance?

154 **CoCo Consultations** Marty Goodman Just what the doctor ordered

#### 148

**Delphi Bureau** Don Hutchison Answers to common questions and Don's database report

#### 158

Doctor ASCII **Richard Esposito** The question fixer

102

**Education Notes** Steve Blyn Time's up!

#### Product Reviews

Adventure in Lumeria/RTB Software	
AR-16 Serial Output Interface and RI-8 Relay /Electronic Energy Control, Inc.	
Bug Buster 2000/Tothian Software	138
The Entertainer/Aftamonow Software	
GCS File Transfer Utilities /Granite Computer Systems	130
Hall of the King Trilogy/Sundog Systems	134
Iron Forest/Diecom Products, Inc.	126
Legend Quest/Nick Bradbury	129
The Lyra Lybrary/Rulaford Research	133
MoneyMan II/Tothian Software	136
Super Pitfall/Activision	132
VIP Database III/SD Enterprises	129
Wildcard Copy/RVC Software	132
The Zapper/Alpha Software Technologies	138

THE RAINBOW is published every month of the year by FALSOFT, Inc., The Falsoft Building, 9509 U.S. Highway 42, P.O. Box 385, Prospect, KY 40059, phone (502) 228-4492. THE RAINBOW, RAINBOWfest and THE RAINBOW and RAINBOWfest logotypes are registered ® trademarks of FALSOFT, Inc. ● Second class postage paid Prospect, KY and additional offices. USPS N. 705-050 (ISSN No. 0746-4797). POSTMASTER: Send address changes to THE RAINBOW, P.O. Box 385, Prospect, KY 40059. Authorized as second class postage paid from Hamilton, Ontario by Canada Post, Ottawa, Ontario, Canada. ● Entire contents copyright ® by FALSOFT, Inc., 1988. THE RAINBOW is intended for the private use and pleasure of its subscribers and purchasers and reproduction by any means is prohibited. Use of information herein is for the single end use of purchasers and any other use is expressly prohibited. All programs herein are distributed in an "as is" basis, without warranty of any kind whatsoever. ● Tandy, Color BASIC, Extended Color BASIC and Program Pak are registered ® trademarks of the Tandy Corp. ● Subscriptions to THE RAINBOW are \$31 per year in the United States. Canadian rates are U.S. \$38. Surface mail to other countries is U.S. \$68, air mail U.S. \$103. All subscriptions begin with next available issue. ● Limited back issues are available. Please see notice for issues that are in print and their costs. Payment accepted by VISA, MasterCard, American Express, cash, check or money order in U.S. currency only. Full refund after mailing of one issue. A refund of 10/12ths the subscription amount after two issues are mailed. No refund after mailing of three or more magazines. magazines

#### The Rainbow

**Editor and Publisher** Lawrence C. Falk

Managing Editor Jutta Kapfhammer

Associate Editor Sue Fomby

Reviews Editor Lauren Willoughby Submissions Editor Tony Olive

Copy Editor Beth Haendiges

Technical Editors Cray Augsburg, Ed Ellers

Technical Assistant David Horrar

Editorial Assistants Wendy Falk Barsky, Sue H. Evans

**Contributing Editors** William Barden, Jr., Bill Bernico, Steve Blyn, Tony DiStefano, Richard Esposito. Martin Goodman, M.D., Joseph Kolar, Dale Puckett, Fred Scerbo, Richard White

Art Director Heidi Maxedon

Designers Sharon Adams, Teri Kays, Denise Webb

Typesetters Linda Stone Gower. Renee Hutchins

#### Falsoft, Inc.

President Lawrence C. Falk General Manager Bonnie Frowenfeld Asst. General Mgr. for Finance Donna Shuck Admin. Asst. to the Publisher Sarah Levin Editorial Director John Crawley Asst. Editorial Director Judi Hutchinson Senior Editor T. Kevin Nickols Director of Production Jim Cleveland Chief Bookkeeper Diane Moore Dealer Accounts Judy Quashnock Asst. General Manager For Administration Sandy Apple Word Processor Manager Patricia Eaton **Customer Service Manager Beverly Bearden Customer Service Representative Carolyn Fenwick** Development Coordinator Ira Barsky Chief of Printing Services Melba Smith Dispatch Michael Willis Business Assistants Laurie Falk, Vivian Turbeville **Chief of Building Security** and Maintenance Jessie Brooks Advertising Coordinator Doris Taylor Advertising Representatives Belinda Kirby, Kim Vincent Advertising Assistant Debbie Baxter (502) 228-4492 For RAINBOW Advertising and Marketing Office Information, see Page 192

Cover photograph copyright © 1988 by John R. Longino Art direction by Heidi Maxedon



#### Don't Leave Home Without It

#### Editor:

I just received my first subscription issue of RAINBOW. I desperately needed a subscription because I live in a small town. The nearest bookstore is an hour's drive away, and it doesn't carry RAINBOW.

Reading the October issue brought home what it means to miss issues. Several great programs and parts of fascinating continuing-series articles were included in the September issue, and I missed them. I also missed the June and July issues and read with dismay letters praising programs in those issues. In addition, the various columns always have tricks and fixes I can use. I missed three months of all this.

Let's not ignore the ads. How many ads for great programs, nifty hardware products and erudite books did I miss?

I believe the world's greatest invention (at least this month) is the back issue order card. The moral of all this is, of course, subscribe. I'm even considering a RAINBOW ON DISK subscription. It is amazing how much easier it is to type RUN" *filename*" than to type, and type, and type. Can I afford the subscription? Can I afford *not* to have it?

> David Smith Grand Portage, MN

#### **REVIEWING REVIEWS**

#### Editor:

Since we at SD Enterprises have taken over the VIP line of Color Computer software, we have uncovered a problem with the way some VIP programs work with slower disk drives. The VIP software does not allow sufficient time for some disk drives to come up to speed before reading or writing data.

This problem has been solved by restoring the delay built into Disk BASIC within the software. VIP Writer III Version 2.0 and VIP Database III do not have this problem.

New versions of the original VIP Writer, Speller, Database and Disk-Zap for the CoCo 1 and 2, which include this enhancement and additional features, are available for a small fee. See our ads for more details. Paul Anderson

#### SD Enterprises

#### **New Brand of Protection**

#### Editor:

I would like to respond to Wayne Montague's letter (October '88). He feels that the copy-protection scheme used on Kung-Fu Dude prevented him from booting the game. Unfortunately, this was true. Certain older drives and drives with extremely worn heads had problems with the timing routines needed to execute the game. These events were rare, but they did occur. Therefore, on all newer games (including Kung-Fu Dude), we have begun to use a different protection scheme that should be compatible with virtually every system.

I apologize to those who have had problems with the previous protection scheme. This particular problem should not rear its head again.

> Glen R. Dahlgren Sundog Systems

#### The Company Responds

Editor:

We at Second City Software would like to respond to Wayne Montague's letter to RAINBOW, October '88. Eric Wolf has upgraded his newspaper design system program, *CoCo Newsroom*. As of September 20 of this year, the upgrade is available.

As Mr. Montague stated, one of the biggest complaints with the newspaper design system was the inability to *exit* the Type-Up modular without powering down the system. Other complaints included inefficient program memory use and the lack of special features found in PC-compatible desktop publishing programs.

All of these complaints have been addressed and corrected in *Newspaper Plus*. One of the best features of *Newspaper Plus* is that it is completely compatible with all previous releases.

Second City Software's upgrade policy is as follows:

• Those who bought the newspaper design system from us may receive the update *free* of charge. All they must do is return their original program disk (not the backup copy), and we will replace it with Newspaper Plus. There is a \$2.50 charge for return postage.

• Anyone who purchased the program from another vendor will be charged a \$19.95 upgrade fee (plus \$2.50 for postage). They must send that vendor's original disk and original manual.

Second City Software has exclusive rights to *Newspaper Plus*, and effective October 15, we also gain exclusive distribution of all previous versions of the newspaper design system. This includes *The Newspaper* and *CoCo Newsroom*.

We at Second City Software are excited about the *Newspaper Plus* program. We will soon be submitting the upgraded version of the program to RAINBOW for a second look and review.

> David Barnes and Ed Hathaway Second City Software

#### A Difference in Versions

#### Editor:

I would like to thank the RAINBOW staff for reviewing *Syntrax 2.0* in the August issue. I would also like to respond to a few items in the review.

In the last sentence of his review, Mr. Ward mentions that if you have a CoCo 3, you should not purchase Syntrax 2.0, but wait for the new version, which would be specifically for the CoCo 3. While this may be the path to take, CoCo MIDI users may want to purchase Syntrax 2.0 (it runs on a CoCo 1, 2 or 3) for their MIDI studios. Syntrax 2.0 and the new version are substantially different in their approaches. Syntrax 2.0 caters to individuals who are not keyboard players; the notes can be entered manually from the computer keyboard or in step time from the synthesizer keyboard. Even though there is a real-time entry on Syntrax 2.0, the program is stronger in the other entry methods, which are preferred by non-keyboard users.

The new version will cater to keyboard players who would like to record in real time. The new version will also be capable of playing Syntrax 2.0 files along with the sequences recorded in real time. Syntrax 2.0, SynLib and the new version (as yet unnamed) make a strong combination to control most functions of the MIDI studio. Frank M. Cutolo

Intercomp Sound

#### **HINTS & TIPS**

#### Editor:

Anybody out there who owns a Modemfone 100 from Tandy and doesn't have the RS-232 pack, should use a terminal program (like *MikeyTerm*) and try this simple modification: Purchase a four-pin DIN plug (Cat. No. 274-007). Cut the Modemfone's plug and strip the wires. Solder the Modemfone's wires to the DIN plug as follows:

Pin 1 to blue wire

- Pin 2 to white wire
- Pin 3 to yellow wire
- Pin 4 to black wire
- You will not use the orange wire.

I tried this modification on my system, and it works fine.

Denis Guindon Kapuskasing, Ontario

#### **INFORMATION PLEASE**

Editor:

I have a CoCo 3 with a disk drive. I'm using OS-9 Level I Version 2.00 and OS-9 Level II. I have the programs OS9 Profile and Dynacalc. While Profile works on both



#### EASY COMMUNICATION

Full prompting and error checking. Step-by-step manual has examples. Scroll text backward and forward. No split words on screen or printout. Save, load, delete files while on line. Print, save all or any part of text. 300 or 1200 baud. All 128 ASCII characters. Works with D.C. Hayes or any modem. Screen widths of 32, 40, 42, 51, 64.

DISK VERSION SUPPORTS RS232 PAK, XMODEM and SPLIT SCREEN FOR PACKET RADIO.

Please hire the mentally retarded. They are sincere, hard working and appreciative. Thanks! Phyllis. AUTOTERM TURNS YOUR COLOR COMPUTER INTO THE WORLD'S SMARTEST TERMINAL! YOU'LL ALSO USE AUTOTERM FOR SIMPLE WORD PROCESSING & RECORD KEEPING EXTRA FEATURES ON COCO 3 DISK 80 char. screen, 2400 baud thru serial port.

95,000 to 475,000 character buffer.

+

#### + WORD PROCESSING

Editing is super simple with the cursor. Find strings instantly too! Insert printer control codes. Specify page size and margins. Switch quickly between word processing and intelligent terminal action. Create text, correct your typing errors; then connect to the other computer, upload your text or files, download information, file it, and sign-off; then edit the receive data, print it in an attractive format, and/or save it on file. Compatible with TELEWRITER.

CASSETTE \$29.95 DISKETTE \$39.95 Add \$3 shipping and handling MC/VISA/C.O.D.

Level I versions but not on Level II, Dynacalc works on both levels. Is there a patch to fix Profile? Also, both programs were designed with a 64K operating environment. Can they be patched to work in a 512K environment?

Andrew Martin 1702 Cochran Rd. Eastman, GA 31023

#### Where to Find a Caret

#### Editor:

Here are a few questions from a writer and a novice: In the program from "Creating Data Files" (March '88, Page 74), Line 40 includes this character: ^. What is this, and where is it on my CoCo keyboard?

Also, in the past year, I have seen a program in the THE RAINBOW that prints out a directory in a condensed form, so you can put it on a mailing label. I am unable to find this listing in any of my magazines. (The magazines seem to get up and walk away at times.) Does anyone know which issue contains this listing?

> Jarman Bryant 2452 N. 17th St. Milwaukee, WI 53206

The character to which you refer is known as a caret. To get this character on the CoCo's keyboard, press the up arrow key. While you will see an arrow on the screen, the computer will see  $\uparrow$ . The program that prints disk labels with up to 36 filenames and extensions is printed on Page 80 of the February '88 issue.

#### In 3D

#### Editor:

When I first saw Mr. Nee's July article on assembly language (Page 100), I immediately tried the examples. To my dismay, they didn't work because I was using *Disk EDTASM*, while Mr. Nee was using the ROM pack version. I wrote to the staff at RAINBOW, who forwarded my question to Mr. Nee. Mr. Nee's reply helped me to fix the problem. Thanks!

Now I have another question: Does anyone out there know how to make 3D pictures on the CoCo? I have the red and green glasses, but I can't get the colors right on my graphics. Any help would be appreciated.

> Andrew Ayers 5713 Akers Rd. Bakersfield, CA 93313

#### CoCo in the Classroom

#### Editor:

The world's best Color Computer needs help in the classroom. The CoCo has excellent word processing programs, but these are not supported with training sessions. Some Advanced system of keystroke macros lets you automate any activity, such as dial via modem, sign-on, interact, sign-off, print, save. Perform entire session. Act as message taker. At start-up, disk version can automatically set parameters, dial, sign-on, interact, read/write disk, sign-off, etc. Timed execution lets AUTOTERM work while you sleep or play. No other computer can match your COCO's intelligence as a terminal.

TOTAL AUTOMATION

PXE Computing 11 Vicksburg Lane Richardson, Texas 75080 214/699-7273

of the PCs have advanced in science by including programs that are used as scientific instrument data collectors. I have heard that there is such a program, *CC-Therm*, for the CoCo. Do you know anything about this or any other programs like it? I hope that a great computer like the CoCo gets some great science hardware and software. New and innovative programs and hardware are necessary to keep the CoCo in the forefront of the industry.

> Edgar Anthony 3478 Grafton Rd. Grafton, OH 44044

#### **REQUEST HOTLINE**

#### Editor:

In your July issue, you presented an article called "Erase All Trace" (Page 118) and the program *DiskOff*. I have been looking for a program to do what *DiskOff* does since I bought my disk drive. However, I have a CoCo 3. Can anyone offer a program similar to *DiskOff* for the CoCo 3?

I am also interested in seeing more CoCo 3 patches and programs offered in THE RAINBOW. It appears that one must go to the BBSs to get the patches I had hoped I would find in your magazine. I wish someone would offer programs with the power seen in some of the IBM software. We have the power in the CoCo 3, but I'm getting impatient waiting to see it unleashed. Finally, why don't you make winning CoCo Gallery pictures available on RAIN-BOW ON TAPE and DISK? I feel somewhat orphaned since RAINBOW has gotten involved with Delphi. It seems that the best place to look for information is in a BBS rather than THE RAINBOW. I'd sure like to see THE RAINBOW aimed toward the reader and not the modem.

> Bob Kult II 2800 S. Apple Ave. Marshfield, WI 54449

Jeremy Spiller has produced a modified version of DiskOff for the CoCo 3, called DiskOff 3. (See "What Disk Drive?" Page 100 of this issue.) THE RAINBOW does not include CoCo Gallery winners on RAINBOW ON TAPE and DISK because the length of these graphics programs would force us to use two disks or tapes, raising the subscription price significantly.

#### Looking for One Program That Does It All

Editor:

I have been a Color Computer owner since 1982 and was among the first in my area to purchase a CoCo 3. I enjoy my machine and have purchased a number of programs to increase its utility. However, I have a problem with the state of CoCo software. First, let me list a few CoCo packages and their virtues:

Telewriter-6/128: a user-friendly word processor; Sideways: prints out wide spreadsheet documents; Textform: allows doublecolumn printing; Ultra-Editor: full screen editing, with more than one file in memory at a time; Spell-n-Fix: spelling checker; Merge'n Mail: database and mail merge; Hi-Res III Screen Commander: displays all possible character types; CoCo Max III: graphics; Calligrapher: a variety of fonts; Picture Perfect: universal printer driver.

With all these great packages, what is my complaint? They aren't integrated into one program. If the unique features of each of these packages could be combined, we could print normal, wide or double-columned documents, mix fonts, check spelling, import graphics, etc., and have true WY-SIWYG page previews. I would be willing to pay more than the price of the individual programs combined for this ability.

No program package on the market can do everything the packages I listed could do together. Please don't tell that this can't be done. We have the individual programs; we need to put them all together. Until we do, our software will remain years behind IBM and decades behind Macintosh, Amiga, etc. Michael Strong

> P.O. Box 39 Ypsilanti, MI 48197

#### **KUDOS**

#### Editor:

I've owned my Color Computer for three years, and in those three years, I've purchased a lot of software from Radio Shack. I thought this was my only source until a friend loaned me a copy of THE RAINBOW. I've purchased excellent products from at least four of your advertisers and have been very pleased. I was impressed with one company in particular: T&D Software. It made prompt delivery to Canada and offered a variety of good programs. Keep up the good work!

> Ron Woodruff Ottawa, Ontario

#### **Good Prices and Good Service**

#### Editor:

We usually accept that getting an exceptionally low price on a standard item means that we won't get much service with it. But this does not have to be so, and one of your advertisers just proved that to me.

I recently ordered a CoCo 3 by phone from MicroWorld, whose price was significantly lower than any other I could find. Mark, who took my order, explained that my Multi-Pak Interface could be upgraded by replacing one part — thus avoiding the purchase of a new one. When I asked about installation, he quoted a price so low that I though I had misheard him. I mentioned that I was having some problems with either my Multi-Pak or my computer. When I received my upgraded Multi-Pak from MicroWorld, I also got a note from the technician who had tested my Pak for three hours and had found nothing wrong with it. There was no charge for the testing. Don't you think MicroWorld deserves a pat on the back? I do.

> Dr. Hugo D. Spatz Port Charlotte, FL

#### To the Rescue

#### Editor:

First I would like to comment on a letter in the August '88 issue from a gentleman who had outgrown THE RAINBOW. I am 32 years old, and I hope to never outgrow the magazine that adds so much enjoyment to my hobby.

Second, I must acknowledge Zebra Systems, which has put forth exceptional effort in customer satisfaction. I purchased a copy of *CoCo Graphics Designer* from a Canadian supplier. I could not get the program to run after the initial start-up screen, so I contacted the company from which I had purchased the program. I was told that I could wait a few weeks until a new version arrived. I then phoned Zebra Systems and all my problems disappeared, when a copy of the latest version of the software arrived that same week. The program I received works perfectly. Thanks Zebra Systems for a job well done.

Stephen Duff Edmonton, Alberta

#### **Unmixed Order**

#### Editor:

Out of all the companies advertised in your magazine that I have dealt with, Dr. Preble's Programs has been the best to work with. Recently, there was a mix-up about my order. When I called the company, I talked with Bonnie. She was cooperative and understanding. When I had trouble with a piece of hardware, the people at Dr. Preble's Programs were easy to deal with. Keep up the good work.

> Denver Page Waitsburg, WA

#### **BACK TALK**

#### Editor:

The article, "Assembly Language for the Complete Novice," by William Barden, Jr., [September '88, Page 150] was a fine introduction to assembly language programming of the CoCo. However, the article can be faulted at the end where books containing further information are recommended. The recommended books are either no longer in print or don't address any of the CoCo components other than the 6809.

The glaring omissions to the recommended books are Assembly Language Programming for the CoCo and the CoCo 3, published by TEPCO. These not only describe all the 6809 instructions and provide examples, but also describe the other components such as the VDG, SAM, joystick, GIME, etc. They are also immediately available and can be ordered as advertised in RAINBOW.

> Laurence Tepolt TEPCO Portsmouth, RI

THE RAINBOW welcomes letters to the editor. Mail should be addressed to: Letters to Rainbow, The Falsoft Building, P.O. Box 385, Prospect, KY 40059. Letters should include the writer's full name and address. Letters may be edited for purposes of clarity or to conserve space.

Letters to the editor may also be sent to us through our Delphi CoCo SIG. From the CoCo SIG> prompt, type RAI to take you into the Rainbow Magazine Services area of the SIG. At the RAINBOW> prompt, type LET to reach the LETTERS> prompt and then select Letters for Publication. Be sure to include your complete name and address.



### Word Power 3.2

"... friendly...amazing execution speed...much easier to use than VIP software & 2 other word processing systems I've tried...very user-friendly...massive text storage capacity ...highest among word processors..." - Rainbow Oct. 88 Review for Word Power

More Versatile • More Powerful With Spooler • Calculator • Split-Screen • 2-Column Printing

Unparalleled Power packed in this 100% ML Word Processor written from scratch for the CoCo 3! No other word processor offers such a wide array of features that are easy to learn & use.

#### **DISPLAY & SPEED**



Word Power 3.2 runs at double-clock speed and uses the **true 80-column display** with lowercase instead of the graphics screen. The result is lightning fast screen reformatting and added speed! All prompts are displayed in

plain English in neat colored windows. The current column number, line number, page number, percentage of free memory is displayed at all times. Even the **page break** is displayed so you know where one page ends and the other begins. The Setup program allows you to change fore/background colors as well as (in)visible carriage returns. Word Power 3.2 can be used with RGB/Composite/Monochrome monitors as well as TV.

#### MAXIMUM MEMORY

ARTA
HAN W
ATT A
\$711

Word Power 3.2 gives you over 72K on 128K and over 450K on 512K CoCo 3 for Text Storage - more memory than any other CoCo word-processor. Period.

**EFFORTLESS EDITING** 

Word Power 3.2 has one of the most powerful and user-friendly full-screen editor with word-wrap. All you do is type. Word Power takes care of the text arrangement. The unique Auto-Save feature saves text to disk at regular intervals for peace of mind.

Insert/Overstrike Mode (Cursor Style Changes to indicate mode); OOPS Recall during delete; Type-ahead Buffer for fast typers; Key-Repeat (adjustable); Key-Click; 4-way cursor and scrolling; Cursor to beginning/end of text, beginning/end of line, top/bottom of screen, next/previous word; Page up/down; Delete character, previous/next word, to beginning/end of line, complete line, text before/after cursor; Locate/Replace with Wild-Card Search with auto/manual replace; Block Mark, Unmark, Copy, Move & Delete; Line Positioning (Center/Right Justified); Set/Reset 120 programmable tab stops; Word-Count; Define Top/Bottom/Left/Right margins & page length. You can also highlight text (underline-with on-screen underlining, bold, italics, superscripts, etc.). Word Power even has a **HELP** screen which an be accessed any time during edit.

#### SPLIT-SCREEN EDITING

Splits the screen in half so you can view one portion of your text while you edit another. You'll love it!

#### MAIL-MERGE



Ever try mailing out the same letter to 50 different people? Could be quite a chore. Not with Word Power 3.2! Using this feature, you can type a letter, follow it with a list of addresses and have Word Power print out personalized letters. It's that easy!

#### 

All Word Power 3.2 orders shipped by UPS Next Day Air at no extra charge within the Continental US. Offer good thru January 15, 1989.

#### To Order & for info on FREE Gifts: Refer to Page 17 of our 6-page Ad series (Pgs. 9-17)

Credit Card Toll Free Orderline 1-800-654-5244 (9am-8pm 7days/week) Order Status, Info, Technical Info: 716-383-8830

#### CALCULATOR

Pop-up a 4-function calculator while you edit! Great for tables!

#### SAVING/LOADING TEXT

Word Power 3.2 creates ASCII format files which are compatible with almost all terminal/spell-checking & other word-processing programs. Allows you to Display Free Space, Load, Save, Append & Kill files. The ARE YOU SURE? prompt prevents accidental overwriting & deletion. You can select files by simply cursoring through the disk directory. Supports double-sided drives & step-rates.

#### PRINTING

Word Power 3.2 drives almost any printer (DMP, EPSON, GEMINI, OKIDATA, etc). Allows options such as baud rates, line spacing, page/print pause, partial print, page numbering/placement, linefeeds, multi-line headers/footers, right justification & number of copies. The values of these parameters & margins can be changed anytime in the text by embedding Printer Option Codes. The WHAT YOU SEE IS WHAT YOU GET feature allows you to preview the text on the screen as it will appear in print. You can view margins, page breaks, justification & more.

#### PRINT SPOOLER

Why buy a hardware Print Spooler? Word Power 3.2 has a builtin Spooler which allows you to simultaneously edit one document & print another.

#### **TWO-COLUMN PRINTING**

This unique feature allows you to print all or portion of your text in two columns! Create professional documents without hours of aligning text.

#### SPELLING CHECKER



Word Power 3.2 comes with spelling checker/dictionary which finds & corrects mistakes in your text. You can add words to /delete words from dictionary.

#### PUNCTUATION CHECKER

This checker will proofread your text for punctuation errors such as capitalization, double-words, spaces after periods/commas, and more. Its the perfect addition to any word processor.

#### DOCUMENTATION

Word Power 3.2 comes with a well-written instruction manual &



reference card which makes writing with Word Power a piece of cake! Word Power 3.2 comes on an UNPROTECTED disk and is compatible with RSDOS. Only \$79.95

(Word Power 3.1 owners can get Word Power 3.2 Upgrade FREE by sending proof of purchase & \$5.00 to cover S&H costs & instructions)



#### PRINT#-2,



# A Season for Reflection

hen I sit down to write this column, there is almost always something on my mind that pretty much gets to be the subject of the month. Frankly, because there are so many issues, so many rumors, so many interesting developments in the CoCo Community, it seems there is always something to talk about.

I guess what I say here in THE RAINBOW is of some interest. Our surveys of your reading attitudes show that this column is one of the better-read parts of the magazine. That surprises me a bit, partly because I almost never read "editor's columns" in general-purpose magazines and partly, of course, because I sometimes really do wonder if what I am saying is relevant to the CoCo Community.

Perhaps another reason is that we've always tried to keep THE RAINBOW from being an "issues" magazine. By that, I mean we strive to have not "learned articles" by "experts" so much as practical things that you can do and use with your CoCo. I've gotten a number of magazines like that, and I always find they leave me with a taste for something more.

So, to a large extent — except for an article or short series here and there — THE RAINBOW has always tried to be a user's magazine. But I do think there is a place for some commentary on "the issues," and I've tried to do that here.

This being the December issue, I thought it might be appropriate to look back on 1988. Business here at THE RAINBOW is growing. We're pleased with our circulation, we're seeing a number of new people and companies becoming involved in advertising, we've done some things internally to strengthen Falsoft. We're also at work on several new projects you will be hearing about in 1989 that we hope will enhance your use and enjoyment of your CoCo. After all, that's what we are all about.

On a personal level, the wedding of my daughter Wendy and Ira Barsky in July certainly was a highlight of the year for all of us. Of course, as in any year, not all the events that 1988 brought were as joyous as that one, but in the midst of it all, there have been friends, family and associates here, and — from many of you who heard one thing or another — encouraging cards, notes and even messages on Delphi. I've really been touched by that sense of true Community — after all, that's what *living* is all about.

I'm confident that 1989 will be a good year for all of us. I hope you look forward to it as much as I do. And in the meanwhile, all of us here at Falsoft extend our heartiest wishes for a happy holiday season to each of you.

X-10

Best Desktop Publishing / Document Creator for the CoCo 3. Features Pull Down Menus, What You See Is What You Get, UNDO, integrated text & graphics capability, multiple fonts & more. Graphics can be imported from CoCo Max I,II,III, MGE, MGF, 5 Level DS-69, PMODE 4, HSCREEN 2/3 pictures. Supports: 105/130, DMP EPSON MX/FX/RXLX/ Gemini 10 Series, CGP-220 and OKI-92. Only \$79.95



Create distinctive bright yellow diamond shaped car signs. Includes 2 resuable clear plastic sign holders with suction cups, and 50 sheets of bright yellow fanfold paper. Printer Requirements are the same as for the CoCo Graphics Designer. Only \$29.95

Font Disk #1,#2 for CoCo Graphics Designer: \$19.95 each

#### GAMES

(Disk only)

(CoCo 1,2 & 3 except where mentioned)

WARRIOR KING (CoCo 3): \$29.95 IN QUEST OF STAR LORD(Animated Graphics Adventure

for CoCo 3): \$34.95 Hint Sheet: \$3.95 HALL OF THE KING 1,2,3: \$29.95 Each Trilogy: \$74.95 FLIGHT 16: \$34.95 P-51 MUSTANG SIMULATION: \$34.95

WORLDS OF FLIGHT: \$34.95 PYRAMIX(Cubix for CoCo 3): \$24.95

**KUNG FU DUDE: \$24.95 CHAMPION: \$19.95** WHITE FIRE OF ETERNITY: \$19.95

**OUEST FOR THE SPIRIT STONE** (CoCo 3): \$18 WARGAME DESIGNER (CoCo 3): \$29

TREASURY PACK#1: Lunar Rover Patrol, Cubix, Declathon, Qix, keys of Wizard, Module Man, Pengon, & Roller Controller.Only \$29.95

TREASURY PACK #2: Lancer, Ms. Gobbler, Froggie, Madness & Minotaur, Ice Castles, Galagon, Devious. Only \$29.95 SPACE PAC: Color Zap, Invaders, Planet Invasion, Space Race, Space War, Galax Attax, Anaroid Attack, Whirlybird, Space Sentry & Storm Arrows. Only \$29.95

WIZARD'S CASTLE: A hi-res graphics adventure game filled with traps, tricks, treasures. Only \$19.95

CLASSIC PAK: Treasury Pack 1, 2, Space Pac & Wizards Castle: Only \$59.95



#### By Prakash Mishra

An excellent Circuit Schematic Design Software Package for CoCo 3. Features:

- \* Runs in 640x192 at 1.8 Mhz
- \* Pull Down Menus
- \* Keyboard/Mouse/Joystck Support
- **Composite/Monochrome** RGB/ **Monitor Support**
- \* 72 Modifiable Symbols
- \* Multiple Hi-Res Fonts
- \* Multiple UNDO Command
- \* Symbol Rotate/Line/Box Draw
- \* Supports 3 Layers of Circuits
- \* Powerful Screen Print Command
- **DMP/Gemini/Epson Printers**
- \* Complete Documentation





#### RSB

A Revolutionary Program that allows you to use Basic Programs from OS9!

OS9 Level 2 is the future of the CoCo. Unfortunately, most Basic Programmers are "afraid" of using OS9 because it is completely different from Basic.

Introducing RSB from Burke & Burke. It converts RS-DOS into an OS9 "shell" and allows you to program in Basic from under OS9! You can even take advantage of the OS-9 "builtin" windows to run several BASIC programs at once! And RSB always runs at the full 2 Mhz speed of the CoCo!

If you're new to OS9 or you simply want to take advantage of the advanced features of the OS9 operating system, RSB is for you. Req. OS9 L II. Only \$39.95

More OS9 utilities from the people that brought you the fantastic RSB!!

Wild & MV Version 2.0:Use "wildcards" with OS9. Only \$19.95 EZGen Version 1.02: Powerful OS9 bootfile editor. Only \$19.95

#### **XENOCOPY-PC**

An amazingly versatile program that allows you to Format/Duplicate / Read/ Write disks from over 300 different computers. For example you could trans-fer programs between CoCo, IBM, PC-DOS, TRS-80 Model 3, TRS-80 Model 4, TRS-80 Model 100, Xerox 820, Zenith, Kaypro II, Novell , NEC DOS and much much more!! Send for FREE List. Requires an IBM Compatible with 2 drives. Disk \$79.95.

#### 512K BACKUP LIGHTNING

for

(From Colorventure) The ultimate CoCo 3 disk copying utility!! Reads your master diskette once and then makes as many copies as you want. It automatically formats an un-formatted disk while copying! Supports 35, 40 or 80 track drives with various step rates. A must for any disk user!! Only \$19.95

#### PRINTER LIGHTNING

(From Colorventure) Never wait for your printer again !! This Print Spooler allows you to print to your printer and simultaneously continue with your programming. No need to wait for those long printouts! Disk Only \$19.95

#### BASIC FREEDOM

A Full Screen Editor for Basic Programs!! A Must for anyone who writes Basic Programs. Only \$24.95

#### **VOCAL FREEDOM**

Turn your computer into a digital voice / sound recorder. Produces natural voices/ sound effects. Req. inexpensive RS Amplifier (#277-1008) & any microphone. Only \$34.95

#### HACKER'S PAC

DICOVER

AMERICAN

Allows you to incorporate voices created by Vocal Freedom into your own Basic and ML programs. Only \$14.95

**MICROCOM SOFTWARE** To Order & for info on FREE Gifts: Refer to Page 17 of our 6-page Ad series(Pgs. 9-17)

Credit Card Toll Free Orderline 1-800-654-5244 (9am-8pm 7days/week)

VISA

Order Status, Info, Technical Info: 716-383-8830

# A Great Holiday Gift Idea!

### **RAINBOW Binders**



#### **Distinctive, Durable RAINBOW Binders**

THE RAINBOW is a vital resource to be referred to again and again. Keep your copies of THE RAINBOW safe in our quality, distinctive binders that provide complete protection.

These attractive red vinyl binders showcase your collection and ensure your RAINBOWS are in mint condition for future use. Each binder is richly embossed with the magazine's name in gold on the front and spine. They make a handsome addition to any room.

#### Put an End to Clutter

Organize your workspace with these tasteful binders. Spend more time with your CoCo and eliminate those frustrating searches for misplaced magazines.

A set of two binders, which holds a full 12 issues of THE RAINBOW, is only \$13.50 (plus \$2.50 shipping and handling).

#### **Special Discounts on Past Issues**

To help you complete your collection of THE RAIN-BOW, we're offering a **special discount on past issues** of the magazine.

When you place an order for six or more back issues of THE RAINBOW at the same time you order binders, you are entitled to \$1 off the regular back issue price. To order, please see the "Back Issue Information" page in this issue.

#### **Know Where to Look**

You may purchase the "Official And Compleat Index To THE RAINBOW" for \$1 when you purchase a set of binders. This comprehensive index of RAINBOW's first three years (July 1981 through July 1984) is usually priced at \$2.50.

#### YES. Please send me \_\_\_\_\_ set(s) of RAINBOW binders



#### Take advantage of these special offers with your binder purchase:

Save \$1 off the single issue cover price for back issues. Minimum order of 6 magazines. Please enclose a back issue order form from a recent issue indicating magazines wanted.

\_ Purchase the "Official and Compleat Index to THE RAINBOW" for \$1. (Regular price \$2.50.)

(These offers good only with the purchase of a RAINBOW binder set)

Name			
Address			
My check	in the amount	of is end	closed. (In order to hold down costs, we do not bill.)
Charge to:	U VISA	MasterCard	American Express
			Expiration Date

#### Mail to: Rainbow Binders, The Falsoft Building, P.O. Box 385, Prospect, KY 40059.

Binders are \$13.50 per two-binder set plus \$2.50 shipping and handling. If your order is to be sent via U.S. mail to a post office box or foreign country, please add \$2. Kentucky residents add 5% sales tax. U.S. currency only, please. In order to hold down non-editorial costs, we do not bill.

For credit card orders call (800) 847-0309, 8 a.m. to 5 p.m. EST All other inquiries call (502) 228-4492.

### **COCO 3 UTILITIES GALORE**

(CoCo 2 Versions Included where specified)

### SUPER TAPE/DISK

\* Disk-to-Disk Copy \* Tape-to-Disk Copy

\* Tape-to-Disk Auto Relocate

\* Disk-to-Tape Copy \* Tape-to-Tape Copy Copies Basic/ML/Data Files. CoCo 1,2 or 3. Req. min. 64K Disk System. Disk Only **\$24.95** 

#### COCO CHECKER

Something possibly wrong with your CoCo? CoCo Checker is the answer. Will test your ROMs, RAMs, Disk Drives & Controller, Printer, Keyboard, Cassette, Joysticks, Sound, PIAs, VDG, Internal Clock Speed, Multi-Pak Interface and more! Only **\$24.95** 

#### DISK UTILITY 2.1A



A multi-featured tool for USER FRIENDLY disk handling. Utilize a directory window to selectively sort, move, rename & kill file entries. Lightning fast Disk I/O for format, copy & backup. Single key execution of Basic/ML programs. This will become your MOST USED program !! CoCo 1,2 or 3. Req. Min. 64K. Disk Only **\$24.95** 

#### MAILLIST PRO



The ultimate mailing list program. Allows you to add, edit, view, delete, change, sort (by zipcode or name) and print labels. Its indispensible!! Disk **\$19.95** (CoCo 2 version included)

#### DISK LABEL MAKER

Allows you to design professional disk labels! Allows elongated, normal and condensed format for text. Double Strike, Border Creation, and multiple label printing. Its a MUST for any user with a disk drive. Supports DMP 105/106/110/120/ 130/430, GEMINI, STAR, EPSON and compatibles. (CoCo 2 version included). Only **\$19.95** 

### COCO UTIL II COCO.DOS

(Latest Version): Transfer CoCo Disk files to IBM compatible computer and vica-versa. Requires 2-Drive IBM Compatible. Disk **\$39.95** 

#### **RGB PATCH**

Displays most games in color on RGB monitors. CoCo 3 Disk **\$24.95** 

### MICROCOM SOFTWARE

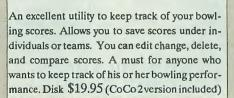
MS-DOS

#### 



Why bother with balancing your checkbook? Let the CoCo do it for you. Allows you to add, view, search, edit, change, delete and printout (in a table/individual entry format) checkbook entries. Updates balance after each entry. Allows files for checking, savings, and other accounts. Disk \$19.95. (CoCo2version included)

#### BOWLING SCORE KEEPER



#### VCR TAPE ORGANIZER

Organize your videotapes with this program. Allows you to index tapes by title, rating, type, play time and comments. Also allows you to sort titles alphabetically & view/print selected tapes. If you own a VCR, this program is a MUST!! Disk \$19.95 (CoCo 2 version included)

#### COCO 3 SCREEN DUMP

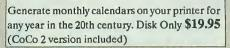
Fortonta

32, 40, 80 column text dump, PMODE 4 Graphics Dump. Single Keystroke Operation allows you to take snapshots of your screens even when programs are running! Works on DMP's, Epson, Gemini and compatibles. CoCo 1, 2 and 3. Disk **\$24.95** 

#### HOME BILL MANAGER

Let the CoCo keep track of your bills. Allows you to enter bills under various categories and reminds you when they are due. Disk \$19.95

#### CALENDAR MAKER



#### ADOS 3

VISA

Advanced disk operating system for CoCo 3. Comes on disk and is EPROMable!! Disk \$34.95. ADOS (for CoCo 1,2): \$27.95

MasterCord

### OS9 LEVEL II

#### OPERATING SYSTEM

Only \$89.95

#### MULTI-VUE

Only \$54.95

#### WIZ

OS9 Level II Terminal Package with 300-19200 baud rate and windowing capability. Requires 512K and RS-232 Pack. Only **\$79.95** 

#### DYNASTAR

Best OS9 Editor/Word Processor Text Formatter. Has Keyboard Macros, supports terminals & windows simultaneously, configurable, auto-indent for C/Pascal programming, mail-merge. New Manual makes it easier than ever. Only \$149.95. Dyna-Spell \$49.95. Both Dynastar and Dynaspell: Only \$174.95 DYNACALC OS-9

Excellent spreadsheet for OS-9 users. Only \$99.95

#### **OS9 LEVEL II BBS**

BBS program that supports multiple users and sysop definable menus. Includes the following: Tsmon, Login, Chat, Message Retrieval, Mail Retrieval, Uloadx, Dloadx, and much more! Req. 512K. New Version! Only **\$29.95** 

#### **GSC File Transfer Utilities**

Now you can transfer files to and from PC (MS DOS), RSDOS and FLEX disks into your CoCo (OS9) system. Options: Single/Double sided disks, 40/80 tracks, 8/9 sectors & more! Req. OS9 (Level 2 for MultiVue version), 2 drives, SDISK/SDISK 3. Standard Version: \$44.95; MultiVue Version: \$54.95

#### PC-Xfer UTILITIES

Programs to format and transfer files to/from MS DOS diskettes on CoCo Under OS9 Level 1 and 2. Requires SDISK or SDISK 3. Only **\$44.95 SDISK 3** 

Standard disk drive module replacement allows full use of 40/80 track double-sided drives. Req. OS9 Level II. Only **\$29.95. SDISK: \$29.95** 

#### **OS9 LEVEL II RAMDISK**

Lightning Fast Ramdisk with Auto-Formatting. A must for any OS9 Level II user. Req 512K. Only \$29.95

To Order & for info on FREE Gifts: Refer to Page 17 of our 6-page Ad series(Pgs. 9-17)

Credit Card Toll Free Orderline 1-800-654-5244 (9am-8pm 7days/week)

Order Status, Info, Technical Info: 716-383-8830





(For 128K & 512K Computers)

From the authors of Word Power 3.2, the best-selling Word Processor for CoCo 3, comes a revolutionary programming tool!

Do you have a 128K or 512K CoCo 3? Are you being told that you could only use 22K from Basic?? Don't believe it!!

Lets face it. You bought your CoCo 3 so you could get better graphics, more speed and more MEMORY. Unfortunately as it comes, the CoCo 3 only allows you to use 22K for Basic Programs. A big disappointment for Basic Programmers.

Introducing the revolutionary 512K Basic. It gives you up to 80K Basic program/variable space (64K for Basic Program/16K for variables) on a 128K CoCo and over 400K (384K Basic Program Space & 16K Variable Space) on a 512K CoCo! There are no new commands to remember and approximately 90-95% of the existing Basic Software will run without any modifications. 512K Basic is completely transparent to the user. You won't even know its there until you realize that you were able to type in a massive Basic program without the dreaded ?OM Error. And 512K Basic will even run at double clock-speed and automatically slow down for printer and disk operations.

Step up to 512K Basic. It's the tool you need to tap the full potential of your CoCo 3. 512K Basic Requires a 128K or 512K CoCo 3 with a disk drive. OS9 is NOT required. Only \$39.95

#### 512K Upgrades for CoCo 3.

(Only \$160 with purchase of 512K Basic) Fully assembled, tested and ready to be shipped now. Comes

- with \$100 worth of 512K Software: • 512K Backup Lightning • 512K Print Spooler
- 512K Memory Test 512K Ramdisk

• OS9 Level II Ramdisk.

No soldering. Comes with all instruction manuals. 90 day warranty, Only \$188

**OK Upgrade Board: \$39.95** 

#### **KEYBOARDS**, ETC.

**KEYBOARD EXTENSION CABLE:** Move your keyboard away from the computer & type with ease. Use your existing

keyboard with this cable or leave your present keyboard in- & tact and use a second keyboard. Only \$39.95.



Cable with CoCo 2 Keyboard: \$49.95 Cable with CoCo 3 Keyboard: \$69.95 CoCo 3 Keyboard (with free FUNCTION KEYS software value \$14.95):\$39.95 CoCo 2 Keyboard: \$19.95

#### ACCESORIES

5 1/4" DS/DD Disks: \$.40 each 3 1/2" DS/DD Disks: \$1.49 each 5 1/4" Disk Case (for 70 disks): \$9.95 3 1/2" Disk Case (for 40 disks): \$7.50

Curtis Printer Stand: \$19.95 Surge Supresser Strip w/ 6 outlets: \$14.95 Curtis Static Mat: \$24.95



NX1000 Color Ribbon: \$12.95 NX1000 Black Ribbon: \$8.50 Seikosha. EPSON. DMP. Panasonic, Okidata, Gemini Ribbons: \$8.50 each

#### COMMUNICATIONS **EXTRAVAGANZA**

1) Avatex 1200e Modem: Fully Hayes compatible 300/1200 w/ speaker, Auto-Dial/Answer/Redial.

2) MODEM CABLE: 4 pin/DB 25 (Reg. \$19.95)

3)Autoterm Software: (Reg \$39.95)

4)FREE Compuserve Offer & Acess Time 5) UPS 2nd Day Air Shipping

Excellent picture quality/resolution! \$34.95

**RGB** Analog Extender Cable:\$19.95

**3-POSITION SWITCHER: \$37.95** 

VISA

VIDEO CLEAR: Reduce TV interference. \$19.95

MODEM CABLE:4 pin to DB25.Only \$19.95

**HI-RES JOYSTICK INTERFACE: \$11.99** 

InsterCourt

AMERICAN


DIJCOVER

SONY Monitor Cable: \$29.95

Only \$129.95 With Avatex 2400e instead of 1200e: \$229.95

Avatex 1200e Modem Only: \$85 Avatex 2400e Modem Only: \$189

CABLES



64K Upgrade for 26-3134 A/B CoCo II: \$39.95

(Free 64K Software incl. with 64K Upgr.)

UDS AIR

To Order & for info on FREE Gifts: Refer to Page 17 of our 6-page Ad series(Pgs. 9-17)

MICROCOM SOFTWARE

Cable: \$24.95

\$29.95

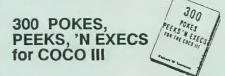
\$18.95

DS69, etc. \$27.95

Credit Card Toll Free Orderline 1-800-654-5244 (9am-8pm 7days/week) Order Status, Info, Technical Info: 716-383-8830

#### **Books That Can Launch A 1000 Programs!!**

Pokes, Peeks and Execs are your guides into the jungle of computer programming. These commands give you the power of Machine Language without leaving the security of BASIC. Each book is a collection of "inside" information, with explanations and examples to help you immediately put it to use. Everyone from the novice to the professional will find these handy books a wealth of information.



- \*40/80 column Screen Text Dump \*Save Text/Graphics Screen to Disk
- \*Command/Functions Disables
- \*Enhancements for CoCo3 BASIC
- \*128K/512K RAM Test Program
- \*HPRINT Character Modifier

Only \$19.95

#### **500 POKES** PEEKS,'N EXECS

\*Merge two BASIC programs

\*Autostart your BASIC programs \*Disable Color BASIC/ECB/Disk BASIC commands \*Disable Break Key/ Clear Key/ Reset Button \*Generate a Repeat-key \*Transfer ROMPAKs to tape \*Set 23 different GRAPHIC modes

\*And much much more!!! For CoCo 1,2 and 3. Only \$16.95 ALL 3 BOOKS for \$39.95

#### **SUPPLEMENT TO 500** POKES, PEEKS, 'N EXECS

200 additional Pokes, Peeks and Execs (500 Pokes Peeks 'N Execs is a prerequisite) \*ROMPAK transfer to disk

\*PAINT with 65000 styles

**COCO LIBRARY** 

- \*Use of 40 track single/double sided drives
- \*High-speed Cassette Operation

\*Telewriter, CoCo Max enhancements \* Graphics Dump (for DMP printers) /Text Screen Dump

For CoCo 1,2 or 3. Only \$9.95

#### UNRAVELLED SERIES

An invaluable aid for Basic and Machine Language programmers, these books provide a complete disassembly and annotated listing of the BASIC/ECB and Disk ROMs. These listings give complete, uninterupted memory maps of the four ROMs. Gain complete control over all versions of the color computer.

EXTENDED COLOR BASIC UNRAVELLED: COLOR BASIC and EXTENDED BASIC ROM Disassembly: \$39.95 DISK BASIC UNRAVELLED: DISK BASIC ROM 1.1 and 1.0 Disassembly : \$19.95

**BOTH ECB AND DISK BASIC UNRAVELLED: \$49.95** SUPER EXTENDED BASIC UNRAVELLED: SUPER EX-**TENDED BASIC ROM Disassembly for CoCo 3. \$24.95 COMPLETE UNRAVELLED SERIES (all 3 books): \$59.95** 

#### **OTHER SOFTWARE ...**

COCO MAX III (with hi-res interface): \$79.95 COCO MAX II: Disk \$77.95 Tape \$67.95 MAXFONTS #1,.#2,#3,#4: Disk \$19.95 Each NX1000 Rainbow Driver for CoCo Max III: \$19.95 MAXPATCH: Run COCO MAX II on COCO 3. \$24.95



EDT/ASM 64D: Editor-assembler (specify 1,2,3) \$59.95 SOURCE: CoCo Disassembler \$34.95 SOURCE III: \$49.95 CBASIC: Best Basic compiler \$149.95 CBASIC III: \$149.95

TELEWRITER 64 (COCO 1&2) :Best Word Processor for CoCo 1 & 2. Disk \$57.95 Tape \$47.95

AUTOTERM: Universal modem software Disk \$39.95 Cas \$29.95

PRO-COLOR FILE **\*ENHANCED\*:** Multi-feature Database \$59.95 PRO-COLOR FORM & DIR: Forms/directories for PCF.

\$24.95 SIDEWISE: Print ASCII files sideways \$24.95

MICROCOM SOFTWARE

CoCo 3 Service Manual: \$39.95 CoCo 2 Service Manual: \$29.95 Inside OS9 Level II: \$39.95 Rainbow Guide To OS9 Level II: \$19.95 Rainbow Guide To OS9 II (disk): \$19.95 Complete Guide To OS9 (Level 1): \$19.95 Complete Guide To OS9 (2 Disk): \$29.95 CoCo 3 Secrets Revealed: \$19.95 Basic Programming Tricks: \$12.95 Assembly Language Programming(tepco): \$18 Addendum For CoCo3 (tepco): \$12

Color Computer Disk Manual (with ref card): \$29.95

#### WINDOW MASTER

DIJCOVER

The hottest program for your CoCo 3!! Imagine using Windows, Pull-Down Menus, Buttons, Icons, Edit Field, and Mouse Functions in your Basic Programs. No need to use OS9. It uses the 640x255 (or 320x255) hires graphics mode for the highest resolution. Up to 31 windows can appear on the screen at one time. Need extra character sets? Window Master supports 5 fonts in 54 sizes! How about an enhanced Editor for Basic? It gives you a superb Basic Editor which leaves the standard EDIT command in the cold. And don't forget that many existing Basic/ML programs will operate under Window Master with little or no changes. In fact, it does NOT take up any memory from Basic. Requires 1 Disk Drive, RS Hi-res Interface & Joystick or Mouse. Includes 128K & 512K Version. \$69. 95 Window Master & Hi-Res Interface. Only \$79.95

#### FKEYS III

A user friendly, user programmable function key utility that creates up to 20 function keys. Includes EDITOR, DOS mods, DISABLE, and its EPROMable! Disk \$19.95

SIXDRIVE

Allows the use of 3 double-sided drives from RSDOS or ADOS. Only \$16.95

DAYAIR

EXPRES To Order & for info on FREE Gifts: Refer to Page 17 of our 6-page Ad series(Pgs. 9-17)

Credit Card Toll Free Orderline 1-800-654-5244 (9am-8pm 7days/week)

VISA

Order Status, Info, Technical Info: 716-383-8830

### The excitement continues!

# The Fourth Rainbow Book of Adventures

Fourteen fascinating new Adventures from the winners of our fourth Adventure competition. Rely on your wits to escape a hostile military installation, try to stop the Nazi plan to invade Great Britain, or manage to reinstate our defense system before the enemy launches a massive missile attack — and that's only the beginning!

**The Park of Mystery** — You overhear a gang of robbers discussing where they've hidden their loot. Can you find it — and battle greed and confusion at the same time?

**Superspy** — You awaken from a horrifying nightmare of chases, inexplicable scenery changes and sickening freefalls into space. Or was it a dream? You be the judge — and determine your own fate!

Term Paper — A real nightmare: Someone's stolen your freshman midterm paper and hidden its pages all over CoCo State's campus. Are you smart enough to find them before you miss the due date and flunk the course?

**House Adventure** — Try to find your way out of a mysterious abandoned house that keeps sprouting new rooms just as you think you've found an exit.

Life: An Everyday Adventure — Just getting up in the morning in time to do last-minute chores before catching a plane to a family reunion proves you don't have to leave home to find adventure.

The Earth's Foundations — A mysterious maze inside a deep crevice near your village is having a devastating effect on the entire area. You've been chosen to investigate, and promised great riches — *if* you survivel

Experience other traditional and contemporary challenges from these winning authors: Mike Anderson, Tio Babich, David Bartmess, Stephen Berry, Eugene Carver, Charles Farris, Jeff Hillison, Jeff Johnson, Richard Kottke, Ken Lie, Andre Needham, Fred Provoncha, Paul Ruby Jr. and Eric Santanen.

### The Fourth Rainbow Book of Adventures is only \$10.95!

\_\_\_\_\_

Signature

#### Tape \$9.95, Two-Disk Set \$14.95

The tape and disks are adjuncts and complements to the book; the book is necessary for introductory material and loading instructions.

Please send me:
The Fourth Rainbow Book of Adventures \$10.95*
The Fourth Rainbow Adventures Tape \$9,95
The Fourth Rainbow Adventures Disk Set \$14.95
Name
Address
City State ZIP
D My check in the amount of i enclosed*
Please charge to my: VISA DasterCard
American Express
Acct. No
Exp. Date

Mail to: The Fourth Rainbow Book of Adventures, The Falsoft Building, P.O. Box 385, Prospect, KY 40059

Add \$2.00 per book for shipping and handling in the U.S. Outside the U.S. add \$4 per book (U.S. currency only). Kentucky residents add 5% sales tax. In order to hold down costs, we do not bill. Please allow 6-8 weeks for delivery.

To order by phone (credit card orders only), call (800) 847-0309, 8 a.m. to 5 p.m. EST. For other inquiries, call (502) 228-4492.

#### **COCO 3**

#### CoCo 3 Combo Package

- 128K Color Computer 3
- 500 Pokes Peeks 'n Execs Book
- CoCo 3 Secrets Revealed Book
- Basic Programming Tricks Book
- Utility Routines Volume 1 Book
- \$10 off our Drive 0 system

CoCo 3 Combo Package: \$169 (Please add \$8 S&H in US/\$20 in Canada)

#### **MAGNAVOX** Monochrome Monitor

- Pleasant Amber Display
- Magnavox Quality
- 12" Screen
- Composite Input (Cable Included)
- 900 lines x 350 lines resolution!
- Audio Input for Sound
- Built-in Tilt Stand
- 1 Year Warranty
  - **Only \$88**

(Add \$10 S&H in US/ \$25 in Canada)

#### MAGNAVOX 8CM515 RGB MONITOR

picture Razor-sharp quality for your CoCo! Has 14" screen. Analog/TTL RGB. Composite Inputs for CoCo 2/3, Speaker, tiltstand & 2 year warranty!



Only \$265 (add \$12 S&H/\$40 in Canada)

Magnavox RGB Cable for CoCo 3 and Composite Video / Audio Cable Set with purchase of monitor: \$19.95

#### **DISK DRIVES for CoCo 2 & 3**

There are a lot of dealers selling disk drives for the CoCo. Why buy from us? First, all our drives are Brand New and made by Fujitsu. They are sleek, quiet and have a reputation of superb reliability. Second, our Drive 0 systems come with the acclaimed DISTO Controller - with gold-plated contacts. Third, our Drive 0 systems come with the official 200 page Radio Shack Disk Manual with floppy disks; everything you need to get started. Fourth, you get \$60 worth of our utility software (Disk Util 2.1A & Super Tape/Disk Transfer) & our DISKMAX software which allows you to acess BOTH sides of our drives. Our drive systems are head & shoulders above the rest.

Drive 0 (With Disto Controller, Case, Power Supply, 1 Drive Cable, Manual, Software): \$209

Drive 1 (With Case, Power Supply & software): \$129 Bare 5 1/4" Drive: \$89 2 Drive System (With Disto Controller, Case, Power Supply, 2 Drive Cable, Manual & Software): \$309

1 Drive Cable: \$16.95 2 Drive Cable: \$ 22.95 4 Drive Cable:\$ 34.95

#### HARD DRIVE SYSTEMS/ **INTERFACES**

Complete w/ Hard Drive, Western Digital Controller, B&B Interface, Cables, Case, Power Supply, Software (HYPER IO) & Instruction manuals. Assembled/tested/formatted. Just Plug'N'Run. This is the best hard drive deal for the CoCo.

Seagate 20 Meg System: \$509 Seagate 30 Meg System: \$539



Disto

CoCo XT: Use 2 5-120 Meg Drives with your CoCo. Only \$69.95 w/ Real Time Clock: \$99.95 CoCo XT ROM: Boots OS9 from hard/floppy. \$19.95 HYPERIO: Allows Hard Drive Use with RSDOS. Only \$29.95 HYPERIO: Disto Version: If you have a DISTO Controller w/ Hard Drive Interface, this program will allow you to use your Hard Drive from RSDOS!! Only \$29.95

#### PRINTERS

All our Printer Systems include Serial-to-Parallel Interface.

NX1000 Rainbow System: NX1000 Color Printer w/144 CPS draft • Friction/Tractor Feed • Epson/IBM Compatible • 1 Year Warranty. Only \$289

NX1000 System: NX1000 Printer w/ 144 cps Draft • Friction/Tractor Feed • Epson/IBM Compatible • 1 Year Warranty. Only \$199

Panasonic KX-P1080i II System: Panasonic Printer w/ 144 cps Draft • Tractor/Friction Feed • Epson/IBM Compatible • 2 Year Warranty. Only \$189



VISA

MasterCard

Panasonic KX-1592 System: Panasonic Printer w/216 cps Draft • 16.5" Wide Carriage • 2 Year Warranty: \$399

Super Controller II: \$129.95 Mini Eprom Programmer Add on: \$54.95

**Disto Super Controller: \$79.95** 

**DISTO PRODUCTS ...** 

- Hard Disk Add On: \$49.95
- RT Clock & Parallel Interface: \$39.95 • MEB Adapter Add On: \$24.95

MULTI-BOARD ADAPTER: Printer Port. Faster RT Clock & true RS-232 Serial Port. \$59.95

RS232 SUPER PACK: Here it is! True RS-232 Port for your CoCo. Compatible with Tandy® Deluxe RS232 Pack. Includes DB25 Cable. Reguires Multipak. Only \$54.95

DIJCOVER

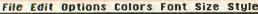
AMERIDAN EXCRESS MICROCOM SOFTWARE 2900 Monroe Avenue • Rochester, NY 14618 To Order: All orders \$50 & above (except Printers, Monitors, Drives, Computers) shipped by UPS 2nd Day Air in the Continental US. We accept Visa, MC, Amex, Discover, Check & MO, FREE GIFTS: All Orders \$99 & above also recieve a FREE 1989 Diary & X-MAS Card. Please add \$3.00 for S&H (Drives/Printers add \$10 S&H); foreign add 10% S&H (min \$5). NYS Residents add sales tax. Our Australian Agent: Aust. Peripheral Development Ph:07-207-7820.


Credit Card Toll Free Order line 1-800-654-5244 (9am-8pm 7 days/week)



Order Status, Info, Technical Info: (716)383-8830

AND





**CoCo Max III** is absolutely the best drawing package available for the CoCo 3, and it does more than just let you draw. **CoCo Max III** includes animation, text, color mixing and more features than you would think possible. It combines incredible speed with dazzling graphics and it is a joy to use even its most powerful features.

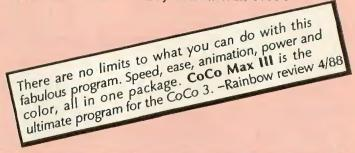
Pictures, graphs, flyers, cards, signs, school projects, labels, buttons and anything else you might dream of creating is now possible with **CoCo Max III**. Is it any wonder that the majority of CoCo Gallery pictures in the last five months were created with **CoCo Max?** 

Thousands of CoCo users have found that you don't have to be an artist to have fun with CoCo Max. You'll wonder why you waited so long to get the incredible CoCo Max III.

#### CoCo Max III is the best because it includes:

**REAL DESKTOP** 

- a huge picture area (two full hi-res 320x192 screens) - a large editing window - Zoom mode for detail work - 28 drawing tools which you just point and click on - shrink and stretch - rotation at any angle (1.5 degree steps) – 512K memory support (all features work with 128K too) – an Undo feature to correct mistakes – you can even Undo an "Undo" – Animation – special effects – color sequencing (8 colors, variable speed) – thirteen fonts (more available) - each font has eight different sizes - five style options (bold, italic, 3D, etc.) for thousands of font/size/style combination possibilities. - the CoCo Show "slide show" program - color editing of patterns - automatic pattern alignment - prints in single and double size - smart lasso (move text over a background...) - advanced tools: arc, ray, cube, etc. - select 16 of the 64 colors (all 64 colors are displayed at once for selection!) - picture converter (CoCo Max II, MGE, BASIC) – extensive prompting – "glyphic" clipbook of rubber stamps – double click shortcuts – color mixing (additive/subtractive/none) – money back guarantee – sophisticated data compression saves disk space - pull down menus (no commands to remember) - forty paintbrush shapes - two color lettering - spray can - scrapbooks of pictures - error free Y-cable or multipack not required - high speed hi-res interface included (plugs into joystick port) - disk is not copy protected - amazing "flowbrush" - RGB and composite monitor support - replace color - printing on black and white printers in five shades of gray - full color printing with optional drivers for the NX-1000 Rainbow and CGP220 - entirely rewritten for the CoCo 3



\$99.95

\$149.95

#### CoCo Max III: \$79.95 Max-10 owners: deduct \$10

System Requirements: CoCo 3 disk system and a Joystick or Mouse Printer drivers included: IBM/Epson and compatibles, GEMINI,

DMP105/106/130,OKI182/192, CGP220 (B&W), DMP110, DMP200

Color printer drivers (prints 125 different colors) Star NX-1000, CGP-220, or Okimate 20 each \$19.95

#### For all CoCo Max Versions

Max Edit Font Editor: A font is a set of characters of a particular style. With Max Edit you can create new fonts or modify the existing ones.\$19.95 Max Font disks (send for list) each \$19.95 Max Font Set (95 fonts on 4 disks) \$49.95 DS69/69B Digitizers: allows you to capture the image from a VCR or video camera and bring it into your computer. CoCo Max will let you load digitized pictures and modify them. DS-69 (2 images per second. Requires Still Available: (See previous ads or write for information) CoCo Max II (works on all disk CoCos) \$69.95 CoCo Max Tape (CoCo 1 & 2 only) \$59.95 Y-Cable \$24.95 CoCo Max II Picture Disk Set set of 3 disks: \$29.95

CoCo 1 & 2 Owners

**Guaranteed Satisfaction** 

Use CoCo Max or Max-10 for a full month. If you are not delighted with either of them, we will refund every penny.



DS-69B (8 images/second)

multipak)



# PUBLISHING



#### THE DAZZLING WORD PROCESSOR

You probably already have a word processor, and you probably wish it had these features:

- Fully menu driven (CoCo Max style) with point and click marking of text. You don't need the arrow keys!
- True WYSIWYG (What You See Is What You Get) including variable size fonts, styles (bold, italics, etc.) and graphics.
- Can print multiple columns on a page.
- Not limited by printer capabilities: fonts up to 24 points (1/3") high, superscripts, small print, etc.
- Fully integrated spelling checker (incredibly fast), no need to exit program to check spelling.
- Graphics can be imported from just about anything (CoCo Max; MGE; BASIC; even Macintosh pictures from a BBS) and resized to fit your document.

Full screen preview including graphics.

Max-10 has all these unique features, plus all the features you are used to in your current word processor. Even with all this, you don't give up anything. Max-10 is easier to use, more intuitive, faster and more powerful than anything else. It's not just a word processor, it's a desktop publisher.



CoCo Max III owners: deduct \$10 Max-10 requires a CoCo 3, at least 1 disk, & joystick or mouse Printer drivers included: IBM/Epson and compatibles; DMP 105, DMP106, DMP130; CGP220 (B&W); Gemini/Star



COLORWARE

Some of the many features of Max-10:

- Blinding speed - printing in multiple columns - online dictionary - spell checking - graphics can be mixed with text - full justification of proportionally sized characters - bold, italic, underline superscript and subscript type styles - superb file support, just point and click - "Undo" lets you correct mistakes - easy to use, no commands to remember - any graphics program can be used - pictures can be shrunk or stretched to fit - right and left alignment - centering - variable line spacing - page numbering - current page number displayed on the screen - variable tab stops - left and right margins - tabs and margins can vary in the same document - cut and paste text and graphics anywhere in the file - page break shows on the screen - pull down menus are quick and simple to use lightning fast access to any point in the document with the scroll box - twenty fonts (styles and sizes), more available - any number of character sizes and styles can be mixed on the same line - up to more than 120 characters per line, depending on font size, style and letters - headers and footers, even with graphics - file compatibility with other word processors - right, left, bottom and top margins word wrap - set starting page - type ahead - key repeat - key
 click - scroll up and down - ASCII file output for compatibility
 disk directory - kill files- block cut, copy and move - global
 search and replace - paragraph indent - clipboard - merge
 show file (on disk) - free memory display - page count - paragraph count - word count - graphics can be resized and moved - multiple fonts - error recovery - true lowercase - 512K memory support (all features work with 128K too) - complete point and click cursor control - moving, clearing and changing blocks of text is ridiculously easy, just point and click at each end of the text block - onscreen ruler - preview file before loading - search and replace - disk is not copy protected - more than 35 pages of text

#### CoCo Max III and Max-10 Perfect Together

You do not need CoCo Max III to insert and print graphics in Max-10. Max-10 works with any graphics creation program, and you can also use graphics downloaded from bulletin boards.

Similarly, you do not *need* Max-10 to create graphics with text in CoCo Max III. There are tremendous lettering capabilities in CoCo Max III, with its many fonts, styles, and sizes.

Together Max-10 and CoCo Max III are an unbeatable combination. This desktop publishing system is better than anything you've ever seen on a CoCo. We are so confident that you will use, and enjoy using the two software packages, that we offer an unconditional money back guarantee. Stop wasting your time and effort using inferior or obsolete products. Move up to the new generation of CoCo software now.

#### Feature

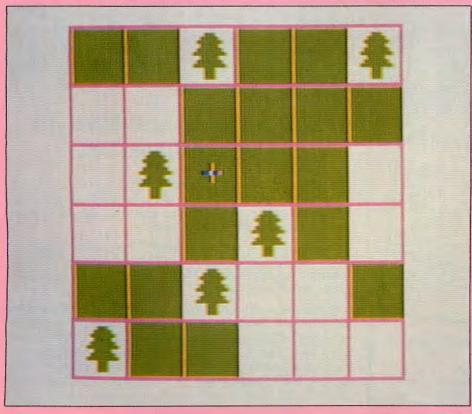
Can you plant the royal Christmas trees as the king desires?

# The Christmas Tree Puzzle

#### By Mike Moore

here is a panic on the palace grounds. The king has bought a dozen Christmas trees and wants them planted in the courtyard. The courtyard is a six-by-six square, and each square is large enough to hold one tree. While that should leave you plenty of room to plant 12 trees, the king likes his garden to look haphazard — no plants (or trees) are in rows.

The king has had two of the trees planted in opposite corners of the garden. Now you must plant the other 10. The trees must be placed so that no three trees will form a straight line (not even diagonally). To make sure you don't make such a mistake, the rest of the royal gardeners will lay grass in all



the squares that form such a path. If you later decide to replant a tree, the gardeners will remove the grass so that you may try again. Since the actual planting and digging of trees is extremely hard work, the king will allow you to use your trusty CoCo to solve the puzzle.


16K ECB

When you run *Tree Puzzle*, you will see the six-by-six courtyard with the first two trees planted at opposite corners of the yard. In the middle of the screen, you will see a cursor in the shape of a plus sign. Use the arrow keys to move the cursor to any square you choose. Once you arrive at the desired square, press P to plant a tree. If you want to remove a tree, press D to dig it up. (Note: You cannot dig up the two original trees.)


Each time you plant a tree, the squares that are no longer usable change from buff to green. You cannot plant a tree on a green square. If you decide to dig up a tree, any squares that are affected will return to the buff color.

If you manage to plant all of the trees, the screen will flash "Well Done" until you press a key. To quit playing, press Q. If, on the other hand, you just want to start over without digging up all the

Mike Moore is a math professor at Carleton University in Ottawa, Canada. Mike shares his love of the CoCo with his son, who — since his father's purchase of a CoCo 3 — now uses the family's CoCo 1.



Turn back to Colorware's double page ad for more information. To order, call (203) 656–1806 Monday to Friday, 9–5 Eastern time.









A new generation of Color Computer products

### MAXSOUND



A High Quality Digital Audio Sampler and Sequencer

Turn your CoCo III into a REAL digital audio sampler with HIGH quality audio reproduction. Easily add exotic effects, ECHO, stuttering, speed shifting, sequencing, and reverse audio to BASIC or ML programs or GRAPHICS! Now includes Data Compression. Imagine recording any Voice, Music, or Sound effect and being able to use these DIGITAL recordings in your own programs! 3 disk sides includes: INTERFACT/BIN - ML driver for sound effects. G&M/BAS - Adds sound effects to Graphics. SHOWTIME and DEMO disks. SCOPE/BAS - Turns CRT into a Digital Oscilloscope to look at MAXSOUND waveforms. Version 3.0 upgrade ....... \$6.95 + Shipping & Handling

> "Maxsound...bringing a new era to the CoCo Community" -Cray Augsburg, June '88 Rainbow Review

CALL TO HEAR 'OVER THE PHONE' DEMO (128k or 512k CoCo III only) ...... \$59.95



#### Maxsound Soundtracks & Graphics

These exciting disks are samples of what can be created with MAXSOUND and CoCo Max III! Some work on 128k, some work without the MAXSOUND program and some are 512k 4 disk sides of unbelievable sounds and graphics! Just some of the titles are: Airwolf, Star Trek, Knight Rider, Warrior King Demo, Probe, and more are in the making! Prices range from just \$5.95 to \$9.95 Call or write for a complete catalog of titles available!





Communicate with VAX, UNIX, Mainframe, and BBS Systems!

#### FEATURES:

-VT-100, VT-52, Vidtex (includes RLE graphics display), and standard CRT emulations. -Developed and tested on a UNIX system using the EMACS and VI full-screen editors. -All 128 ASCII characters accessible from the keyboard.

-Uses a high-resolution graphics screen to implement a highly readable 80-column screen. -Menus can be operated concurrently with other terminal functions. (Disk Basic!)

-Full 28 line by 80 column screen, with 3 bottom lines protected for menus.

-Serial port up to 2400 baud, RS-232 Pak up to 9600 baud, DCModem Pak at 300 baud. -XModem, XModem-CRC, Y-Modem, and ASCII file transfers directly to disk or memory. -Prints disk or buffer files with settable margins, baud rate and word wrap.

-Full 128k or 512k support with a RAMDISK like buffer. Monochrome monitor support. -Capture buffer, Snapshot, Conference mode, 35/40/80 Tracks, and over 56 pages of docs!

Version 02.00.00 upgrade ...... \$6.95 + S&H Disk (128k or 512k CoCo III only) ..... \$39.95

Toll	Free

#### 1-800-441-GIME

Order Line

Technical assistance: 7pm to 9pm Orders: 9am to 9pm Eastern time On-line orders and up to date information: Delphi's CoCo Sig GIMMESOFT P.O. Box 421 Perry Hall, MD 21128 301-256-7558 or 301-256-2953 Add \$3.00 for shipping and handling Add \$2.50 for COD (USA only) MD residents add 5% sales tax VISA/MC/Check/Money Order/COD

VISA <b>CALCULATION OF Color Computer products</b>
<b>GRAPHICS-25</b> (512k CoCo III only) Great with MAXSOUND and/or CoCo Max III! Utilize the FULL 512k memory range of your CoCo III from BASIC for graphics! Create up to 25 ONBOARD HIRES SCREENS! Six new BASIC commands allow instant display switching while secretly drawing other screens. Save and load screens to and from disk. Copy one screen to another. Fast Graphics action, Smooth animation, and 100% Machine Language code. Requires DECB 1.0, DECB 1.1, or FKEYS III. Complete with documentation. Disk \$24.95
MAX-10 (CoCo III only) The dazzling Word Processor and document creator for the CoCo III! MAX-10 is the perfect partner for CoCo MAX III! Mix graphics and text to get great looking newsletters, flyers, ect Includes <u>Spelling checker</u> ! Requires Joystick. (CoCo Max III owners deduct \$10) SALE \$74.95
<b>CoCo Max III</b> (CoCo III only) See April '88 review. Built in Animation! / Amazing Color Sequencing!!! Comes with Hi-Res Interface, MINILOAD/BAS, Demo Disk, CoCo Show Pgm. Requires Joystick or mouse. SALE \$74.95
MULTI-LABEL III (CoCo III only) See July '87 review. An easy to use, versatile label creating program including many new CoCo III features. Print multiple fonts on each label! This one's a MUST for the CoCo III!! Disk \$16.95
FKEYS III (CoCo I/II/III) See April '87 review. A user friendly, programmable function key utility that creates up to 20 function keys. EDITOR, DOS mods, Single or Double sided, 35/40 tracks, DISABLE, and it's EPROMable!. Disk \$19.95 SIXDRIVE (CoCo I/II/III) This machine language utility modifies DECB 1.0, 1.1, FKEYS III, or ADOS to allow the use of 3 double-sided drives (or 2 D/S drives and J&R's RAMDISKS) as 6 S/S drives. Disk \$16.95
AUTO DIM (CoCo III only) See Jan. '88 review. This hardware device protects your monitor, or TV from IMAGE BURN after a few minutes of inactivity from your keyboard. Illustrated and easy to install. Hardware \$29.95 MPI-CoCo Locking Plate (CoCo III only) See Sept '88 review. Protects your CoCo III and Multi Pak Interface from destroying each other! Please specify MPI number 26-3024 or 26-3124 when ordering! SALE \$7.95
Warrior King (CoCo III only) Become Rastann, Warrior King, on the quest to regain his rightful crown hidden deep within a sinister land. Battle monsters, gain magic & weapons, and travel thru harsh wilderness & dark castle dungeons in this medieval realm. From the creator of Kung-Fu Dude comes this awesome arcade game for the CoCo III! Uses the most detailed 320 x 200 16 color graphics & high speed ML code to vault you into a world of fantasy! Dare ye challange the many perils ahead to become Warrior King? Requires 128k CoCo III, Disk drive, and Joystick \$29.95
HALL OF THE KING TRILOGY (CoCo I/II/III) See June '86 & Nov '87 reviews. The epic adventure is back! The largest adventure campaign ever seen for the CoCo is again available. A total of <u>6 DISK SIDES</u> of intense graphics adventure will have you playing for weeks! Each section is a 2 disk stand alone adventure, but all 3 together form an epic saga! Quest for the legendary Earthstone in the ancient dwelling of the dwarves while you enjoy the classic graphics that made this trilogy famous! Each adventure can be purchased separately for only \$29.95, the lowest price ever, or you can <u>SAVE</u> and purchase the entire set for only \$74.95. Requires 64k, Disk drive, (and composite monitor for the CoCo III). Please specify HALL of the King I, II, or III \$29.95 each or the entire 6 DISK Trilogy for only
In Quest of the Star Lord (CoCo III only) See Aug '88 review. This is THE graphics adventure for the CoCo III! Unparalleled 320 x 200 animated graphics will leave you gasping for more! You quest for the Phoenix Crossbow in this post-holocaust world of science and fantasy. Full 4 Disk sides of mind-numbing adventure! Requires 128k CoCo III and Disk drive. HINT SHEET \$3.95 (+ \$1.00 S&H by itself) Disk \$34.95
KUNG-FU DUDE (CoCo 1/11/111) See Feb. '88 review. An exciting arcade game. The <b>BEST</b> karate game ever for the CoCo! Destroy opponents and evade obstacles as you grow ever closer to your ultimate objective! Spectacular graphics, sound effects, and animation! Requires 64k, Disk drive, and Joystick. Now displays color on CM8. Disk \$24.95
PYRAMIX (CoCo III only) See Dec. '87 review. Brilliant colors, sharp graphics, and hot action in this 100% ML arcade game. You'll enjoy hopping Kubix around the pyramid, avoiding Kaderf, Smack, Smuck, & the Death Square! Disk \$19.95
NEW AD&D Character's Companion (CoCo 1/11/111) This great timesaving utility helps create compatible AD&D characters. Includes dice rolling routine, pick ability, race & class. Buy from the Players Handbook, magic items & spell materials. Save, load, and print character info. 3 Disk sides \$24.95
White Fire of Eternity (CoCo 1/11/111) See Dec '86 review. Enter the era of monsters & magic. Search for the legendary power of White Fire throughout the Forbidden Wood & Dark Caverns in this 64k animated adventure! Disk\$19.95 Champion (CoCo 1/11/111) See May '87 review. Become a superhero in this action adventure! Disk\$19.95

Champion (CoCo 1/11/111) See May '87 review. Become a superhero in this action adventure! Disk..\$19.95 Dragon Blade (CoCo 1/11/111) See Nov '86 review. Slay evil dragon in this 64k animated adventure! Disk..\$19.95 trees, press R. Both of these options will ask you if you are sure of your decision. Press Y to confirm your decision; press N to return to the game in progress.

If you think you have tried all possible solutions and want to see the answer, run the program and quit without planting any trees. Then type GOTO 970 to see the solution.

The king would like all his Christmas trees planted before the holiday begins, so good luck in solving this puzzle. (Questions or comments about this program may be directed to the author at 2 Aurora Crescent, Nepea, ON, Canada K2G 0Z7. Please include an SASE when requesting a reply.)

The listing: TREEPUZZ Ø CLS: PRINT@69, "CHRISTMAS TREE P UZZLE": PRINT@2ØØ, "BY MIKE MOORE" 1Ø PMODE1:PCLS:FORX=ØT05 2Ø FORY=ØTO5:LINE(3Ø\*X,3Ø\*Y)-(3Ø \*X+3Ø,3Ø\*Y+3Ø),PSET,B 30 NEXTY,X 35 SCREEN1,1 4Ø DIMP(5,5),T(9),C(4) 5Ø DRAW"BM15,177C2U6L6E6L6E6L4E4 R4F4L4F6L6F6L6D6L4 6Ø PAINT(17,17Ø),2,2:GET(2,152)-(28,178),T,G 7Ø PUT(152,2)-(178,28),T,PSET 8Ø FORI=ØT05:FORJ=ØT05:P(I,J)=1: NEXTJ, I  $9\emptyset P(\emptyset, 5) = 2: P(5, \emptyset) = 2$ 1ØØ GOSUB73Ø 11Ø S\$="\*PD^"+CHR\$(1Ø)+CHR\$(9)+C HR\$(8) + "RQ"115 R=75:D=75 12Ø GOSUB72Ø 13Ø ONINSTR(S\$, INKEY\$)GOTO13Ø, 14 Ø,15Ø,16Ø,17Ø,18Ø,19Ø,2ØØ,21Ø:GO T013Ø  $14\emptyset X = (R-15)/3\emptyset : Y = (D-15)/3\emptyset : IFP($ X,Y) <>1THENSOUND2ØØ,2:GOTO13Ø 143 PUT(R-13, D-13) - (R+13, D+13), T , PSET 145 P=P+1:IFP<1 // THENP(X,Y)=2:GOS UB73Ø:GOTO115ELSE5ØØ  $15\emptyset X = (R-15)/3\emptyset : Y = (D-15)/3\emptyset : IFP($ X,Y) <> 2THENSOUND2ØØ, 2:GOTO13Ø 151 IF  $(X=5ANDY=\emptyset)OR(X=\emptysetANDY=5)T$ HENSOUND25Ø, 3:GOTO13ØELSEP=P-1 153  $P(X, Y) = 1:FORX = \emptyset TO5:FORY = \emptyset TO5$ 155 IFP(X,Y) <2THENP(X,Y)=1:C=3Ø\* X+2:D=3Ø\*Y+2:LINE(C,D)-(C+26,D+2 6), PRESET, BF 157 NEXTY, X:GOSUB73Ø:GOTO115 16Ø GOSUB72Ø:IFD>15THEND=D-3ØELS ED=165 165 GOT012Ø 17Ø GOSUB72Ø:IFD<165THEND=D+3ØEL SED=15 175 GOT012Ø 18Ø GOSUB72Ø:IFR<165THENR=R+3ØEL SER=15 185 GOT012Ø 19Ø GOSUB72Ø:IFR>15THENR=R-3ØELS ER=165 195 GOTO12Ø 200 GOSUB220:IFA THENRUNELSESCRE EN1,1:GOTO13Ø 21Ø GOSUB22Ø:IFA THENENDELSESCRE

EN1,1:GOTO13Ø 22Ø CLS: PRINT@233, "SURE(Y/N)" 23Ø A=INSTR("\*NY", INKEY\$)-2:IFA< ØTHEN23ØELSERETURN 500 PLAY"T20ABCDABCDABCD":CLS:PR INT@233, "WELL DONE!!" 51Ø FORI=ØTO5ØØ:NEXT:IFINKEY\$<>" "THENEND 52Ø SCREEN1, 1: FORI=ØT0999:NEXT:G OTO5ØØ 720 PUT (R-2, D) - (R+6, D), T, NOT: PUT (R+2, D-4) - (R+2, D+4), T, NOT: RETURN73Ø FORJ=ØTO5 74Ø FORI=ØTO5 75Ø IFP(I,J)=2GOSUB8ØØ 76Ø NEXTI, J:RETURN 77Ø  $P(X, Y) = \emptyset: C = 3\emptyset * X + 2: D = 3\emptyset * Y + 2$ 78Ø LINE(C,D)-(C+26,D+26),PSET,B F 79Ø RETURN 8ØØ IFI=5THEN85Ø 81Ø Y=J:FORX=I+1TO5 82Ø IFP(X,Y)<2THEN84Ø 83Ø FORX=ØTO5:ONP(X,Y)GOSUB77Ø 84Ø NEXT 85Ø IFJ=5THENRETURN 86Ø FORU=J+1TO5 87Ø FORA=ØTO5 88Ø IFP(A,U) <2THEN96Ø 89Ø AB=ABS(A-I):IFAB=ØORAB=U-J T HEN SU=1:SA=SGN(A-I):GOT092Ø 9ØØ IFAB=2\*(U-J)THEN SU=1:SA=2\*S GN(A-I):GOTO92Ø 91Ø IFU-J<>AB\*2THEN96ØELSE SU=2: SA=SGN(A-I) 92Ø X=I:Y=J 93Ø X=X+SA:Y=Y+SU:IFX>=ØANDX<6AN DY<6THENONP(X,Y)GOSUB77Ø:GOTO93Ø 94Ø X=I:Y=J 95Ø X=X-SA:Y=Y-SU:IFX>=ØANDX<6AN  $DY >= \emptyset THENONP(X, Y) GOSUB77 \emptyset: GOTO95$ 96Ø NEXTA, U: RETURN 97Ø SCREEN1,1:X=2:Y=5:U=Ø:GOSUB9 8Ø 972 P=1Ø:Y=4:GOSUB98Ø:X=4:GOSUB9 8Ø 974 Y=1:X=1:GOSUB98Ø:Y=3:GOSUB98 Ø 976 X=Ø:GOSUB98Ø:GOSUB73Ø:GOTO11  $98\emptyset P(X,Y) = 2:PUT(3\emptyset * X + 2, 3\emptyset * Y + 2) -$ (3Ø\*X+28,3Ø\*Y+28),T,PSET:A=X:X=Y :Y=A:U=1-U 3

99Ø IFU THEN98ØELSERETURN

### VIP Writer III 2.0 495K Total Text Space • EASY 4 Color MEN

"In the beginning there was VIP Writer and users saw that it was good, But it's not the best anymore. There's a new word processor to claim the crown...VIP Writer III -Setting the Standard" -RAINBOW Sept. 1988

COMPARISON CHART			
	VIP Writer III	Telewriter 128	Word Power 3.2
Screen Display	32/40/64/80	40/80	80
Spelling Checker	<b>VIP</b> Speller	NONE	FREE WARE
Dictionary Size	50,000 Words	NONE	20,000 Words
<b>RGB HD Support</b>	100%	N/A	NO
Print Spooler	YES	NONE	YES
Total Space 128K	106,000	48,000	72,000
Total Space 512K	495,000	48,000	450,000

N/A - Information is Not Available. Numbers rounded to nearest thousand.

#### MORE SCREEN DISPLAY OPTIONS

VIP Writer III offers more screen width options -all with 24 lines and actual lower case letters using the CoCo 3's hardware display. It runs at double clock speed and has 4-color menus making VIP Writer III FAST and EASY to use! You can choose foreground, background, hilite and cursor colors from up to 64 hues. Color can be turned ON or OFF for the best possible display using a monochrome monitor or TV set. VIP Writer III has a context sensitive help facility to display command usage in easy to read colored windows.

#### CUSTOMIZER & PRINTER INSTALLER

VIP Writer III comes with a configuration / printer installation program which lets you customize VIP Writer III to suit your own liking. You can set screen width and colors as well as margins and more. You can also install your own printer and set interface type (serial, parallel or J&M), baud rate, line feeds, etc. Once done, you never have to enter these parameters again! VIP Writer III will load n' go with your custom configuration every time!

#### ASCII TEXT FILE STORAGE

VIP Writer III creates ASCII text files which are compatible with all other VIP Programs as well as other programs which use ASCII files. You can use VIP Writer III to even type BASIC programs! There is a 48K text buffer (438K in a 512K CoCo 3) and disk file linking allowing virtually unlimited text space. VIP Writer III works with up to four disk drives and lets you display directories and free space as well as rename or kill disk files. In difficulty Writer III works with up to four disk addition VIP Writer III is 100% compatible with the RGB Computer Systems Hard Disk.

#### POWERFUL EDITING FEATURES

VIP Writer III has a full featured screen editor which can be used to edit text with lines up to 240 characters long with or without automatic word wrap around. You can select type-over mode or insert mode. There is even an OOPS command to recall a cleared text buffer. Other editing features include: Type-ahead . typamatic key repeat and key beep

Writer III or Library /W owners: Upgrade to the VIP Writer III 2.0 for \$10 + \$3 S/H. Send ORIGINAL disk and \$13 total

### P Database 1

#### DATABASE • MATH PACKAGE • MAILMERGE

VIP Database III features selectable screen displays of 40, 64 or 80 characters by 24 lines with choice of 64 foreground, background, hilite and cursor colors for EASY DATA ENTRY. It uses the CoCo 3's hardware screen and double clock speed to be the FASTEST database available! VIP Database III will handle as many records as will fit on your disks and is structured in a simple and easy to understand menu system with full prompting for easy operation. Your data is stored in records of your own design. All files are fully indexed for speed and efficiency. IN-MEMORY SORT of records is LIGHTNING FAST and provides for easy listing of names, figures, addresses, etc., in ascending or descending alphabetical or numeric order. Records can be searched for specific entries using multiple search criteria. The built-in mail-merge lets you sort and print mailing lists, print form letters, address envelopes - the list is endless. The built-in MATH PACKAGE even performs arithmetic operations and updates other fields. VIP Database III also has a print spooler and report generator with unlimited print format capabilities including embeddable control codes for use **DISK \$69.95** with ALL printers.

VIP Database owners: Upgrade to the VIP Database III for \$39.95 + \$3 S/H. Send ORIGINAL disk and \$42.95 total.

for flawless text entry • end of line bell • full four way cursor control with scrolling • top of textfile • bottom of textfile • page up • page down • top of screen • bottom of screen • beginning of line • end of line • left one word • night one word • DELETE character, to beginning or end of line, word to the left or right, or entire line • INSERT character or line
 LOCATE and/or CHANGE or DELETE single or multiple occurrence using wildcards • BLOCK copy, move or delete with up to TEN simultaneous block manipulations • TAB key and programmable tab stops • word count • line restore • three PROGRAMMABLE FUNCTIONS to perform tasks such as auto column creation and multiple copy printing.

#### AUTOMATIC TEXT FORMATTING

VIP Writer III automatically formats your text for you or allows you to format your text in any way you wish. You can change the top, bottom, left or right margin and page length. You can set your text flush left, center or flush right. You can turn right hand justification on or off. You can have headers, footers, page numbers and TWO auxiliary lines which can appear on odd, even or all pages. You can also select the line on which they appear! You can even change the line spacing! Parameters can be altered ANYWHERE !

PREVIEW PRINT FORMAT WINDOW VIP Writer III features an exclusive format window which allows you to preview your document BEFORE PRINTING IT! You are able to move up, down, left and right to see centered and justified text, margins, page breaks, broken paragraphs, orphan lines etc.

#### RINTING VERSATILITY

VIP Writer III prints TWICE as fast as any other CoCo word processor I It supports most serial or parallel printers using J&M JFD-CP or Rainbow interface and gives you the ability to select baud rates from 110 to 19,200. You can imbed printer control codes anywhere in your text file EVEN WITHIN JUSTIFIED TEXT! VIP Writer III also has TWENTY programmable printer macros which allow you to easily control all of your printers capabilities such as bold, underline, italics and superscript using simple key strokes. Other features include: multiple copy printing . single sheet pause . line feeds.

#### **BUILT IN PRINT SPOOLING**

Save up to \$150 on a print spooler because VIP Writer III has a built in print spooler with a 57,000 character buffer which allows you to print one document WHILE you are editing another. You don't have to wait until your printer is done before starting another job!

#### 50,000 WORD SPELLING CHECKER VIP Writer III includes VIP Speller AT NO ADDITIONAL COSTI VIP Speller checks text

for misspelled words and has a 50,000 word dictionary that can be added to or edited.

#### QUALITY DOCUMENTATION

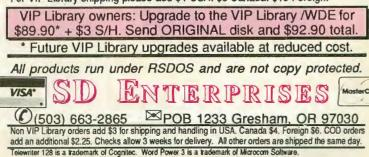
VIP Writer III comes with a well written 125 page manual which is Laser printed, not dot-matrix like the competition. It includes a tutorial, glossary of terms and examples for the beginner as well as a complete index! VIP Writer III is truly the BEST you can buy.

Includes VIP Speller 1.1. DISK \$79.95


VIP Writer owners: Upgrade to the VIP Writer III 2.0 for \$49.95 + \$3 S/H. Send ORIGINAL disk and \$52.95 total.

### **VIP** Library Writer Database Enhanced


The VIP Library /WDE combines all six popular VIP application programs - VIP Database III, VIP Writer III, VIP Speller, VIP Calc, VIP Terminal and VIP Disk-ZAP - into one program on one disk! The program is called VIP Desktop. From the desktop you have instant access to word processing with a spelling checker always in attendance, data management with mail merge, spreadsheet financial analysis, telecommunications and disk maintenance.\* **DISK \$169.95** For VIP Library shipping please add \$4 USA. \$5 Canada. \$10 Foreign.



### CoCo Gallery



Howard created this cheerful holiday scene, complete with tree and presents, with *CoCo Max III*. Howard, whose home is in Ocala, Florida, has been using his CoCo 2 and 3 for three years.



Jerry, from Manchester, Missouri, wants us to remember warm summer days at the beach. He used *CoCo Max III* to create this bright reminder of summer fun.



What do you want for Christmas? Chris used CoCo Max III to create this illustration of his father's favorite toy. Chris lives in Syracuse, New York, and enjoys Adventure games.



Santa

Nick Ryall

Have you been naughty or nice? Nick used CoCo Max for this Christmas graphic and sends holiday greetings from Halifax County, Nova Scotia.



Joyce used *Deskmate 3* to create this graphic of a candle arrangement. Joyce enjoys working with her CoCo 3 and OS-9 so much that CoCo often comes along when she and her husband travel.

SHOWCASE YOUR BEST! You are invited to nominate original work for inclusion in upcoming showings of "CoCo Gallery." Share your creations with the CoCo Community! Be sure to send a cover letter with your name, address and phone number, detailing how you created your picture (what programs you used, etc.) and how to display it. Also, please include a few facts about yourself.

Don't send us anything owned by someone else; this means no game screens, digitized images from TV programs or material that's already been submitted elsewhere. A digitized copy of a picture that appears in a book or magazine is *not* an original work.

We will award two first prizes of \$25, one for the CoCo 3 and one for the CoCo 1 and 2; one second prize of \$15 and one third prize of \$10. Honorable Mentions may also be given.

Please send your entry on either tape or disk to the CoCo Gallery, THE RAINBOW, P.O. Box 385, Prospect, KY 40059. Remember, this is a contest and your entry will not be returned.

- Angela Kapfhammer, Curator

#### Feature

16K ECB

Liven up those old melodies to have a hip Christmas and a lively New Year

# Have a Jazzy Christmas

#### **By Val Burke**



The holiday season is upon us. For the next month, we will feast, give gifts and be merry. We will also sing (or listen to) such holiday songs as "Deck the Halls," "Jingle Bells" and "Joy to the World" over and over again.

Don't get me wrong. These are delightful songs, but even the most devoted carol fan can grow tired of hearing the same song sung the same way every Christmas season. I wanted to give some of these old favorites new life.

Jazz musicians have used the word "hip" for more than 40 years — it means sophisticated, fashionable, aware. These musicians have been rearranging music — making it hip — for a long time. *Hipmas* does the same for some of my holiday favorites. selections, each with its own graphics. At the start of the program, you are presented with a menu that asks you to press a number (one through four) to hear a musical selection. The menu options will play the following songs:

Option	Song
1	"White Christmas"
2	"Jingle Bells"
3	"We Wish You a Merry
	Christmas"
4	"Joy to the World"

Once you have you have made your musical selection, the screen will change. A Christmas scene will be drawn, and the music will begin. At the end of the song, you will be returned to the menu and asked for your next selection. (Option 4 has a holiday surprise, but I'll let you see that for yourself.)

This holiday season, let CoCo help in the celebration, and let *Hipmas* supply Christmas entertainment for both family and friends.

(Questions or comments about the program may be directed to the author at P.O. Box 86, Red Oak, GA 30272. Please include an SASE when requesting a reply.)

Val Burke, a professional musician who owns a CoCo 2 and lives in Red Oak, Georgia, enjoys writing computer programs in his spare time.

The program offers four musical

# Telewriter-128 the Color Computer 3 Word Processor

#### **TELEWRITER: UNDISPUTED #1**

If you've read the other word processor ads, you've probably had your fill of cold lists of features, and claims of ultimate speed, power, and ease of use. So let's try to get past the overblown claims and empty buzz words—with 2 simple facts:

Fact 1: Telewriter is undisputedly the #1 most popular word processor on the Tandy Color Computers.

Fact 2: Telewriter's exemplary ease of use and power have been acclaimed in numerous magazine reviews and in thousands of letters and calls from end users.

#### THE OTHERS DON'T UNDERSTAND

So why has Telewriter gained such a large and loyal following, while other Color Computer word processors have come and gone? Ironically, our competitors' ads tell you *exactly* why.

For them, word processing is nothing more than features and numbers. The longer the list of features, and the bigger the numbers, the better the word processor. Or so they think.

They just don't understand that power and ease of use are not gained by tacking on random features or throwing in freebie utilities or forcing you to use a cumbersome mouse.

*Real* Power, *true* Ease of Use, and *genuine* Speed can only be attained through thoughtful, logical, intelligent design, attention to detail, and a commitment to the act and the art of writing. That's the Telewriter tradition, and that's the reason for Telewriter's phenomenal success.

#### TELEWRITER-128: INTELLIGENT DESIGN PERFECTED

And now, Telewriter-128, the latest Telewriter, uses the added hardware power of the Color Computer 3 to bring this intelligent design to its logical perfection.

Telewriter-128 adds unsurpassed speed and important new features to the already impressive arsenal of Telewriter-64. Not just speed for speed's sake, or features for the sake of advertising—but speed where it counts and features that make you a more efficient, more effective writer.

Rainbow magazine put it this way: "Telewriter-128 will set the word processing standard for the Color Computer 3 because it is so simple and user friendly.... The 81-page tutorial/user's manual is nicely done. It is written in easy to understand language but the program itself is so easy.... Most people will be able to use the software right out of the package."

#### TELEWRITER-128 OR DESKTOP PUBLISHING

Desktop publishing is nice for adding pictures and fancy fonts to newsletters or business presentations—but its graphics orientation sacrifices some important capabilities when it comes to working with words.

If your main concern is expressing ideas through words (notes, letters, reports, papers, novels, etc.), the dedicated word processing power of Telewriter-128 still provides the most efficient tool for the job. Each tool has its place—desktop publishing for striking visuals, Telewriter-128, for effective writing.

#### **TELEWRITER-128 OR TELEWRITER-64**

You can no longer afford to be without the ease, power, and efficiency, that Telewriter brings to everything you write. Telewriter-128 for the Color Computer 3 costs \$79.95 on disk, \$69.95 on cassette.

For the Color Computer 1&2, Telewriter-64 costs \$59.95 on disk, \$49.95 on cassette.

To order by MasterCard or Visa,

call (619) 755-1258 anytime, or send check to: COGNITEC

704 Nob Avenue Del Mar, CA 92014

(Add \$2 S&H. Californians add 6% tax. To upgrade from TW-64 to TW-128 send original TW-64 disk and \$41.95.)

Telewriter is also available through your nearby Radio Shack Computer Center and participating Radio Shack stores and dealers—or order direct from Express Order by dialing 1-800-321-3133.

Ask for: Telewriter-128 (disk) . . . cat #90-0909 Telewriter-64 (disk) . . . . cat #90-0254 Telewriter-64 (cass) . . . . cat #90-0253

**FEATURES THAT MATTER:** Telewriter's outstanding design and its complete set of features, put it in a class by itself, for smooth, efficient writing and letter perfect printed documents. Telewriter-128 includes:

Unbeatable SCREEN PERFORMANCE: lightning fast paging and scrolling, on-screen text that never lags behind your typing, and a response that is always instantaneous, no matter how much text is in the buffer, or where you are in the document.

26 User definable MACRO KEYS type your often used phrases and titles with a single keypress—saving you time and freeing your concentration for writing. User settable DUAL SPEED CURSOR moves you anywhere on the line, on the page, or in the document, fast or slow—you decide, with the touch of a finger. Fast PRINT PREVIEW MODE shows you text as it will print: headers, footers, margins, page breaks, page numbers, justification—saves time and paper and guarantees perfect looking documents everytime.

Instant, ON-LINE HELP summarizes all Telewriter-128 commands and special symbols. The Online OPTIONS MENU lets you instantly customize the writing environment at any time to suit your precise needs (Screen/character color, Monochrome on/off, Key repeat/delay rate, 2 Cursor repeat/delay rates, Case-sensitivity of search, Auto file backup on/off, and more). A SINGLE FUNCTION KEY takes you instantly to any menu, so you never have to stop and think.

The 24, 25 or 28 LINE SCREEN DISPLAY option lets you see 16% more on-screen text (28), or wider line spacing (25). The auto-loading OPTIONS FILE stores all your Macros, Print Format settings, and Options Menu settings, so they are always there everytime you run Telewriter-128. 3 pop-up STATUS WINDOWS tell you cursor position, word count, free space, etc.

The QUICK SAVE feature lets you instantly save your current document with just 2 keystrokes and without leaving the editor. CURSOR THROUGH DIRECTORY to Load, Append, Rename and Kill files—so you'll never type a filename after the first time. HANGING INDENTS help you organize ideas on the page more effectively. Also: Footers, Multiple Print, Print to Disk, Key Click, Key Repeat, 40/80 Column Option, Overstrike, Word Delete, Nested Macros, Definable Foreign and Math Symbols and more...

And, of course, Telewriter-128 incorporates all the Features of TELEWRITER-64, like: Works with absolutely any printer that works with your Color Computer (1, 2, or 3). Uses simple Embedded Control Codes so all intelligent features of your printer are easily accessed, including: Underlining, Boldface, variable Fonts, Sub-script, Super-script, Italics etc.

Format commands allow dynamically changing Margins, Headers, Spacing, Centering, etc., anywhere in the document. Format menu sets Margins, Spacing, Page numbering, Baud rate, Lines per page, Justification. Chain Printing means the size of your printed document is unlimited. Also Single page and Partial Print.

Fast full-screen editor with wordwrap, text alignment, block copy/move/delete, global search and replace, wild card search, fast 4-way auto-repeat cursor, fast scrolling, forward and backward paging, settable tabs, word and line counter, full error protection. Insert or delete anywhere on screen. Simple, easy to remember, "mnemonic" Editor Commands. Load, Save, Append, Partial Save files to disk or cassette. Kill, rename and list disk files. ASCII file compatibility.

V	170 214	3080 221
	103086	
	1231 166	4220 198
	2050 220	4300 48
	2200 160	END 163

The listing: HIPMAS

1Ø FORL=1TO2Ø:CLS5:CLSØ:CLS5:CLS Ø:CLS5:CLS7:NEXTL:PLAY"T204L8.A-L16G-L8FL8E-L8D-L8E-L8FL8D-" 2Ø FORX=1T07 3Ø CLS4:CLSØ:CLS4:CLSØ:PLAY"T8ØO 5L16D-04L16G-L16FL16D-" 40 NEXTX 5Ø PMODE3, 1: PCLS2: SCREEN1, Ø 6Ø DRAW"BM88,36D2ØR8U2ØL8BR16D8R 8D12R8U12R8U8L22BR3ØD8R4D4R2U12L 6BR36L22D8F4L4D8R22U6H6R6U8" 7Ø DRAW"BM2,84D2ØR22U8L14U6R14U8 L22D2BU2BR3ØD22R8U8R1ØD8R8U22L8D 8L1ØU8L8BR34D22R8U8F8R8U4H9R8U9L 22BR3ØD22R8U22L8BR36L22D9F4L4D9R 22U7H6R6U8BU1BR8D9R8D13R8U13R8U9 L24BR3ØD22R8U8F5E5D8R8U22L8G5H5L 8BR32D22R8U8R6D8R8U22L22BR7BD5D4 R6U4L6" 8Ø DRAW"BM23Ø,82D9F4L4D9R22U8H5R 6U9L22" 9Ø PAINT(9Ø,38),4,4 100 PAINT(124,39),4,4 11Ø PAINT(14Ø,39),4,4 12Ø PAINT(164,39),4,4 13Ø PAINT(8,88),4,4 14Ø PAINT(36,88),4,4 15Ø PAINT(8Ø,88),4,4 16Ø PAINT(1Ø2,88),4,4 17Ø PAINT(128,88),4,4 18Ø PAINT(16Ø,88),4,4 19Ø PAINT(19Ø,88),4,4 200 PAINT(218,88),4,4 21Ø PAINT(250,88),4,4 22Ø FORP=1TO2ØØØ:NEXTP 23Ø CLS8: PRINT@41, "hip xmas song s";:PRINT@1Ø6,"for a merry";:PRI NT@169, "\*\*\* HIPMAS \*\*\*";: PRINT@2 39, "by";: PRINT@268, "VAL BURKE";: PRINT@324, "press <1> <2> <3> or <4>"; 231 I\$=INKEY\$:IFI\$=""THEN231

232 IFI\$="1"THEN1ØØØ 233 IFI\$="2"THEN2ØØØ 234 IFI\$="3"THEN3ØØØ 235 IFI\$="4"THEN4ØØØ 236 IFIS<>"1"ORIS<>"2"ORIS<>"3"O RI\$<>"4"THENSOUND2ØØ,5:PRINT@384 "<1> thru <4> ONLY.";:PRINT@416 ,"press <BREAK> TYPE <RUN>&<ENTE R>" 250 GOT0250 1000 PMODE4, 1: PCLS: SCREEN1, 1 1010 DRAW"BM128,4G20R12G30R12G50 R7ØD2ØR8U2ØR7ØH5ØR12H3ØR12H2Ø" 1020 PAINT(128,72),5,5 1Ø3Ø DRAW"BM Ø,148E16R8D4F8R4E2Ø R2ØE8R4F1ØR4E16R42F5ØR1ØF4R2ØF16 11 1Ø4Ø PAINT(2,172),5,5 1050 FORS=1T01200:NEXTS 1Ø6Ø FORP=1TO3 1070 CIRCLE(24,12),3 1080 CIRCLE (36,32),3 1090 CIRCLE(56,24),2 1100 CIRCLE(96,6),1 111Ø CIRCLE(176,3Ø),3 112Ø CIRCLE(2ØØ,2Ø),3 113Ø CIRCLE(228,16),2 114Ø LINE(244,4)-(244,5),PSET 115Ø LINE(252,8)-(252,9), PSET 116Ø FORNS=1TO8ØØ:NEXTNS:PCLS 117Ø NEXTP 118Ø DRAW"BM128,4G2ØR12G3ØR12G5Ø R7ØD2ØR8U2ØR7ØH5ØR12H3ØR12H2Ø" 119Ø PAINT(128,72),5,5 1200 DRAW"BM12, 12D12BU12R2F4R2E4 R2D12BR8U12R8BL8BD6R8BL8BD6R8BR8 U12R8D6L8F6BR1ØU12R8D6L6F6BR1ØBU 12F4D8BU8E4" 121Ø DRAW"BM176,12F12BU12G12BR2Ø U12R2F4R2E4R2D12BR8U12R8D6L8BR8D 6BR8BU12BR8L8D6R8D6L8" 122Ø FORB=1T01ØØ:NEXTB 123Ø PLAY"02T2L8E-01P8L8B-02P16P 32L16E-P16L16E-L16DP16L16C01P16L 16B-" 1231 PLAY"P1602T2L4L8GP4P8L8G+L8 GL16.G-L16GP16L2G+P16L16.AL16A+P 1601L16B-P16L16B-L16AP16L8A-P16P 3203L16CL16.DL16D+P16L64DL64E-L6 4EL8.FL32.E-L32.DL32.E-L32.DL32. CL32.DL32.CO2L8.B-" 1232 PLAY"01P16P32L8B-02P8L16E-L 16L16E-L16DP16L16C01P16L16B-P160 4T2L16B-L16A-L16GL16FL16E-L16DL1 6CO3L16B-L16A-L16GL16FL16E-L16FL 16GL16A-L16B-04L16CL16DL16E-L16F L16GL16G+L16GL16E-L8B-L32.G-L32. E-03L32.B04L16.B-L16A-" 1233 PLAY"P16P3204T2L8.GL16GL16G L16.GP64L16G+P16L16.GP16L16FP16L 16.E-L4.FP8P32L4B-V25L64AL64A-L6 4GL64G-L64FL64EL64E-L64DL64D-L64

#### CV15" 124Ø FORB=1TO2ØØ:NEXTB:GOTO23Ø 2000 PMODE3, 1: PCLS: SCREEN1, 0 2Ø1Ø CIRCLE(128,96),5Ø,,.25 2Ø2Ø DRAW"BM78,96E25U2R1U2R1U2R1 U2R1U2R1U2R1U2R1U2R1U2R1U2R1U2R1 U2R1U2R1U2R1U1R1U1R1U1R1U1R1U1R1 UIR9DIRIDIRIDIRIDIRID2RID2RID2RI D2R1D2R1D2R1D2R1D2R1D2R1D2R1D2R1 D2R1D2R2D2R2D2" 2030 DRAW"BM178,96H25" 2Ø4Ø DRAW"BM129,96D13F4D2G4L2H4U 2E4" 2050 PAINT(126,94),4,4 2060 PAINT(126,110),4,4 2070 PAINT(124,56),3,4 2Ø8Ø CIRCLE(4Ø,14Ø),3Ø,,.25 2090 DRAW"BM12, 140E15U2R1U2R1U2R 1U2R1U2R1U2R1U2R1U1R1U1R1U1R1U1R 1UIRIUIR3DIRIDIRIDIRIDIRIDIR 1D2R1D2R1D2R1D2R1D2R1D2R1D2R1D1R 1DIRIDIRIDIRIDIRIDIRIDIRIDIR 1D1R1D1R1BL26BD2D1ØF3D2G3L2H3U2E 3" 2100 PAINT(40,116),2,4 211Ø PAINT(38,138),4,4 212Ø PAINT(38,15Ø),4,4 213Ø CIRCLE(216,14Ø),3Ø,,.25 214Ø DRAW"BM188,14ØE15U2R1U2R1U2 R1U2R1U2R1U2R1U2R1U1R1U1R1U1R1U1





#### WE'VE CHOSEN THE BEST OF OVER 760 PROGRAMS (OVER 6 YEARS OF ACCUMULATING FINE SOFTWARE), AND PACKAGED THEM FOR YOU. 12 PROGRAMS EACH PACKAGE. COLOR COMPUTER I, II or III. SPECIFY TAPE OR DISK. ONLY \$29.95 EACH PACKAGE! 5 NEW ONES! #1 Home Mgmt I #2 Education #3 Adventures II #3 Adventum Dungeon Master Hired, Tired, Fired Iceworld Jungle Keys Amulet of Power The Tip Cookies Barracks Project Rambo Zigma Experiment Budget Checkbook Balancer Cost of Living Tinycalc Spreadsheet Electronic Datebook Account Manager Stock Market Word Processor Lottery Analyst Coco Database Coco Terminal Bactender Hash Card Spanish Lessons Typing Tutor Creativity Test Arith. Football Cost of Living Math Tutors 1, 2 Trigonometry Tutor Typing Game Word Tests Taking Alphabet Clown Dunk Math NEW Bartende #4 Business Helper #5 Games III #6 Electronics Tutorial Electronics 1 + 2 Flectronics 3 + 4 Workmate Word Processor Sandy Rover -Gray Lady DISK NEW NEW Flippy The Seal Abie Builders Spreadsheet Calendar Electronics 5 ONLY Electronics 5 + Electronics 7 + Electronics 11 -Electronics 13 Electronics 13 Electronics 14 Electronics 15 Electronics 17 Electronics 18 Abie Builders Panzer Mrs Pac Fire Runner Cosmic Rays Dig Battle Tank Accounts Receivable 10 Accounts Hecelvable Accounts Payable Income Property Mail List Small Business Helper Stock Charling Job Log Asset Manager Kron King Pede #9 Coco 3 Only #8 Gamble Issue #7 Machine Lang. Tut. Paint Coco 3 Convert Coco 3 Demon's Castle Function Keys Basic Compiler ML Tutorial Pt. Horse Racing NEW? NEW Hack Track Black Jack Slot Machine ML Tutorial Pf. 1 ML Tutorial Pf. 2 ML Tutorial Pf. 2A, 3B ML Tutorial Pf. 4 ML Tutorial Pf. 4 ML Tutorial Pf. 6 ML Tutorial Pf. 6 ML Tutorial Pf. 8 ML Tutorial Pf. 8 ML Tutorial Pf. 8 ML Tutorial Look Coco Technical Look Pfs. 1-3 Function pwy-Bowling 3 Coco 3 ( Coco 2 Wizard Coco 3 Drawer H-Res Chess FYR-Draca 3 Whammy 3 Slot Machine Lottery Analyst Coco Keeno Lucky Money Betting Pool Baccarat Draw Poker Turtle Races Whammy 3 Coco 3 Screen Print Hi-Lo Craps RAINBOW 2995 EACH SET TURN TO PAGES 115 & 177 FOR A COMPLETE LISTING OF ★ Special This Month ★ Buy 2 Packages and get 1 VISA Tab FREE ALL OUR PROGRAMS

T & D Subscription Software • 2490 Miles Standish Dr. • Holland, MI 49424 • (616) 399-9648

BEST

1L3U1L3U1L3U1D42U1R3U1R3U1R3U1R3 412Ø PAINT(128,13Ø),2,4 U1R3U1R3U1R3U1R3U1R3U1R3U1R3U1R4 413Ø PAINT(88,13Ø),2,4 U1R4U1R4U1R4U1R4U1R4D4F3R8E3U4R3 414Ø PAINT(99,14Ø),2,4 D1R3D1R3D1R3D1R3D1R3D1R3D1R3D1R3 415Ø PAINT(1Ø8,14Ø),2,4 DIR3DIR3D1" 416Ø PAINT(138,14Ø),2,4 3Ø5Ø DRAW"BM166,182R3D1R3D1R3D1R 417Ø PAINT(15Ø,135),2,4 3D1R3D1R3D1R4D1U42L3D1L3D1L3D1L3 418Ø DRAW"BM124,8G1ØF25G8D6E22H2 D1L1D1L1D1L1D1L3D1L3D1L3D1L4D1L4 8U2R2D2L2BD17BL4E1Ø" D1" 419Ø PAINT(134,32),4,4 4200 PAINT(122,12),3,4 3Ø6Ø PAINT(8Ø,168),4,4 3Ø7Ø DRAW"C2BM34,8D8BU8R4D4L4BR4 421Ø PAINT(248,184),2,4 422Ø FORP=1T01ØØ:NEXTP D4BR16BU8BR4L4D8R4BR4BU8BR4L4D8R 4U8BR8L4D8R4BR8L4U8R4D8BR2ØL4U8R 423Ø FORRE=1TO2:PLAY"T301L4CP8L8 4BR4D8BR4U4L4BR4U4BR4BD8U8R4D4L4 O2GP64L8G01P9L7GP9O1L4CP8L8O2GP6 F4BR4U8BR8L4D4R4D4L4BR8BU8R2D8BU 4L8G01P9L7GP8":NEXTRE 8R2BR4BD8U8F2E2D8BR4U8R4D4L4BR4D 424Ø PLAY"T304L2C03L4.BL8AL2GP4L 4BR4BU8BR4L4D4R4D4L4" 8FP8L2EL2DL4.CO2L8GP64L8G01P9L7G 3Ø8Ø DRAW"C2BM179,8D8E2F2U8BR4BD P803L2.AP16L8AP9L2.BP16L8BP904L4 .CO2L8GP64L8G01P9L7GP802L8C":FOR 8U8R4D4L4F4BR8L4U4R4BL4U4R4BR4BD 8U8R4D4L4BR4D4BR4BU8R2D8BU8R2BR4 AG=1T03:PLAY"02T4ØL16BL16B-L16A BD8U8BD4R4BU4D8" L16A-L16GL16G-L16FL16EL16E-L16DL 16D-OIL16CL16BL16B-L16AL16A-L16G 3Ø9Ø FORP=1TO4ØØ:NEXT P 3100 PLAY"OIT3L4F02L9CP78L9DP78L L16G-L16FL16EL16E-L16DL16 425Ø NEXT AG 9CP801L4CP78L9AP8L6GP9L4F02L9CP7 8L9DP78L9CP801L4CP78L9AP8L6G04L9 426Ø CLS6:PRINT@74,"\*\*\*surprise\* CL9FP8L9FL9GL9FL9EL9DP7L9DP4L9DL \*\*";:PRINT@138,"press any key"; 427Ø NY\$=INKEY\$:IF NY\$=""THEN 42 9GP7L9GL9AL9GL9FL9EP8L9CP4L9CL9A P8L9AL9B-L9AL9GL9FP8L9DP8L9CL9CL 7Ø 9DP8L9GP8L9EP8L4FP2" 428Ø PMODE3, 1: PCLS7: SCREEN1, 1 311Ø PLAY"OIT3L4F02L9CP78L9DP78L 429Ø DRAW"C6BM22,42H16BF8E8BH8F1 6BG8BD8G16BE16F8G8H8BF8G8BD8G8F1 9CP801L4CP78L9AP8L6GP9L4F02L9CP7 6BH8E8H8BG8BF16BD8G16BE16F8G8H8B 8L9DP78L9CP801L4CP78L9AP8L6G04L9 G8BD8BR1ØF8G8H8BF8E4F8" CL9FL9GL9AL9GL9FL9EL9DL9F03L9B-0 4300 DRAW"C8BM40, 16D150BU150R5D1 4L9CL9DL9FL9GL9AL9B-L9AL9GL9FL9E ØR5D1ØR5D1ØR5D1ØR5D1ØR5D1ØR5D1ØR L9GL9CL9DL9EL9G05L9FL9EL9DL9C04L 9B-L9AL9GL9FL9EL9DL9EL9FL9GL9AL9 5D1ØR5D7ØBU7ØU8ØBR16D15ØR45BL45B B-P8L9EP8L4.F" U7ØR45BL45BU8ØR45BR16D15ØR5U1ØR5 312Ø FOR P=1TO4ØØ:NEXT P:GOTO 23 UlØR5UlØR5UlØR5UlØBDlØR5DlØR5DlØ R5D1ØR5D1ØR5U15Ø" ø 4000 PMODE3, 1: PCLS: SCREEN1, Ø 431Ø DRAW"C6BM242,16G8F8E8BG8H4G 4Ø1Ø DRAW"BM33,18ØU12ØR19ØD12ØL1 8BD8G8F16E8BH8G8BF8BD8G16BE16F8G 8H8BF8G8BD8G8F16BH16BE8F8G8R12BL 90" 4Ø2Ø CIRCLE(129,18Ø),86,,1.2,.5Ø 12BF8BD8G1ØBG4G2H2E2F1BF2G2BD8BE ,ø 6E1ØBG14F2G2H3E2F1" 4Ø3Ø PAINT(4Ø,84),4,4 432Ø FORP=1 TO 4ØØ:NEXT P:FOR X= 4Ø4Ø DRAW"BM42,18ØE2ØBR13ØF2ØBH2 1TO 4 ØU8BD8D8L13ØU16R13ØBL2ØU1ØL9ØD1Ø 433Ø PLAY"OIT2L16GL8G+L16AL16A+P BU6L1ØD6BR11ØU6L1ØBU4BL8ØH6U2L1U 1602L16B-P8L8.B-" 2L1U3E8U3H6R6D1R1D1R1D1R1F6D3G6D 434Ø NEXTX 3L1D1L1D6BR35H1ØU6E12U4H8R6D1R2F 435Ø PLAY"P1602T2L8B-P16P3203L2E 1ØD6R1D1R1D1R1D1R1D1R1D1R1D1R1D1 -L8DP16P32L4E-P8L4GP8L8FL8GL8E-L G18BR26H6U3E12U3F4D4G6D1R1D1R1D1 8FL8GL8E-L8FP8L32FL32F+L16GP16L3 RIG6" 2E-L32EL16FP16L32D-L32DL2E-P16L8 4050 DRAW"BM95,142E4R2D1F2R2E8D4 E-P16L4GP8L4B-P8T504L16C03L16B04 F4BR16E3R3U3F6" L16C03L16B04L16C03L16B04L16C03L1 4Ø6Ø PAINT(88,136),2,4 6B04L16C03L16B04L16C03L16B04L1C" 4Ø7Ø PAINT(11Ø,172),3,4 436Ø PLAY"P2P4T2O4L8E-P4O3L2B-P9 4080 PAINT(110,162),2,4 L8GP16L8.GP7L8E-05P4L4.FP8L8E-L8 4Ø9Ø PAINT(12Ø,15Ø),2,4 FP1601L4G03L8GP16L8F04L2E-L8CP16 41ØØ PAINT(174,15Ø),2,4 L4CO3P8L8B-P4O4L2E-P4O1L2E-" 411Ø PAINT(78,15Ø),2,4 437Ø FORP=1TO4ØØ:NEXTP:GOTO23Ø

6

### **The COCO hardware store**

**Super Controller** 

Works on all COCOs - 1, 2 or 3 with or without Multi-Pak Interface.
 One 24/28 pin socket for 8K ROM, 2764, or 27128 EPROM.
 Internal MINI-EXPANSION-BUS connector for one DISTO Super Add-On.

Buffered Read/Write sector achieved without halting the CPU.

 Continual use of keyboard even while reading or writing to disk.
 System's clock no longer looses time during Read & Write.
 NMI is blocked and transferred to IRQ in software for low CPU overhead. Completely Interrupt driven for fast & smooth Multi-Tasking operations.

Real Time Clock & Printer Interface

Have the Real Time, Date and Year displayed on your screen at a simple command.

Fantastic

Radio Shack/Tandy controller compatible.

Gold Plated edge connectors.

Under OS-9:

· Low Power draw; within COCO's requirements.

Drivers written by KEVIN DARLING

### COMPUT

A Superb Controller. Along with the included C-DOS, plug-in three more software selectable DOSes or 2764 or 27128 EPROMs burned to your liking.

The Internal Mini-Expansion-Bus lets you add some incredible features to the controller. Disto Super Add-Ons were designed to fit neatly inside the controller case.



This Muti-Board is an adapter that plugs in any Disto Super Controller, Ramdisk or MEB Adapter.

It includes a new and improved Printer Port (Centronics compatible), a faster Real Time Clock (works at 2MHz.) and a true RS-232 Serial Port (external 12 volt AC adapter required). DB25 cable included.

It fits neatly inside the metal case and is still within Tandy's power limits. It also works with or without a Multi-Pak.



We accept phone orders

CRC

•

Include S&H of \$4 or \$8 if order exceeds \$75

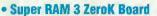
COMPUTERS

- A Stand-Alone (Multi-Pak required) adapter that gives the user a true RS-232 Serial Port.
- · Completely compatible with OS9's ACIA software. Compatible with software that requires
- the Tandy Deluxe RS-232 Pack. DB-25 cable included.

Master Card and Visa Accepted

10802 Lajeunesse, Montreal, **Ouebec, Canada H3L 2E8** 

### with RS-232 Serial Port.



Now is the time to upgrade your COCO 3 to 512K of memory. Just add the memory chips and install in your COCO 3.

#### \$24,95

#### MEB Adapter

A Stand-Alone Mini-Expansion-Bus in which you can plug any other Disto Adapter directly in a Multi-Pak without the need for a Super Controller or Ramdisk.



Coming this fall to a dealer near you

Real Time Clock, Printer Port, RS-232 & Hard Disk Interface all in one neat package

Sorry: No personal cheques

**Call for Canadian Prices** 

TN C

383

A LOW COST EPROM Programmer that attaches directly to any Disto Super Controller or MEB adapter to program those often used utilities. \$49.95

\$39.95

\$54.95

\$130.

ADD-O

Hard Disk Interface

Mini EPROM Programmer

A Hard Disk Interface fully compatible with SASI controller. Fits inside the Super Controller, Ramdisk or MEB Adapter. OS-9 drivers included. Also available



SCAL



#### RAINBOW'S BROADENING ITS SPECTRUM

THE RAINBOW and the Delphi Information Utility have joined together to allow CoCo owners all over the world to connect with one another!

Delphi is a full-service information utility. It offers everything from upto-the-minute news stories from The Associated Press to electronic mail services. But, best of all, it now has a special forum for Color Computer owners, and it's operated by the people who bring you THE RAINBOW each month.

The CoCo Special Interest Group (SIG) features a variety of services, including an open forum where you can send and receive messages from Color Computer owners all over the world. It also has several databases to which you can upload your favorite programs and from which you can download programs written by other CoCo enthusiasts. Some of these databases are BASIC programming, OS-9 and home applications.

When setting up your account with Delphi, if you do not have a credit card or prefer not to use it, Delphi requires that you send \$25 to give your account a positive balance. This will be refunded after your first free hour if you choose to no longer use the system or it will be applied to future connect charges. If you do not maintain a positive balance, you will be charged \$3.50 each month for direct billing.

#### PEEK INTO THE RAINBOW

The CoCo SIG's conference feature allows you to meet electronically with other members of the CoCo Community. You can join conferences with notables such as Dale Puckett, Cray Augsburg, Marty Goodman, Don Hutchison, Jim Reed, Lonnie Falk and others — on a regular basis. Conference schedules will appear in THE BAINBOW each month. Be sure to check online announcements for changes and additions.

#### THE OTHER SIDE OF THE RAINBOW

On Delphi, you also are able to buy RAINBOW ON TAPE — order a whole set, or download an individual program immediately. You can also renew your RAINBOW subscription, make a fast and easy order for software or hardware from a multitude of vendors, or inquire about products on the CoCo SIG.

We also have a number of **programs that you can download** and use, just for the cost of the time you spend transferring them. There'll also be **corrections for RAINBOW articles**, helpful hints and many other useful features.

#### FREE LIFETIME MEMBERSHIP

THE RAINBOW is offering subscribers a free lifetime subscription to Delphi — a \$24.95 value — and a free hour of connect time — a \$7.20 value at either 300, 1200 or 2400 Baud — so you can sample Delphi and the RAIN-BOW CoCo SIG. That's right. Your subscription to THE RAINBOW entitles you to this \$32.15 value as a free bonus!

If you're not a RAINBOW subscriber, just enter your order when you sign on with Delphi and you'll get the same great deal! For our \$31 subscription fee, you'll get the finest Color Computer magazine ever, a free lifetime subscription to Delphi and a free hour of connect time.

#### **SAVE EVEN MORE**

Want to save even more? While you're online you can order, for only \$29.95, a deluxe package which includes the Delphi membership, the Delphi Handbook and Command Card (\$21.95) and a total of three hours of connect time (\$21.60).

Delphi provides us all with Immediate CoCo Community. Check it out today. After all, you can sample it for free!

Problems? Call Delphi: (800) 544-4005 (617) 491-3393

## DELPHI TYPE: GROUP COCO

# **COMMUNITY TOGETHER**

### How to reach RAINBOW's Color Computer SIG . . .

There are several ways to connect to Delphi and THE RAINBOW'S CoCo SIG. In most cities you will not even have to pay long distance charges; you can use special data communications networks like Telenet, Tymnet and the Canadian Datapac network.

First, set your terminal program to operate at either 300 or 1200 Baud (depending on the modem you have), and also select either 7 bits with even parity or 8 bits with no parity, and one stop bit. (If one combination doesn't work, try another.)

Decide which network you should use. There is no surcharge for Telenet or Tymnet. Canadian residents using Datapac will be charged an additional \$10.80 (U.S.) per hour.

**On Telenet:** Uninet network has merged with Telenet. To get the Telenet number for your area, call (800) 336-0437. After you call the local access number and make connection, press ENTER twice. When the "TERMINAL=" prompt appears, press ENTER again. When the "@" prompt appears, type C DELPHI and press ENTER.

On Tymnet: Call (800) 336-0149 to get the Tymnet number for your area. After you dial your designated number and connect, you will see either "garbage" or a message saying "please type your terminal identifier." At this point, even if the screen is garbled, simply press 'A'. When "please log in:" appears, type DELPHI and press ENTER.

From Canada (on Datapac): Call Delphi Customer Service at (617) 491-3393 to get the Datapac number for your area. After you connect, press the period key (.) and ENTER (use two periods if you're using 1200 Baud). Type SET 2:1, 3:126 and press ENTER. Now type p 1 3106, DELPHI; and press ENTER. Delphi's new rates indicate an additional \$10.80 hourly surcharge for evening use of Datapac, which means a total of \$18 (U.S.) for connect time.

From other countries: Many countries have their own data networks that can connect to either Telenet or Tymnet. Check with the telephone authorities in your country for details on how to sign up for this service. When you have an account set up, you can reach Delphi with a "host code" of 3110 6170 3088 through Telenet, or 3106 90 6015 through Tymnet. (You'll have to pay the toll charges for this connection.)

Type in Your Username

If you're already a subscriber to THE RAINBOW, at the

"USERNAME:" prompt, type JOINDELPHI and press ENTER. At the "PASSWORD:" prompt, type RAINBOW. Then, at the "NUMBER:" prompt, type your individual subscription number from the mailing label of your latest issue of THE RAINBOW. (If there are one or more zeros at the beginning of this number, include them.)

If you don't already have a subscription, at the "USER-NAME:" prompt, type JOINDELPHI and press ENTER. At the "PASSWORD:" prompt, type SENDRAINBOW and press ENTER. Have your MasterCard, VISA or American Express card ready, because you'll be led through a series of questions that will enable us to put your RAINBOW and Delphi subscriptions into effect. In an effort to hold down non-editorial costs, we do not bill for subscriptions.

If you make a typing error, just use Control-X and start over. Remember that at any point, when you're on Delphi, you can type HELP to get help on how to use the system. To get off the system just type BYE.

If you find that you're unable to log on to Delphi and enter the CoCo SIG after following these instructions, call us during afternoon business hours at (502) 228-4492. We'll be glad to offer assistance.

#### Come Visit Us! Type: GROUP COCO

After you sign in, you'll be prompted to set up your own, personal "user name" — Delphi is a friendly service, no numbers to remember — and you'll be asked a number of questions so Delphi can set up your account. You'll also be assigned a temporary password.


Delphi will tell you that your account will be ready after 6 p.m. the same day if you sign up before noon (Eastern time zone.) If not, your account will be ready at 6 p.m. the next day. Once an account is verified and opened, each RAINBOW subscriber will be credited with an hour of free time!

When you log back in, use your chosen username and your temporary password to access the system. At that point, you will meet Max, who will help you configure things and will change your temporary password into your own *personal* password. This is the password you will use for subsequent sessions — or until you change it.

After Max bids you goodbye, you'll wind up at the Delphi Main Menu; type in GROUP COCO and join us on the CoCo SIG!



Adding color to Solitaire on the CoCo 3



## Solitaire, the Next Generation



#### **By George Quellhorst**

ver since Solitaire first entered our house in December of 1986, it has been a favorite with the whole family. And judging by the various additions and alterations that have

George Quellhorst lives in Painesville, Ohio, and has had a CoCo since the 4K days. He enjoys writing programs on his two CoCo 2s and a CoCo 3 with RGB monitor. been published in THE RAINBOW since then, it must be a favorite with many others as well.

You can easily imagine our dismay when we purchased a brand-new Color Computer 3 and discovered that we had to be satisfied with playing our favorite game in black-and-white. It was as though we were forced backward into the Stone Age of computing!

After many sleepless nights and lots

of complaining, my 18-year-old son and I put our minds into the programming mode, turned on the computer and set out to convert this game so it could accommodate the Hi-Res graphics screen of the CoCo 3.

CoCo 3

Thanks to the many REM statements in Tudor P. Jones' listing, the unravelling of his program was a rather easy task. We used the program published in the December 1986 issue of THE RAIN- BOW ("The Solitary Endeavor," Page 76) and added the "automatic finish" provided by Vincent Johnson in the January 1988 issue ("*Solitaire* Upgrade — Automatic Finish," Page 171).

Solitaire 3 is written to work with an RGB monitor. For those of you who have a composite monitor, the following changes will have to be made in the program: In Line 5, change the RGB to CMP and the PALETTE 2,28 command to PALETTE 2,10; in lines 30 and 136, change the POKE65434,8 to POKE 65434,10.

You could also replace the 2 with an 11 in those three lines, although both result in a blue background. A 10 will give you a slightly darker color. POKE65434 is what I call the "Border Poke." More about this later.

The only addition we made to the regular program (and not possible on a CoCo 2) is an ON BRK GOTO command. Because the BREAK key is so close to the up arrow key on the CoCo 3, it is pressed by mistake many a time in the heat of a game. On a CoCo 2, it is an easy matter to type SCREEN1,0:CONT and save the game. The CoCo 3, however, does an automatic HCLS every time you use the HSCREEN command. All is not lost, though, as poking a value of 51 into Address 59078 will cancel the automatic HCLS. The ON BRK GOTO statement in Line 5 routes the program to Line 135 every time the BREAK key is pressed. Line 136 pokes the correct value into Address 59078, cancels the automatic HCLS, gives an HSCREEN2 command and routes the program to a convenient INKEY statement. The original value of 141 is "poked" back into this location in Line 30 to guarantee that the HSCREEN is cleared at the start of a new game and also when Q is pressed.

The rules are straight from Hoyle, and the title screen displays complete instructions on how to play each time you start a new game. Those who are new to this computer version of solitaire will find it very easy to play. The game is controlled entirely by the four arrow keys, the numbers 1 through 7, the letter Q and the space bar.

In the usual fashion, the cards are dealt and displayed in seven rows, each stack or row containing an amount of cards that corresponds to its row number. Simply put, the first row contains one card, the second row holds two, the third row holds three, etc. The last card in each row is dealt face up.

The four aces will be placed above the first four columns of cards. The leftover

cards are placed in a stack directly above the sixth row; three of those will be on display at a time and can be accessed by pressing the space bar. A small display above the fifth row assists you in playing the game. The object of solitaire is to return all cards to the top four rows in ascending order starting with the aces.

The up arrow and a number (1 to 7) are used to move cards from a bottom row to one of the top stacks. The down arrow in conjunction with a number (1 to 7) is used to move a card from the display to one of the bottom seven rows. The rows must be built in descending order and alternating colors (a heart or a diamond on a club or a spade). The left arrow will move an ace or other card from the display stack to the corresponding stack on the top row. An ace should be moved up as soon as it becomes available. The right arrow is used in conjunction with two numbers (1 to 7) to move a card or cards from one row to another.

Any illegal move will cause a "no" message to be displayed above the fifth row of cards. A double line on the top of a card indicates that there are still unexposed cards underneath that particular card.

Once a row is completely cleared out, leaving an empty space, it can be filled only by bringing down a king or by moving a row of cards that is built on a king. A whole stack of cards or even part of a stack can be moved from one pile to the next providing the descending/alternating rule is followed. The game is won when all the cards in the bottom rows have been placed in the proper order on top of the four aces.

#### How to Cheat

It stands to reason that not all games can be won. That is where the letter Q comes in handy. It stands for "quit." Pressing Q will clear the screen and route the program back to the title screen.

Those of you who love to cheat (and maybe win a couple more games) can make a few changes in the program that will allow you to bring down any card to an empty space and also to move a row or part of a row to another even if that row is not built on a king: In the beginning of Line 75, remove the RA=13 AND so that the line reads IF CD(F,1)=0 THEN, etc.; in Line 120, remove the 23ELSE118 at the end and replace it with I=I+1:GOTO121ELSE 118. Of course, you're not playing in accordance with the rules of the game, but this does make winning a little bit easier. Be careful, though; this game is very addictive.

#### Make a Run for the Border Poke

Shortly after my son and I converted this game to run on the CoCo 3. I purchased OS-9 Level II and discovered that it has a border command, allowing one to "paint" a colored border around any one of the five HSCREENs. Ever since I got a CoCo 3, that ugly black border around my beautiful Hi-Res graphics screen has bothered me no end. Although I consider myself a good BASIC programmer, when it comes to machine language or the inner workings of those "little black chips" inside the computer, I am kind of lost. Still, I wondered why OS-9 could have a border command if Super Extended BASIC could not. The GIME chip obviously was able to color the border. After all, it does so under OS-9.

Well, to make a long story short, I obtained a copy of the GIME chip's specifications and started looking into this matter. The first thing I discovered was that the chip does indeed have a border register — a place in memory that controls the color of the border around the HSCREENS. The second discovery was that all the values in this register or address are set to zero or black, in order to make the CoCo 3 backward-compatible with earlier CoCos.

A little experimentation soon revealed that poking a value other than zero into this location, &HFF9A or 65434 decimal, does indeed result in a colored border around the Hi-Res graphics screens, including the two text screens. The only drawback is that for some reason this poke does not work in the immediate mode - you can't directly type WIDTH80: POKE65434, 8 and expect a colored border. This poke works only within a running program. You may poke any value between 0 and 63 into this address. However, pressing BREAK or the reset button will reset this value back to 0, or black. And Hi-Res text screens, when used, are reset to the last CLS command. Therefore, in Line 136 of this program, the BREAK interrupt, it is necessary to re-poke the border color (HSCREEN2:POKE 65434,8).

(Questions or comments about this program may be directed to the author at 63 South State St., Painesville, OH 44077. Please enclose an SASE when writing for a reply.)

V	1464	9011
	23	11196
	28	12697
	37	134 121
	52	END56
	74	

## The listing: SOLTAIR3


5 CLEAR: RGB: HSCREENØ: WIDTH4Ø: ONB RKGOTO135: POKE&HF8ØF, Ø: POKE&HF84 F,Ø:POKE&HF89C,Ø:PALETTEØ,Ø:PALE TTE2,28:HCOLOR4,2:CLS3:POKE65497 ,Ø:DIMDE(52),CO(7,2Ø),C\$(4),S\$(4 ), N\$(14), YC(7), ST(4): R=RND(-TIME R):GOSUB13Ø:GOTO24 6 N\$=INKEY\$:IF N\$=""THEN6ELSERET URN 7 HLINE(272,9)-(286,32), PRESET, B  $F:Nl=INT(D/1\emptyset):N2=D-Nl*1\emptyset:IF N2=$ 1THEN N2=14 8 IF N1=1THEN N1=14 9 IF N1=ØTHEN1ØELSEHDRAW"BM272,3 2;XN\$(N1);BR4XN\$(N2);":RETURN 1Ø HDRAW"BM272,32;XN\$(N2);":RETU RN 11 IF CA<14THEN RA=CA:SU=1:RETUR N 12 IF CA<27THEN RA=CA-13:SU=2:RE TURN 13 IF CA<4ØTHEN RA=CA-26:SU=3:RE TURN 14 RA=CA-39:SU=4:RETURN 15 HLINE (XC, YC) - (XC+11, YC+1), PSE T, B:RETURN 16 HLINE (231, Ø) - (263, 39), PRESET, BF:RETURN 17 HLINE (XC, YC) - (XC+32, YC+39), PR ESET, BF: RETURN 18 IFSU=1ORSU=3THENHLINE(XC,YC)-(XC+32, YC+39), PSET, B: HCOLOR3, 2:H DRAW"BM"+STR\$ (XC+5)+", "+STR\$ (YC+ 8) +"XN\$ (RA) ; ": HDRAW"BM"+STR\$ (XC+ 24)+","+STR\$(YC+8)+"XS\$(SU);":HD RAW"BM"+STR\$ (XC+17) +", "+STR\$ (YC+ 32) +"XC\$ (SU) ; ": HCOLOR4, 2: HPAINT ( XC+11, YC+22), 3, 3 19 IFSU=20RSU=4THENHLINE(XC,YC)-(XC+32, YC+39), PSET, B: HCOLOR12, 2: HDRAW"BM"+STR\$ (XC+5)+", "+STR\$ (YC +8) +"XN\$ (RA) ;":HDRAW"BM"+STR\$ (XC +24)+","+STR\$(YC+8)+"XS\$(SU);":H DRAW"BM"+STR\$(XC+17)+","+STR\$(YC +32) +"XC\$ (SU) ; ": HCOLOR4, 2: HPAINT (XC+11,YC+22),12,12 20 RETURN 21 IF  $CO(F,1) = \emptyset$  ORCO(F,2) =  $\emptyset$ THEN2 2ELSERETURN 22 HLINE (XC, 43) - (XC+32, 44), PRESE T, B: RETURN 23 XC=186:YC=1:GOSUB17:HDRAW"BM1 95,2Ø;U6F4D2U6BR5R2FD4GL2HU4E":F

ORN=1T05ØØ:NEXT:GOSUB17:GOT034 24 LOCATE11, Ø:ATTR3, 2: PRINT"S O L I T A I R E";:LOCATE11,1:PRINT TR1,2:PRINT"PRESS: - SPACEBAR -" ;:ATTR3,2:LOCATE1,5:PRINT"TO DIS PLAY YOUR NEXT CARD":LOCATE1,7:A TTR1,2:PRINT"- DOWN ARROW AND CO LUMN NUMBER -";:ATTR3,2 25 LOCATE1, 8: PRINT"TO MOVE CARDS FROM DISPLAY TO COLUMNS":LOCATE 1,1Ø:ATTR1,2:PRINT"- LEFT ARROW -";:ATTR3,2:LOCATE1,11:PRINT"TO MOVE CARD FROM DISPLAY TO TOP ST ACK":LOCATE1, 13:ATTR1, 2:PRINT"-UP ARROW AND COLUMN NUMBER -";:A TTR3,2 26 LOCATE1, 14: PRINT"TO MOVE CARD FROM COLUMN TO TOP STACK":LOCAT E1,16:ATTR1,2:PRINT"- RIGHT ARRO W AND COLUMN NUMBERS -";:ATTR3,2 27 LOCATE1, 17: PRINT"TO MOVE CARD S FROM COLUMN TO COLUMN":LOCATE6 ,2Ø:ATTR7,Ø:PRINT"PRESS [Q] TO Q UIT AT ANY TIME"; : ATTR3, 2: LOCATE 3,21:ATTR7,Ø:PRINT"MOVE ALL CARD S TO TOP STACK TO WIN";:ATTR3,2: LOCATE3, 23: ATTR3, 2, B: PRINT" DECK BEING SHUFFLED";:ATTR3,2 28 FORI=1TO4:ST(I)=Ø:NEXT:FORI=1  $TO7:YC(I) = 45:FORJ = 1TO2\emptyset:CO(I,J) =$ Ø:NEXT:NEXT 29 FORI=1T052:DE(I)=I:NEXT:FORI= 1TO52: J=RND(52): N=DE(J): DE(J)=DE(I):DE(I)=N:NEXT:LOCATE3,23:PRIN T"DECK BEING SHUFFLED";:ATTR3,2, B:LOCATE25,23:ATTR3,2,B:PRINT"PR ESS <ENTER>";:ATTR3,2:GOSUB6:ATT R3,2 3Ø HSCREEN2: POKE65434,8: HCLS2: HC OLOR4,2:POKE59Ø78,141 31 HDRAW"BM26,19Ø;XN\$(14);":J=26 :FORI=2T07:J=J+44:HDRAW"BM"+STR\$ (J)+",19Ø;XN\$(I);":NEXT 32 J=Ø:K=24:FORI=1T07:J=J+1:FOR N=1TO J:K=K+1:CO(I,N)=DE(K):DE(K))=-1:NEXT:NEXT:XC=-33:YC=45:FORI =1TO7:CA=CO(I,I):GOSUB11:XC=XC+4 4:GOSUB18:IF I=1THEN NEXT ELSE H LINE (XC, 43) - (XC+32, 44), PSET, B:NE XT 33 CA=DE(3):GOSUB11:XC=231:YC=Ø: GOSUB18:D=3:GOSUB7 34 IF DE(1)>ØTHEN37 35 N=Ø:FORI=28TO292STEP44:IFHPOI NT(I,43)=4THEN I=292:N=1 36 NEXT: IF N=ØTHEN137 37 XC=186:YC=1:GOSUB17:IFST(1)+S T(2)+ST(3)+ST(4)=52THEN39ELSE XC=187:YC=15:GOSUB15

38 GOSUB6: IF N\$="Q"THEN5ELSEIF N

\$=CHR\$(32)THEN41ELSEIF N\$=CHR\$(1

# SUNDOG SYSTEMS





Become RASTANN, Warrior King, on the quest to regain his rightful crown, hidden deep within a sinister land. Battle monsters, gain magic and weapons, and travel through harsh wilderness and dark castle dungeons in this medieval realm. From the creator of *Kung-Fu Dude* comes this awesome arcade game for the CoCo III! *Warrior King* uses the most detailed 320x200 16 color graphics and high speed machine code to vault you into a world of fantasy. Dare ye challenge the many perils ahead in order to become WAR-RIOR KING? Req. 128K CoCo III, disk drive, and joystick. Only \$29.95.

# In Quest of the Star + Lord



This is THE graphic adventure for the CoCo III! Unparalleled 320x200 animated graphics will leave you gasping for more! You quest for the Phoenix Crossbow in this post-holocaust world of science and fantasy. *In Quest of the Star Lord* is a full 4 disk sides of mind-numbing adventure! Req. 128K CoCo III and disk drive. Only \$34.95. Hint Sheet: \$3.95.

"A dynamite program! The best graphics I've seen to date on the CoCo III. You have to see it to believe it."

արերություներություն

- 8/88 Rainbow review



An exciting arcade game. The BEST karate game ever created for the CoCo! Destroy opponents and evade obstacles as you grow ever closer to your ultimate objective. Spectacular graphics, sound effects, and animation! Req. 64K CoCo, disk drive, and joystick. Only \$24.95.

"The CoCo karate gap has been filled and Kung-Fu Dude does it excellently. I highly recommend it!"

- 2/88 Rainbow review





Sundog Systems 21 Edinburg Drive Pittsburgh, PA 15235 (412) 372-5674



The epic adventure is back! The largest adventure campaign ever seen for the CoCo is again available! A total of six disks of intense graphic adventure will have you playing for weeks! Each section is a two-disk stand alone adventure, but all three together form an epic saga. Quest for the legendary Earthstone in the ancient dwelling of the dwarves while you enjoy the classic graphics that made this trilogy famous! Each adventure can be purchased separately for \$29.95, the lowest price ever, or you can purchase the entire set for only \$74.95! Req. 64K CoCo and disk drive.

"One of the best adventures I have experienced to date!" — 6/86 Rainbow review "The animated graphics are dramatic, details

"The animated graphics are dramatic, detail ed, and excellent!" — 11/87 Rainbow review "The adventure of a lifetime. Don't miss out!" — 7/88 Gamer's Connection review





Become a superhero in this unique 64K action adventure. Great graphics and sound effects! See 5/87 Rainbow review. Disk \$19.95.

# DRAGONBLADE

Another great 64K animated adventure! Can you obtain the enchanted sword to slay the evil dragon? See 11/86 Rainbow review. Disk \$19.95.



MILE ELEV



Enter the era of monsters and magic in this spiendid 64K animated adventure! See 12/86 Rainbow review. Disk \$19.95.

Personal checks, money orders, and American C.O.D. orders accepted. Include \$2.50 for S/H. \$3.00 extra for C.O.D. orders. PA residents add 6% sales tax. Authorship and dealer inquires welcome.

```
Ø) THEN62ELSEIF N$=CHR$(9) THEN85E
LSEIF N$=CHR$(94) THEN48ELSEIF N$
=CHR$(8)THEN128ELSEGOTO38
39 HDRAW"BM122, 110; F4NE4D6BR10H2
U6E2R4F2D6G2NL4BR9H2U8BR8D8G2NL3
BR3BE1ØD7F3E2F2E3U7BR7D1ØBR7U1ØF
8D2U1Ø":FORZ=1T01Ø:SOUND18Ø,1:NE
XTZ: HPRINT (14, 17), "PRESS ANY KEY
":GOSUB6:RUN
40 ' Start of spacebar.
41 HDRAW"BM188, 13; E4NL4NH4NU4NE4
NR4NF4D4":XC=231:YC=Ø:GOSUB17
42 IF DE(1) = -1THEN23
43 D=D+3:IF DE(D)>ØTHEN46
44 D=D-1:IF DE(D)>ØTHEN46
45 D=D-1:IF DE(D)<ØTHEN D=Ø:XC=2
31:YC=Ø:GOSUB17:GOTO42
46 CA=DE(D):GOSUB11:XC=231:YC=Ø:
GOSUB18:GOSUB7:GOTO34
47 ' Start of up-arrow
48 HDRAW"BM191,13;U5L2E4F4L2D5L4
":XC=2Ø4:YC=15:GOSUB15
49 GOSUB6: IF N$="Q"THEN34ELSEIF
N$<"1"OR N$>"7"THEN49
5\emptyset F=VAL(N$): IF COL(F, 1) = \emptysetTHEN23
51 IF F=1THEN F=14
52 I=2Ø:HDRAW"BM2Ø7,13;XN$(F);":
IF F=14THEN F=1
53 I=I-1:IF CO(F,I)=ØTHEN53ELSE
CA=CO(F, I):GOSUB11
54 IF RA<>ST(SU)+1THEN23
55 ST(SU) = ST(SU) + 1: XC = SU + 44 - 33: Y
C = \emptyset: GOSUB17: GOSUB18
56 XC=F*44-33:YC=YC(F):GOSUB17
57 CO(F,I) = \emptyset: IF YC(F)>45THEN YC(
F) = YC(F) - 9
58 GOSUB21
59 IF CO(F,1) = ØTHEN YC=45:GOSUB1
7:GOT034
6\emptyset CA=CO(F,I-1):GOSUB11:YC=YC(F)
:GOSUB18:GOTO34
61 ' Start of down-arrow.
62 HDRAW"BM193, 13; H4R2U5R4D5R2G4
": IF DECK(1) =-1THEN23
63 CA=DE(D):GOSUB11:IF RA<>1THEN
7Ø
64 GOSUB 16
65 ST(SU) = ST(SU) + 1: XC = SU + 44 - 33: Y
C=Ø:GOSUB17:GOSUB18
66 IF D=ØTHEN46
67 I=D:D=D-1:CA=DE(D):GOSUB11:XC
=231:YC=Ø:GOSUB7:IF D>ØTHEN GOSU
B18
68 IF DE(I+1) = -1THEN DE(I) = -1:GO
TO34
69 DE(I)=DE(I+1):I=I+1:GOTO68
7ø XC=2ø4:YC=15:GOSUB15
71 GOSUB6: IF N$="Q"THEN34ELSEIF
N$<"1"OR N$>"7"THEN71
72 F=VAL(N$):IF F=1THEN F=14
73 HDRAW"BM2Ø7,13;XN$(F);":IF F=
```

```
14THEN F=1
74 IF RA=13AND CO(F,1) <> ØTHEN23
75 IF RA=13 AND CO(F,1)=ØTHEN GO
SUB16:CO(F, 1) = DE(D):XC = F*44-33:Y
C=YC(F):GOSUB18:GOTO66
76 Cl=RA:Sl=SU:I=2Ø
77 IF CO(F, 1) = \emptysetTHEN23
78 I=I-1:IF CO(F,I)=ØTHEN78
79 CA=CO(F,I):GOSUB11:N=SU+2:IF
N>4THEN N=N-4
8Ø IF N=S1 OR SU=S1 THEN 23
81 IF Cl<>RA-1 THEN 23
82 GOSUB16
83 YC(F)=YC(F)+9:XC=F*44-33:YC=Y
C(F):GOSUB17:CO(F,I+1)=DE(D):CA=
DE(D):GOSUB11:GOSUB18:GOTO66
84 ' Start of right-arrow.
85 HDRAW"BM188,11;U4R5U2F4G4U2L5
":XC=2Ø4:YC=15:GOSUB15
86 GOSUB6: IF N$="Q"THEN34ELSEIF
N$<"1"OR N$>"7"THEN86
87 F=VAL(N$): IF F=1THEN F=14
88 HDRAW"BM2Ø7,13;XN$(F);":IF F=
14THEN F=1
89 XC=186:YC=3Ø:GOSUB15
9Ø GOSUB6: IF N$="Q"THEN34ELSEIF
N$<"1"OR N$>"7"THEN9Ø
91 T=VAL(N$): IF T=1THEN T=14
92 HDRAW"BM19Ø,28;XN$(T);":IF T=
14THEN T=1
93 J=2\emptyset: IF CO(T, 1) = \emptysetTHEN115
94 J=J-1:IF COL(T,J)=ØTHEN94
95 CA=CO(T,J):GOSUB11:HR=RA:HS=S
U:HY=YC(F):HJ=J:I=2Ø
96 I=I-1:IF I=ØTHEN23
97 IF CO(F, I) = \emptysetTHEN96
98 CA=CO(F,I):GOSUB11:IF HR=RA+1
 THEN 101
99 I=I-1:IF I=ØTHEN23
100 HY=HY-9:IF HY=36THEN23ELSE98
101 N=SU+2:IF N>4THEN N=N-4
102 IF N=HS OR SU=HS THEN 23
1Ø3 HI=I:YC(F)=HY
104 J=J+1:CO(T,J)=CO(F,I):CO(F,I)
)=\emptyset:I=I+1:IF CO(F,I)>ØTHEN1Ø4
1Ø5 I=HI:XC=F*44-33:IF CO(F,1)=Ø
THEN HLINE (XC, 45) - (XC+32, 183), PR
ESET, BF
1Ø6 GOSUB21
1Ø7 IF HY>45THEN YC(F)=HY-9
108 HLINE (XC, HY) - (XC+32, 183), PRE
SET, BF: I=2Ø
109 I=I-1:IF I=0THEN YC(F)=45:YC
=45:GOSUB17:GOTO112
110 IF CO(F,I) = 0 THEN109
lll CA=CO(F,I):GOSUB11:YC=YC(F):
GOSUB18
112 J=HJ:YC(T)=YC(T)-9:XC=T*44-3
3
113 IF CO(T,J) = \emptyset THEN34
114 YC(T) = YC(T) + 9: CA = CO(T, J): GOS
```

UB11:YC=YC(T):GOSUB17:GOSUB18:J= J+1:GOT0113 115  $I=2\emptyset:HY=YC(F)$ 116 I=I-1: IF  $I=\emptyset$ THEN23 117 IF  $CO(F, I) = \emptyset$ THEN116 118 CA=CO(F, I):GOSUB11:IF RA=13 THEN 121 119 I=I-1:IF I=ØTHEN23 120 HY=HY-9:IF HY=36THEN23ELSE11 8 121 YC(T) = 45: YC(F) = 45: HI=I: J= $\emptyset$ : X C=F\*44-33:HLINE(XC,45)-(XC+32,18 3), PRESET, BF:XC=T\*44-33:YC=45 122 J=J+1:CO(T,J)=CO(F,I):CO(F,I) $) = \emptyset : CA = CO(T, J) : GOSUB11 : GOSUB18 : I$ =I+1:IF CO(F,I)=ØTHEN123ELSE YC( T)=YC(T)+9:YC=YC(T):GOSUB17:GOTO 122 123 XC=F\*44-33:I=HI-1:IF CO(F,1) =ØTHEN YC=45:GOSUB17:GOSUB22:GOT 034 124 IF  $CO(F,2) = \emptyset$  THEN GOSUB22 125 CA=CO(F,I):GOSUB11:YC=YC(F): GOSUB18 126 I=I+1:IF CO(F,I)=ØTHEN34ELSE  $CO(F,I) = \emptyset:GOTO126$ 127 ' Start of left-arrow. 128 HDRAW"BM192, 13; H4E4D2R5D4L5D 2": IF DE(1) =-1THEN23 129 CA=DE(D):GOSUB11:IF RA=ST(SU )+1THEN64ELSE23  $13\emptyset$  N\$( $\emptyset$ ) ="BUU4ER2FD4GL2H":N\$(1) ="U4E2F2D2L3R3D2":N\$(2)="BU5ER2F DGL2GD2R4":N\$(3)="BR3L2HBU4ER2FD GLRFDG":N\$(4) = "BR3U6G3DR4":N\$(5)="BR3L2HBU5R4L4D2R3FD2G":N\$(6) =" BR3L2HU4ER2FBD2BL3R2FDG" 131 N\$(7)="BU6R4DG3D2":N\$(8)="BR 3L2HUEHUER2FDGL2R2FDG":N\$(9)="BU FR2EU2L3HUER2FD4":N\$(10)="R2LU5LRUBR5R2FD4GL2HU4E":N\$(11)="UDR3U 6L2R4":N\$(12)="BR1HU4ER2FD4GLBUF 2":N\$(13)="U6BR4G3F3":N\$(14)="R2 LU6DLRBRBD5"

132 S\$(1) ="BR2H3UERFERFDG3U3GU2G UR4DLD": S\$ (2) ="R3HUEFU3GHEL3FGHD 3EFD2U4RDL":S\$(3) = "BU3F2E2H2G2R3HD2":S\$(4) = "BRR2LU2L2R4UL4E2FL"133 C\$(1)="HUH2UH2UH2UHU3EUE2R3F 2E2R3F2DFD3GDG2DG2DG2DG":C\$(2)=" L3ER2HU5G3L3H2U3E2R3FEH2U3E2R3F2 D3G2FER3F2D3G2L3H3D5F2L2":C\$(3) ="H3UH2UH3E3UE2UE3F3DF2DF3G3DG2DG 3":C\$(4) = "L2EU7G3L2H2U4EUE7F7DFD4G2L2H3D7FL2" 134 RETURN 135 HSCREENØ: CLS: PRINT"YOU PRESS ED BREAK": PRINT: PRINT" PRESS ENTE R TO CONTINUE GAME": PRINT: PRINT" PRESS SPACEBAR TO STOP" 136 ZS=INKEYS:IFZS=" "THENEND EL SEIFZ\$=CHR\$(13)THENPOKE59Ø78,51: HSCREEN2: POKE65434,8:GOTO38 ELSE 136 137 XC=186:YC=Ø:GOSUB17:FORF=1TO 7:I=2Ø 138 IF  $CO(F, I) = \emptyset$  THEN I = I - I ELSE  $P(F) = I:GOTO14\emptyset$ 139 IF I>ØTHEN138 140 NEXT 141 IF ST(1)+ST(2)+ST(3)+ST(4)=52THEN39 142 IF INKEYS="Q"THEN5 143 FORF=1T07:I=P(F):IF I=ØTHEN1 5Ø 144 CA=CO(F,I):N=CA:GOSUB11:IF R A<>ST(SU)+1THEN15Ø 145 XC=F\*44-33:YC=YC(F):GOSUB17 146  $CO(F,I) = \emptyset$ : IF YC(F) >45THEN YC (F) = YC(F) - 9147 IF CO(F,1)=ØTHEN YC=45:GOSUB 17:GOT0149 148 CA=CO(F, I-1):GOSUB11:YC=YC(F ):GOSUB18:P(F)=P(F)-1 149 CA=N:GOSUB11:ST(SU)=ST(SU)+1 :XC=SU\*44-33:YC=Ø:GOSUB17:GOSUB1 15Ø NEXT:GOTO141 6

# CoCo Cat By Logan Ward





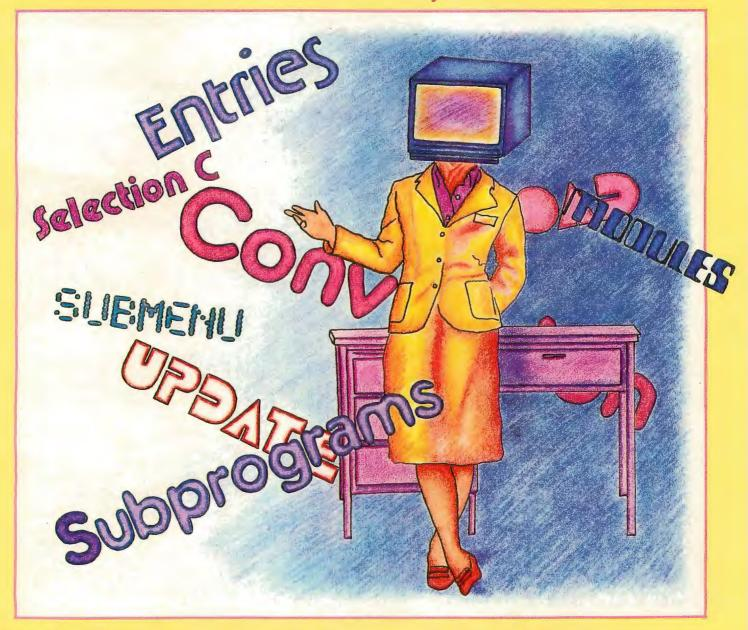


# Feature

Speech/Sound Cartridge Multi-Pack Interface 64K Disk

First in a series of articles developing a new, talking spelling tutor





ne of the most aggravating problems facing management today is that people cannot spell. At best, poor spelling distracts people who notice it, causes confusion and is embarrassing. Parents and

Sam Johnson, a lieutenant commander in the U.S. Navy, is currently stationed in Charleston, S.C. He is an honor graduate of Vanderbilt University and holds an electrical engineering degree. His username on Delphi is SDJ9060. teachers alike admit to consternation and only limited success with students who have difficulty learning to spell. One of the primary reasons for this situation, I believe, is the lack of oneon-one tutoring.

Your CoCo can outshine any computer available at even five to 10 times its cost in taking over your tutorial duties. Although several programs have appeared recently, those available for the CoCo present either multiple choices or pictures. While helpful, these methods unduly restrict the CoCo's capabilities.

Additionally, most applications software would easily run in 64K bytes of memory, but the software companies put in elaborate Hi-Res graphics to dress it up to sell to the unwitting public. This takes up enormous amounts of memory. And the graphics are quickly determined to be little more than minor entertainment with no real benefit, so they wind up in a dusty corner of the classroom. Graphics are sometimes actually distractions from the given task. Some teaching aids draw attention only to themselves, and students do not retain the desired knowledge. They may indeed be enthralled with an educational computer game, but they're watching the little bugs go around the screen, not paying any attention at all to the lesson. If you quiz them even immediately following such sessions, they have retained virtually nothing.

Tandy's Speech/Sound Cartridge ((SS/C) enables CoCo to do a great many of the tasks requiring two-way communications between tutor and student. CoCo can thus handle some of your most exasperating problems: administering drills specific to the needs of the individual, one-on-one quizzes to permit on-the-spot correction and evaluation (read *The One-Minute Manager* sometime) and maintaining records that reflect each student's actual learning data and needs.

In this series, we will develop an educational software system called *EduSpell*, which requires a 64K CoCo with at least one disk drive, a Multi-Pak Interface and the SS/C. *EduSpell* is written entirely in Disk Extended Color BASIC to permit easy customizing.

*EduSpell* is designed as a tool for primary school teachers and parents; however, its programming concepts will find many other applications. *EduSpell* will prove to nonbelievers that CoCo can play hard ball with the big boys in education — and win — because of its versatility and the simple fact that basic teaching skills cannot be supplanted by the sales pitch the guy at the store gave you.

Briefly, *EduSpell* is capable of building a spelling dictionary, using that dictionary to build spelling tests and administering the tests orally using the SS/C. In addition, the program will perform various editorial tasks associated with updating the dictionary, printing out records and files — and some miscellaneous goodies that have proved useful and fun. Tests can be generated directly from a textbook, the dictionary or recent classroom tests.

The dictionary consists of words with two different spellings stored. The correct spelling is used for comparison to the students' answer. The other is used for speech synthesis to ensure a correct pronunciation. Each data field also contains eleven bytes of information. Four are used to monitor the students' performance and evaluate the quality of speech synthesis, three contain the date the word was entered into the dictionary and the others facilitate system functions. My working-edition dictionary currently contains about 700 words, but as many as 1,500 words including several test files and student records — could probably be accommodated on a one-drive system and many times that on a multi-drive system. Typical spelling books in the upper elementary grades contain about 1,000 words.

The EduSpell system is highly menudriven, with many single-stroke command entries available. The current system has available over 50 help screens describing the various procedures and options. Although some bells and whistles are used in EduSpell, usersimplicity and a back-to-basics approach are its salient features.

#### About the SS/C

The SS/C has the potential to be used very effectively in the classroom. For an application like *EduSpell*, it may be advantageous to provide privacy by giving the students headphones plugged into the monitor, perhaps even booths.

It is complicated to program the SS/ C with any more sophistication than the simple synthesis program here, but it can be done. The manual for Tandy's SS/C is not written for the beginner. It assumes a rather high level of knowledge about "registers" and "postbytes." Although examples are given, they are not adequately explained. Until recently, even the Tandy software that used the SS/C did not fully realize its capability and was usually limited to simple bells and whistles and very basic, almost unintelligible speech. Still, parts of the example program on Page 11 of the SS/C manual are used in EduSpell and serve quite well.

To use the SS/C speech subroutine starting at Line 1450 of Listing 4, a string 128 characters or less in length (A\$) is input, ensuring time delays to allow the cartridge to reset as explained in the manual. In dealing with young people, timing is critical to maintaining interest, so the delays are programmable by varying XB in the loop at Line 1560. For short words, the program routes directly to Line 1450 and uses the default value of 400 for XB. Some branch to the medium setting of 1000, set at Line 1440; but for the longer verbalizations when phrases are used, a variable timer sets the delay proportional to the length of the phrase. Short phrases seem to require a longer proportionality constant, so they go to Line

1420 to set  $\times B$  at 99 times the length of the phrase. The longer phrases go to Line 1430 to set  $\times B$  at 60 times the length of the phrase. These settings are critical to the proper functioning of the SS/C and the effectiveness of application.

#### Setting Up

You must relocate the disk ROM to the upper RAM in order to use the SS/ C. If you are not using a CoCo 3, which has already taken care of this matter, an excellent method of doing this is the now-famous RDMRAM routine (Listing 1). You can modify your system parameters by adding the following lines to the end of RDMRAM:

200 POKE &HD7C0,0:Pike &HD816,20 (speeds disk access time to 6 ms) 210 FOR X55180 TO 55182:POKE X, 18:NEXT X (speeds disk I/O time) 220 POKE 150, 18 (sets 2400 baud rate to printer) 230 RUN "SPELLER"

Other values for disk access and I/O times can be found in your RAINBOW back issues and printer baud rate settings can be found in Tandy's BASIC manuals. You may omit lines 200 through 220 altogether if you want.

Type in and save each of the four listings to disk exactly as they appear and are titled. If you want to change the names of the listings, feel free. However, you must also change the program filenames within the listings.

Listing 2, (SETHELP) establishes the data file, HELP.SCN. The first record in HELP.SCN is used to store and transfer the date and program branching instructions. The other records contain codes for the 12 help screens. Eventually, there will be more than 50 screens available.

The help screens are called by a subroutine and displayed automatically. Look at Line 590 of Listing 3, SPELLER. If H is pressed at this time (or any time command H is indicated as available), the appropriate HS (Help record Start number) and HE (Help record End number) are assigned; execution is transferred to the subroutine beginning at Line 4000. This is a handy way to standardize your BASIC programs to use help screens.

The speed-up poke (PDKE 65495,0)



Save Time and Money with a Combination Subscription!

# SAVE up to 19%

when you buy a joint subscription to the magazine and either RAINBOW ON TAPE or RAINBOW ON DISK! A one-year subscription to THE RAINBOW and RAINBOW ON TAPE is only \$91 in the U.S., \$108 in Canada, \$153 foreign surface rate and \$188 foreign airmail. A one-year subscription to THE RAINBOW and RAINBOW ON DISK is only \$115 in the U.S., \$138 in Canada, \$183 foreign surface rate and \$218 foreign airmail.\*

Every month, these convenient services bring you as many as 24 ready-to-run programs. Using the current issue of THE RAINBOW as documentation, all you have to do is load and run them. A one-year combination subscription to THE RAIN- BOW and RAINBOW ON TAPE OF RAIN-BOW ON DISK give you more than 230 new programs! The typing time you save can be spent enjoying your CoCo!

# RAINBOW ON TAPE<sup>-</sup> For No-Fuss Fun

Back issues of RAINBOW ON TAPE are available beginning with the April 1982 issue. A single copy of RAINBOW ON TAPE is \$10 within the United States; U.S. \$12 in all other countries. The annual subscription rate for RAINBOW ON TAPE is \$80 within the U.S.; U.S. \$90 in Canada; and U.S. \$105 for all other countries.\*

# RAINBOW ON DISK Offers OS-9 Programs

In addition to all the programs offered on tape, part of one side of RAINBOW ON DISK is formatted for the OS-9 operating system. That means you can now get all the OS-9 programs from the magazine - programs that cannot be put on tape. Back issues of RAINBOW ON DISK are available beginning with October 1986. Subscriptions to RAINBOW ON DISK are \$99 a year in the U.S. Canadian rate is U.S. \$115. All other countries, U.S. \$130. Single copy rate is \$12 in the U.S.; U.S. \$14 in Canada; and U.S. \$16 in all other countries.\*

To order by phone (*credit card orders only*), call (800) 847-0309, 8 a.m. to 5 p.m. EST. All other inquiries call (502) 228-4492.

Look for our envelope located between pages 66 and 67 for ordering individual subscriptions to THE RAINBOW, RAINBOW ON TAPE and RAINBOW ON DISK.

YES! Sign me up for a joint 1-year subscription (12 iss	ues) to:
	THE RAINBOW and RAINBOW ON DISK
	NEW      RENEWAL (attach labels)
	Payment Enclosed  (*payment must accompany order) Charge: VISA MasterCard Am. Express
	Account Number
City State ZIP	Signature Exp
and the second sec	

\*U.S. currency only, please. In order to hold down costs, we do not bill. Kentucky residents add 5% sales tax. Please allow 6 to 8 weeks for delivery of first copies. Joint subscriptions to THE RAINBOW and RAINBOW ON TAPE or RAINBOW ON DISK begin with the current issue.

Please note: While group purchases of RAINBOW ON TAPE and RAINBOW ON DISK are permitted (and multiple subscriptions are even discounted, if purchased in one order from a club), no license to make copies is conveyed or implied. Yes, your group may even purchase a subscription to our disk/tape services, but such purchase in no way authorizes that *any* copies be made of that original disk/tape. Specifically, this means that the original disk/tape itself may indeed be kept in a club library for use by members. However, a group purchase *does not* entitle club members, individually or as a group, to copy that disk/tape. Unauthorized copying of any copyright product is strictly illegal. The copyright (right to make copies) is in no way conveyed in the purchase transaction.

is used in the help screen subroutine in SPELLER to speed printing the messages on the screen. If you delete that poke from Line 4030, you can also delete the slow-down pokes from lines 4010, 4030 and 4100. You can gain some speed by lowering the value of the timing variable X9 in Line 4090 to about 100.

The SETHELP program sets up a supporting data file, HELP.SCN, and only needs to be saved on your master copy of *EduSpell* since it is not used after initial setup. However, we will add numerous help screens in later installments, so don't let it get too far away.

Run SETHELP to set up the data file. I recommend making several backup copies. Now, barring bugs, you're ready to go.

## Using EduSpell

That brings us to Listing 3. The main program, SPELLER, is used to make up tests (and later to add new words to the dictionary). For now, SPELLER is executed by ROMRAM and automatically jumps to the word-entry routine beginning at Line 500, where words and levels of difficulty are entered. Other parameters are also initialized automatically. Up to 50 words can be entered at a time. (Most spelling tests only have 10 to 20 words, and fifty is the highest number of words I have ever seen on such a test.)

After creating the system disk (outlined in the "up And Running Sidebar") and running SPELLER, you will be prompted to enter the date: YR/MO/ DA (Year/Month/Day). Each entry must include two characters, so months and days that include only one numerical character must include zeros. For example: September 8, 1988 must be entered as 88/09/08. Press ENTER to verify that the date is correct.

You will then be prompted to enter the first word of your spelling test. After typing the word, the CoCo will pronounce the word and prompt you to enter the level of difficulty. If the word is pronounced correctly, simply press ENTER. If it is not pronounced correctly, press the space bar and you will be prompted to spell the word exactly as it sounds. For example: The word "people" is pronounced more appropriately by the SS/C by typing "peepul" at the NEW SOUND: prompt. Try different variations until the word is pronounced correctly, then press ENTER.

When all the words have been entered, you may review the test before saving it to disk. Simply press R after the last word has been entered and the spelling words will be displayed on the screen. At this point, you will be given the following options:

- E Enter more words
- D Delete words
- S Save test to disk
- C Change Pronunciation
- V Voice (pronounces each word in order)
- H Help

After reviewing the spelling words, press S to save the test to your program disk. You will then be prompted for a filename (name of test) of eight or less characters, which is stored in Record 1 of HELP.SCN, and stored on disk. Execution is then transferred to the TAKE-TEST program (Listing 4). Be sure to save the files to your program disk so SPELLER can load TAKETEST.

You may note that the last four bytes of data are initialized to CHR(D) and never used. These four bytes will be used later for dictionary and editing functions. Also, the direct access disk file mode is used throughout because disk access times will become important later.

Listing 4, TAKETEST is the program that administers the test and practive sessions. It begins by inspecting HELP. SCN Record 1 to determine which test and format (practice session or exam) it is to give. Lines 130 to 180 then afford an opportunity to change your mind about the test and format. If you do not want to change anything, do nothing. A timing loop will have CoCo continue after about three seconds. A screen describing how to ask CoCo to repeat word pronunciation is shown momentarily. Then the SS/C anounces the number of words in the test, and the session then begins.

A scoreboard, which will indicate the number of words asked, the number correctly spelled on the first try and the score as a percentage, appears at the top of the screen. CoCo then begins the session by asking the student to spell the first word. The student must enter the attempted spelling, affirming the attempt by pressing ENTER. Any time before the answer is entered, the student may have the word pronounced again by pressing the up arrow key. The answer is compared to the actual spelling contained in W\$(1, I). The program then branches to either Line 720 (correct) or 770 (incorrect).

If the word is spelled correctly, CoCo verbalizes its congratulations, computes the score for the display and goes on to the next word. If the answer is incorrect, the computer admonishes the



## TANDY COMPUTERS

Tandy 1000-HX 256K 5 1/4"D. Tandy 1000-SL 384K 5 1/4"D. Tandy 1000-SL 384K 5 1/4"D. Tandy 3000-NL 640K 3 1/2"D. Tandy 3000-NL 512K 3 1/2"D. Tandy 4000-LX 2 Meg 3 1/2"D. Tandy 5000MC 2 Meg 1 Jrive Tandy 5000MC 2 Meg 40 Meg Tandy 5000MC 2 Meg 84 Meg Tandy 5000MC 2 Meg 84 Meg Tandy 102 24K	430.00 675.00 955.00 1275.00 2999.00 1890.00 3825.00 4955.00 1335.00 430.00
Tandy 102 24K Tandy Color 3 128K	

## **MONITORS & BOARDS**

VM-4 Monochrome Green	95.00
VM-5 Monochrome Green	115.00
CM-5 Color RGB	220.00
EGM-1 Color RGB (EGA)	315.00
VGM-100 Monochrome Analog	510.00
VGM-200 Color Analog	169.00
VGM-300 Color Analog	425.00
VGM-300 Color Analog	535.00
Video 7 Vega Deluxe Card	230.00
Video 7 Vega Vga Card	295.00

## DRIVES

Color Computer Drive 0	175.00
5 1/4" External Drive 1000EX	180.00
Tandy 20 Meg Hardcard	450.00
20 Meg Hard Drive 1400LT	775.00
5 1/4" External for Tandy 1400	215.00
Zucker 30 Meg Hardcard	395.00
Seagate 20 Meg Hard Drive	255.00
Tandy 1000/SX/TX Controller	69.00

#### **ZUCKER BOARDS**

Zucker Serial Board	45.00
Zucker 0K Memory Board 1000	45.00
Zucker MFB 0K for 1000	106.00
Zucker 1200 Baud Modem Card	75.00
Zucker 1200 Baud Modern Card	75.00

#### PRINTERS

DMP-106 Dot-Matrix	165.00
DMP-132 Dot-Matrix	235.00
DWP-230 Daisy Wheel	345.00
Epson LX-800 Dot-Matrix	205.00
Epson FX-850 Dot-Matrix	325.00
Epson FX-1050 Dot-Matrix	525.00
Epson LQ-500 Dot-Matrix	325.00
Epson LQ-850 Dot-Matrix	555.00

Please write for complete price list. We carry more items than listed here.

All prices and offers may be changed or withdrawn without notice. Advertised prices are cash prices. C.O.D. accepted add 2% (minimum charge \$10.00). M.C., Visa add 2% and the clear the require return merchandise authorization. Call for RMA Number before returning. Delivary is subject to product availability. Add 1½% for shipping and handling. \$5.00 minimum charge.

TM - Registered Trademark of Tandy, Epson, and IBM Monday thru Friday 9am - 5pm EST.



student to do better. If it is a practice session, CoCo asks the word a second time — and third, if required. If the word is misspelled three times, the computer gives the correct spelling (both orally and on the screen) and will then ask it again sometime during the session. Of course, no credit is given for a misspelled word.

One of the central features of this program is the keyboard routine, lines 490 to 560, where the student enters the answer. A string is built with each letter typed until ENTER is pressed. Except for the up arrow, used to request the pronunciation again, all other keys are ignored. (A low-pitched beep will indicate a typing error.) This is essentially a BASIC-programmed interrupt routine. Because speed is essential so confident spellers may type quickly, the speed-up poke in Line 350 helps significantly. If you cannot use the poke, delete it and the key-beep (SOUND 240, 1) in Line 530 to regain some of the lost speed. The speed-up poke is also used in Line 1550 and can be deleted with no problems. If you delete the speed-up pokes, you can also delete the slow-down pokes in lines 910 and 1450.

At the end of the session, students are informed of their scores. (In a later article, we will learn how to save the results to disk). CoCo will give these results audibly, rather than visually, by jumping to the routine, lines 1190 to

Listing 1: RDMRAM

1410, to structure the number to be verbalized. This procedure is also used in the beginning when CoCo announces how many words are in the session. This procedure is clear and simple to follow, so no help screens have been included.

EduSpell has been operational in my house for some time. Our 12-year-old son has taken numerous tests with it. I believe it has stimulated his interest and truly helped him in his spelling. Edu-Spell will be an excellent addition to your educational library. Moreover, it uses numerous programming features easily adapted to other applications and incorporates several programming concepts taken from the pages of RAINBOW. If you have been looking for a way to use all these great programs, *EduSpell* is for you.

In this issue, we created *EduSpell* and learned how to use it to build, store and administer spelling tests. Future articles in this series will cover the following topics:

- •Building a dictionary and using it to build tests
- •Editing and other goodies
- •Maintaining student records and teacher accessories

The programs presented in this article will run on all Color Computers (CoCos 1, 2 and 3) with at least 64K of memory and one disk drive, a Tandy Speech/ Sound Cartridge and Multi-Pak Interface. Use the following instructions for setting up your system and running the programs:

1) Before turning on the CoCo, be sure to insert the Tandy Speech/Sound Cartridge (SS/C) into Slot 1 of the Multi-Pak Interface.

2) Type in and save each of the four BASIC listings to disk exactly as they appear and are titled.

3) Run Listing 2, SETHELP. Be sure to leave your working disk in the drive, as SETHELP creates the data file, HELP.SCN and automatically saves it to your working disk.

4) Remove the disk from the drive and do a cold start (turn the computer off for at least 15 seconds and then back on again).

5) If you are using a CoCo 1 or 2, you must first relocate the disk ROM to upper RAM (in order to use the SS/C) by running Listing 1, ROMRAM. ROMRAM will automatically load Listing 3, SPELLER into memory. If you are using a CoCo 3, simply RUN"SPELLER".


Listing I. Konkhn		-
1 'ROMRAM 8/85 RAINBOW		
2 CLEAR 999		
3 DATA 26,8Ø,19Ø,128,Ø,183,255,2		
22,166,128	2	
4 DATA 183,255,223,167,31,14Ø,22		
4,Ø,37,241,57		
5 FOR I=1 TO 21:READ A:A\$=A\$+CHR		
\$(A):NEXT I		
6 P=VARPTR(A\$)+1		
7 POKE P,126		
8 EXEC P		
9 POKE&HD7CØ,Ø:POKE&HD816,2Ø'->		
6MS DISK ACCESS TIME		
1Ø FOR X=5518ØT055182:POKEX,18:N		
EXT X'QUICKENS DISK I/O TIME		
11 POKE 150,18 '2400 BAUD		
12 RUN"SPELLER"		
	-	

# Listing 2: SETHELP

**Up and Running** 

```
1Ø OPEN"D", #1, "HELP/SCN", 13Ø
2Ø FIELD#1,13Ø AS A$
3Ø MU=12 ' *** MU --> NO. OF HEL
P SCREENS
4Ø FOR I=1 TO MU
5\emptyset B$=STRING$(13Ø, CHR$(Ø))
6Ø READ B$
7Ø LSET A$=B$
8Ø PUT #1,I+1
9Ø NEXT I
100 PRINT "DONE"
11Ø END
1000 ' *** (1-7) FROM speller LI
NE 8ØØ
1010 DATA"
           E
                    <e>
             ENTER MORE WORDS"
1ø2ø DATA" d
                 <d>ELETE
                              DELE
TE A WORD
             YOU WILL BE
                              ASKE
             IF YOU CHANGE
                              YOUR
D WHICH
 MIND, PUSH ANYTHING EXCEPT A NU
MBER"
1Ø3Ø DATA" s
                  <s>ave
```

SAVE WORDLI	ST TODISK	INE 53Ø	
USES SELECTED WO	RDS	2010 DATA"	<enter></enter>
		LPIP DIIII	
1Ø4Ø DATA" C <c>HANG</c>	3E		WORD IS OKAY
PERMITS CHA	ANGING		GO ON TO NEXT"
PRONUNCIAT	ION OF	2Ø2Ø DATA"	<bar></bar>
A WORI			CHANGE
1050 DATA" V <v>OIC</v>	<u>E</u> (1997)		PRONUNCIATION"
TOGGLES VO	ICE ON	2Ø3Ø DATA"	<clr></clr>
OR OF	P 18		DELETE
1Ø6Ø DATA"UP		THIS	WORD"
UP ARROW	g	2Ø4Ø DATA"	r <r>EVIEW</r>
o back to	prev		REVIEW WORDS YOU
ious screen"	1-1-0-1		
			HAVE ENTERED SO
1Ø7Ø DATA"DN	D		FAR"
OWN ARROW	g	2Ø5Ø DATA"	s <s>AVE</s>
o down to	ne		SAVE TEST TO DISK
xt screen"		USES	
			NORDO TH REVIEW SECT
2ØØØ ' *** (8-12) FROM	speller L	ION"	



## Listing 3: SPELLER

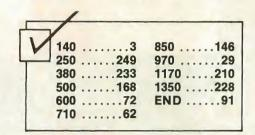
```
1Ø PCLEAR1:CLEAR5ØØØ:XB=5ØØ:GOTO
50 ' *** INITIALIZE (XB -> DELAY
TIME)
2Ø POKE65494, Ø: OPEN"D", #1, "HELP/
SCN", 17 ' *** STORE NAME OF TEST
 TEST OR PRACTICE (TP) & DATE I
N HELP/SCN RECORD NO. 1
3Ø FIELD#1,12AS A$,2AS B$,3AS C$
4Ø LSET A$=F$:LSET B$="Ø"+CHR$(T
P):LSET C$=DA$:PUT#1,1:CLOSE#1:R
ETURN ' *** STORE NAME OF FILE
5Ø DIM W$(3,5Ø),A$(3,1ØØ),S$(1ØØ
),D$(68),B$(6)
6ø Z1$="
              ##
                  8
      %":Z4$=STRING$(32," ")
7Ø Z$="### % % #
                  8
      811
100 GOSUB3110:PRINT@43, "enter da
te: YR/MO/DA";:PRINT@119,"--/--/
--";:PRINT@119,"";:LINEINPUT"";D
A$:SOUND2ØØ,1 ' *** ENTER DATE R
OUTINE
11Ø S1=INSTR(DA$,"/"):S2=INSTR(4
,DA$,"/"):IF S1=3AND S2=6THEN12Ø
ELSE PRINT@454, "wrong format ...
";:SOUND12Ø,2:GOSUB321Ø:GOTO1ØØ
12Ø YR=VAL(MID$(DA$,1,2)):MO=VAL
(MID$(DA$,4,2)):DA=VAL(MID$(DA$,
7,2)):DA$=CHR$(YR)+CHR$(MO)+CHR$
(DA)
```

13Ø PRINT@454, USING"VERIFY ##/## /##";YR,MO,DA;:GOSUB3Ø1Ø:IF Y\$=" Y"OR Y\$=CHR\$(13) THEN5ØØELSE1ØØ 500 GOSUB3110:I=0:A\$="ENTER THE WORD":GOSUB2Ø1Ø:A\$="THEN SLASH": GOSUB2Ø1Ø:A\$="THEN THE LEVVEL OF DIFFICULTY": GOSUB2010: A\$="AS FO LLOWS":GOSUB2Ø1Ø ' \*\*\* BEGIN "EN TER WORDS" ROUTINE 51Ø GOSUB311Ø:PRINT"enter: WORD/ 'LEVEL'";:XB=8ØØ:GOSUB321Ø 52Ø I=I+1:IF I>5ØTHEN I=5Ø:GOSUB 3110:AS="THAT WAS FIFTY":PRINT@2 64, A\$;:GOSUB2Ø1Ø:Y\$="S":GOTO6ØØ 53Ø GOSUB311Ø:LINE INPUT"enter w ord: ";D\$:IF D\$=""THEN53ØELSE FO R D=1 TO LEN(D\$): IF MID\$(D\$,D,1) ="/"THEN 54Ø ELSE NEXT D 54Ø L\$=MID\$(D\$,D+1):W\$(1,I)=LEFT (D, D-1): W(2, I) = W(1, I): A = W(0, I)2, I):XB=4Ø\*LEN(D\$):GOSUB2Ø2Ø 55ø IF LEN(L\$)<1THEN PRINT@37,"1 evel: ";:LINEINPUT"";L\$ 56Ø W\$(3,I)=STRING\$(11,CHR\$(Ø)): MID\$(W\$(3,I),4,1)=CHR\$(VAL(L\$))57Ø PRINT W\$(1,I);" =":PRINT" ";W\$(2,I);:IF X8=1THEN XB=7 ØØ:GOSUB321Ø:RETURN 58ø PRINT@48ø, "<enter> <bar> <cl r> <r> <s> <h>"; 59Ø GOSUB3Ø1Ø:IF Y\$=CHR\$(12)THEN 53ØELSE IF YS="H"THEN HS=8:HE=12 :GOSUB4Ø1Ø:CLS:PRINT"verify:";:G **OTO57Ø** 600 IF Y\$<>"S"AND Y\$<>"R"THEN610 ELSE NN=I:FOR I=1TO NN:MID\$(W\$(3 ,I),5,3)=DA\$:NEXT I:IF Y\$="S"THE N91ØELSE71Ø 61Ø IF Y\$=CHR\$ (32) THEN63Ø

62Ø IF Y\$=CHR\$(13)THEN52ØELSE59Ø 63Ø PRINT@352,Z4\$;Z4\$;Z4\$;:PRINT @352,"";:LINE INPUT"new sound: " ;A\$:IF A\$=""THEN63ØELSE W\$(2,I)= A\$:GOSUB2Ø1Ø:GOTO57Ø 700 ' \*\*\* REVIEW WORDS SUBROUTIN Ε 71Ø V=Ø:Z=2:UNLOAD:FOR L=ØTO9 ' \*\*\* V=Ø --> VOICE 'OFF'; Z=2 --> DON'T REPRONOUNCE FOR <UP> AT L INE 2Ø9Ø 72Ø X8=Ø:GOSUB311Ø:PRINT"review test words";: IF L<ØTHEN SOUND1ØØ ,l:L=Ø 'V=Ø SETS VOICE 'OFF' 73Ø FOR P=1 TO 1Ø:I=1Ø\*L+P:IF I> NN THEN77Ø 74Ø PRINT@32\*(P+2), USING" ### % %";I,W\$(1,I) 75ø IF V=1THEN A\$=W\$(2,I):GOSUB2 Ø1Ø 'PRONOUNCE IF V=1 --> VOICE 'ON' 76Ø NEXT P 77Ø PRINT@484, "<e/d/s/c/v> <UP> <DN> <h>"; 78Ø GOSUB3Ø1Ø:IF Y\$="D"THEN B\$=" DELETE":GOSUB1Ø1Ø:GOTO72ØELSE IF Y="V"THEN V=ABS(FIX(V/2-1)):GO TO73Ø ' V --> TOGGLE VOICE ON/OF F 79Ø IF Y\$="S"THEN91ØELSE IF Y\$=C HR\$(95) THEN L=L-1:GOTO72ØELSE IF YS="E"THEN I=NN:Z=1:GOTO51ØELSE IF Y\$=CHR\$(91) THEN NEXT L:GOTO9 1ØELSE IF Y\$="C"THEN X8=1:B\$="CH ANGE":GOSUB1Ø1Ø:GOSUB63Ø:GOTO72Ø 800 IF YS="H"THEN HS=1:HE=7:GOSU B4Ø1Ø:GOTO72ØELSE78Ø 900 ' \*\*\* ENTER NAME OF TEST HER E AND STORE DATA TO DISK IN HELP /SCN ; THEN STORE TEST TO DISK 91Ø GOSUB311Ø: PRINT@27Ø, "------/TST";:PRINT@311,"(assumed)";:P RINT@256, "";:LINE INPUT"name of test: ";F\$:F\$=F\$+"/TST" 920 PRINT@352, "test OR practice? ";:PRINT@389, "<1> test";:PRINT@4 21, "<2> practice";:GOSUB3Ø1Ø:TP= VAL(Y\$): IF TP<10R TP>2THEN SOUND 1ØØ,3:GOT092Ø 93Ø GOSUB2Ø:OPEN"D", #1, F\$, 51 94Ø FIELD#1,2Ø AS A\$,2Ø AS B\$,11 AS C\$ 950 FOR I=1TO NN 96Ø LSET A\$=W\$(1,I):LSET B\$=W\$(2 , I):LSET C\$=W\$(3, I) 97Ø PUT#1, I:NEXT I:CLOSE#1 98Ø CLS4:RUN"TAKETEST" 1000 ' \*\*\* DELETE AN ENTRY SUBRO UTINE 1010 PRINT@479,Z4\$;:A\$="ENTER NU MBER TO "+B\$:XB=5Ø\*LEN(A\$):GOSUB

2Ø2Ø:PRINT@48Ø,A\$;": ";:GOSUB3Ø1 1Ø2Ø IF X8=1THEN I=VAL(Y\$)+1Ø\*L: RETURN 1Ø3Ø IF ASC(Y\$)>570R ASC(Y\$)<48T HEN RETURN 1Ø4Ø NN=NN-1:Y=VAL(Y\$):IF Y=ØTHE N Y=1Ø 1050 Y=10\*L+Y:FOR I=Y TO NN:FOR P=1TO3:W\$(P,I)=W\$(P,I+1):NEXT P, I:RETURN 2000 ' \*\*\* PROGRAMMABLE TIME DEL AY  $2\emptyset 1\emptyset$  XB= $4\emptyset * LEN(A\$)$ 2Ø2Ø X=&HFFØØ:Y=&HFF7E:POKE X+1, 52:POKE X+3,63:POKE X+35,6Ø ' \*\* \* SPEECH SUBROUTINE ... FROM TAN DY'S SS/C MANUAL 2Ø3Ø POKE 654Ø7,34:FOR M=1 TO LE N(A\$) ' \*\*\* 654Ø7 POKE TOGGLES M ULTI-PAK POSITIONS ... SEE MULTI -PAK MANUAL 2Ø4Ø IF PEEK(Y)AND128=ØTHEN2Ø4Ø 2050 POKE Y, ASC(MIDS(AS, M, 1)) 2060 NEXT M 2070 IF PEEK(Y)AND128=0THEN2070 2Ø8Ø POKE Y, 13: GOSUB321Ø: POKE654 Ø7,51:RETURN 3000 ' \*\*\* STROBE KEYBOARD FOR I NPUT 3Ø1Ø Y\$=INKEY\$ 3Ø2Ø Y\$=INKEY\$:IF Y\$=""THEN3Ø2Ø 3Ø3Ø IF Y\$=CHR\$(94)AND Z<>2THEN GOSUB2Ø2Ø ' \*\*\* REPEAT PRONUNCIA TION IF UP ARROW WAS PRESSED, EX CEPT DURING REVIEW (THEN Z=2) 3Ø4Ø RETURN 3100 ' \*\*\* SCREEN CLEAR SUBROUTI NE 311Ø CLS:SOUND2ØØ,1:RETURN 3200 ' \*\*\* VARIABLE TIME DELAY S UBROUTINE 321Ø FOR X9=1TO XB:NEXT X9:XB=5Ø Ø:RETURN 4000 ' \*\*\* BEGIN HELP SCREEN SUB ROUTINE 4010 POKE65494, 0:0PEN"D", #2, "HEL P/SCN",13Ø 4020 FIELD#2,130 AS HS 4030 FOR H=HS TO HE: POKE65494, Ø: GET#2,H+1:POKE65495,Ø ' \*\*\* SLOW DOWN POKE FOR DISK I/O 4Ø4Ø CLS8: PRINT@43, "H E L P"; 4050 FOR HT=6T013:PRINT@32\*HT+8, STRING\$(16," ");:NEXT HT ' \*\*\* D RAWS A BOX IN THE MIDDLE OF THE SCREEN 4060 H1\$=MID\$(H\$,1,2):IF H1\$<>" "THEN PRINT@110, USING" <% %>"; H1\$ ; \*\*\*\* DISPLAY THE COMMAND STRO KE, IF ANY, ABOVE THE BOX

4Ø7Ø FOR H1=1TO8:PRINT@32\*(4+H1)
+8,MID\$(H\$,16\*(H1-1)+3,16);:NEXT
H1 ' \*\*\* DISPLAY THE MESSAGE IN
SIDE THE BOX
4Ø8Ø PRINT@488,"<w>AIT <r>ETURN";
4Ø9Ø Y\$=INKEY\$:FOR X9=1TO2ØØ:Y\$=
INKEY\$:IF Y\$=""THEN NEXT X9 ' \*\*
\* INTERRUPT-LIKE SUBROUTINE
41ØØ IF Y\$="R"THEN CLOSE#2:POKE6
5494,Ø:RETURN
411Ø IF Y\$<>"W"THEN NEXT H:GOTO4



#### Listing 4: TAKETEST

10 ' \*\*\* TAKETEST ADMINISTERS TH E SESSION

2Ø FILES 2,57Ø:PCLEAR1:CLEAR 1ØØ ØØ:XB=4ØØ ' \*\*\* XB INITIALIZES T



Ø3ØELSE HT=19 412Ø X9=INSTR(HT,H\$," "):IF X9>H T+1THEN A\$=MID\$(H\$,HT+1,13Ø-HT)E LSE HT=X9+1:GOTO412Ø 413Ø A=LEN(A\$):HT=INSTR(HT,A\$," ")+1:IF HT=1THEN414ØELSE A\$=MID \$(A\$,1,HT-1)+MID\$(A\$,HT+1,A-HT): GOTO413Ø 414Ø XB=2Ø\*LEN(A\$):GOSUB2Ø2Ø:PRI NT@5Ø4,"(other)";:GOSUB3Ø1Ø:GOTO 41ØØ

IME DELAY SETTING IN LINE 156Ø 3Ø DIM W\$(3,5Ø),R(1Ø),S\$(1Ø),D\$( 1Ø),C\$(1Ø),B\$(3),W(5Ø),TP\$(2) 4Ø TP\$(1)="test":TP\$(2)="practic e" 5Ø CLS5:PRINT@261,"-----";:PR INT@192,"enter your name:";:PRIN T@261,"";:LINEINPUT"";RN\$ 6Ø CLS5:PRINT@232,"GETTING WORDS ";:PRINT@288+(13-LEN(RN\$))/2,"on e moment, please ";RN\$;:A\$="1 MO MENT PLEEZ"+RN\$:GOSUB143Ø:POKE65 494,Ø 7Ø OPEN"D",#1,"HELP/SCN",17 8Ø FIELD#1,12AS A\$,2AS B\$,3AS C\$

## FILE TRANSFER UTILITIES

You asked for it at the Chicago RainbowFest -

FILE TRANSFER UTILITIES NOW HANDLE RSDOS DISKS!

Need to transfer text files to and from PC (MSDOS), RSDOS and FLEX disks into your CoCo (OS-9) system? Have text files on a PC (MSDOS) system at work and want to work on them at home on your CoCo?

With GCS File Transfer Utilities you just place the PC (MSDOS), RSDOS or FLEX disk into your CoCo disk drive - enter a simple command and the file is copied into a CoCo OS-9 file. File transfer back to PC (MSDOS), RSDOS and FLEX disks is just as simple.

PCDIR PCDUMP PCREAD PCWRITE	directory of PC disk display PC disk sector read PC file write file to PC disk	RSDIR RSDUMP RSREAD RSWRITE	directory of RSD display RSDOS read file from R write file to RSD	disk sector SDOS disk
PCRENAME PCDELETE PCFORMAT	rename PC file delete PC file format PC disk	FLEXDIR FLEXDUMP FLEXREAD FLEXWRITE	directory of FLE display FLEX di read FLEX file write file to FLEX	sk sector
Extensive Options	Single, double sided 8 or 9 sectors. First k FLEX transfers binar	evel sub-directori		
Requires	OS-9 (Level 2 for Mu for MultiVue version, Johnson ad for SDIS	SDISK (SDISK3		
GSC Fil	e Transfer Utilities fo	or CoCo - Mul	tiVue version	\$54.95
GSC Fil	e Transfer Utilities fo	or CoCo - Sta	ndard version	\$44.95
	re CoCo OS-9 format. Or \$1.50 S&H, additional ch		paid or COD, VIS	A/MC
		APUTER S 5 Hillsboro, N.H. 3) 464-3850		RAINBOW

OS-9 is a trademark of Microware Systems Corporation and Motorola Inc. MS-DOS is a trademark of Microsoft Corp. FLEX is a trademark of TSC, Inc.

# The Complete Rainbow Guide to OS-9

Authors Dale Puckett and Peter Dibble show how to take advantage of OS-9's multitasking and multiuser features. An easy-to-read, step-by-step guide packed with hints, tips, tutorials and free software in the form of program listings.

Book \$12.95, Disk Package \$19.95 (2 disks, book not included) — a savings of up to 36%!

SAVE 38%! Book and disks only \$29.95

# The Rainbow Introductory Guide to Statistics

Dr. Michael Plog and Dr. Norman Stenzel give a solid introduction to the realm of statistical processes and thinking for both the beginner and the professional. (80-column printer required.)

Book \$2.95, Tape or Disk \$2.95 - a savings of 54%!

# SAVE 62%! Book and tape or disk only \$4.95

# Save up to 70% on our special discount

# A Holiday Gift Idea Welcome on Any

# The First Rainbow Book of Adventures

Contains 14 winning programs from our first Adventure contest. Includes Sir Randolph of the Moors, Horror House, One Room, Dr. Avaloe and more. Plus hints, tips on solving Adventures. Book \$2.00, Tape \$2.00 — a 43% savings!

SAVE 50%! Book and tape only \$3.50



# The Second Rainbow Book of Adventures

Featuring 24 of the most challenging Adventure games ever compiled. Meet the Beatles and battle the Blue Meanies, find a hidden fortune, or win the heart of a mysterious princess. *Ring Quest, Secret Agent Man, Dark Castle, Curse of Karos* and more! Book \$6.95, Tape \$6.95 — a 50% savings!

SAVE 57%! Book and tape only \$11.95

# The Rainbow Book of Simulations

20 award-winning entries from THE RAINBOW's first Simulations contest. You are a Civil War Commander, an air traffic controller, a civil defense coordinator, or a scientist on Mars... your wits are on the line. Book \$3.50, Tape \$3.50 — a savings of 65%!

SAVE 70%! Book and tape only \$6

# The Fourth Rainbow Book of Adventures

See Page 16 for order information

# packages!

# **Rainbow Bookshelf!**

# The Third Rainbow Book of Adventures

The excitement continues with 19 new Adventures. Discover backstage intrigue at the London Theatre, attempt a daring space rescue, or defeat evil in the year 2091 as a genetic android. *Evil Crypt, Spymaster, Time Machine, The Amulet*, and that's only the beginning! Book \$6.95, Tape \$6.95, Two-Disk Set \$7.95 — a savings of up to 47%!

> SAVE 45%! Book and tape only \$11.95 SAVE 52%! Book and disk only \$12.95

# The Second Rainbow Book of Simulations

The 16 winners from our second Simulations contest. Fly through dense African jungle, bull your way down Wall Street, lead a bomb squad, or try your hand at Olympic events. Test your skills and talents. Book \$4.95, Tape or Disk \$4.95 — a 50% savings!

# SAVE 55%! Book and tape only \$8.95 SAVE 57%! Book and disk only \$8.95

Name	
Address	
City	
	ZIP
Payment Enclosed, or Charge	
□ VISA □ MasterCard □ Amer	
Account Number	ICall Express
Card Expiration Date	
Signature	
The Rainbow Book of Simulations (first)	\$ 9.95 \$ 3.50
Rainbow Simulations Tape(first)	\$ 9.95 \$ 3.50
First Simulations Package	\$19.90 \$ 6.00
□ The Second Rainbow Book of Simulations	\$ 9.95 \$ 4.95
Second Rainbow Simulations Tape	\$ 9.95 \$ 4.95
Second Rainbow Simulations Disk	\$10.95 \$ 4.95
Second Simulations Package with Tape	\$19.90 \$ 8.95
Second Simulations Package with Disk	\$20.90 \$ 8.95
The Complete Rainbow Guide to OS-9	\$19.95 \$12.95
Rainbow Guide to OS-9 Disk Set (2 disks)	\$31.00 \$19.95
Rainbow Guide to OS-9 Package	\$47.95 \$29.95
The Windows & Applications Disk for	
The Complete Rainbow Guide to OS-9 Level II, Vol. I	\$19.95
The Rainbow Book of Adventures (first)	\$ 7.95 \$ 2.00
Rainbow Adventures Tape (first)	\$ 7.95 \$ 2.00
First Adventure Package	\$15.90 \$ 3.50
The Second Rainbow Book of Adventures	\$13.95 \$ 6.95
Second Rainbow Adventures Tape	\$13.95 \$ 6.95
Second Adventure Package	\$27.90 \$11.95
□ The Third Rainbow Book of Adventures	\$11.95 \$ 6.95
Third Adventures Tape	\$ 9.95 \$ 6.95
Third Adventures Disk Set (2 disks)	\$14.95 \$ 7.95
Third Adventure Package with Tape	\$21.90 \$11.95
Third Adventure Package with Disk	\$26.90 \$12.95
□ Introductory Guide to Statistics	\$-0.95 \$ 2.95
Guide to Statistics Tape or Disk (indicate choice	e) \$ 5.95 \$ 2.95
Guide to Statistics Package	\$12.90 \$ 4.95
(indicate choice of tape or disk)	
Add \$1.50 per book Shipping and Handling in	10.5.
Outside U.S., add \$4 per book Kentucky residents add 5% sales tax	
(Allow 6 to 8 weeks for delivery)	Total
(rillow o to o wooks for doined))	· • • • • • • • • • • • • • • • • • • •

Mail to: Rainbow Bookshelf, The Falsoft Building, P.O. Box 385, Prospect, KY 40059. To order by phone (*credit card* orders only) call (800) 847-0309, 8 a.m. to 5 p.m. EST. For other inquiries call (502) 228-4492.

Please note: The tapes and disks offered by The Rainbow Bookshelf are not stand-alone products. That is, they are intended to be an adjunct and complement to the books. Even if you buy the tape or disk, you will still need the appropriate book for loading and operating instructions. OS-9° is a registered trademark of the Microware Systems Corporation.

9Ø F\$=STRING\$(8," ")+"/TST":GET# 1,1:F=INSTR(A\$,"/"):MID\$(F\$,1,F-1)=LEFT\$(A\$,F-1) ' \*\*\* GETS NAME OF TEST FILE 100 YR\$=MID\$(C\$,1,1):MO\$=MID\$(C\$ ,2,1):DA\$=MID\$(C\$,3,1) ' \*\*\* GET S DATE INFO 11Ø TP=ASC(MID\$(B\$,2,1)) ' \*\*\* T P --> TEST OR PRACTICE 12Ø CLOSE#1 130 ' \*\*\* CHANGE FILE NAME TO EX ECUTE 14ø GOSUB1øøø: PRINT@192, "SELECTE D TEST IS: ";F\$;:PRINT@268,"FOR ";TP\$(TP);:PRINT@352,"change fil e?"; 15Ø FOR Y=1TO3ØØ ' \*\*\* SHORT INT ERRUPT-LIKE DELAY 16Ø Y\$=INKEY\$:IF Y\$="Y"THEN17ØEL SE NEXT Y:GOTO19Ø 17Ø GOSUB1ØØØ:PRINT@17,"-----";:PRINT@49,"/TST ASSUMED";:PRIN T@Ø,"";:LINEINPUT"enter file nam e: ";F\$:F\$=F\$+"/TST" ' \*\*\* CHANG ES FILE NAME 18Ø PRINT@33Ø, "TEST OR PRACTICE? ";:PRINT@367, "<1> test";:PRINT@3 99,"<2> practice";:GOSUB157Ø:TP= VAL(Y\$): IF TP< 10R TP>2THEN SOUND 12Ø,3:GOTO18Ø 19Ø ' \*\*\* LOAD SPELLING WORDS FR OM F\$ 2ØØ J=Ø:OPEN"D", #1, F\$, 51 21Ø FIELD#1,2Ø AS B\$(1),2Ø AS B\$ (2), 11 AS B\$(3)  $22\emptyset E = LOF(1)$ 23Ø FOR I=1 TO E 24Ø GET#1,I:W\$(1,I)=B\$(1):W\$(2,I )=B\$(2):W\$(3,I)=B\$(3):NEXT I25Ø CLOSE#1 260 ' \*\*\* DISPLAY NOTE TO EXPLAI N PROCEDURE TO ASK COCO FOR WORD REPEAT 27Ø CLS4:SOUND2ØØ,1:FOR X9=4TO12 :PRINT@32\*X9+8,STRING\$(16," ");: NEXT X9 28Ø PRINT@171,"n o t e"; 29Ø PRINT@232, "YOU MAY ASK TO";: PRINT@264, "HAVE ANY WORD"; : PRINT @296, "REPRONOUNCED AT"; : PRINT@32 8, "ANYTIME ....";:PRINT@393, "JUS T PRESS <^>"; 3ØØ XB=12ØØ:GOSUB156Ø 31Ø ' \*\*\* COMMENCE SESSION 32Ø UNLOAD: GOSUB 1ØØØ: A\$="O K WE WILL START NOW":GOSUB144Ø:XB=1Ø ØØ:GOSUB156Ø 33Ø EN=E:GOSUB119Ø:A\$="THIS TEST HAS "+E\$+" WORDSS GET READY": GOSUB143Ø:GOSUB1ØØØ 34Ø Z\$="score = ### out of ### =

###.# %" 35Ø POKE65495,Ø:K=Ø:S=Ø:T=Ø:P=Ø: KK=Ø:GOSUB1Ø2Ø ' \*\*\* SPEEDUP POK E AND INITIALIZE VARIABLES 36Ø FOR I=1 TO E 37Ø Cl=Cl+C:C=Ø ' \*\*\* Cl --> TOT AL NO. REPEAT REQUESTS THIS SESS ION ... C --> NO. REPEAT REQUEST S PREVIOUS WORD (IF ANY), SO MUS T BE RESET TO Ø 380 ' \*\*\* SHORTEN WORD OF BLANK SPACES AT END, IF ANY 39Ø FOR X9=2ØTO1STEP-1:IF MID\$(W \$(1,I),X9,1)<>" "THEN W\$(1,I)=LE FT\$(W\$(1,I),X9)ELSE NEXT X9 400 \* \*\*\* SAME FOR PRONUNCIATION 41Ø FOR X9=2ØTO1STEP-1:IF MID\$(W \$(2,I),X9,1) <>" "THEN W\$(2,I)=LE FT\$(W\$(2,I),X9)ELSE NEXT X9 420 ' \*\*\* LL --> COUNT OF WORDS TO REDO (IF PRACTICE) 43Ø II=I:LL=Ø:J=1:C\$="" 44Ø ' \*\*\* IF ANY REPEATS EXIST ( I.E.- KK<>Ø), THEN 1 IN 1Ø CHANC E, ONE OF THEM WILL BE ASKED HER E (NO CREDIT BASIS), UNLESS A GR ADED EXAM 45Ø IF KK=ØTHEN46ØELSE R=RND(99) :IF R>89THEN R=RND(K):I=R(R):LL= 46Ø B\$="":CLS ' \*\*\* RESET INPUT STRING VARIABLE (B\$) TO NULL 47Ø PRINT USING Z\$;S,T,P; 48Ø PRINT@163,C\$; ' \*\*\* C\$ IS SE T TO LAST INCORRECT SPELLING OF THIS WORD (IF ANY) 49Ø GOSUB156Ø:A\$="SPELL":GOSUB14  $5\emptyset:A\$=W\$(2,I):GOSUB142\emptyset$ 500 SOUND100,1 51Ø PRINT@256, "ANSWER: "; B\$;: Y\$= INKEY\$ ' \*\*\* PRINTS CURRENT ENTR Y FOR THE ANSWER AND CLEARS KEYB OARD 52Ø Y\$=INKEY\$:IF Y\$=""THEN52ØELS E Y=ASC(Y\$) ' \*\*\* WAIT ON KEYSTR OKE 53Ø IF Y>64 AND Y<91THEN B\$=B\$+Y \$:SOUND24Ø,1:GOTO51ØELSE IF Y\$=C HR\$(8) THEN57ØELSE IF Y\$=CHR\$(94) THEN C=C+1:GOSUB1450:GOTO510ELSE IF Y\$=CHR\$(13) THEN58ØELSE SOUND 100,1:GOT0510 54Ø ' \*\*\* CHR\$(8) --> BACKSPACE (LEFT ARROW) 55Ø ' \*\*\* CHR\$(94) --> REPEAT PR ONUNCIATION (UP ARROW) 560 ' \*\*\* C --> NO. OF REPEAT RE QUESTS THIS WORD 57Ø B=LEN(B\$):IF B<1THEN5ØØELSE B\$=LEFT\$(B\$,B-1):PRINT@256,STRIN G\$(32," "):GOTO5ØØ

58Ø B=LEN(B\$):IF LEFT\$(B\$,1)=" " THEN B\$=RIGHT\$(B\$,B-1):GOTO 580 \* \*\*\* DELETES BLANKS FROM START OF WORD, IF ANY 59Ø B=LEN(B\$): IF RIGHT\$(B\$,1)=" "THEN B\$=LEFT\$(B\$,B-1):GOTO59Ø ' \*\*\* DELETES ANY BLANKS FROM END OF ANSWER 6ØØ IF B\$=W\$(1,I) THEN C\$="":GOS UB72Ø:GOTO62Ø ' \*\*\* BRANCH IF CO RRECT ANSWER 61Ø GOSUB77Ø:IF TP=1THEN65ØELSE IF LL=1THEN62ØELSE J=J+1:IFJ=4TH ENGOSUB83ØELSE46Ø 62Ø IF JJ=2THEN GOSUB156Ø:RETURN ' \*\*\* JJ --> THIS IS A WORD REP EATED DUE TO PREVIOUS FAILURE IN THREE TRIES 63Ø IF LL=1THEN II=II-1 ' \*\*\* LL =1 --> WORD WAS BEING REPEATED B Y RANDOM SELECTION, SO NOW MUST R ESET 'I' TO ONE LESS TO GET WORD THAT WOULD HAVE BEEN STATED 64Ø IF TP<>1THEN I=II 65Ø NEXT I: IF TP=1THEN91Ø ' \*\*\* DO NOT REPEATY WORDS IF THIS IS A GRADED EXAM 66Ø IF KK<=ØTHEN91Ø ' \*\*\* NO REP EATS LEFT SINCE K<=Ø 67Ø IF KK=1THEN A\$="JUST 1 WORD LEFT"ELSE A\$="SEEMS WE HAVE A FE W WORDS LEFT":GOSUB143Ø:LL=1 68Ø FOR X=1 TO K ' \*\*\* K --> NO. WORDS TO REPEAT AFTER FIRST PAS S 69Ø CLS:I=R(X):IF I=ØTHEN91Ø 700 LL=1:JJ=2:GOSUB460:NEXT X 71Ø GOSUB156Ø:GOTO91Ø 72Ø D=RND(8):A\$=C\$(D):GOSUB143Ø \*\*\*\* RIGHT ANSWER - GIVE CONGRA TULATIONS 73Ø IF LL=Ø AND J=1THEN74ØELSE75 Ø ' \*\*\* IF REPEAT WORD, DO NOT C HANGE SCORE 74Ø T=T+1:S=S+1:P=S/T\*1ØØ:RETURN 75Ø A\$="U FINE ULLY GOT THAET 1



•Made in USA by J&R Electronics •Rugged, long life construction •Heavy duty POWER and GROUND planes to minimize memory errors due to noise High performance design, permits use of less expensive 150ns memory chips •We supply Prime memory chips, not inferior pulls or fallouts

 Includes RAMDISK, Spooler and Memory Test software on disk with 28 page User's Manual (We set the standard for 512K support software. We believe our software is uniquely powerful, as opposed to those 'Me, too' companies that charge extra for software with much less power!)

## SPECIAL PRICES

#1010-29.95 JramR bare board plus connectors and software

#1014-**39.95** JramR assembled & tested ØK (No memory chips) and software \*CALL (for latest price of #1014 with memory chips and other products) To place an order, write to: J&R Electronics, P.O. Box 2572, Columbia, MD 21045, OR call (301) 987-9067-Jesse or (301) 788-0861-Ray

RIGHT":GOSUB143Ø 760 KK = KK - 1: R(K) = 0: RETURN77Ø D=RND(8):C\$=B\$+" was wrong!" : IF TP<>1THEN A\$="RONG THATSS"+S TR\$(J):GOSUB143Ø 78Ø A\$=D\$(D):GOSUB143Ø ' \*\*\* STA TE CHIDING PHRASE 79Ø IF LL=1AND TP<>1THEN82Ø ' \*\* \* IF REPEAT WORD DO NOT CHANGE S CORE, BUT EXECUTE REPEAT PROCEDU RE 800 IF J=1THEN T=T+1 ' \*\*\* T --> NO. OF ORIGINAL WORDS ASKED SO FAR 81Ø P=S/T\*1ØØ:RETURN ' \*\*\* P --> % ... S --> NO. CORRECT (FIRST TRY ONLY) 82Ø A\$="TRY AGGIN LAITER":GOSUB1 43Ø:RETURN 83Ø K=K+1:R(K)=I:KK=KK+1 ' \*\*\* I F 3 WRONG TRIES, SPELL OUT AND S AVE FOR LATER REPEAT IN R(K) 84Ø AS="HERE IS THE ANNSER":XB=2 8ØØ:GOSUB145Ø 85Ø B\$=" ":A\$=W\$(2,I)+" IS SPEL LED ":GOSUB143Ø:GOSUB156Ø 86Ø CLS2:X8=LEN(W\$(1,I)):PRINT@1 93, STRING\$ (31, " "); 87Ø FOR X9=1 TO X8:A\$=MID\$(W\$(1,



# Armchair Admiral



"Avast ye swabbies!" Roars Captain Blackbeard. "Hoist the Jolly Roger! When I gives the word, give 'em a broadside!" As Blackbeard's flotilla closes upon it's prey, a lookout suddenly cries, "Captain, a British Man-of-War!"

The time-honored parlor game of Battleship, enhanced by intelligent computer opponents, comes to your Coco3 complete with sloops and galleons. Up to eight opponents, any mix of human or computer. Available for the Coco3 with 80 column display and one disk drive. \$14.95 + \$2 S&H. WA residents please add 7.6% sales tax.

> Order from: Eversoft P.O. Box 3354 Arlington, Wa 98223-3354 (206) 653-5263 10 a.m. to 6p.m. PST



Personal check, money orders, and COD orders welcome.

GEnie mailbox: EVERSOFT



# Frank Hogg Laboratory 12 Years of Service, Support, and Friendly Help! **Christmas SALE**

# Burke & Burke Hard Drive Kits

This system features the Burke & Burke XT or XT RTC interface. It uses popular and inexpensive IBM PC type drives and controllers. The drives and controller can be used in a PC at a later date if you want. For this reason it is the least expensive hard disk system available today. Not as fast as the Isted system but faster than any other system available. It also supports RLL drives. Note: Disk Extended Color Basic support and other software options are listed on our price list. Disadvantage; requires a multi-pak.

KIT INCLUDES: Burke & Burke (B&B) XT PC interface. Hard drive with controller, 3 foot ST506 cable set. Hard Drive Case with 60 watt power supply and fan. Includes OS9 LI and LII software. 1 megabyte transfer in 45 seconds! Type ahead under OS9. Complete instructions. Easy one evening es

#### PRICES!! 1 YEAR WARRANTY ON ALL SYSTERA \*498.00 20 Meg Kit Complete 60MS \*548.00 30 Meg Kit Complete 60MS RLL \*618.00 40 Meg Kit Complete 60MS Assemble and test any of the above add 50.00 **OPTIONS:** B&B Real Time Clock (add to above) 30.00 19.95 B&B XT ROM Auto Boot from hard disk 29.95 B&B Hyper I/O run DECB on hard drive 19.95 B&B Hyper III Ramdisk/spooler for above FBU Fast Hard disk Back Up 75.00 R.S.B. RS Disk Basic under OS9 39.95 Hard Drive Bits and Pieces 69.95 **B&B XT** PC style interface 99.95 **B&B XT RTC** interface w/clock/calendar (Call for Hard Drive and Kit prices) \*99.95 FHL HCA/WD High Speed Interface WD 1002-05 High Speed for FHL Interface (Supports both Hard and Floppy drives) \*196.00 Hard Drive case with 60W P/S and Fan \*98.00 (Can also be used for floppy drives) SPECIFICATIONS: size 16" deep, 5.5" high, 7" wide. 60 Watt power supply with 3 drive type power connectors, quiet 12 volt DC fan, LED power indicator, color matches CoCo. Holds 2 1/2 height hard or floppy drives and has card guided space for a PCB the size of a drive (like the WD1002-05 controller) Floppy Drives (5.25" and 3.5" FLOPPY DISKS) TEAC High Quality Drives - 1 Year Warr.

FD55B 360K 40 Track DS 5.25" 118.00 FD55F 720K 80 Track DS 5.25: 151.00 FD35F 720K 80 Track DS 3.5" 147.00 (Bare drives, requires case and power supply \$75.00)

# a Istad's interface for the NEW????? ELIMINATOR MULTI I/O CARD FOR THE COCO

hd

of

59

sy

FHL High Speed Hard Drive Kits

This multi I/O card is called the "Eliminator" because it provides all the I/O capability under OS-9 that most people want without the need for a Multi-Pak Interface.

2 Serial ports, 1 Parallel Port, Real Time Clock, High Speed Hard Disk and Floppy Disk interface on one card. Call for more information.

# **Reg \$199.95 Special Offer \$179.95** Clock Chip add \$30.00 EPROM and software add \$29.95

The Eliminator is completely address decoded, and does not depend on any of the slot select capabilities of the MPI for device selection.

The typical power consumption is well within the 300 mA at +5 VDC rating of all COCO models. Other voltages (+/- 12 VDC) are not required by the Eliminator. Call for more information and Kit prices.

20 Meg High Speed Kit Complete	*699.00
40 Meg High Speed Kit Complete	*799.00
70 Meg High Speed Kit Complete	*1235.00
Assemble & Test any of the above add	60.00
OPTIONS: Floppy Drive (Mounted in case)	128.00
	25.00
Floppy Cable Int & Ext	
FBU Fast Hard disk Back Up	75.00
R.S.B. RS Disk Basic Under OS9	39.95

ORDERING INFORMATION VISA and M/C. NY residents add 7% sales tax. US shipping add \$3.50 for software. Hardware is more. Please call for Air Express shipping.

Send for FREE FHL NewsLetter and catalog. \*\*Most of our software requires OS9 LII and 512K. \* New LOWER PRICES!!!

Frank Hogg Laboratory, Inc.

770 James Street - Syracuse, NY 13203 Fax 315/474-8225 Call 315/474-7856

# Frank Hogg Laboratory 12 Years of Service, Support, and Friendly Help! OS9 Software Christmas SALE

# **Inside OS9 Level II**

The Book by Kevin Darling

\$39.95 Christmas SPECIAL ONLY 19.95

Are your tired of playing games with Level II? Do you want to find out what's going on inside OS9? This is the book for you! Over 200 pages of hints, kinks, bugs, source listings and much more. Written by the well known Compuserve SysOp, Kevin Darling. 'Must reading' says Dale Puckett in Rainbow!

# DynaStar

Used by more OS9 users than any other!

FEATURES: Best OS9 editor/word processor/text formatter, has everything you would expect and more, supports terminals and windows simultaneously, auto-configurable, auto-indent for C and Pascal programming, mail merge for form letters, bug free, solid. New manual makes it easier to use than ever. Most popular word processor since 1982! Uses CoCo 3's windows for pop-up help menus, can be disabled. Two key sequence to move from anywhere to anywhere in your text. WordStar command style. Will work with files larger than memory. Merge function allows stringing many files together at print time. Full block manipulation, mark, move, copy, delete, read from disk, write to disk. Keyboard Macros: Define or redefine any control key (up to 29) to reproduce any key sequences, including commands! Macros can be read in at startup automatically or created on the fly as needed. Printer Control: Supports multiple printers via a print control file that transforms imbedded control characters to printer control characters. Changing printers is easy. Formatting Commands: Justification, word wrap, centering, headers, footers, macros, odd and even support, multiple index generation, multiple table of contents generation and more! DynaStar is the last word processor you will ever have to buy! Level I version also included on disk.

DynaStar word processor/formatter

150.00

Christmas SPECIAL ONLY 99.95

# DynaSpell by Dale Puckett

102,000 and 20,000 word dictionaries included. Supports both Level I and II. Fast, slick, the best available for OS9. Written by Rainbowtech columnist Dale Puckett.

DynaSpell spelling checker75.00SPECIAL WHEN PURCHASED WITH DYNASTAR25.00

# The WIZ

Did you ever wonder why there is only one really good communications package for OS9? The WIZ is so good that no one has been able to better it in over a year on the market! Simply the best package there is for OS9 and the CoCo III. FEATURES: Mac-Like interface with windows, text and binary upload/download

FEATURES: Mac-Like interface with windows, text and binary upload/download with xmodern, kermit, on line HELP, AUTOLOGGING lets you dial up and log on to your favorite service, Macros, VT52 emulation, Usage log and much more.

The Wiz requires a RS232 Pak or similar device, LII and 512K. Supports the Owl-Ware Super I/O board.

The WIZ

Christmas SPECIAL ONLY 59.95

Disto RS232 Pak

## 49.95

79.95

# FHL QT K-System New 680X0 Computer

FHL is proud to announce our new 680X0 based computer system, the QT K-System.

This newest computer in the QT line is a bus based system that offers a low cost, expandable, and upgradeable computer not previously available in the 680X0 world.

In 1987 FHL recognized the need for a low cost 680X0 system that owners could customize and expand to suit their needs. Our previous computers were all based on single board computers that offered some expansion. Because the QT K-System is a bus based system it is fully expandable and completely flexible for your needs. You can start with a floppy based 68000 system with minimal memory and expand to a DMA SCSI hard disk system with up to 16 megabytes of memory and even upgrade the CPU to a 68020 or even a 68030. Each board in the system is small and inexpensive, making upgrades easy and affordable. All boards will work with any of the CPUs.

For complete technical specifications on this exciting new computer system write or call today.

Finally, a low cost way to move up to the 68000 and OS9/68K.

# NEW PRODUCT!

# Midget 24 2400 Baud Modem 5 Year Warranty

300/1200/2400 baud, Hayes compatible, Non-Volatile Memory (RAM) Automatic Adaptive Equalization (Error Free Transmission) 5 YEAR LIMITED WARRANTY!! Perhaps the last modem you will ever have to buy! (Well... for 5 years anyway!)

Christmas SPECIAL ONLY 195.00

ORDERING INFORMATION VISA and M/C. NY residents add 7% sales tax. US software shipping add \$3.50. Please call for Air Express shipping.

Send for FREE FHL NewsLetter and catalog. \*\*Most of our software requires OS9 LII and 512K.

Frank Hogg Laboratory, Inc.

770 James Street - Syracuse, NY 13203 Fax 315/474-8225 Call 315/474-7856

I),X9,1):B\$=B\$+" "+A\$:PRINT@192, B\$;:XB=8ØØ:GOSUB145Ø:NEXT X9:X9= 400 \* \*\*\* VERBALLY SPELLS OUT WO RD WITH TIMED DELAY AFTER EACH L ETTER 88Ø PRINT@293,W\$(1,I); 89Ø A\$=W\$(2,I)+" NOW REMEMBER T HAET": GOSUB143Ø ' \*\*\* REPRONOUNC ES WORD AFTER SPELLING OUT VERBA LLY 900 B\$="":RETURN 91Ø POKE65494,Ø:GOSUB1ØØØ ' \*\*\* TEST IS COMPLETE -->SUMMARIZE RE SULTS 92Ø A\$="CONGRATULATIONS": PRINT@3 92, A\$;:GOSUB143Ø 93Ø A\$="U COMPLEETED THEE TEST": GOSUB143Ø 94Ø PP=FIX(P+.5):PRINT@448,USING Z\$;S,T,P 95Ø EN=S:GOSUB119Ø:S\$=E\$ 96Ø EN=T:GOSUB119Ø:T\$=E\$ 97Ø EN=PP:GOSUB119Ø:PP\$=E\$ 98Ø A\$="YOUR SCORE IS "+S\$+" UV A POSSIBLE "+T\$+" 4 A FI NUL GR ADE UV "+PP\$+" PERCENT":GOSUB143 ø 99Ø END 1000 CLS:SOUND200,1:RETURN ' \*\*\* CLS WITH BEEP 1010 ' \*\*\* CONGRATULATORY REMARK S 1020 C\$(1)="OUT STANDEENG" 1Ø3Ø C\$(2)="VERY GOOD KEEP GOEE NG" 1040 C\$(3) ="YOUR ABOUT REDDEE 4 THE NEXT LEFVEL NOW" 1050 C\$(4)="SEEMS LIKE U HAFVE T HAT 1 DOWN NOW" 1060 C\$(5) = "WAY 2 GO FAR OUT EARTHLEENG" 1070 C\$(6)="DARTH VAIDER ONLY WI SHEZ HE COULD SPELL THAET WELL" 1080 C\$(7)="WILL MIRRAKULLS NEFV ER SEESS" 1090 C\$(8)="NOW THATSS THE WAY 2 DO THIS GAME" 1100 ' \*\*\* CHIDING REMARKS 111Ø D\$(1)="HOO R U TRYEENG 2 KI D THIS IZ SERIOUS BIZZENESS" 1120 D D(2) = "I CAN C WE R GOEENG2 HAFV 2 WORK ON THIS 1" 113Ø D\$(3)="ARNT U ABOUT REDDY 2 TRY 4 REEL" 114Ø D\$(4)="NOPE TRY AGGIN" 115Ø D\$(5)="KEENG UV THE SPELLIN G BEEZ YOUR NOT" 116Ø D\$(6)="I WOE NNT COUNT THAE T 1 IF U GIFV ME 5 BUCKSS" 1170 D D(8)="I CAN DO BETTER THAN

THAET WITHOUT PRO GRAMMING" 118Ø RETURN 1190 ' \*\*\* ROUTINE TO PRONOUNCE NUMBERS > 9 PROPERLY 1200 ED=FIX(EN/10):ER=FIX(EN-10\* ED+.5) 121Ø IF ER=ØTHEN ER\$=""ELSE ER\$= STR\$ (ER) 122Ø IF ER=ØAND ED=1THEN E\$="TEN ":RETURN 123Ø ON ED GOTO125Ø,132Ø,133Ø,13 40,1350,1360,1370,1380,1390,1400 124Ø ED\$="":GOTO141Ø 125Ø ON ER GOTO 126Ø,127Ø,128Ø,1 290,1300,1310,1310,1310,1310, 126Ø E\$="ELEVEN": RETURN 127Ø E\$="TWELVE":RETURN 128Ø ES="THIRTEEN": RETURN 129Ø E\$="FOURTEEN":RETURN 1300 E\$="FIFTEEN":RETURN 131Ø E\$=ER\$+"TEEN":RETURN 132Ø ED\$="TWENTY":GOTO141Ø 133Ø EDŞ="THIRTY":GOTO141Ø 134Ø ED\$="FORTY":GOTO141Ø 135Ø ED\$="FIFTY":GOTO141Ø 136Ø ED\$="SIXTY":GOTO141Ø 137Ø ED\$="SEVENTY":GOTO141Ø 138Ø ED\$="EIGHTY":GOTO141Ø 139Ø ED\$="NINETY":GOTO141Ø 1400 ES="1 HUN DRED":RETURN 141ø E\$=ED\$+" "+ER\$:RETURN 142Ø XB=99\*LEN(A\$):GOTO145Ø ' \*\* \* VARIABLE DELAY FOR STATED WORD 143Ø XB=6Ø\*LEN(A\$):GOTO145Ø ' \*\* \* VARIABLE TIME DELAY 144Ø XB=1ØØØ ' \*\*\* MEDIUM DELAY 145Ø POKE65494,Ø ' \*\*\* SPEECH SU BROUTINE FROM TANDY'S SS/C MANUA L 146Ø X=&HFFØØ:Y=&HFF7E 147Ø IF A\$=""THEN A\$=" " 148Ø POKE X+1,52:POKE X+3,63 149Ø POKE X+35,6Ø 1500 POKE 65407,34 ' \*\*\* TOGGLE MULTI-PAK SLOT TO SS/C 151Ø FOR M=1 TO LEN(A\$) 152Ø IF PEEK(Y) AND 128=ØTHEN 15 2Ø 153Ø POKE Y, ASC(MID\$(A\$, M, 1)):NE XT M 154Ø IF PEEK(Y) AND 128=ØTHEN 15 4Ø 155Ø POKE Y, 13: POKE654Ø7, 51: POKE 65495,Ø 156Ø FOR X9=1TO XB:NEXT X9:XB=4Ø Ø:RETURN ' \*\*\* PROGRAMMED DELAY 157Ø Y\$=INKEY\$ ' \*\*\* STROBE KEYB OARD 158Ø Y\$=INKEY\$:IF Y\$=""THEN158ØE LSE RETURN

3

MicroWorld II Since 1982 PO Box 5330 Clinton, NJ 08891	Affordable CALL: In Pa: (215) 863–8911 In NJ: (201) 735–6138	MicroWorld PO Box 69 Wind Gap, Pa. 18091
CoCo           CoCo III, 128K         \$119.00*           CM-8         \$248.00           Magnavox-8CM515 w/cbl         \$317.00           FD-502 Drive 0, CoCo         \$179.00*           DMP-106         \$165.00           DMP-132         \$275.00           SEIKOSHA SP1000 100cps         \$159.00           Same as DMP-130         \$199.00           SEIKOSHA SP1200 120cps         \$199.00           Same as DMP-130A/132         \$199.00           Star Micronics NX15         \$399.00           Star Micronics NX15         \$399.00           CCr-81         \$43.00           Joysticks (Pair)         \$13.00           Color Mouse         \$33.00           Deluxe Color Mouse         \$38.00           Joystick - DELUXE         \$24.00           Serial Cables         \$3.25           Hi-Res Joystick Interf.         \$8.00           CoCo Upgrades         \$145.00           Multi-pak upgrade OLD         \$12.00           Multi-pak upgrade NEW         \$12.00           COMPUTERS         \$35.00           TANDY 1000 TX Computer         \$35.00           TANDY 1000 TX Computer         \$360.00           TANDY 3000         \$1475.00	HARD CARDS         TANDY 20 Meg Hd Card       \$439.00         30 Meg ZUCKER       \$499.00         HARD DISKS       (Kils include cable & controller)         Seagate 20 Mg Kit       \$299.00         Seagate 30 Mg Kit       \$349.00         Seagate 20 Mg Kit       \$349.00         Seagate 30 Mg Kit       \$349.00         Seagate 30 Mg Kit       \$349.00         Seagate 40 Mg Kit(no controller)\$399.00       Seagate 31/2 Disk-360kb         FLOPPY DRIVES       TEAC 5 1/4 Disk-360kb       \$99.00         TEAC 3 1/2 Disk-720kb       \$119.00         FLOPPY DRIVES       Radio Ahack:         External:       5 1/4 Ext. Drive-HX/EX       \$180.00         3 1/2 Ext. Drive-HX/EX       \$199.00         Internal:       5 1/4 Disk-360kb       \$125.00         3 1/2 Disk-720kb       \$125.00         3 1/2 Disk-720kb       \$125.00         3 1/2 Disk-720kb       \$125.00         5 1/4 Josk FDD Kit       \$140.00         DMP-106 (Special)       \$149.00°         DMP-132       \$245.00         DMP-132       \$245.00         DMP-520       \$719.00         DMP-520       \$719.00         DMP 2120       \$1279.00	BOARDSSmart Watch\$30.00Plus Upgrade Adapter Bd\$12.50Memory Plus Expansion BD\$110.00EGA Adapter\$185.00MODEMS\$199.00Plus 300 Baud Pc Modem\$159.00Plus 300 Baud Pc Modem\$150.00MISC\$36.00Joystick - DELUXE\$24.00Monitor Platform\$24.00Ribbons - DMP-130\$8.00Ribbons - DMP-105/106\$5.50Flips - R/S\$11.00Disk Clean Kits\$5.00Cover - OMP-105/6\$3.00Cover - OMP-130\$3.00Bulk Erasers\$12.00Flip n' Files Wlock\$11.00(3-1/2 or 5-1/4)\$1.50Library Case-Black\$1.50Library Case-Tan\$2.00Paper #15\$14.00Paper #15\$14.00Paper #20\$10.00DISKS\$28.00Winners DS/DD W/Lib case\$7.50Winners DS/DD W/Lib case\$7.50Multi-View\$39.95Deskmate 3\$7.95Other Titles\$7.95

\* 100% TANDY Warranty on TANDY products - Manufacturer's Warranty applies on all other items. \* FREE UPS shipping on orders over \$50 (In the Continental US) - under \$50 add \$5 for shipping. \* The above prices are CASH prices - add 3% for credit cards. No COD's will be taken. Prices may be slightly higher in our retail stores.

\* All returns must have prior authorization and are subject to a re-stocking fee.

\*LIMITED Quantities

# Feature

Enter an underground world containing 50 levels, strange creatures and elevating platforms, or create exciting screens of your own


For the Love of Gold

# By Lee J. Chapel

*rospector* is an exciting arcade game for the Color Computer, requiring 32K of RAM and a joystick. In the game, you must guide the prospector through 50 levels of a gold mine. Armed only with *stun* gas, he must pick up nuggets of gold and avoid the many strange creatures living within the mine.

The most common creature that you must face is the *Snarf*, which is found on every level of the mine. The Snarfs spend their time racing back and forth on their platforms, unable to climb up and down or jump anywhere. Although you can easily avoid the Snarf, watch out for *Ratty*. This giant rat-like creature is able to climb the ladders and chase after you. Fortunately he cannot jump across open areas. Unlike Ratty, the big-eyed *Igor* not only climbs ladders, but also leaps across gaps in the platforms. To make matters worse, stun gas has no effect on Igor. The last creature you may encounter is the *Grof*, a strange hopping creature that lays its eggs in bins in the mine. Upon hatching,

Lee Chapel works for the state of Illinois. He also writes and sells games — mostly Adventures — for the Color Computer and PCs.



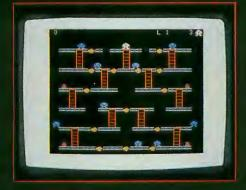
Grofs come bounding out of the bins, dropping through the gaps in the platforms and falling downward into the mine's depths.

## Loading the Game

Before you can play Prospector, you must type in the five BASIC program listings (PROS1, PROS2, SCRN1, SCRN2 and MAKEPROS), save them to disk or tape, and run them in order (see the "Up and Running" sidebar at the end of this article for step-by-step instructions). PROS1 and PROS2 poke into memory the routines that run the game and save them to tape or disk. SCRN1 and SCRN2 poke in the 50 available screens and save them. Finally, MAKEPROS loads the binary files created by the other four programs, places them in their proper memory locations, and saves everything to tape or disk as PROS.BIN.

Before running the programs, type PMDDE 0:PCLEAR 1 and press ENTER. If you do not, you may get an FC Error when you try to run them. CoCo 3 users should type WIDTH 32 before running any of these programs, or the computer may lock up when they are run.

When SCRN1 and SCRN2 are run, a hexadecimal number is printed. Use the number as a check to see if you entered the correct number of values. SCRN1 should print "66B4" and SCRN2 should print "76FB" when you run the programs. These numbers are also important if you choose to create your own screens (explained in detail later in the article).



## **Running the Program**

Once saved to tape or disk, MAKEPRDS allows you to execute *Prospector*. To run *Prospector* after this process, type either LDADM "PRDS" (for disk) or CLDADM "PRDS" (for tape) and press ENTER. Once it is loaded, type EXEC and press ENTER.

When Prospector starts, the screen

will clear to either an orange or a blue background. If the screen is blue, press the reset button until it turns orange. Once the screen is orange, press the fire button on the right joystick. The title screen will appear. Choose between a regular or a practice game by using the joystick and then pressing the fire button.



To move the prospector, use the right joystick. Pressing the fire button causes him to jump in the same direction he is moving. To pick up a gold nugget, place the prospector directly over the nugget, move down and then back up. Each nugget is worth 50 points. When you have gathered up all the gold, an orange exit platform will appear somewhere on the screen. When you move the prospector onto this platform, you will go on to the next level.


On each level, creatures will be moving about — usually trying to catch you. Coming into the slightest contact with one of them means falling to your death. Located at various places on each level are stun bombs. If the prospector touches a bomb, a gas is released into the air that temporarily stuns most creatures. These bombs are worth 100 points each.

If the screen does not change after the prospector dies or completes a level, make sure your joystick is centered. Once it is centered, the screen will change and the game will continue. (This keeps your prospector from an accidental fall at his starting position on the next screen.) *Prospector* has 50 different levels. Upon each completion of the 50th level, you will return to Level 1. Careful! The creatures will have grown smarter and faster.

You are awarded a new prospector every 10,000 points. If, when you lose your last prospector, you have a new high score (and were not playing a practice game), you will be asked to enter your name. You can pause the game by pressing CLEAR. Pressing ENTER allows the game to continue. If you want to stop the game, press BREAK.

A special feature of *Prospector* is the practice game. This feature allows you to go to any of the 50 levels with 1 to 99 prospectors and with creatures at any combination of three speeds and levels of intelligence. At the title screen, you will be given a choice between a practice and a regular game. If you want to play a practice game, point the joystick to "Practice," and press the fire button. The practice game setup screen will appear. Use the joystick to make your selections of number of men, level, and creature speed and intelligence. Press the fire button when your choice is highlighted. After choosing the creatures' intelligence, you will be placed on the selected level.

Remember: Any high score you make in a practice game does not count. Only a high score made while playing a regular game is posted.



#### **Creating New Screens**

Creating new and interesting screens for *Prospector* is almost as fun as playing the game. Designing a screen is relatively simple; there are only 15 basic building blocks that go into creating it.

The screen is divided into a grid of 19 rows and 64 columns. In screen design, nothing may be placed in the first two rows (although items can jump up into them), so only the lower 17 rows need to be figured out and encoded.

Each creature, platform, and other item occupies one to three columns on a row. The information on an item is contained in a hexadecimal byte. The low nibble (right half) of the byte identifies the item, and the high nibble (left half) contains any special information for that item (such as length, direction, or type.) Table 1 gives each item's value and defines each high

December 1988 THE RAINBOW 59

nibble. (I usually store the length of an item in the high nibble when the high nibble has no meaning. This makes it easier to keep track of a row's length.)

Look at Line 110 in SCRN1. You can use Table 1 to see how Level 1's screen was created. Line 110 begins with 70, which shows that there are 7 blank columns. The next data in Line 110, 3D, identifies a Snarf as the next item. The Snarf takes up three columns. Next, F0 and 10 identify 16 blank columns. The 39 is the prospector, who takes up 3 columns. Next come 16 more blank columns (F0, 10). The next three columns (3D) hold a Snarf. The 0 identifies the end of the first line and the start of a new line.

The next DATA line for Screen 1, Line 120, contains more information than the first one. The line begins with 71, which identifies a platform seven columns in length. Next comes the top of a ladder (36) which takes up three columns. After the ladder, come two more platform sections (21), a gold nugget (32) and three platform sections (31). The 37 indicates where the screen's exit platform will appear. The exit is followed by five platform sections (51), a ladder top (36), five platform sections (51) and three blank areas (30). Following this, we find three platform sections (31), a gold nugget (32), two platform sections (21), a ladder top (36), and seven final platform sections (71). The final 0 indicates the end of the line.

When creating a screen, there are several points to remember. First, there should be a gap of at least four blank columns at both the right and the left sides of a row. The program automatically places four blank columns at the start of a line (which is why the second DATA line for Screen 1 begins with a platform), but you must not place items in the last four columns. Just remember that you can work with only 56 columns. (You can, if you want, let the Grofs jump into the first or last four blank columns.)

Make sure you have a player and an exit on each screen. You should also have at least one Snarf on each screen. Table 1 gives the minimum and maximum numbers of each item allowed. Items with no minimum or maximum have no limits. All ladders must have a top, or the prospector will have trouble climbing on and off them.

If you put teleportation devices on a screen, there must be two — and only two — of them. If you want an elevator on a screen, indicate only the elevator's top and bottom. Make sure the top and bottom of the elevator line up, or you could have an elevator that stretches throughout your machine's memory. Depending on where you place the elevator, you may need to add an extra line for the elevator's bottom. (Screen 3 is an example of a screen that contains this extra line.)

Because of the way this program works, you should not have a floater pass in front of an exit location. You should also keep the Grofs from hopping in front of the exit location.

Grofs are the trickiest item to set up. Examine a screen with them on it, like Screen 6, to see the path they take when hopping. When you put Grofs on a screen, make sure they won't hit any creature, elevator, or floater. Planning a Grof's route incorrectly can result in Grofs jumping all over the screen — and sometimes all over memory, which will cause your computer to crash.

The following is an example of the path that Grofs follow. B is the Grof bin;

Low Nibble	Item	Length	Min.Max.	Meaning of High Nibble
0	Blank	1		Quantity (1-F)
1	Platform	1		Quantity (1-F)
2	Gold Nugget	3	At least 1	None
3	Elevator	3	0,1 of each	0=Up, otherwise Down
4	Floater	3	0,6	0=Move Left, otherwise Right
5	Teleporter	3	0 or 2	None
6	Ladder	3		If not 0, top of ladder
7	Exit	3	1	None
8	Gas Canister	2	1,10	None
9	Player	3	1	None
В	Ідог	3	0,1	None
С	Grof Bin	3	0,1 of each	0=Hop left, otherwise Hop right
D	Snarf	3	1,10	None
E	Ratty	3	0,1	None
F	End of screer	1		0=Last screen, F=End of screen

Table 1

X is the Grofs' path; G is gold; and P is a platform:

The example would be coded as: 81, 32,E1,0,0,0,0,20,3C,0,F1,50,51,0.

When placing lgor on a screen, make sure he won't jump into an area where the Grofs are hopping. You should also make the gaps on either side of an elevator wide enough (at least 11 blank columns, including 3 for the elevator), so he won't try to leap across there.

Before attempting to construct your own screens, carefully examine the screens and compare them with the program listings for SCRN1 and SCRN2. To do this, hold down the CLEAR key before the screen is displayed. This will cause all objects to pause immediately after the screen is drawn and prevent them from leaving their starting points.

To create your own screens, first draw your screen on a piece of paper to figure out where everything goes. Write down the screen information, and load the file SCRN1. The first time you create your own screens, delete Line 110 and all lines following by typing DEL 110- and pressing ENTER. Now type in your own screen information, starting at Line 110. If this is not your first attempt at screenmaking, start wherever you last stopped. Remember to end the data for each screen with an FF, which indicates the end of the screen. Next, make sure the last line in the program contains only DATA ØF. (The ØF indicates the end of the screen data and should be used only once, in the very last DATA statement.) Rename the program and save it to tape or disk, (e.g., SAVE "MYSCRN1").

Now run the program. Your screen or screens will be poked into memory and saved to tape or disk. Make a note of the hexadecimal number the program prints. Next load MAKEPROS and edit all the lines containing 76FB. Change all 76FBs to the number printed when you ran SCRN1. If SCRN1 contains your only screens, delete the LOADM"SCRN2" statements. You may want to change PROS to another name to distinguish the program from the original Prospector. Once you've made the changes, run the program. A new version of Prospector containing your screens will then be created and saved to tape or disk.

You will probably want to use the

practice game feature to look at and try out your screen. Be careful when picking the screen to play. If you choose a screen number higher than the last screen you created, the program will usually crash.

By the time you have created 25 to 30 screens, you will be almost out of memory in SCRN1, SCRN2 must then be used for the remaining screens. First run SCRN1 and make a note of the hexadecimal number it prints. Then load SCRN2 and change the 66B4s to that number. If the number is less than 6,600, you will also have to change the &H65FF in Line 10 to a number less than the number SCRN1 printed.

Delete the unwanted screen information from SCRN2 and type in your own screen data. When the program runs, make a note of the hexadecimal number it prints. You must replace the 26FBs in MAKEPRDS with this number.

Although you could create more than 50 screens, the practice game feature is set up only for screens 1 through 50. To see any screens above 50, you must first play all preceding screens. Additionally, if the number SCRN2 prints is higher than 7FFF, you've used up all available memory. If this happens, you must delete screens until the number printed drops to 7FFF or lower.

It takes a lot of work to come up with a good screen. It's best to start simple, with just a few Snarfs, gold nuggets, platforms, and ladders. Once you see how things work, you can try creating more complex screens. In fact, before long, you may find that you've created 50 screens of your own to play.

(Questions or comments may be directed to the author at 2349 Wiggins Ave., Springfield, IL 6270. Include an SASE when requesting a reply.

# **Up and Running**

#### **Disk Users**

1)Starting with a freshly formatted disk, type in each program and save it using the indicated filename.

2)Enter PMODE0:PCLEAR1.

3)Run the programs in the following order: PRDS1, PRDS2, SCRN1, SCRN2 and MAKEPRDS. In each case, press D when prompted for tape or disk. (Each of the four BASIC programs save a machine language file to disk or tape. MAKEPRDS ties the four ML programs together and saves the complete game using the filename PRDS.)

4) You should now have a working copy of *Prospector*. You will be given the opportunity to run the program at this time. To run it in the future, simply put this disk in the drive and enter LOADM"PROS": EXEC.

#### Tape Users

1) To make things easier, get three blank tapes and label them Tape A, Tape B, Program Tape.

2) Put Tape A in the tape recorder. Now, type in all of the listings and save them in order PROS1, PROS2, SCRN1, SCRN2 and MAKEPROS on the tape. 3) Enter PMODE0:PCLEAR1.

4) Rewind Tape A, then type

CLOAD "PROS1" and run it.

5) When prompted to save to disk or tape, put Tape B in the recorder, press Record and Play, then answer the onscreen prompts. When the data has been saved, put Tape A back in the recorder. Do *not* rewind Tape B.

6) Follow steps 4 and 5 for PRD52, SCRN1 and SCRN2 so that the data from each of these programs is saved in order on Tape B. 7) Load MAKEPROS from Tape A and run it. When prompted for the source tape or disk, put Tape B in the recorder, press Play and follow the prompts. MAKEPROS will load the four ML files and arrange them in memory. (Each of the first four BASIC programs save a machine language file to tape or disk. MAKEPROS ties the four ML programs together and saves the complete game using the filename PROS.

8) When prompted for a tape on which to save the completed program, put the Program Tape in the recorder, press Play and Record, and follow the prompts.

9) You should now have a working copy of *Prospector*. You will be given the opportunity to run the program at this time. To run it in the future, simply put this tape in the recorder and enter CLOADM"PROS":EXEC.

#### CoCo 3 and RGB

This program is written for the artifacting PMDDE4 screens. Because of this, you will not see the game played in color on the CoCo 3 if you are using an RGB-only monitor. Once you have a complete, executable copy of *Prospector*, you can use *Patch* (February 1988, Page 114) to wllow you to play the game in color. Keep in mind, the resolution will be decreased. Also, you will not be able to read the text screens used in *Prospector*. Therefore, you may find it best to wait until you are familiar with the game before using *Patch* to play the game in color.

Editors Note: For your convenience, this month's RAINBOW ON TAPE/DISK includes the complete machine language file, PROS, just before the individual BASIC listings.

-	1	
112	20 204	560
		61073
21	0 208	660 212
26	<b>50</b> 217	71052
31	0	760 199
36	60 178	810 240
41	0 158	860 166
46	50	910 129
51	0 114	END 109

Listing 1: PROS1

- 1Ø PCLEAR1: CLEAR5Ø, &H61FF
- 20 PRINT"WORKING ... "

3Ø A=&H62ØØ:FORI=1ØØTO184:C=Ø:FO RJ=1TO5Ø:READM:POKEA,M:C=C+M:A=A +1:NEXT:READM:IFC<>M THENPRINT"C HECKSUM ERROR IN LINE"I:PRINT"WA

### S"C"SHOULD BE"M:END

4Ø CS=CS+C+M:NEXT:IFCS<>83525ØTH ENPRINT"OVERALL CHECKSUM BAD.":E ND

5Ø INPUT"SAVE TO (T)APE OR (D)IS K";A\$:A\$=LEFT\$(A\$,1):IFA\$="D"ORA \$="d"THEN8ØELSEIFA\$<>"T"ANDA\$<>" t"THEN5Ø

60 INPUT"PRESS ENTER WHEN TAPE I S READY"; B\$

- 7Ø CSAVEM"PROS1",&H62ØØ,&H729A,Ø :GOTO9Ø
- 8Ø SAVEM"PROS1", &H62ØØ, &H729A,Ø
- 90 PRINT"OKAY, NOW RUN PROS2":EN D
- 1ØØ DATA 26,8Ø,142,77,57,111,128 ,14Ø,77,63,38,249,142,5Ø,17,159,

114,18,26,8Ø,127,255,64,127,255, ,193,56,37,9,139,4844 32,127,255,222,134,60,183,255,35 180 DATA 1,25,129,81,38,2,134,1, ,16,206,128,0,142,2,0,204,85,85, 183,75,119,142,28,177,189,58,132 ,189,57,176,38,206,182,75,119,14 237,129,14Ø,26,Ø,37,5362 11Ø DATA 249,189,71,250,182,255, 2,84,Ø,139,153,25,39,8,23Ø,128,1 Ø,132,1,38,249,189,57,165,142,5Ø 93,255,39,245,32,248,191,75,115, ,69,159,114,16,2Ø6,128,Ø,189,58, 189,57,165,142,29,32,5511 37,142,84,Ø,191,75,115,134,4,183 19Ø DATA 189,57,193,247,75,126,9 ,75,131,74,183,75,126,183,75,12Ø 2,247,75,131,189,57,165,142,29,1 ,134,64,183,75,128,134,5883 28,189,57,193,198,4,24Ø,75,1Ø4,1 12Ø DATA 16,183,77,5Ø,134,1,183, 34,64,61,247,75,128,189,57,165,1 75,119,142,Ø,43,16,142,74,22,189 42,77,51,111,128,140,77,57,38,24 ,58,58,142,Ø,73,189,58,58,142,Ø, 9,189,58,37,142,1,3,16,5838 1ø3,189,58,58,142,1,1ø,189,58,58 200 DATA 142,75,42,189,58,58,182 ,142,1,34,189,58,58,189,58,51,14 ,255,Ø,132,1,38,249,189,57,165,1 2,77,57,79,4245 89,71,250,16,206,128,0,189,65,80 13Ø DATA 17Ø,128,14Ø,77,63,38,24 ,142,255,Ø,134,251,167,2,166,132 9,186,75,103,39,46,142,0,161,16, ,132,64,38,6,183,75,120,126,56,8 142,74,136,189,58,58,142,Ø,193,1 4,134,253,167,2,166,5881 89,58,58,142,Ø,173,16,142,77,62, 21Ø DATA 132,132,64,38,1Ø,134,25 189,58,72,142,0,205,16,142,77,56 4,167,2,166,132,132,64,38,246,18 ,189,58,72,142,0,4960 2,75,151,16,142,75,231,52,2,238, 14Ø DATA 186,16,142,75,96,189,58 164,48,35,189,68,204,49,47,106,2 ,58,189,72,21,95,52,4,173,159,16 28,38,243,53,2,254,75,152,39,6,1 Ø,1Ø,53,4,182,1,9Ø,129,32,37,14, 42,75,156,189,68,204,5709 134,96,183,29,69,198,255,134,94, 22Ø DATA 254,75,171,39,6,142,75, 183,29,89,32,11,134,96,183,29,89 175,189,68,2Ø4,189,68,58,182,75, ,95,134,94,183,487Ø 198,39,3,122,75,198,182,75,137,3 15Ø DATA 29,69,182,255,Ø,132,1,3 9,34,74,183,75,137,16,39,3,138,2 8,209,247,75,103,189,57,165,246, 46,75,138,190,75,121,48,133,129, 75,1ø3,16,39,ø,211,189,58,37,16, 8,39,11,36,6,48,5Ø4Ø 142,74,158,142,Ø,6,189,58,58,142 23Ø DATA 137,Ø,128,32,3,48,136,1 ,Ø,97,189,58,58,142,Ø,161,189,58 28,126,54,1,127,75,138,173,159,1 58,142,1,9,4872 6Ø, 1Ø, 26, 8Ø, 19Ø, 75, 121, 182, 75, 19 16Ø DATA 189,58,58,142,1,36,189, 8,38,34,166,137,1,0,230,137,1,5, 58, 58, 142, 1, 101, 189, 58, 58, 142, 1, 16,131,6,6,38,2Ø,31,18,19Ø,75,19 132,189,58,58,173,159,160,10,182 6,16,188,75,4337 ,75,120,246,1,90,193,8,36,9,139, 24Ø DATA 194,39,3,19Ø,75,194,189 153, 25, 38, 15, 134, 153, 32, 11, 193, 5 ,67,211,126,54,1,246,1,91,193,8, 6,37,7,139,1,4513 36,99,246,75,133,39,59,127,75,13 17Ø DATA 25,38,2,134,1,183,75,12 3,2Ø4,1,1,237,132,237,2,237,4,19 Ø,142,28,112,189,58,132,189,57,1 8,3,31,19,189,69,11,48,136,128,1 76,38,208,189,57,165,173,159,160 22,75,136,38,5162 ,10,182,75,119,246,1,90,193,8,36 25Ø DATA 62,52,16,19Ø,75,123,2Ø4 ,9,139,153,25,38,17,134,8Ø,32,13 ,9,9,237,132,237,2,237,4,252,75,

THE BEST COCO ASSEMBLY LANGUAGE PROGRAMMING BOOKS IN PRINT

"Assembly Language Programming for the CoCo" (The Book) and the CoCo 3 (The Addendum). Professionally produced (not just skimpy technical specifications). THE CoCo reference books.

THE BOOK - 289 pages of teaching assembly language for the CoCo 1 & 2. It's used as a school text and is an intro to Computer Science. It describes the 6809E instructions, subroutines, interrupts, stacks, programming philosophy, and many examples. Also covered are PIAs, VDG, SAM, kybd, jystk, sound, serial port, and using cassette and disk. \$18.00 + \$1.50 s/h. THE ADDENDUM - Picks up where the BOOK left off. Describes ALL the CoCo 3 enhancements & how to use them with assembly language. The most complete GIME spec. WOW - Super-Res Graphics, Virtual Memory, New Interrupts, and more information not available elsewhere. Find out what the CoCo 3 can really do. \$12.00 + \$1.00 s/h. COCO 3 SPECIAL Start your CoCo library right. See what the CoCo can really do and save money - buy the BOOK and ADDENDUM For the SOC - Port for only \$27.00 + \$2.00 s/h. US check or money order. RI orders add 6% sales tax

68 James Court Portsmouth, RI 02871

See Us On DELPHI

123,142,78,66,189,69,85,134,80,1 73,221,134,5,183,77,5568 89,71,2,53,16,32,30,166,132,230, 330 DATA 77,189,73,221,189,70,23 5,16,131,8,8,39,20,166,137,0,128 4,182,75,137,39,87,190,75,121,12 9,8,36,2Ø,166,137,1,Ø,39,8,129,8 ,23Ø,137,Ø,4828 26Ø DATA 133,16,131,7,7,39,6,16, ,39,4,129,10,37,33,166,137,1,5,3 131,8,8,38,96,48,136,128,32,44,1 8,19,246,75,122,196,127,193,3,16 82,75,133,16,38,0,200,246,1,91,1 ,37,1,85,4359 93, 56, 37, 77, 166, 137, 1, Ø, 23Ø, 137, 34Ø DATA 193,121,16,36,1,79,32,8 3,129,8,39,79,129,10,36,75,127,7 1,5,16,131,0,0,39,12,16,131,7,7, 5,137,52,2,134,1,183,77,75,134,6 34Ø5 27Ø DATA 39,6,16,131,8,8,38,18,4 ,183,77,77,189,73,221,53,2,129,3 8,137,Ø,128,52,16,142,Ø,16Ø,48,3 ,39,4,129,4,38,47,183,75,14Ø,32, 1,38,252,53,16,126,54,1,16,131,2 42,182,3991 ,2,38,27,134,255,183,75,133,189, 35Ø DATA 75,133,38,37,19Ø,75,121 71, Ø, 48, 137, 1, Ø, 52, 16, 31, 16, 142, ,166,132,230,5,16,131,8,8,39,24, 78,3343 166,137,1,Ø,23Ø,137,1,5,16,131,Ø 28Ø DATA 26,189,69,85,53,16,126, ,Ø,16,39,1,2,16,131,9,9,16,39,Ø, 54,1,166,137,1,Ø,129,9,39,2Ø,74, 128,189,73,98,189,7Ø,9,189,72,89 ,3636 129,7,37,15,166,137,1,5,129,9,39 ,7,74,129,7,16,36,1,98,182,1,9Ø, 36Ø DATA 189,61,166,189,58,151,1 129,8,36,9,48,31,198,254,247,75, 89,67,245,182,75,139,16,38,Ø,225 3544 ,254,75,121,182,75,137,39,47,129 29Ø DATA 138,32,11,129,56,37,7,4 ,8,36,43,166,2Ø1,1,Ø,129,3,39,16 8,1,198,2,247,75,138,182,255,Ø,1 ,129,4,39,12,166,2Ø1,1,5,129,3,3 32,1,38,54,16,190,75,121,166,169 9,4,129,4,4556 37Ø DATA 38,19,183,75,14Ø,127,75 ,1,Ø,23Ø,169,1,5,16,131,Ø,Ø,39,3 6,127,75,14Ø,134,12,183,75,137,2 ,137,134,1,183,77,75,134,6,183,7 7,77,189,73,221,142,75,199,189,6 46,75,138,4488 300 DATA 29,190,75,121,48,139,48 8,172,182,75,199,246,75,204,129, ,136,128,52,16,134,2,183,77,75,7 12, 16, 36, Ø, 152, 193, 12, 16, 36, Ø, 14 4,183,77,77,189,73,221,53,16,188 6,182,75,2Ø5,129,12,54Ø1 ,75,121,16,39,Ø,125,52,16,189,7Ø 38Ø DATA 16,36,Ø,137,182,75,21Ø, ,234,53,16,191,75,121,134,10,161 129,12,16,36,Ø,128,189,68,164,12 ,132,39,8,161,3,4645 6,52,14,134,50,183,77,77,134,5,1 83,77,75,183,75,139,252,75,121,2 31Ø DATA 39,4,161,5,38,98,16,142 ,75,211,252,75,121,163,164,195,Ø 53,75,109,142,77,122,189,69,85,1 ,5,16,131,Ø,9,37,1Ø,49,34,16,14Ø 89,73,221,122,77,77,5310 ,75,231,38,234,32,70,174,164,191 39Ø DATA 189,68,159,252,75,1Ø9,1 95,255,Ø,16,131,28,Ø,36,226,134, ,77,48,2Ø4,Ø,Ø,237,132,237,2,237 ,137,Ø,128,4854 5,183,77,77,189,7Ø,234,19Ø,75,12 1,14Ø,28,128,37,2Ø,48,136,128,19 32Ø DATA 237,137,Ø,13Ø,237,164,1 1,75,121,189,7Ø,234,189,73,221,1 34,4,183,77,47,189,70,252,182,75 89,65,47,189,68,164,32,5876 ,127,129,11,36,3,189,72,48,182,7 4ØØ DATA 225,198,20,52,4,189,71, 5,128,67,128,31,183,75,127,134,2 Ø,189,65,47,1Ø6,228,38,246,53,4, ,183,77,75,134,15,183,77,77,189,

Check Account Information System

Not just another checkbook program but a user friendly, menu driven, disk based information system. Keep track of deposits, checks, ATM withdrawals and other account transactions. Define up to 36 categories to monitor expenses. Set up automatic transactions for such items as direct deposits and deductions. Balance your account(s) in minutes! Other features include multi-drive capability, display and print options, check search on any field, edit and delete capability and more.

CoCo 3 compatible Printer optional



After Five Software P.O. Box 210975 Columbia, SC 29221-0975 (803) 788-5995

Send check or M.O. for \$34.95 plus \$3.00 S/H COD orders: add \$2.00 (SC res, add 5% sales tax)

Reviewed in RAINBOW, February 1988.

189,65,34,19Ø,75,117,191,75,115, 5,141,33,53,4,247,75,1Ø5,141,12, 182,75,119,139,1,25,183,75,119,1 52,16,141,174,4752 89,68,31,126,52,7,127,75,14Ø,182 51Ø DATA 53,16,38,194,246,75,1Ø4 ,75,133,39,8,198,5154 ,57,166,133,129,96,39,7,132,191, 41Ø DATA 3,254,75,121,189,69,11, 167,133,92,32,243,57,166,133,129 134,3,183,75,139,183,77,75,183,7 ,96,39,249,138,64,167,133,92,32, 7,77,189,70,234,190,75,121,140,4 243,142,28,Ø,2Ø4,96,96,237,129,1 8,Ø,36,21,48,137,Ø,128,191,75,12 40,30,0,38,249,57,142,5669 1,189,70,234,189,65,47,189,73,22 52Ø DATA 1,226,16,142,74,1Ø8,48, 1,124,77,77,32,224,5563 137,28,Ø,166,16Ø,39,65,138,64,16 420 DATA 189,71,154,182,75,120,1 7,128,32,246,48,137,28,Ø,51,58,2 39,153,25,183,75,120,189,71,154, 55,75,1Ø5,166,164,38,1Ø,49,63,16 182,75,120,38,31,142,82,62,16,14 ,188,75,105,39,34,32,242,132,240 2,3,172,134,7,52,2,134,9,230,128 ,39,16,16,188,75,4669 ,232,164,231,160,74,38,247,49,16 53Ø DATA 1Ø5,39,22,166,164,68,68 8,23,106,228,38,238,53,5710 ,68,68,139,112,167,128,166,164,4 43Ø DATA 2,189,65,34,182,75,12Ø, 9,63,132,15,139,112,167,128,32,2 39,6,189,68,31,126,52,7,189,65,3 28,134,112,167,132,57,52,2,68,68 4,189,65,34,182,75,1Ø3,16,38,249 ,68,68,139,48,167,128,53,2,132,1 ,183,142,77,62,16,142,77,56,166, 5,139,48,167,132,57,254,5118 164,161,132,16,37,249,168,38,13, 54Ø DATA 75,171,16,39,2,246,182, 75,17Ø,16,39,Ø,141,74,183,75,17Ø 140,77,57,16,39,4652 44ø DATA 249,159,48,31,49,63,32, ,142,75,175,189,68,204,252,75,17 233,142,77,51,166,128,167,5,14Ø, 1,142,79,7Ø,189,69,153,252,75,17 77, 57, 38, 247, 189, 58, 37, 142, 28, 16 3,19Ø,75,171,48,137,Ø,128,48,139 5,198,65,134,6,231,132,48,4,92,1 ,182,75,17Ø,129,9,37,5765 4Ø,29,173,36,8,74,38,243,48,136, 55Ø DATA 4,48,137,255,Ø,191,75,1 40,32,236,142,0,5063 71,129,9,16,36,2,161,166,137,1,Ø 45Ø DATA 8,16,142,75,69,189,58,5 ,39,12,129,3,37,30,129,7,39,26,1 8,142,1,177,189,58,58,142,Ø,65,1 29,9,39,22,166,137,1,5,16,39,2,1 6,142,77,62,189,58,72,142,28,197 35,129,3,37,10,129,7,39,6,129,9, ,16,142,28,80,134,94,167,132,191 3187 ,75,105,167,168,32,189,72,21,173 56Ø DATA 16,38,2,121,127,75,17Ø, ,159,160,10,190,75,5010 182,75,174,71,183,75,174,189,68, 46Ø DATA 1Ø5,182,1,9Ø,129,56,37, 117,36,14,142,Ø,1,189,61,149,37, 3,142,255,255,191,75,173,182,75, 29,134,96,167,132,48,4,140,29,22 1,38,5,142,28,197,32,44,31,16,19 139,38,13,134,1,183,77,75,134,6, 6,31,193,29,38,36,48,136,4Ø,32,3 183,77,77,189,73,5236 1,129,8,36,27,134,96,167,132,48, 57Ø DATA 221,126,61,121,122,75,1 28,14Ø,28,193,41Ø9 25,39,8,142,Ø,25Ø,48,31,38,252,5 47Ø DATA 38,5,142,29,217,32,11,3 7,182,75,126,183,75,125,252,75,1 1,16,196,31,193,1,38,3,48,136,21 71,189,68,86,183,75,107,252,75,1 6,134,94,167,132,191,75,1Ø5,141, 21,189,68,86,183,75,108,127,75,1 91,38,171,190,75,105,140,29,217, 30,254,75,171,142,75,175,6069 39,48,14Ø,29,213,38,17,16,14Ø,28 58Ø DATA 189,68,2Ø4,182,75,198,3 ,8Ø,39,32,134,96,4567 8,56,16,190,75,171,166,169,1,0,2 48ø DATA 167,168,32,49,63,167,16 3Ø,169,1,5,16,131,6,6,38,38,254, 4,32,16,16,140,28,86,39,15,166,1 75, 196, 16, 188, 75, 194, 39, 3, 254, 75 36,224,167,160,134,96,167,168,31 ,194,166,196,129,12,36,2Ø,166,69 ,134,94,167,168,32,141,25,126,57 ,129,12,36,14,4986 ,2,16,142,28,8Ø,142,75,96,166,16 59Ø DATA 134,255,183,75,13Ø,255, 75,1ø9,189,67,211,22,ø,174,16,19 Ø,167,128,16,14Ø,28,86,5Ø47 49Ø DATA 38,246,141,3,126,5Ø,69, Ø,75,171,19Ø,75,173,14Ø,Ø,128,38 189,68,123,182,255,Ø,132,1,39,24 ,35,166,169,1,Ø,129,8,16,39,Ø,15 6,57,142,56,Ø,182,255,Ø,132,1,39 2,129,11,16,36,Ø,146,166,169,1,5 ,6,48,31,38,245,134,255,57,198,4 ,129,8,16,39,4661 ,247,75,105,141,66,52,16,173,159 600 DATA 0,136,129,11,16,36,0,13 ,16Ø,1Ø,53,16,5Ø61 Ø,22,Ø,94,14Ø,255,128,38,13,166, 500 DATA 134,3,183,75,104,198,4, 169,1,Ø,129,7,16,38,Ø,112,22,Ø,7 182,1,90,129,21,37,18,198,2,247, 6,166,169,Ø,128,129,8,38,28,166, 75,104,198,12,129,42,37,7,198,1, 169,Ø,133,129,8,38,2Ø,182,75,187 247,75,1Ø4,198,23,52,4,246,75,1Ø ,38,10,3705





# Make Some Handy Tandy Connections.

The largest group of Tandy<sup>®</sup> users in the world shares its problems and solutions online every day in CompuServe's Tandy Forums. And you can join them.

You'll find users of every kind of Tandy computer, who have worked the bugs out of any application you're likely to encounter – from CoCo games and the OS-9 operating system to the most advanced programming problems for MS-DOS<sup>®</sup> desktops and laptops.

Tandy Forums are the first place you'll hear about new products, sometimes even as they're being developed. Find out which software is best for your applications. And keep up with the latest information on upgrades as soon as they're available. There's no better way to get more out of your Tandy.

To join CompuServe, see your computer dealer. To order direct or for more information, call 800 848-8199. In Ohio and Canada, call 614 457-0802. If you're already a member, type GO TANDYNET at any ! prompt.



1690 N. Elston · Chicago, IL 60622 · ORDERS (800) 443-1444 · INQUIRIES AND ORDER STATUS (312) 278-1440 Showroom Hours 8-5 M-F. 10-3 SAT

★ 5 STAR FINAL

**DECEMBER** '88

HMC CUTS 515 to \$266

ARD MEDICAL C

Hundreds of \$ off Monitors sighted as Major Factor. HMC is reported to have made a special purchase on Magnavox monitors. These items, listed, are being offered at remarkable savings.

MAGNAVOX 7622 12" Amber Screen offers 900 dots × 350 lines resolution at 20 MHz on a dark glass anti-glare CRT with built-in audio and 1 year warranty. (\$7 shipping) \$88 7652 green screen also available \$88

MAGNAVOX 8 CM 515 has analog RGB for CoCo 3, TTL RGB for Tandy 1000 or IBM PC's, and composite color for CoCo 2 and 3. Built-in speaker. 14" screen with 640 dot  $\times$  240 line resolution. Plus 2 years parts and labor warranty. reg. list \$499 was \$298 \$266 + \$14 Shipping

CC-3 Magnavox RGB cable only \$19.95 with Magnavox Monitor order. \$29.95 w/o monitor.








123A 12" This 12" green screen high resolution monitor offers 80 column capability. Zenith quality and a 90-day warranty valid at any of Zenith's 1200 locations. Retail \$199. Our price \$67.50 (\$7 shipping) REPACK

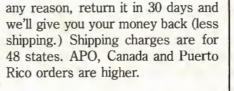
VA-1 for monochrome and color monitors delivers video interface for CoCo's 1 & 2 \$29.45 (\$2 shipping)

**DRIVE**  $\emptyset$  +. Howards Drive  $\emptyset$ gives you a DD-3 MPI drive, a CA-1 cable and a HDS DC-5 Disk Controller for only \$178.45. Double sided double density 360K. (\$5 shipping) No charge for Disto DC-3 upgrade



# HMC's Guarantee-A Promise you can take to the Bank.

Howard Medical's 30-day guarantee is meant to eliminate the uncertainty of dealing with a company through the mail. Once you receive our hardware, try it out; test it for compat- Rico orders are higher. ibility. If you're not happy with it for



# **Price Break on DISTO Disk Controllers**

COLD

Includes controller and C-DOS 4.0 ROM Chip. DISTO \$75 DC-3 (\$2 shipping on all DISTO products)

# ADD-ON BOARDS

DC-3P Mini Eprom programmer includes all software to program 2764 or 27128 chips B\$55 DC-3C Clock Calendar and parallel printer port C \$40



# **RS-232**

## \$49.95

Replaces R.S. RS-232 board. Plugs in drive port or multi pack. 2 MHz operation works with OS-9.(\$2 ship)

3 in 1 Board \$59.45 Clock calendar at 2 MHz parallel printer port pack requires DISTO

Controller or MEB(\$2 ship) MEB \$30 (\$2 ship)

Plugs into multi pak to expand DISTO DC-3 bus. Use clock in DC-3 and eprom programmer in MEB.

24 HOUR ORD DON'T MISS OUT. DON'T MISS OUT, ORDER TODAY! 800 / 443-1444

WE ACCEPT VISA • MASTERCARD : AMERICAN EXPRESS • C.O.D. OR CHECKS • SCHOOL P.O. **NEW – DISCOVER CARD** 

Stores . . . .



Great for 512K Systems! From Color Venture and OWL-WARE

# PRINTER LIGHTNING

A great print spooler which gives you 44K print buffer from a 128K CoCo and up to 438K (200 pages!) from a 512K CoCo. With this spooler you can run a program while you are printing a file. The spooler does not slow down the computer to any noticeable extent while you are running a second program and no lost characters arise. Baud rates selectable. Printer Lightning can reside in memory along with RAMDISK!

# RAMDISK

Using 512K CoCo 3 you have access to 2 additional disk drives in RAM. All disk commands are supported, and the data are Reset button protected. You can now have up to 5 disk drive capacities on line at once and can assign the ram disks to any drive number. By making the ramdisk Drive 0, all programs which require a lot of drive access will run much faster. You can have the RAMDISK in memory at the same time as the Printer Lightning!

# BACKUP LIGHTNING

This program is the fastest way to make backup copies of your files using a 512K CoCo. You can backup 35, 40, or 80 track disks single or double sided. Both RS and OS-9 disks may be backed up. The original disk is saved to memory and a copy can be made on an unformatted disk every 45 seconds! The lightning read, write, format, and verify routines that were developed make this program much quicker that RSDOS or OS-9 for backups. This will become one of your most used programs!

EW·NEW· SPECIAL With our 512K Upgrade (Next page) only \$2. each or 3 for \$5!

Super I/O Board for OS-9 Each Board Provides 2 Serial Ports and Centronics Parallel Port First Board has Real Time Clock and Beeper... With Second Board up to 5 Users

MULTI PACK

## Announcing:

The finest graphics/drawing program for the COCO 3!

Da Vinci 3

- 16 colors on screen at one time
- Modify each color from 64 available colors
- Use composite or RGB monitor
- Draw with custom paintbrushes
- Full resolution 320 X 192
- Picture converter for conversion of COCO 2 pictures to COCO 3
- Multiple text fonts
- Accepts input from joystick, X-pad, mouse, or touch-pad
- Boxes, circles, line, paint generation
- Screen dump for Tandy mono and color ink-jet printers, (NX-10 and others pending)
- Sensible price
- No additional hardware required because of course/fine joystick movement modes
- Zoom mode for individual pixel editing
- Great on screen menu which is removable at the touch of a key to allow full screen edit

The serial ports are usable up to 19,200 Baud, and the parallel port is a true Centronics standard. Plug into your multi-pak. On CoCo 3, multi-pak must be upgraded. You will have a multi-user system with additional computers or terminals

plugged into the serial ports. An OWL hard drive

and 512K upgrade are strongly recommended for

Intro Price... \$169

128K or 512K COCO 3

multi-user systems.

BOARD 2 ... \$145.



2 Serial Ports (up to 19,200 BAUD)

P.O. Box 116-A

Mertztown, PA 19539 **ORDER LINES (only)** 

(800) 245-6228

(215) 682-6855 (PA)

REAL TIME CLOCK

PROGRAMMABLE BEEPER



# **Proven** On the Razor's Edge of

# Basic and OS-9 Hard Drive Systems

# Proven Performance for Demanding Home or Business Users

Every hard drive which has been produced by OWL-WARE during the last 3 years is **complete**. A system consists of software, hard drive, controller, heavy-duty power supply, and LR Tech Interface. There are no hidden costs for assembly or testing. When a drive system is ordered, we fully **assemble**, **test**, and **burn-in** the system for 3 full days. This ensures dependability and optimum performance.

We have now been supplying CoCo hard drive systems and parts for more than 3 years. This is the longest history in the CoCo market of any system. Some other advertisers are stating that they have one of the most reliable systems for the CoCo with all of 4 months history in the CoCo hard drive market! We have reached our position in the hard drive market by providing our customers with a quality product that they (and we) can be proud to own and use. Because of many requests for a lower price system in kit form, we are now selling a kit of all parts at a significant discount compared to our regular prices. We recommend this kit (or any kits offered by any other supplier) only to those who have experience in electronic assembly and OS-9.



10 Meg.	20 Meg.	40 Meg	. 80 Meg.
			(2 X 40 Meg.)
<b>System Prices</b>	: (Includes Hard	l Drive, Conti	oller, LR Tech Interfac
Software.	Fully assembled	and tested.)	
\$469.	\$599.	\$725.	\$1,069.
Kit Prices: (L	R Tech System a	s above but n	ot assembled or tester
\$419.	\$549.	\$659.	\$ 999.
Kit Prices: (/	As above but usir	ig Burke & Bi	irke bus adapter)
(na)	\$489.	\$609.	(lower prices)
30 Meg Kit:	\$539.	(Lowest p	rices anywhere)

# **OWL Hard Drive BASIC 3**

There have been several ads in this magazine about BASIC for Color Computer hard drive systems. These ads sometimes only tell a part of the story. Our BASIC system price includes assembly, testing, and 3-day burn-in period. We do not require a Multi-pak to operate.

Our hard drive systems are fast, reliable, and reasonable in price. This has been proven by hundreds of users over the past 3 years. We do not have to turn off error checking for speed. We achieve high speed BASIC from a unique indexing method.

The table below will summarize some of the key points about our BASIC hard drive system and two other systems. We believe that we have the best BASIC interface for CoCo hard drives available.

BASIC H Feature	ard Dr OWL	ive Sys B&B	stems*
Drive Portion Available	Entire	Entire(?)	Entire
User Sets BASIC/OS-9 Partitions	YES	Yes	No
Add to Exist- ing OS-9 Drive Without Reformat	YES	Yes(?)	No
Drives 0-3 Hard/Floppy	YES	No	Yes
Built in Park	YES	No	Yes
Speed*	FAST	Fast	Fast
*			

\*All feature details are believed to be true at time of writing and are subject to change. We believe that our BASIC hard drives are the fastest due to our indexing method, but all three systems are fast. On ours all BASIC commands work including DSKINI, DSKI\$, and DSKO\$.

Prices: With/Without Hard Drive \$35./\$79.





# **Floppy Drive Systems**

The Highest Quality for Service Now and for Years to Come

Use our WHISPER DRIVE for the finest, quietist drive

# Drive 0 Systems (Half Height, Double Sided, Direct Drives) \$219.

Drive 0 systems complete with drive, controller, legal DOS, cable, case, power supply, and manual

Drive 1 Systems (Half Height, Double Sided, Direct Drives) \$129.

# New 3.5", 720K Drives for OS-9 with case & Power Supply \$179.

Drive 1 Systems have drive, case, power supply. (You may require optional cable and/or DOS chip to use)

Special for 0/1 Combos (Drives 0,1,2,3) \$315.



Why only double the capacity of your system when you can triple in the same case? Kit includes: double-sided to fit your case, chip to run both sides of new drive, hardware, and detailed instructions. Easy! Takes only 5 minutes!

All drives are new and fully assembled. We ship only FULLY TESTED and CERTIFIED at these low prices. We use Fuji, YE Data, and other fine brands. No drives are used or surplus unless otherwise stated to you when you order. We appear to be the one of the few advertisers in Rainbow who can truly make this claim. We have 5 years experience in the CoCo disk drive market! We are able to provide support when you have a problem.

**Drives 1 Year Warranty** 

# **OWL** Phones

Order Numbers (only) 1-800-245-6228 1-215-682-6855

> Technical Help 1-215-837-1917

# **OWL WARE Software Bundle**

# Disk Tutorial/Utilities/Games DISK TUTOR Ver 1.1

Learn how to use your disk drive from this multi-lesson, machine language program. This tutor takes you through your lessons and corrects your mistakes for a quick, painless disk drive introduction. (This professionally written tutor is easily worth the bundle's total price.)

# **OWL DOS**

An operating system that gives faster disk access and allows the use of double-sided drives. Corrects a floating point number error on early CoCo systems.

# COPY-IT

Quickly copies selected programs between disks. A wild card option selects groups of programs to copy.

# VERIFY

Verifies reading of each sector. Bad sectors are listed on the screen.

# **2 GAMES**

We will select 2 games from our stock. These sold for more than \$20 each.

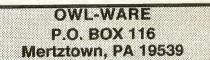
If sold separately this is more than \$125 worth of software!!

Do not mistake this software with cheap, non-professional "Public Domain" software which is being offered by others. All of this software is copyrighted and professional in quality. The tutor is unique with us and has helped thousands of new users learn their disk drive.

# only \$27.95 (or even better) only \$6.95 with any Disk Drive Purchase!!

Our prices include a discount for cash but do not include shipping.

OWL-WARE has a liberal warranty policy. During the warranty period, all defective items will be repaired or replaced at our option at no cost to the buyer except for shipping costs. Call our tech number for return. Return of non-defective or unauthorized returns are subject to a service charge.



,134,124,75,134,198,3,61,16,142, 77,29,49,171,4773 92Ø DATA 239,164,53,4,134,1,196, 24Ø,38,2,134,255,167,34,52,16,13 4,2,183,75,135,134,5,142,79,21Ø, 126,67,53,129,5,38,31,51,2Ø1,255 ,Ø,252,75,194,38,5,255,75,194,32 ,3,255,75,196,5433 93Ø DATA 51,2Ø1,1,Ø,134,6,52,16, 142,78,46,126,66,227,129,6,38,2Ø

V 1101	61 560 246
160	87 620 225
2101	82 660 252
2601	11 730 235
3101	17 78050
360	51 850 237
4101	95 900 169
4501	80 END 237
5102	32

Listing 2: PROS2

1Ø PCLEAR1:CLEAR5Ø,&H61FF

20 PRINT"WORKING ... "

3Ø A=&H629A:FORI=1ØØTO184:C=Ø:FO RJ=1T05Ø:READM:POKEA,M:C=C+M:A=A +1:NEXT:READM:IFC<>M THENPRINT"C HECKSUM ERROR IN LINE"I:PRINT"WA S"C"SHOULD BE"M:END

4Ø CS=CS+C+M:NEXT:IFCS<>748254TH ENPRINT"OVERALL CHECKSUM BAD.":E ND

5Ø INPUT"SAVE TO (T)APE OR (D)IS K";A\$:A\$=LEFT\$(A\$,1):IFA\$="D"ORA \$="d"THEN8ØELSEIFA\$<>"T"ANDA\$<>" t"THEN5Ø

6Ø INPUT"PRESS ENTER WHEN TAPE I S READY"; B\$

7Ø CSAVEM"PROS2", &H629A, &H7334, Ø :GOTO9Ø

8Ø SAVEM"PROS2",&H629A,&H7334,Ø 9Ø PRINT"OKAY, NOW RUN SCRN1":CL EAR5Ø,&H7FFF:END

1ØØ DATA 52,16,255,75,121,79,142 ,78,2Ø6,126,67,53,129,11,38,27,2 55,75,171,189,68,123,198,1,129,1 28,36,2,198,255,29,253,75,173,13 4,14,52,16,142,79,7Ø,32,112,129, 12,38,37,183,75,189,5147 11Ø DATA 196,24Ø,38,5,255,75,19Ø

,32,3,255,75,192,52,16,134,1,183 ,75,132,79,142,80,194,52,2,31,48 ,189,69,85,53,2,32,80,129,13,38, 38,52,16,182,75,151,124,75,151,1 98,15,61,142,4747

12Ø DATA 75,231,48,139,239,129,1 89,68,123,198,1,129,128,36,2,198 ,255,231,132,134,13,142,77,162,3 2,29,129,14,38,74,255,75,152,189 ,68,123,198,1,129,128,37,2,198,2 ,52,16,134,8,142,77,122,196,24Ø, 16,39,Ø,142,74,142,77,142,126,66 ,227,129,7,38,8,255,75,123,51,7Ø ,126,67,16Ø,4486 94Ø DATA 129,8,38,42,16,142,75,2 11,236,164,39,4,49,34,32,248,239 ,164,31,48,52,16,142,79,19Ø,189, 69,85,53,16,2Ø4,1Ø,1Ø,237,193,23 7,193,237,2ØØ,124,237,2ØØ,126,12 6,67,16Ø,129,9,38,12,5589

55,29,253,75,154,134,14,5864 13Ø DATA 52,16,142,78,86,52,2,31 ,48,189,69,153,53,2,53,16,31,137 ,237,193,237,193,237,193,129,2,3 9,84,129,5,39,8Ø,129,6,39,76,129 ,7,38,3,2Ø4,8,8,237,2ØØ,122,237, 2ØØ,124,237,5Ø11

14Ø DATA 2ØØ,126,32,58,129,15,38 ,54,196,24Ø,38,53,134,1,183,75,1 19,189,71,2Ø3,142,2,57,79,167,13 2,48,136,32,14Ø,3,25,38,246,182, 75,128,139,64,38,12,134,64,122,7 5,126,38,5,198,3,48Ø4

15Ø DATA 247,75,126,183,75,128,1 42,84,Ø,191,75,115,126,65,126,19 1,75,117,134,6,183,75,142,134,4, 183,75,141,252,75,143,39,12,19Ø, 75,145,189,69,197,2Ø4,4,4,189,7Ø ,166,252,75,147,39,12,5766

16Ø DATA 19Ø,75,149,189,69,197,2 Ø4,3,3,189,7Ø,144,57,182,75,139, 38,23,52,16,134,5,183,77,75,183, 77,77,189,73,221,134,1Ø,183,77,7 7,189,73,221,53,16,134,1Ø,183,75 ,198,57,182,77,47,5354

17Ø DATA 39,36,74,183,77,47,129, 2,38,9,252,77,48,131,Ø,1,253,77, 48,134,3,176,77,47,198,2Ø,61,142, 82,195,48,139,252,77,48,189,69, 85,57,189,65,47,173,159,16Ø,1Ø,2 52,1,9Ø,129,4895

18Ø DATA 8,37,242,129,56,36,238, 193,8,37,234,193,56,36,23Ø,57,18 2,75,189,39,22,16,142,76,125,238 ,164,39,5,48,36,189,68,2Ø4,49,16 8,16,16,14Ø,77,29,38,238,57,131, 28,Ø,89,73,57,4853

19Ø DATA 84,84,84,84,57,237,129, 237,129,237,132,129,5,39,9,48,13 6,124,237,129,237,129,237,132,57 ,141,4,177,75,128,57,52,4,198,8, 182,77,73,72,72,72,184,77,73,72, 72,121,77,7Ø,121,54Ø1

2ØØ DATA 77,71,121,77,72,121,77, 73,9Ø,38,23Ø,182,77,7Ø,53,4,57,1 42,16,Ø,32,3,142,6,Ø,48,31,38,25 2,57,52,8Ø,236,193,237,129,236,1 93,237,129,236,196,237,129,51,2Ø Ø,124,236,193,237,5818 21Ø DATA 129,236,193,237,129,236

72 THE RAINBOW December 1988

,196,237,132,53,8Ø,57,52,8Ø,236, 129,237,193,236,129,237,193,236, 129,237,196,51,200,124,236,129,2 37, 193, 236, 129, 237, 193, 236, 132, 2 37,196,53,8Ø,57,131,28,Ø,52,4,19 6,7802 22Ø DATA 128,253,77,66,68,86,68, 86,243,77,66,195,2,Ø,31,2,53,4,8 4,84,196,31,49,165,57,52,16,52,4 ,31,48,247,77,68,116,77,68,141,2 11,53,4,247,77,66,246,77,68,32,3 8,52,4339 23Ø DATA 32,198,5,166,128,168,16 4,167,164,49,168,32,9Ø,38,244,53 ,32,122,77,66,38,3,53,16,57,124, 77,68,246,77,68,196,1,38,2,49,33 ,142,77,112,196,1,39,211,142,77, 117,32,206,52,4713 24Ø DATA 38,189,68,236,230,97,19 6,3,88,134,10,52,6,52,4,236,129, 253,77,63,127,77,65,53,4,93,39,1 2,116,77,63,118,77,64,118,77,65, 90,38,244,252,77,63,168,164,232, 33,237,161,182,5347 25Ø DATA 77,65,168,164,167,164,4 9,168,30,53,6,74,38,203,53,38,57 ,52,38,189,68,236,23Ø,97,196,3,3 9,6,48,136,30,90,38,250,134,10,1 83,77,66,198,3,166,128,168,164,1 67,160,90,38,247,5319

\* \* \* NEW \* \*

BASH by Steve Bjork Based on a popular arcade game which we can't mention (But sounds like "Art Gannoyed"). BASH challenges you to clear the screen by "BASHING" your ball through multiple brick layers. Of course you'll have help getting through this 20 level game by activating options like, Slow Ball, Expanded Paddle, Multi-Ball and morel

Reg \$29.95 Introductory Special \$24.95 Color Computer 3 only

\* \* NEW \* \*

WARP FIGHTER 3-D by Steve Bjork

Blast into Hyper-Drive with this fun-filled starship shoot-em-up! You'll have a captain's eye view out of your 3-D cockpit as you try to rid the galaxy of the evil enemy forces. Game includes 3-D glasses and works on any Color T. V., Composite or RGB monitor.

Reg \$29.95 Introductory Special \$24.95 EXTRA GLASSES \$2.95 Color Computer 3 only

 $\star$   $\star$   $\star$  NEW  $\star$   $\star$ 

#### MINE RESCUE by Steve Bjork

A terrible mine disaster has just occurred and it will be up to you and your talents to enter the mine, jump the pits, avoid the spikes, fight off the bats and other creepy crawlers and get air to the needy victims. Mine rescue features over 2 megabytes of arcade-style graphics, real time music and multiple mine levels. Hours of funl

Reg \$29.95 Introductory Special \$24.95

#### Color Computer 3 only ★ ★ ★ NEW ★ ★ ★

#### SAMPLE DISK

Tired of getting burned on games you haven't seen? Try our sample disk. We'll ship the above three games on a demo disk for you to see for yourself how good they are. If you decide to purchase the full versions, we will deduct the sample disk price from your order (3-D Glasses Not Included).

Demo Disk \$4.95

#### SUPER SPECIAL GET ALL THREE GAMES FOR \$60.00!

ATTENTION PROGRAMMERS – Game Point Software is looking for talented writers. Top royalties guaranteed.

Send Check or Money Order to: Add \$3.00 S/H GAME POINT SOFTWARE P.O. BOX 6906, BURBANK, CA 91510-6907 (818) 566-3571 26Ø DATA 49,168,29,122,77,66,38, 237,53,38,57,253,75,111,48,137,Ø ,128,191,75,113,252,75,111,189,6 8,236,48,169,255,96,252,75,113,1 89,68,236,198,6,182,75,112,132,2 ,39,6,198,96,49,33,5625

27Ø DATA 48,1,49,169,Ø,128,16,19 1,77,66,247,77,68,232,132,231,13 2,246,77,68,48,136,32,188,77,66, 35,241,57,122,75,141,39,18,252,7 5,147,39,3,189,7Ø,244,252,75,143 ,39,85,189,7Ø,244,5646

28Ø DATA 32,8Ø,134,4,183,75,141, 252,75,147,39,5,2Ø4,Ø,Ø,141,97,2 52,75,143,39,5,2Ø4,Ø,Ø,141,1Ø9,1 22,75,142,38,5,134,6,183,75,142, 252,75,143,39,35,182,75,14Ø,129, 4,38,23,16,465Ø

29Ø DATA 142,255,128,189,7Ø,216, 19Ø,75,121,48,136,122,188,75,143 ,36,5,134,255,183,75,139,2Ø4,4,4 ,141,59,252,75,147,38,1,57,182,7 5,14Ø,129,3,38,21,16,142,Ø,128,1 41,9Ø,19Ø,75,121,48,5446 3ØØ DATA 5,188,75,149,37,5,134,2 55,183,75,139,2Ø4,3,3,253,77,68, 134,6,176,75,142,198,128,61,243,


75,147,19Ø,75,149,191,75,113,32, 19,253,77,68,182,75,142,74,198,1 28,61,243,75,143,19Ø,5991




VIP Disk-Zap owners: upgrade to VIP Disk-Zap 1.1 for \$5 + \$3 S/H. Send only ORIGINAL disk and \$8 Total.

31Ø DATA 75,145,191,75,113,52,6, 41Ø DATA 17Ø,137,1,5,39,21,134,8 142,80,214,189,69,153,53,16,252, ,167,35,106,35,206,255,128,129,5 77,68,237,132,237,2,237,4,31,16, ,36,3,206,0,128,230,34,29,51,203 195,3,Ø,16,179,75,113,35,226,57, ,255,77,66,236,164,243,77,66,16, 16,191,77,68,141,12,252,75,121,2 131,47,Ø,37,6,111,164,111,33,32, 43,77,68,253,75,5434 23,237,164,142,4939 32Ø DATA 121,141,1,57,252,75,121 420 DATA 80,74,189,69,153,238,16 ,142,78,206,189,69,153,57,142,1, 4,48,36,189,68,172,174,164,2Ø4,1 244,48,31,38,252,57,134,16,32,2, 2,12,189,68,97,49,168,16,16,14Ø, 134, 5, 52, 52, 142, 77, 51, 95, 169, 132 77,29,38,150,182,75,127,129,5,36 ,25,167,128,52,1,14Ø,77,57,39,5, ,36,122,75,132,38,31,134,8,183,7 79,53,1,32,4424 5,132,141,25,38,22,4829 43Ø DATA 19Ø,75,192,39,8,134,2,1 33Ø DATA 239,53,1,16,142,2,33,14 2,77,56,166,132,38,9,48,31,14Ø,7 41,35,141,12,38,9,190,75,190,39, 7,50,38,245,32,38,230,132,189,68 4,134,254,141,22,57,16,142,76,12 5,236,164,39,11,49,168,16,16,14Ø ,92,93,39,2,141,7Ø,23Ø,132,196,1 ,77,29,38,243,77,57,79,57,48,137 5,141,64,140,77,51,39,17,48,31,2 30,132,189,68,4661 ,255,Ø,23Ø,132,4779 340 DATA 92,141,50,230,132,196,1 44Ø DATA 234,5,38,31,175,164,167 ,34,134,6,167,35,238,164,48,36,1 5,141,44,32,234,95,141,39,182,77 ,52,132,24Ø,177,77,5Ø,38,26,182, 89,68,172,236,164,142,8Ø,74,189, 77,50,139,16,25,183,77,50,182,75 69,153,204,12,12,174,164,189,68, ,12Ø,129,153,39,1Ø,139,1,25,183, 97,57,182,75,134,39,250,122,75,1 75,120,141,32,141,30,5027 35,38,245,198,2,247,75,6006 35Ø DATA 53,52,57,52,48,142,82,1 45Ø DATA 135,16,142,77,29,52,2,2 25,134,7,61,48,139,198,7,166,128 36, 164, 142, 79, 210, 189, 69, 153, 174 ,167,164,49,168,32,9Ø,38,246,53, ,164,204,0,0,189,68,97,174,164,2 48,49,33,57,204,28,121,142,78,20 3Ø, 34, 29, 48, 139, 166, 132, 17Ø, 5, 39 6,189,69,153,246,75,12Ø,16,142,2 ,5,80,231,34,32,42,238,164,175,1 ,6Ø,189,68,92,93,4986 64, 182, 75, 139, 38, 33, 5553 36Ø DATA 39,4,141,2Ø5,32,11,111, 46Ø DATA 255,77,66,252,75,121,19 5,1,5,179,77,66,16,131,Ø,11,36,1 164,49,168,32,16,140,3,28,38,245 5,189,7Ø,234,23Ø,34,29,243,75,12 ,16,142,2,61,246,75,12Ø,196,15,1 41,181,57,16,142,2,54,134,96,167 1,253,75,121,189,70,234,236,164, 142,79,210,189,69,153,204,5,5,17 ,164,49,168,32,16,14Ø,2,245,38,2 45,134,126,167,164,498Ø 4,164,189,68,97,49,5942 47Ø DATA 35,53,2,74,16,38,255,15 37Ø DATA 246,75,119,16,142,2,56, 3,57,182,255,1,132,247,183,255,1 189,68,92,39,6,141,145,16,142,2, 57,246,75,119,196,15,141,134,57, ,182,255,3,132,247,183,255,3,182 183,255,199,183,255,2ØØ,183,255, ,255,35,138,8,183,255,35,52,112, 202,183,255,204,183,255,192,183, 16, 190, 77, 74, 206, 77, 78, 166, 192, 3 255, 195, 183, 255, 197, 134, 255, 183, 9,13,132,252,183,255,64Ø4 7563 48Ø DATA 32,19Ø,77,76,189,68,167 38Ø DATA 255,34,57,183,255,198,1 ,32,239,49,63,38,232,53,112,57,8 83,255,201,183,255,203,183,255,2 Ø,82,79,83,8Ø,69,67,84,79,82,Ø,6 Ø5,183,255,192,183,255,194,183,2 6,89,32,76,69,69,32,67,72,65,8Ø, 55, 196, 134, 7, 183, 255, 34, 57, 52, 48 69,76,Ø,4Ø,67,41,32,67,79,8Ø,89, ,16,142,75,231,182,75,151,52,2,2 82,3898 36, 164, 142, 81, 78, 189, 69, 153, 49, 7 49Ø DATA 73,71,72,84,32,49,57,56 658 ,56,Ø,84,89,8Ø,69,32,79,7Ø,32,71 39Ø DATA 47,1Ø6,228,38,242,53,2, ,65,77,69,Ø,82,69,71,85,76,65,82 252,75,152,39,6,142,81,198,189,6 ,32,32,32,32,32,32,32,32,32,32,32,32,3 9,153,53,48,57,182,75,189,39,25Ø 2,32,32,8Ø,82,65,67,84,73,67,283 122,75,131,39,31,16,142,76,125, 1 174,164,39,6,204,12,12,189,68,97 500 DATA 69,0,80,82,69,83,83,32, ,49,168,16,16,14Ø,5Ø76 7Ø,73,82,69,32,66,85,84,84,79,78 400 DATA 77,29,38,237,142,7,208, ,32,84,79,32,67,72,79,79,83,69,Ø 48,31,38,252,57,182,75,126,76,18 ,72,73,45,83,67,79,82,69,58,Ø,76 3,75,131,16,142,76,125,236,164,3 ,65,83,84,32,83,67,79,82,69,3324 9,93,142,8Ø,74,189,69,153,166,35 51Ø DATA 58, Ø, 8Ø, 82, 65, 67, 84, 73, 67,69,32,71,65,77,69,32,83,69,84 ,38,23,2Ø6,Ø,128,174,164,166,137 ,1,Ø,129,12,36,27,5Ø52 ,85,8Ø,Ø,78,85,77,66,69,82,32,79

,7Ø,32,77,69,78,58,Ø,83,84,65,82 ,84,73,78,71,32,76,69,86,69,3296 52Ø DATA 76,58,32,48,49,Ø,67,82, 69,65,84,85,82,69,32,83,8Ø,69,69 ,68,Ø,83,76,79,87,32,32,32,32,32,77 ,69,68,73,85,77,32,32,32,32,32,77 Ø,65,83,84,Ø,67,82,69,65,84,2998 53Ø DATA 85,82,69,32,73,78,84,69 ,76,76,73,71,69,78,67,69,Ø,68,85 ,77,66,32,32,32,32,65,86,69,82,6 5,71,69,32,32,32,32,83,77,65,82, 84,Ø,8Ø,82,69,83,83,32,7Ø,73,317



58Ø DATA Ø,Ø,Ø,Ø,Ø,Ø,Ø,Ø,255,255 ,255,255,255,255,255,255,255,255 ,255,255,255,255,255,255,255,255,255 ,255,255,255,255,255,255,255,255,255 ,255,255,255,255,255,255,255,255,255 ,255,255,255,255,255,255,255,255 ,10710 59Ø DATA 255,255,255,255,255,255 ,255,255,255,255,255,255,255,255,255 ,255,255,255,255,255,255,255,255,255 ,255,255,255,255,255,255,255,255 ,255,255,255,255,255,255,255,255 ,255,255,255,255,12750 600 DATA 255,255,255,255,255,255 ,255,255,255,255,255,255,255,255 ,255,255,255,255,255,255,255,255,255 ,255,255,255,255,255,255,255,255 ,255,255,255,255,255,255,255,255 ,255,255,255,255,255,255,255,255,255 ,255,255,255,255,1275ø 61Ø DATA 255,255,255,255,255,255 ,255,255,255,255,255,255,255,255,255 ,255,255,255,255,255,255,255,255,255 ,255,255,255,255,255,255,255,255 ,255,255,255,255,255,255,255,255,255 ,255,255,255,255,255,255,255,255,255 ,255,255,255,255,12750 62Ø DATA 255,255,255,255,255,255 ,255,255,255,255,255,255,255,191,255



VIP Speller owners: upgrade to VIP Speller 1.1 for \$5 + \$3 S/H. Send only ORIGINAL disk and \$8 Total.

1-3

,255,255,255,255,255,255,255,255 ,7,11Ø,Ø,15,255,Ø,15,3444 ,255,255,255,255,191,255,255,255 74Ø DATA 159,Ø,11,253,Ø,11,253,Ø ,255,255,255,255,255,255,255,255 ,3,156,Ø,15,159,Ø,Ø,Ø,Ø,Ø,Ø,Ø,Ø,Ø ,255,255,255,255,255,255,255,255 ,255,Ø,1,219,128,3,255,192,3,231 ,255,255,255,255,12622 ,192,2,255,64,2,255,64,0,231,0,3 63Ø DATA 255,255,255,255,255,255 ,231,192,96,96,0,144,144,0,4338 ,255,255,255,255,255,255,0,0,0,0 75Ø DATA 12Ø,224,Ø,1Ø,128,Ø,1Ø6, 224,Ø,2Ø2,176,Ø,138,144,Ø,31,128 ,Ø,Ø,Ø,Ø,Ø,Ø,Ø,Ø,Ø,Ø,Ø,Ø,Ø,Ø,Ø,Ø ,Ø,48,192,Ø,224,112,Ø,24,24,Ø,36 ,Ø,Ø,Ø,Ø,Ø,Ø,Ø,Ø,Ø,Ø,Ø,Ø,Ø,Ø,Ø,Ø ,36,Ø,3Ø,56,Ø,2,16Ø,Ø,26,184,Ø,5 ,Ø,Ø,3Ø6Ø Ø,172,Ø,34,164,Ø,7,224,Ø,12,48,3 64Ø DATA Ø,Ø,Ø,Ø,Ø,Ø,Ø,Ø,Ø,Ø,Ø,Ø,Ø ,ø,ø,ø,ø,ø,ø,ø,ø,ø,ø,ø,ø,ø,ø,ø,ø, 496 ,Ø,Ø,Ø,Ø,241,232,194,151,Ø,5,Ø,Ø 76Ø DATA Ø,56,28,Ø,6,6,Ø,9,9,Ø,7 ,1,51,99,144,183,215,238,251,255 ,142,Ø,Ø,168,Ø,6,174,Ø,12,171,Ø, 8,169,Ø,1,248,Ø,3,12,Ø,14,7,Ø,1, ,248,2508 65Ø DATA 232,2Ø6,172,131,85,36,2 129,128,2,66,64,1,227,128,Ø,42,Ø 55,204,156,111,72,40,17,4,1,7,13 ,1,171,128,3,2347 77Ø DATA 42,192,2,42,64,Ø,126,Ø, ,49,83,124,17Ø,219,Ø,Ø,24Ø,128,3 Ø,195,Ø,3,129,192,Ø,Ø,Ø,Ø,Ø,Ø,Ø,Ø, 2,128,240,15,2,8,2,15,64,16,64,1 Ø,42,Ø,8,Ø,85,Ø,85,Ø,85,Ø,85,Ø,85,Ø,8 6,85,8Ø,64,16,64,16,64,16,64,16, 85,80,4007 5,80,0,85,80,0,21,64,0,5,0,0,0,0 660 DATA 64,16,64,16,255,240,85, ,ø,ø,1797 80,85,80,64,16,192,16,64,16,64,1 78ø DATA Ø,Ø,Ø,Ø,Ø,Ø,Ø,Ø,Ø,Ø,Ø,Ø ,Ø,Ø,21,84,Ø,21,84,Ø,5,8Ø,Ø,1,64 6,85,8Ø,64,16,64,16,Ø,Ø,Ø,1Ø,Ø,Ø ,42,128,Ø,17Ø,16Ø,Ø,138,32,Ø,17Ø ,Ø,Ø,Ø,Ø,Ø,Ø,Ø,Ø,Ø,Ø,Ø,Ø,Ø,Ø,Ø,Ø ,Ø,Ø,Ø,5,85,Ø,5,85,Ø,54Ø ,16Ø,Ø,16Ø,16Ø,Ø,42,128,Ø,32,128 ,3418 79Ø DATA 1,84,Ø,Ø,8Ø,Ø,Ø,Ø,Ø,Ø,Ø,Ø 67Ø DATA Ø,16Ø,16Ø,Ø,Ø,Ø,Ø,Ø,2,128 ,ø,ø,ø,ø,ø,ø,ø,ø,ø,ø,ø,ø,ø,ø,1,85, ,Ø,1Ø,16Ø,Ø,42,168,Ø,34,136,Ø,42 64,1,85,64,Ø,85,Ø,Ø,2Ø,Ø,Ø,Ø,Ø,Ø ,168,Ø,4Ø,4Ø,Ø,1Ø,16Ø,Ø,8,32,Ø,4 ,Ø,Ø,Ø,Ø,Ø,Ø,Ø,Ø,Ø,Ø,57Ø 800 DATA 0,0,0,0,5,0,0,21,64,0,6 Ø,4Ø,Ø,Ø,Ø,Ø,Ø,16Ø,Ø,2,168,Ø,1Ø, 9,16,Ø,85,8Ø,Ø,8Ø,8Ø,Ø,21,64,Ø,5 17Ø,Ø,8,162,Ø,1Ø,227Ø 68Ø DATA 17Ø,Ø,1Ø,1Ø,Ø,2,168,Ø,2 ,Ø,Ø,21,64,Ø,16,64,Ø,8Ø,8Ø,Ø,1,6 4, Ø, 5, 8Ø, Ø, 17, 68, Ø, 21, 84, Ø, 2Ø, 2Ø ,8,Ø,1Ø,1Ø,Ø,Ø,Ø,Ø,Ø,Ø,4Ø,Ø,Ø,17Ø, Ø,2,17Ø,128,2,4Ø,128,2,17Ø,128,2 ,Ø,5,13ØØ ,13Ø,128,Ø,17Ø,Ø,Ø,13Ø,Ø,2,13Ø,1 81Ø DATA 8Ø,Ø,1,64,Ø,5,8Ø,Ø,4,16 ,Ø,2Ø,2Ø,Ø,Ø,8Ø,Ø,1,84,Ø,4,81,Ø, 28,23,Ø,93,128,119,96,2649 69Ø DATA 221,192,119,8Ø,93,128,2 5,85,Ø,5,5,Ø,1,84,Ø,Ø,8Ø,Ø,1,84, 2, Ø, Ø, Ø, Ø, Ø, Ø, 255, 24Ø, 17Ø, 16Ø, Ø,1,4,Ø,5,5,Ø,Ø,2Ø,Ø,Ø,85,Ø,1Ø1Ø 17ø,16ø,17ø,16ø,255,24ø,ø,ø,ø,ø,ø, 82Ø DATA 1,2Ø,64,1,85,64,1,65,64 ,ø,85,ø,ø,2ø,ø,ø,85,ø,ø,65,ø,1,6 Ø,Ø,Ø,Ø,Ø,Ø,255,24Ø,85,8Ø,85,8Ø, 5,64,170,160,170,160,170,160,170 85,80,255,240,0,0,0,0,0,0,0,4320 ,16Ø,42,128,42,128,42,128,1Ø,Ø,1 7ØØ DATA Ø,Ø,Ø,Ø,Ø,Ø,Ø,Ø,241,224,Ø ,241,224,Ø,42,128,Ø,17Ø,16Ø,Ø,13 Ø,Ø,1Ø,Ø,249,24Ø,Ø,23,16,Ø,3138 83Ø DATA 66,64,Ø,23,16,Ø,249,24Ø 8,32,Ø,17Ø,16Ø,Ø,16Ø,16Ø,Ø,42,12 8, Ø, 16Ø, 16Ø, Ø, Ø, Ø, Ø, Ø, 6Ø, 12Ø, Ø, 6Ø, ,Ø,Ø,Ø,Ø,Ø,Ø,Ø,Ø,Ø,Ø,Ø,Ø,Ø,Ø,Ø,Ø ,62,124,Ø,5,196,Ø,16,144,Ø,5,196 120,0,10,160,0,42,168,0,34,3514 71Ø DATA 136,Ø,42,168,Ø,4Ø,4Ø,Ø, ,Ø,62,124,Ø,Ø,Ø,Ø,Ø,Ø,Ø,Ø,Ø,Ø,Ø,Ø, 10,160,0,40,40,0,0,0,0,0,15,30,0,1 Ø,1592 5,30,0,2,168,0,10,170,0,8,162,0, 84Ø DATA Ø,Ø,Ø,Ø,15,159,Ø,1,113, 1ø,17ø,ø,1ø,1ø,ø,2,168,ø,1ø,1ø,ø Ø,4,36,Ø,1,113,Ø,15,159,Ø,Ø,Ø,Ø,Ø, ,Ø,Ø,Ø,3,199,128,2ØØ6 Ø,Ø,Ø,Ø,Ø,Ø,Ø,Ø,Ø,Ø,Ø,Ø,Ø,3,231,19 72Ø DATA 3,199,128,Ø,17Ø,Ø,2,17Ø 2, Ø, 92, 64, 1, 9, Ø, Ø, 92, 64, 3, 231, 19 ,128,2,40,128,2,170,128,2,130,12 2, Ø, 179Ø 8,ø,17ø,ø,2,13ø,128,ø,ø,ø,15,ø,ø 85Ø DATA Ø,Ø,Ø,Ø,Ø,Ø,Ø,Ø,Ø,Ø,Ø,Ø,Ø ,63,192,Ø,118,224,Ø,255,24Ø,Ø,24 ,Ø,Ø,Ø,Ø,Ø,5,Ø,Ø,21,64,Ø,85,8Ø,Ø ,69,16,Ø,85,8Ø,Ø,8Ø,8Ø,Ø,21,64,Ø 9,240,0,191,208,0,191,208,0,57,1 92,4603 ,16,64,Ø,8Ø,8Ø,Ø,Ø,Ø,Ø,Ø,1,64,Ø,1Ø 73Ø DATA Ø,249,24Ø,Ø,Ø,Ø,Ø,Ø,3,192 55 86Ø DATA 5,8Ø,Ø,21,84,Ø,17,68,Ø, ,Ø,15,24Ø,Ø,29,184,Ø,63,252,Ø,62 ,124,Ø,47,244,Ø,47,244,Ø,14,112, 21,84,Ø,2Ø,2Ø,Ø,5,8Ø,Ø,4,16,Ø,2Ø ,20,0,0,0,0,0,80,0,1,84,0,5,85,0 Ø,62,124,Ø,Ø,Ø,Ø,Ø,24Ø,Ø,3,252,Ø

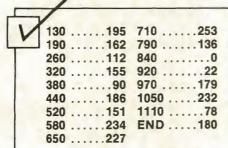
,4,81,Ø,5,85,Ø,5,5,Ø,1,84,Ø,1,4, 1Ø95

87Ø DATA Ø,5,5,Ø,Ø,Ø,Ø,Ø,Ø,2Ø,Ø,Ø, 85,Ø,1,85,64,1,2Ø,64,1,85,64,1,6 5,64,Ø,85,Ø,Ø,65,Ø,1,65,64,Ø,Ø,Ø ,1,16,Ø,1,16,Ø,21,64,Ø,85,8Ø,Ø,6 9,1263

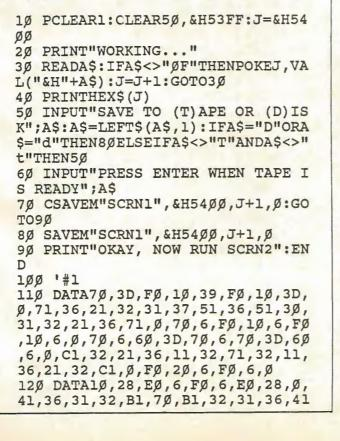
88Ø DATA 16,Ø,85,8Ø,Ø,8Ø,8Ø,8Ø,Ø,21 ,64,Ø,8Ø,8Ø,Ø,Ø,Ø,Ø,Ø,Ø,68,Ø,Ø,68, Ø,5,8Ø,Ø,21,84,Ø,17,68,Ø,21,84,Ø ,2Ø,2Ø,Ø,5,8Ø,Ø,2Ø,2Ø,Ø,Ø,Ø,Ø,Ø, 17,Ø,1284

89Ø DATA Ø,17,Ø,1,84,Ø,5,85,Ø,4, 81,Ø,5,85,Ø,5,5,Ø,1,84,Ø,5,5,Ø,Ø ,Ø,Ø,Ø,4,64,Ø,4,64,Ø,85,Ø,1,85,6 4,1,2Ø,64,1,85,64,1,65,64,Ø,85,1 293

9ØØ DATA Ø,1,65,64,12Ø,48,195,63 ,3,198,1Ø3,231,192,2Ø4,12Ø,231,4 8,6,1Ø2,1Ø2,6,96,192,2Ø4,255,48, 6,1Ø2,1Ø2,6,96,22Ø,2Ø4,219,62,6, 1Ø2,1Ø3,199,192,2Ø4,252,195,48,6 ,1Ø2,1Ø2,6,192,2Ø4,5827



Listing 3: SCRN1



91ø DATA 2ø4,195,48,6,99,198,6,9 6,120,204,195,63,3,193,135,230,9 6,48,72,72,72,72,72,48,32,96,32, 32, 32, 32, 112, 112, 136, 8, 48, 64, 128 ,248,112,136,8,48,8,136,112,16,4 8,8Ø,144,248,4755 920 DATA 16,16,248,128,240,8,8,1 36,112,112,128,128,24Ø,136,136,1 12,248,8,16,32,64,128,128,112,13 6,136,112,136,136,112,112,136,13 6,12Ø,8,8,112,Ø,Ø,Ø,Ø,16,Ø,46,Ø, 85, Ø, 112, Ø, 1Ø7, 44Ø6 93Ø DATA Ø,2Ø5,Ø,182,Ø,39,Ø,Ø,Ø, 6,48,203,192,52,128,208,48,127,1 92,18,0,11,176,48,0,28,128,192,1 92,1Ø,48,15,24Ø,6Ø,Ø,195,24Ø,97, Ø,221,176,33,176,56,Ø,Ø,Ø,192,19 2,12,4386 94Ø DATA Ø,192,48,3,Ø,12,Ø,Ø,192 ,192,48,12,Ø,48,192,Ø,Ø,Ø,Ø,Ø,Ø,Ø, Ø,Ø,Ø,Ø,Ø,Ø,Ø,Ø,Ø,Ø,Ø,Ø,Ø,Ø,Ø,Ø,Ø,Ø, Ø,Ø,Ø,Ø,Ø,Ø,Ø,Ø,Ø,Ø,Ø,Ø,Ø,939

,Ø,4Ø,6,FØ,FØ,BØ,6,Ø,4Ø,6,FØ,3D, FØ,8Ø,6,Ø,B1,5Ø,41,36,31,32,31,3 6,41,5Ø,B1,Ø 13Ø DATAFØ,5Ø,6,9Ø,6,Ø,BØ,3D,6Ø, 6,9Ø,6,6Ø,3D,Ø,51,36,51,32,91,5Ø



2,21,36,21,32,21,30,11,32,21,36, ,91,32,51,36,51,Ø,5Ø,6,FØ,FØ,9Ø, 21, 32, 11, 30, 21, 32, 21, 36, 21, 32, 21 6,Ø,1Ø,28,2Ø,6,9Ø,3D,FØ,3D,9Ø,6, ,Ø,7Ø,6,FØ,1Ø,6,FØ,1Ø,6,Ø,7Ø,6,3 2Ø,28,Ø,F1,32,81,32,81,32,F1,FF D,7Ø,28,4Ø,6,4Ø,28,7Ø,3D,6,Ø,21, 140 '#2 32,71,36,21,32,21,40,6,40,21,32, 15Ø DATA5Ø, 3D, AØ, 28, 3D, FØ, 5Ø, 39, 21,36,71,32,21,0 50,28,0,21,36,31,32,41,37,41,36, 28Ø DATACØ, 6, BØ, 6, BØ, 6, Ø, 28, AØ, 6 31, 32, 41, 30, 21, 36, 31, 32, 41, 0, 20, ,3D,8Ø,6,BØ,6,AØ,28,Ø,51,32,B1,3 6, FØ, 2Ø, 6, FØ, 6, Ø, 2Ø, 6, FØ, 2Ø, 6, FØ 2,41,35,41,32,B1,32,51,Ø,Ø,2Ø,28 ,6,Ø,61,32,11,36,21,7Ø,6,3D,AØ,4 ,AØ,3D,FØ,6Ø,3D,AØ,28,Ø,2Ø,51,32 1,36,31,32,21,Ø ,51,36,31,DØ,31,36,51,32,51,Ø 16Ø DATAAØ,6,5Ø,11,32,11,36,31,3 29Ø DATAFØ,6,FØ,4Ø,6,Ø,3Ø,3E,9Ø, 2,31,7Ø,6,Ø,3D,7Ø,6,AØ,6,CØ,28,2 6, FØ, 4Ø, 6, 9Ø, 39, Ø, 31, 36, 31, 37, 61 Ø,6,3D,Ø,11,36,21,32,61,8Ø,6,CØ, ,36,11,32,11,35,11,32,11,36,61,3 71,32,36,21,Ø,1Ø,6,FØ,4Ø,6,FØ,7Ø Ø,31,36,31,Ø,3Ø,6,CØ,6,DØ,6,CØ,6 ,6,0,10,6,90,28,30,21,36,61,32,3 ,Ø,3Ø,6,9Ø,3D,6,DØ,6,3D,9Ø,6,Ø,A 1, DØ, 6, 3D, Ø, 41, 32, 36, 51, 5Ø, 6, FØ, 1,32,B1,7Ø,B1,32,A1,FF 31,32,51,36,11,Ø 300 46 17Ø DATA7Ø,6,8Ø,28,6,3D,FØ,8Ø,6, 31Ø DATAFØ, 7Ø, 3D, 5Ø, 3D, Ø, 3C, AØ, 3 Ø,4Ø,3D,6,8Ø,61,36,21,32,31,EØ,6 1,32,31,36,11,37,11,36,31,32,31, ,Ø,21,36,61,32,11,9Ø,6,BØ,31,96, AØ, C, Ø, 41, FØ, 3Ø, 6, 5Ø, 6, FØ, 3Ø, 41, 91,Ø,2Ø,6,FØ,4Ø,6,EØ,6,Ø,2Ø,6,3D Ø, AØ, 28, AØ, 6, 5Ø, 6, AØ, 28, Ø, 36, 32, ,5Ø,28,6Ø,3E,6,EØ,6,3D,Ø,81,32,4 61, AØ, 6, 1Ø, 39, 1Ø, 6, AØ, 61, 32, 36, Ø 1,30,21,32,71,32,21,30,91,32,31, 32Ø DATA6, FØ, 3Ø, 51, 36, 51, FØ, 3Ø, 6 FF ,Ø,6,3D,FØ,5Ø,6,FØ,5Ø,3D,6,Ø,21, 18Ø '#3 36,11,32,21,FØ,6,FØ,21,32,11,36, 19Ø DATA2Ø,28,AØ,3D,FØ,EØ,3D,2Ø, 21, Ø, 2Ø, 6, FØ, 6Ø, 6, FØ, 6Ø, 6, Ø, 2Ø, 6 28, Ø, 51, 32, 51, 36, 51, 8Ø, 41, 32, 41, ,EØ,28,5Ø,6,5Ø,28,EØ,6,Ø,11,36,2 36,51,32,51,Ø,BØ,2Ø,6,FØ,9Ø,6,Ø, 1,32,21,30,71,50,6,50,71,30,21,3 AØ, 3D, 6, FØ, 3D, 6Ø, 6, Ø, 21, 36, 31, 32 2,21,36,11,0 ,91,32,31,37,31,32,B1,32,71,Ø 200 DATA20,6,B0,33,F0,20,3,0,20, 33Ø DATA1Ø,6,FØ,7Ø,6,FØ,7Ø,6,Ø,1 Ø,6,3D,AØ,28,7Ø,6,7Ø,28,AØ,3D,6, 6, FØ, FØ, FØ, 3D, Ø, 61, 32, 31, BØ, 31, 3 2,31,BØ,21,32,21,36,31,Ø,FØ,FØ,F Ø,21,36,31,32,31,32,21,7Ø,6,7Ø,2 Ø,5Ø,6,Ø,28,FØ,9Ø,39,FØ,6Ø,6,1Ø, 1,32,31,32,31,36,21,Ø,2Ø,6,FØ,6Ø 28,Ø,21,36,11,32,31,BØ,91,BØ,21, 6, FØ, 6Ø, 6, Ø, 2Ø, 6, 3D, FØ, 3Ø, 6, FØ, 3Ø, 3D, 6, Ø, B1, 32, 51, 6Ø, 51, 6Ø, 51, 3 32,31,36,21,Ø 21Ø DATA2Ø,6,FØ,FØ,FØ,1Ø,6,Ø,2Ø, 2, B1, FF 34Ø '#7 6,3D,FØ,FØ,AØ,3D,6,Ø,11,36,31,32 35Ø DATA28, FØ, 3D, FØ, 3D, FØ, 28, Ø, 3 ,21,BØ,36,32,31,BØ,31,32,31,36,1 1,36,51,32,61,36,31,37,31,36,61, 1,Ø,1Ø,6,FØ,4Ø,6,FØ,BØ,6,Ø,1Ø,6, FØ,4Ø,6,4Ø,28,FØ,2Ø,3D,6,Ø,51,32 32,51,36,31,Ø,3Ø,6,EØ,6,9Ø,6,EØ, ,21,DØ,91,BØ,51,32,51,Ø,BØ,5Ø,33 6,Ø,3Ø,6,EØ,6,3D,3Ø,3B,6,EØ,6,Ø, A1,36,21,32,81,32,81,32,21,36,A1 ,FØ,2Ø,3,FF 220 44 ,Ø 36Ø DATAAØ, 6, FØ, EØ, 6, Ø, AØ, 6, DØ, 3 23Ø DATA28, FØ, 9Ø, 39, FØ, 9Ø, 28, Ø, 4 1,36,21,32,21,34,80,51,80,4,21,3 D, DØ, 6, Ø, 41, 32, B1, 32, 51, 36, 51, 32 ,B1,32,41,Ø,FØ,BØ,6,Ø,28,6Ø,3D,F 2,21,36,41,Ø,4Ø,6,FØ,FØ,BØ,6,Ø,4 Ø,6,7Ø,3D,FØ,6Ø,3D,7Ø,6,Ø,91,32, Ø,6,2Ø,39,AØ,3D,6Ø,28,Ø,51,36,11 21,36,31,34,CØ,31,36,21,32,91,Ø ,32,11,36,21,3Ø,D1,3Ø,21,36,11,3 2,11,36,51,Ø,5Ø,6,5Ø,6,FØ,8Ø,6,5 24Ø DATAEØ,6,FØ,6Ø,6,Ø,2Ø,28,AØ, 6, FØ, 6Ø, 6, AØ, 28, Ø, 61, 32, B1, 37, 31 Ø,6,Ø ,36,31,3Ø,B1,32,61,Ø,FØ,BØ,6,Ø,F 37Ø DATA5Ø,6,5Ø,6,3D,FØ,2Ø,3D,6, Ø, BØ, 6, 3D, Ø, 31, 36, 61, 5Ø, 31, 32, 91 50,6,0,41,36,31,32,71,36,31,30,3 ,32,31,50,61,36,31,0 1,36,71,32,31,36,41,Ø,4Ø,6,DØ,6, 25ø DATA3Ø,6,FØ,FØ,DØ,6,Ø,28,1Ø, 9Ø,6,DØ,6,Ø,28,2Ø,6,3D,AØ,6,9Ø,6 6,6Ø,3D,FØ,AØ,3D,6Ø,6,1Ø,28,Ø,51 ,AØ,3D,6,2Ø,28,Ø,C1,32,A1,5Ø,A1, ,36,31,32,31,34,FØ,4,31,32,31,36 32,C1,FF ,51,Ø,5Ø,6,FØ,FØ,9Ø,6,Ø,5Ø,6,7Ø, 38Ø '#8 39Ø DATA1Ø,28,8Ø,3D,FØ,CØ,3D,8Ø, 3D, FØ, 4Ø, 3D, 7Ø, 6, Ø, C1, 32, 41, EØ, 4 ,41,32,C1,FF 28,Ø,41,32,41,36,3Ø,36,32,36,37, 26Ø '#5 36,32,36,3Ø,36,41,32,41,Ø,BØ,6,3 27ø DATA7ø, 3D, Fø, Fø, 5ø, 3D, ø, 21, 3 Ø,6,3Ø,6,3Ø,6,3Ø,6,3Ø,6,Ø,BØ,6,3

D,6,3Ø,6,3Ø,6,3Ø,6,3D,6,Ø,2Ø,31, 32,C1,32,31,36,31,32,C1,32,31,Ø, FØ,BØ,6,Ø,FØ,8Ø,3D,6,3D,Ø 4ØØ DATA8Ø,31,36,31,36,32,36,31, 36,32,36,31,36,31,Ø,BØ,6,3Ø,6,3Ø, 6,3Ø,6,3Ø,6,3Ø,6,Ø,28,3D,6Ø,6,3 Ø,6,3Ø,6,3E,6,3Ø,6,3Ø,28,3D,6Ø,6,3 Ø,6,3Ø,6,3E,6,3Ø,6,3Ø,31,32,31,3Ø, 6,3Ø,71,32,41,Ø,FØ,2Ø,6,FØ,6,Ø,F Ø,2Ø,6,FØ,6,Ø 41Ø DATA6Ø,31,36,11,32,11,81,5Ø,

81,11,32,11,36,31,Ø,9Ø,6,FØ,FØ,1 Ø,6,Ø,28,4Ø,3D,6,EØ,39,EØ,6,3D,4 Ø,28,Ø,31,32,81,32,21,7Ø,4,7Ø,21 ,32,81,32,31,FF

420 '#9

43Ø DATA4Ø,39,FØ,3D,Ø,41,36,71,5 Ø,31,36,21,31,E1,32,91,Ø,4Ø,6,FØ ,6,7Ø,33,Ø,4Ø,6,6Ø,28,3D,4Ø,6,Ø, 91,37,41,36,91,Ø,FØ,1Ø,6,FØ,5Ø,3 1,36,41,32,41,Ø,28,4Ø,3E,7Ø,6,FØ ,8Ø,6,Ø

44ø DATA31,36,21,32,21,3ø,6,Fø,8 ø,6,3D,ø,3ø,6,Aø,6,Fø,5ø,B1,36,3 1,ø,3ø,6,3D,7ø,6,Fø,Fø,Fø,1ø,6,ø,71 ,32,11,36,81,32,31,Fø,7ø,6,ø,Bø, 6,Fø,Aø,41,32,A1,ø

45Ø DATA28,9Ø,6,BØ,28,Ø,31,36,3Ø ,A1,32,61,Ø,3Ø,6,FØ,FØ,3Ø,21,32, 21,3Ø,21,32,21,Ø,3Ø,6,7Ø,3D,Ø,91



You're tired, you're hungry, not to mention you're badly injured. No one in town seems to want to talk to you. Your magic sword has stopped glowing, the room is dark, you're out of spells, you can't get your wand to work, you won't swear to it but you may be lost, you have no idea what that last puzzle meant, and you hear something large moving just beyond the only door. The old sage warned you there would be days like this!

"QUEST FOR THE SPIRIT STONE" is an Adventure that will keep you playing for hours. It features single keystroke commands, 16 color graphics, 100% Hi-Res graphics screens, full game save, extensive playing area, level advancement, and the disk is not copy-protected. You choose your character's name, race, sex, and ability scores. The use of arrow keys simplify movement. This one is easy to play but a challenge to complete!

"Fun and challenging . . . should find its way into many CoCo 3 software collections." 8/88 RAINBOW review

ONLY \$18.00 AND WE PAY SHIPPING! COLOR COMPUTER 3 AND ONE DISK DRIVE REQUIRED North Carolina residents add 5% sales tax

P.O. Box 1323,

Hamlet, NC 28345

Send check or money order to:


or call: (919) 582-5121 ,32,41,3Ø,31,32,31,Ø,FØ,FØ,2Ø,33 ,FF

460 1#10

47Ø DATAFØ, BØ, 39, Ø, 11, 32, 11, FØ, 2 Ø, 41, 36, 41, FØ, 2Ø, 11, 32, 11, Ø, AØ, 1 1, 32, 11, BØ, 6, BØ, 11, 32, 11, Ø, 28, 3D , FØ, 3D, 3Ø, 6, FØ, 6Ø, 3D, 28, Ø, 21, 36, 31, 32, 31, 3Ø, 31, 32, 91, 32, 31, 37, 31 , 32, 31, 36, 21, Ø, 2Ø, 6, FØ, FØ, FØ, FØ, 6, Ø 48Ø DATA2Ø, 6, FØ, FØ, FØ, FØ, FØ, FØ, 6, Ø 48Ø DATA2Ø, 6, FØ, FØ, FØ, 6, Ø, 31, 36, 11, 8Ø, 32, 8Ø, 32, 8Ø, 32, 8Ø, 11, 36, 31 ,Ø, 3Ø, 6, FØ, FØ, DØ, 6, Ø, 28, 1Ø, 6, 3D, FØ, FØ, 7Ø, 3D, 6, 1Ø, 28, Ø, D1, 32, A1, 3 6, A1, 32, D1, Ø

49ø DATAFØ, BØ, 6, Ø, 28, FØ, 9Ø, 6, 3D, FØ, 6Ø, 28, Ø, 21, 36, 21, 4Ø, 61, 32, F1, 32, 61, 4Ø, 21, 36, 21, Ø, 2Ø, 6, FØ, FØ, F Ø, 6, Ø, 2Ø, 6, FØ, FØ, FØ, FØ, 6, Ø, 71, 8Ø, 32 ,7Ø, 11, 32, 11, 7Ø, 32, 8Ø, 71, FF 5ØØ '#11

51Ø DATA2Ø,28,FØ,3D,FØ,DØ,39,Ø,9 1,32,81,35,31,32,41,5Ø,41,32,41, 36,41,Ø,FØ,5Ø,33,FØ,BØ,6,Ø,28,FØ ,FØ,3D,EØ,6,2Ø,28,Ø,41,32,41,36, 21,BØ,41,32,31,32,41,36,91,Ø 52Ø DATABØ,6,FØ,FØ,6,Ø,4Ø,3D,4Ø, 6,FØ,FØ,6,Ø,41,32,91,BØ,31,32,31 ,7Ø,71,32,31,Ø,Ø,FØ,FØ,9Ø,3D,Ø,2 1,36,41,32,41,BØ,51,32,61,32,51, 36,41,Ø,2Ø,6,FØ,FØ,EØ,6,Ø,2Ø,6,6



Non VIP Library orders add \$3 for shipping in USA, Canada \$4, Foreign \$6. COD orders add an additional \$2.25. Personal checks allow 3 weeks for delivery. All other orders shipped the same day.

21,37,31,32,31,36,31,Ø,4Ø,6,FØ,B Ø,3D,28,FØ,CØ,3D,3Ø,6,2Ø,28,Ø 53Ø DATA91,32,41,BØ,31,32,31,37, Ø,6,EØ,6,Ø,4Ø,6,FØ,BØ,6,BØ,3D,6, Ø, A1, 36, 11, 32, 11, DØ, 71, 36, 31, 32, 31,32,B1,Ø,Ø,28,FØ,FØ,DØ,3D,6Ø,2 91, Ø, AØ, 6, FØ, AØ, 6, Ø, 28, 8Ø, 6, 4Ø, 3 8,Ø,71,32,61,BØ,51,32,51,35,51,3 2,51,Ø,FØ,5Ø,33,FF C, FØ, 3Ø, 6, DØ, 28, Ø 68Ø DATA31,32,D1,32,51,36,5Ø,91, 540 \$#12 36,31,32,31,Ø,DØ,33,BØ,6,EØ,6,Ø, 55Ø DATA28,3D,FØ,6Ø,39,FØ,6Ø,3D, FØ,5Ø,28,5Ø,6,EØ,6,3D,Ø,FØ,5Ø,Al 28, Ø, 21, 32, 36, 32, 21, BØ, 21, 36, 21, BØ,21,32,36,32,21,Ø,5Ø,6,FØ,3Ø,6 ,7Ø,21,32,81,36,31,Ø,31,32,31,FØ , FØ, BØ, 6, Ø, FØ, FØ, BØ, 3D, 6Ø, 6, Ø, FØ ,FØ,3Ø,6,Ø,5Ø,6,3D,FØ,6,FØ,3D,6, ,50,11,32,11,36,90,51,32,61,36,2 Ø, A1, 32, 21, 36, 41, 3Ø, 51, 37, 41, 36, 21,32,A1,Ø 1,Ø 56Ø DATAFØ, 6, FØ, 4Ø, 6, Ø, FØ, 6, EØ, 3 69Ø DATA31,32,31,FØ,1Ø,6,FØ,8Ø,6 D,2Ø,6,Ø,71,32,B1,32,21,35,21,32 ,Ø,FØ,5Ø,28,3Ø,6,FØ,8Ø,6,Ø,FØ,5Ø ,81,32,71,5Ø,31,32,71,Ø,DØ,33,FF ,B1,32,71,Ø,Ø,28,FØ,3D,FØ,3B,FØ, 28, Ø, 41, 32, 41, 36, 41, 32, 51, 35, 51, 700 1#16 32,41,36,41,32,41,Ø,BØ,6,FØ,CØ,6 71Ø DATA1Ø,28,7Ø,3D,FØ,9Ø,3D,EØ, 28, Ø, 51, 32, 51, FØ, 9Ø, 61, 36, 31, 32, ,ø 57Ø DATABØ, 6, 3D, FØ, 6Ø, 3D, 6, Ø, 41, 41,Ø,DØ,61,32,61,FØ,6,Ø,FØ,DØ,51 32,81,36,31,30,21,32,21,30,31,36 ,32,51,2Ø,6,5Ø,3D,28,Ø,1Ø,28,FØ, ,81,32,41,Ø,FØ,6,FØ,4Ø,6,Ø,28,DØ FØ,8Ø,41,36,21,32,31,Ø,51,32,51, CØ, 3D, FØ, 2Ø, 6, Ø ,6,3D,DØ,3D,6,DØ,28,Ø,61,32,C1,3 2,21,3Ø,21,32,C1,32,61,FF 72Ø DATA5Ø, 3D, 28, 3Ø, 61, 32, 61, FØ, 58Ø '#13 2Ø,6,Ø,41,36,41,FØ,2Ø,51,32,51,1 59Ø DATA28,3D,Ø,81,32,81,36,4Ø,3 Ø,3D,6,Ø,4Ø,6,FØ,FØ,4Ø,71,36,32, D, CØ, 3D, 9Ø, 28, Ø, FØ, 4Ø, 36, 41, 32, 4 21, Ø, 4Ø, 6, FØ, 4Ø, 31, 32, 21, 36, 21, 9 1,36,51,32,51,36,31,Ø,FØ,4Ø,6,BØ Ø,6,Ø,B1,3D,FØ,5Ø,6,BØ,6,Ø,BØ,61 ,6,DØ,6,Ø,28,3D,EØ,6,BØ,6,DØ,6,Ø ,32,61,8Ø,6,4Ø,37,C1,Ø,2Ø,39,FØ, ,31,36,51,32,B1,1Ø,28,3D,2Ø,6,DØ 6Ø,31,32,71,3D,Ø ,6,1Ø,28,Ø 73Ø DATA21,36,21,FØ,FØ,31,32,31, 6ØØ DATA3Ø,6,FØ,4Ø,31,36,61,3Ø,1 36,21,32,21,Ø,2Ø,6,FØ,FØ,BØ,6,Ø, 1,36,11,32,71,Ø,3Ø,6,FØ,7Ø,6,AØ, 2Ø,6,BØ,3D,DØ,3D,BØ,6,Ø,D1,32,81 6,Ø,3Ø,6,3Ø,28,EØ,3D,6,AØ,6,Ø,3Ø ,32,81,32,F1,31,FF ,6,3Ø,61,32,51,36,81,32,11,36,61 74Ø 1#17 ,3Ø,3E,Ø,3Ø,6,FØ,2Ø,6,CØ,6,6Ø,31 75ø DATA28, CØ, 3D, FØ, 6Ø, 3D, CØ, 28, ,36,Ø,3Ø,6,FØ,2Ø,6,CØ,6,9Ø,6,Ø,3 Ø,31,36,41,32,41,9Ø,34,9Ø,41,32, Ø,6,3Ø,28,CØ,6,CØ,6,3D,6Ø,6,Ø 41,36,31,Ø,3Ø,6,FØ,FØ,DØ,6,Ø,3Ø, 61Ø DATA3Ø,6,3Ø,31,36,31,32,B1,3 6, FØ, 5Ø, 39, FØ, 5Ø, 6, Ø, 91, 34, AØ, 41 6,91,32,91,Ø,3Ø,6,6Ø,6,FØ,2Ø,6,Ø ,36,41,AØ,4,91,Ø,FØ,BØ,6,Ø,28,BØ ,3Ø,6,6Ø,6,7Ø,3D,7Ø,6,FØ,2Ø,39,Ø ,3D,AØ,6,AØ,3D,BØ,28,Ø ,71,32,C1,32,D1,32,71,37,51,FF 76Ø DATA21, 32, 21, 36, 11, 32, 21, 34, 62Ø '#14 70,4,70,4,21,32,11,36,21,32,21,0 63Ø DATA8Ø, 3D, FØ, 39, FØ, 3D, Ø, 31, 3 ,7Ø,6,FØ,FØ,5Ø,6,Ø,3Ø,28,2Ø,6,3D 6,31,32,31,8Ø,31,36,31,8Ø,31,32, , DØ, 3E, DØ, 3D, 6, 2Ø, 28, Ø, 37, 51, 36, 31,36,31,Ø,3Ø,6,FØ,5Ø,6,FØ,5Ø,6, 31,32,91,32,91,32,31,36,51,Ø,8Ø, Ø,3Ø,6,FØ,5Ø,6,FØ,5Ø,6,Ø,91,36,3 6,6Ø,33,FØ,3,6Ø,6,Ø,8Ø,6,FØ,FØ,3 1,34,FØ,7Ø,31,36,91,Ø,9Ø,6,FØ,FØ Ø,6,Ø ,10,6,0 77Ø DATA21,36,32,51,BØ,21,32,21, 64Ø DATA1Ø,28,6Ø,6,7Ø,3D,BØ,3D,7 BØ,51,32,36,21,Ø,2Ø,6,FØ,FØ,FØ,6 Ø,6,6Ø,28,Ø,F1,32,81,36,81,32,F1 ,Ø,2Ø,6,3D,FØ,FØ,9Ø,3D,6,Ø,81,32 ,Ø,FØ,BØ,6,Ø,8Ø,3D,FØ,6,FØ,3D,Ø, ,21,BØ,21,32,21,BØ,21,32,81,Ø,FØ 31,32,31,36,31,FØ,7Ø,4,31,36,31, ,2Ø,33,FØ,3,FF 32,31,Ø,9Ø,6,FØ,FØ,1Ø,6,Ø 78Ø '#18 65Ø DATA3Ø,28,4Ø,6,EØ,3D,EØ,6,4Ø 79Ø DATABØ, 3D, FØ, 6Ø, C, 28, 8Ø, 3D, Ø ,28,Ø,2Ø,31,36,51,32,11,3Ø,61,32 ,31,36,41,32,41,8Ø,A1,36,21,3Ø,5 ,61,37,11,32,51,36,31,Ø,5Ø,6,FØ, 1,32,51,Ø,3Ø,6,FØ,EØ,6,Ø,3Ø,6,1Ø FØ,9Ø,6,Ø,1Ø,28,2Ø,6,3D,FØ,FØ,3Ø ,28,FØ,8Ø,39,6,DØ,3D,28,Ø,91,8Ø, ,3D,6,2Ø,28,Ø,81,32,21,34,FØ,BØ, 71,36,21,3Ø,91,37,41,32,51,Ø,FØ, 21,32,81,FF 9Ø,6,Ø 66Ø '#15 800 DATA90,28,D0,6,F0,3D,90,28,0 67Ø DATABØ, 3D, 9Ø, 28, 4Ø, 39, FØ, 3D, ,9Ø,81,36,C1,3Ø,31,32,31,36,31,3 Ø,41,36,41,32,41,32,41,3Ø,51,36, 2,31,Ø,FØ,2Ø,6,6Ø,33,FØ,6,Ø,2Ø,2



## Start OS-9

An Enjoyable, Hands-On Guide To OS-9 Level 2 On the Color Computer 3

By Paul K. Ward

#### Start OS-9 is THE book to buy that:

Makes learning OS-9 Level 2 painless!

Includes 10 step-by-step tutorials specially designed for the new user! Features articles by BILL BRADY, KEVIN DARLING, MARTY GOODMAN, and DALE PUCKETT for the first time in one book! BONUS! Free software disk including examples and great OS-9 utilities!

#### Read about:

- \* The FUTURE OF THE COLOR COMPUTER, based on extensive interviews with industry leaders!
- \* How to find the RIGHT HARDWARE AND SOFTWARE for you!
- \* Telecommunicating -- how to sign up for FREE PUBLIC DOMAIN SOFTWARE! and

\* OS-9-based Compact-Disk Interactive, the HOTTEST PRODUCT of the century!

(Requires 512K CoCo 3, OS-9 Level 2, two disk drives, and 80-column monitor)

#### FLASH!

Kenneth-Leigh Enterprises is proud to announce an exclusive arrangement with Stephen Golberg to distribute his famous OS-9 utilities! For pro and beginner alike!

> The Goldberg Utilities, Volume 1 From FBN Software All new documentation!

#### Utilities included:

ZCopy -- makes copying entire directories a snap! Use with D -- the famous directory utility with dozens of surprising uses! Copy -- enhanced version prompts you before overwriting existing file! Sort -- no home should be without it! Sorts names, numbers, directories,

just about anything! Val -- never calculate hex or binary numbers again! Dsort -- permanent directory sort utility saves time and headaches! Pk and Unpk -- compress those text files with handy "pack" utility!

Fifteen utilities in all! All in fast assembly language!

"Start OS-9: An Enjoyable Hands-On Guide" -- \$32.95 US "The Goldberg Utilities, Volume 1" -- \$24.95 US Get our popular "No More Excuses -- Start OS-9" T-shirts! NEW LOW PRICE! -- \$8.95 US

Please add \$2.50 S/H Personal checks, major credit cards, and money orders welcome.

Kenneth-Leigh Enterprises 1840 Biltmore Street NW Suite 10 Washington DC 20009 Call 202/232-4246 9:30 - 6:30 EST

OS-9 and OS-9 Level Two are registered trademarks of Microware Systems Corporation, Inc.

Color Computer 3 is a registered trademark of Tandy Corporation.

1,36,60,36,61,32,71,32,61,36,60, 8, DØ, 6, FØ, 3D, 6Ø, 6, Ø, 2Ø, 61, 32, 21, 36,31,Ø,3Ø,6,6Ø,6,FØ,AØ,6,6Ø,6,Ø 36,61,BØ,41,32,A1,32,31,Ø,DØ,6,Ø ,28,1Ø,6,6Ø,6,BØ,3D,BØ,6,6Ø,6,1Ø 81Ø DATADØ, 6, FØ, FØ, 3D, 5Ø, 28, Ø, 31 ,28,Ø,61,36,37,31,36,41,32,51,32 ,36,31,3Ø,61,32,11,BØ,31,36,71,3 ,41,36,31,3Ø,36,61,Ø,6Ø,6,6Ø,6,F 2,71,Ø,3Ø,6,FØ,FØ,6,Ø,3Ø,6,FØ,3D ,9Ø,3D,6,Ø,3Ø,61,32,41,32,31,BØ, 0,40,6,60,6,0 A1,32,41,32,31,Ø,FØ,BØ,33,FF 96Ø DATA6Ø,6,6Ø,6,8Ø,3D,8Ø,6,6Ø, 6, Ø, 21, 32, 41, 36, 3Ø, 31, 36, 21, 32, 3 820 1#19 1,32,21,36,31,30,36,41,32,21,0,9 83Ø DATA28, EØ, 3D, FØ, 2Ø, 3D, EØ, 28, Ø,31,36,21,32,21,36,31,37,EØ,31, Ø,6,6Ø,6,DØ,6,6Ø,6,Ø,6Ø,3D,6,6Ø, 36,21,32,21,36,31,Ø,3Ø,6,7Ø,6,7Ø 6,5Ø,3D,5Ø,6,6Ø,6,3D,Ø,31,32,61, ,3D,3Ø,3E,7Ø,6,7Ø,6,Ø,3Ø,6,4Ø,31 36,30,31,36,21,32,21,36,31,30,36 ,36,61,36,11,32,11,36,61,36,31,4 ,61,32,31,Ø 97Ø DATACØ,6,6Ø,6,7Ø,6,6Ø,6,Ø,28 Ø,6,Ø ,AØ,6,6Ø,6,2Ø,3E,2Ø,6,6Ø,6,AØ,28 84Ø DATA3Ø,6,3D,4Ø,6,6Ø,6,5Ø,6,6 ,Ø,F1,36,3Ø,51,36,51,3Ø,36,F1,Ø, Ø,6,4Ø,3D,6,Ø,81,32,81,3Ø,6,5Ø,6 ,3Ø,81,32,81,Ø,FØ,7Ø,6,5Ø,6,Ø,3D FØ,6,8Ø,6,8Ø,6,Ø,6Ø,3D,6Ø,6,4Ø,2 , EØ, 28, 3Ø, 6, 5Ø, 6, 3Ø, 28, EØ, 3D, Ø, 3 8,2Ø,6,2Ø,28,4Ø,6,6Ø,3D,Ø,61,32, 1,36,21,32,21,36,31,30,6,50,6,30 91,4Ø,B1,4Ø,91,32,61,FF ,31,36,21,32,21,36,31,Ø,3Ø,6,7Ø, 98Ø **!**#23 99Ø DATAFØ,FØ,2Ø,28,8Ø,3D,Ø,FØ,F 6,6Ø,6,3D,2Ø,6,6Ø,6,7Ø,6,Ø Ø,2Ø,41,32,51,32,51,36,11,Ø,4Ø,3 85Ø DATA3Ø,6,4Ø,31,36,A1,36,A1,3 6,31,4Ø,6,Ø,3Ø,6,7Ø,6,AØ,6,AØ,6, C, FØ, 28, FØ, DØ, 6, Ø, 35, 31, 32, 51, 36 70,6,0,81,36,81,70,6,70,81,36,81 ,81,FØ,CØ,6,Ø,EØ,6,FØ,FØ,1Ø;ØC,1 Ø,6,Ø,BØ,3D,6,4Ø,28,7Ø,35,51,32, ,Ø,8Ø,6,FØ,6,FØ,6,Ø,8Ø,6,FØ,6,1Ø ,39,BØ,6,Ø,28,6Ø,6,3D,8Ø,B1,8Ø,3 51,36,71,Ø,41,32,41,36,41,32,21, FØ,8Ø,6,Ø,BØ,6,FØ,FØ,2Ø,6,Ø D, 6, 6Ø, 28, Ø, 31, 32, 71, 32, 31, FØ, 2Ø ,31,32,71,32,31,FF 1000 DATAB0,6,F0,F0,20,6,0,11,36 86Ø **1**#2Ø ;11,34,AØ,11,36,11,37,FØ,2Ø,3D,6 ,5Ø,28,Ø,1Ø,6,FØ,6,AØ,21,36,31,3 87Ø DATAØ,28,EØ,3C,Ø,21,36,32,11 ,50,71,50,31,32,31,34,70,41,36,4 2,71,32,31,Ø,1Ø,6,3D,4Ø,28,6Ø,6, 1,Ø,2Ø,6,FØ,FØ,EØ,6,Ø,2Ø,6,FØ,FØ CØ,6,Ø,41,32,11,36,21,3Ø,91,5Ø,2 , EØ, 6, Ø, 2Ø, 6, 3D, FØ, BØ, 28, DØ, 6, Ø, 8,2Ø,6,Ø,8Ø,6,FØ,4Ø,21,36,21,BØ, 81,32,41,30,11,32,71,50,31,36,21 4,11,36,11,Ø ,37,71,32,11,Ø 1Ø1Ø DATA8Ø,6,FØ,6Ø,6,FØ,2Ø,6,Ø, 88Ø DATAFØ, FØ, 7Ø, 6, Ø, FØ, 3D, FØ, 4Ø 5Ø,3D,6,7Ø,39,BØ,6,3D,BØ,3D,6,Ø, ,6,Ø,32,34,6Ø,11,36,41,32,41,7Ø, 41,32,81,30,21,32,21,70,61,32,11 91,4Ø,31,36,31,Ø,DØ,6,FØ,FØ,4Ø,6 ,3Ø,21,32,61,FF ,Ø,DØ,6,3D,FØ,8Ø,28,39,3Ø,6,Ø,7Ø 1020 424 ,41,36,21,32,11,3Ø,21,32,91,5Ø,E 1Ø3Ø DATA28, AØ, 3D, BØ, 39, BØ, 3D, AØ ,28,Ø,31,32,41,32,31,37,21,32,21 1,ø 89Ø DATA11,32,11,6Ø,6,Ø,BØ,6,Ø,2 ,36,21,32,21,3Ø,31,32,41,32,31,Ø ,FØ,BØ,6,Ø,6Ø,3D,BØ,28,4Ø,6,4Ø,2 8,6Ø,3D,6,Ø,41,32,91,9Ø,4,31,32, 8, BØ, 3D, Ø, 61, 32, 61, 36, 41, 4Ø, 6, 4Ø 31,5Ø,51,32,61,FF ,41,36,61,32,61,Ø,FØ,6,8Ø,6,8Ø,6 9ØØ '#21 91Ø DATA1Ø,28,9Ø,3D,FØ,3D,FØ,28, ,Ø Ø,61,32,61,3Ø,31,36,71,32,71,32, 1Ø4Ø DATAFØ,6,8Ø,6,8Ø,6,Ø,21,36, 71,Ø,FØ,6Ø,6,BØ,3,Ø,9Ø,3D,9Ø,6,3 31,34,6Ø,34,6Ø,34,6Ø,4,6Ø,4,31,3 D, FØ, 3D, Ø, 31, 36, 31, 32, 31, 37, 81, 3 6,21,Ø,2Ø,6,FØ,FØ,FØ,6,Ø,2Ø,6,FØ 2,21,BØ,21,32,31,36,31,Ø,3Ø,6,CØ ,6Ø,3E,FØ,6Ø,6,Ø,71,32,21,3Ø,21, ,33,FØ,EØ,6,Ø 36,61,32,61,36,21,3Ø,21,32,71,Ø, 92Ø DATA3Ø,6,2Ø,39,FØ,FØ,2Ø,28,5 FØ,2Ø,6,FØ,6,Ø,28,3D,CØ,6,FØ,6,C Ø,6,Ø,E1,FØ,DØ,E1,Ø,Ø,FØ,AØ,21,3 Ø,3D,28,Ø 6,11,Ø,11,36,11,4Ø,11,32,11,DØ,6 1Ø5Ø DATA51,36,31,32,91,9Ø,91,32 ,FØ,3D,Ø,1Ø,6,FØ,8Ø,6,CØ,51,32,5 ,31,36,51,Ø,5Ø,6,FØ,FØ,9Ø,6,Ø,2Ø ,3D,6,FØ,3Ø,3D,FØ,3Ø,6,3D,Ø,A1,3 1,Ø,1Ø,6,5Ø,3D,28,DØ,6,Ø 93Ø DATA81,36,31,BØ,28,6,Ø,8Ø,6, 2,31,3Ø,71,32,71,3Ø,31,32,A1,FF 1060 1#25 EØ,61,FØ,7Ø,28,Ø,28,3D,3Ø,6,FØ,F Ø,1Ø,51,32,51,Ø,31,32,81,Ø,FØ,3Ø 1Ø7Ø DATA28, AØ, 3D, BØ, 3D, BØ, 3D, AØ ,28,Ø,21,36,91,32,91,32,91,32,91 ,33,EØ,3,FF 94Ø '#22 ,36,21,Ø,2Ø,6,FØ,FØ,FØ,6,Ø,2Ø,6, 95Ø DATA39, FØ, 8Ø, 3D, FØ, 9Ø, 28, Ø, 3 3D, FØ, 3Ø, 3B, FØ, 3Ø, 3D, 6, Ø, 41, 36, 3

ottware

IF TIMS Combo Special - Save 15% D

Order The Information Management System (TIMS) Combo package described below for only \$29.95. This special is good through November 30, 1988.

#### CALLIGRAPHER

**CoCo Calligrapher** - Turn your CoCo and dot-matrix printer into a calligrapher's quill. Make beautiful invitations, flyers, certificates, labels and more. Includes 3 fonts: Gay Nineties, Old English and Cartoon. The letters are ½ inch high and variably spaced. Works with many printers such as Epson, Gemini and Radio Shack. Additional fonts are available (see below). Tape/Disk; **\$24.95**.

OS9 Calligrapher - Prints all the same fonts as the CoCo Calligrapher. It reads a standard text file which contains text and formatting codes. You may specify the font to use, change fonts at any time, centering, left, right or full justify, line fill, margin, line width, page size, page break and indentation. Similar to troff on UNIX systems. Includes the same 3 fonts and additional fonts are available (see below). Disk only; OS9 Level I or II; \$24.95.

Calligrapher Fonts - Requires Calligrapher above. Each set on tape or disk; specify RSDOS or OS9 version; \$14.95 each. Set #1 (9 fonts) Reduced and reversed versions of Gay Nineties, Old English and Cartoon; Set #2 (8 fonts) Old Style and Broadway; Set #3 (8 fonts) Antique and Business; Set #4 (8 fonts) Wild West and Checkers; Set #5 (10 fonts) Stars, Hebrew and Victorian; Set #6 (8 fonts) Block and Computer; Set #7 (5 small fonts) Roman, Italics, Cubes, Digital and Old World. CP NEW: Set #10 (8 fonts) several Roman styles; Set #11 (10 fonts) Gothic and Script; Set #12 (10 fonts) more Roman and Italic.

Economy Font Packages on disk; specify RSDOS or OS9; 29.95 each or \$59.95 for all three: Font Package #1 - Above font sets 1, 2 and 3 (25 fonts). Font Package #2 - Above font sets 4, 5 and 6 (26 fonts). Font Package #4 (also known as the Hershey fonts) - Above font sets 10, 11 and 12 (28 fonts).



\*TRS-80 is a trademark of Tandy Corp.

Calligrapher Combo Package - Includes the Calligrapher and Economy Font Packages #1 and #2, 54 fonts in all \$69.95, or \$84.90 to also include Package #4 (82 fonts).

## Sample Calligrapher Hershey Fonts

The CoCo Calligrapher!

NEW! OS9 Font Massager -This OS9 utility program allows you to do all sorts of things to Calligrapher font files. You may create new fonts, modify existing fonts, invert fonts, compress fonts, double the height and/or width, halve the height and/or width and convert between OS9 and RSDOS formats. \$19.95 (or only \$14.95 if ordered with any other Calligrapher item). A listing of the C source code for the Font Massager is available for an additional \$14.95.

#### INFORMATION MGT.

TIMS (The Information Management System) - Tape or disk, fast and simple general data base program. Create files of records that can be quickly sorted, searched, deleted and updated. Powerful printer formatting. Up to 8 user fields, sort on up to 3 fields. Tape/Disk; \$19.95.

TIMS Mail - Tape or Disk based mailing list management program. Files are compatible with TIMS. Fast and simple to use. Supports labels 1, 2 or 3 across, 2½ to 4 inches wide. Tape/Disk; \$19.95.

**TIMS Utility** - Utility companion for TIMS and TIMS Mail for multi-term search (*AND* and *OR* logic), global change and delete, split large files and more! Tape/Disk; **\$14.95**.

**TIMS Combo Package -** All three of the above programs: TIMS, TIMS Mail and TIMS Utility on one disk - \$34.95.

#### SUGAR SOFTWARE P.O. Box 7446 Hollywood, Florida 33081 (305) 981-1241

#### EDUCATIONAL

Trig Attack - Ages 9 and up. An educational arcade game where players learn important math concepts as they play. Sound effects, colorful graphics. Excellent manual includes an introduction to trigonometry. Tape/Disk; \$19.95.

The Educational Combo - The Combo includes these educational (and entertaining) games: Silly Syntax (ages 5 and up) story creation game with 2 stories

Galactic Hangman (ages 7 and up) animated graphics, with a 700 word vocabulary

The Presidents of the USA (ages 10 and up) a presidential trivia game

The Great USA (ages 9 and up) a trivia game of the states Trig Attack (ages 9 and up) Zap those Trigs

All five programs on one disk; \$49.95 (save \$50!).

#### SPECIAL INTEREST

Rental Property Income and Expense Management Package -Maintain rental property income and expense records and print reports. 28 expense categories. This program may be tax deductible. Disk only; \$29.95.

**CoCo Knitter** - Easy to use program to display or print instructions to knit a sweater: Cardigan or Pullover; Round or V-neck; Raglan or Set-in Sleeve; 3 weights of yarn; 8 sizes from baby to man. Tape/Disk; **\$19.95**.

All programs run on the CoCo 1, 2 and 3, 32K Extended Basic, unless otherwise noted. Add \$1.50 per tape or disk for shipping and handling. Florida residents add 6% sales tax. COD orders add \$5. Dealer inquiries invited. Orders generally shipped in 24-48 hours. No refunds or exchanges without prior authorization.

,81,Ø,FØ,BØ,6,Ø,BØ,28,DØ,6,3D,AØ 1,32,31,36,71,32,71,36,31,32,31, 36,41,Ø,4Ø,6,9Ø,6,FØ,2Ø,6,9Ø,6,Ø ,28,Ø 113Ø DATA11,36,31,32,41,6Ø,21,32 1Ø8Ø DATA28,2Ø,6,9Ø,6,3D,EØ,6,9Ø ,51,32,21,6Ø,41,32,31,36,11,Ø,1Ø ,6,2Ø,28,Ø,21,36,32,11,7Ø,51,32, 21,36,21,32,51,70,11,32,36,21,0, ,6,FØ,FØ,FØ,2Ø,6,Ø,1Ø,6,FØ,FØ,FØ ,2Ø,6,Ø,51,5Ø,32,5Ø,32,5Ø,32,5Ø, 2Ø,6,FØ,6Ø,6,FØ,6Ø,6,Ø,2Ø,6,FØ,6 Ø,6,3D,FØ,3Ø,6,Ø,31,36,21,8Ø,36, 32,5Ø,32,5Ø,51,FF 114ø '27 21,32,71,32,21,36,50,37,21,36,31 ,Ø,3Ø,6,AØ,6,FØ,2Ø,6,AØ,6,Ø 115Ø DATA1Ø,28,FØ,3D,DØ,3D,FØ,28 1Ø9Ø DATA28,1Ø,6,AØ,6,EØ,3D,6,AØ ,Ø,61,32,21,36,21,32,61,5Ø,35,31 ,32,21,36,21,32,61,Ø,BØ,6,FØ,CØ, ,6,1Ø,28,Ø,21,36,11,32,21,5Ø,51, 6,Ø,2Ø,39,FØ,6Ø,3D,Ø,21,36,21,3Ø 32,21,36,21,32,51,5Ø,21,32,11,36 ,21,Ø,2Ø,6,FØ,6Ø,6,FØ,6Ø,6,Ø,2Ø, ,71,32,61,36,61,32,71,3Ø,21,36,2 1,Ø,2Ø,6,FØ,6Ø,6,FØ,6Ø,6,Ø 6,FØ,6Ø,6,39,FØ,3Ø,6,Ø,71,CØ,34, 116Ø DATABØ, 3D, 7Ø, 28, 9Ø, 28, 7Ø, 3D B1,4,CØ,71,FF 1100 426 ,Ø,41,32,31,36,41,3Ø,61,32,61,37 111Ø DATADØ, 3D, 28, FØ, 4Ø, 28, 3D, Ø, ,41,36,31,32,41,Ø,AØ,6,FØ,EØ,6,Ø , BØ, 3D, FØ, CØ, 3D, Ø, 41, 36, 41, 32, 41 31,36,41,32,51,30,21,32,37,32,21 ,32,41,50,41,32,41,32,41,36,41,0 ,3Ø,51,32,41,36,31,Ø,3Ø,6,FØ,FØ, DØ,6,Ø,3Ø,6,EØ,C,3Ø,39,3Ø,3C,EØ, ,4Ø,6,FØ,FØ,BØ,6,Ø,FØ,BØ,3D,Ø,41 6, Ø, 81, 32, 21, 5Ø, 81, 36, 81, 5Ø, 21, 3 ,32,41,5Ø,31,36,41,32,41,36,31,5 Ø,41,32,41,Ø 2,81,Ø,FØ,BØ,6,Ø,FØ,BØ,6,Ø 112Ø DATA11,36,11,5Ø,32,5Ø,32,5Ø 117Ø DATAFØ,4Ø,6,BØ,6,Ø,28,9Ø,3D ,32,5Ø,32,5Ø,32,5Ø,11,36,11,Ø,1Ø , FØ, CØ, 3D, 9Ø, 28, Ø, 61, 32, 71, 32, 31 ,6,FØ,FØ,FØ,2Ø,6,Ø,1Ø,6,FØ,1Ø,28 ,35,5Ø,61,32,71,32,61,FF 118Ø DATAØF ,4Ø,3D,4Ø,28,FØ,1Ø,6,Ø,81,32,31, 6Ø,21,32,11,36,11,32,21,6Ø,31,32 ,6,3Ø,6,3D,Ø,36,11,32,41,3Ø,36,3 1,36,61,30,6,50,6,30,71,36,0 130 ..... 247 640 .... 12Ø DATA6, BØ, 6, 3Ø, 31, 36, 6Ø, 41, 32 690 .....83 ,41,AØ,6,Ø,6,3D,8Ø,6,6Ø,31,36,3D 250 ..... 168 770 ..... 182 ,EØ,28,5Ø,6,Ø,36,11,32,11,36,3Ø, 310 ..... 108 820 ..... 212 380 ..... 146 900 ..... 149 36,31,32,51,36,21,32,31,7Ø,41,36 ,31,Ø,6,5Ø,6,3Ø,6,BØ,6,FØ,4Ø,6,Ø 520 ......253 END ......5 ,6,5Ø,6,3Ø,6,3E,8Ø,6,FØ,4Ø,6,Ø 570 .....7 13Ø DATA36,11,32,41,30,36,11,32, Listing 4: SCRN2 11,6Ø,6,FØ,1Ø,3D,6,Ø,6,BØ,6,BØ,3 6,11,32,11,36,3Ø,36,81,36,Ø,6,3Ø 1Ø PCLEAR1:CLEAR5Ø,&H65FF:J=&H66 ,39,5Ø,6,3D,5Ø,28,1Ø,6,5Ø,6,3Ø,6 **B4** ,8Ø,6,Ø,31,36,31,5Ø,71,32,41,36, 20 PRINT"WORKING ... " 5Ø,6,3Ø,6,5Ø,3D,6,Ø,3Ø,6,FØ,7Ø,6 3Ø READA\$: POKEJ, VAL("&H"+A\$):J=J ,5Ø,6,3Ø,36,31,36,51,Ø +1:IFA\$<>"ØF"THEN3Ø 14Ø DATA3Ø,6,8Ø,3D,5Ø,28,4Ø,6,5Ø 4Ø PRINTHEX\$(J) ,6,3Ø,6,3Ø,21,36,Ø,D1,32,81,4Ø,4 50 INPUT"SAVE TO (T)APE OR (D)IS 1,32,41,3Ø,31,5Ø,31,32,FF K";A\$:A\$=LEFT\$(A\$,1):IFA\$="D"ORA 15Ø '#29 \$="d"THEN8ØELSEIFA\$<>"T"ANDA\$<>" 16Ø DATABØ, 3D, FØ, DØ, 3D, Ø, 31, 36, 3 t"THEN5Ø 1,32,31,FØ,BØ,31,32,31,36,31,Ø,3 6Ø INPUT"PRESS ENTER WHEN TAPE I Ø,6,FØ,FØ,EØ,6,Ø,3Ø,6,5Ø,3C,9Ø,2 S READY";A\$ 8,6Ø,28,9Ø,C,5Ø,6,Ø,81,32,21,36, 7Ø CSAVEM"SCRN2", &H66B4, J+1, Ø:GO 91,6Ø,91,36,21,32,81,Ø,DØ,6,FØ,9 TO9Ø Ø,6,Ø,28,3D,8Ø,6,FØ,9Ø,6,8Ø,3D,2 8Ø SAVEM"SCRN2", &H66B4, J+1, Ø 8,Ø 90 PRINT"OKAY, NOW RUN MAKEPROS" 17Ø DATA51,32,A1,36,11,CØ,11,36, :END A1,32,51,Ø,FØ,3Ø,6,EØ,6,Ø,BØ,3D, 100 1#28 4Ø,6,EØ,6,4Ø,3D,Ø,31,36,11,35,21 11Ø DATAFØ,5Ø,3D,FØ,FØ,1Ø,28,Ø,3 ,32,71,CØ,71,32,21,35,11,36,31,Ø 6,11,32,11,36,37,36,31,32,31,36, ,3Ø,6,FØ,FØ,EØ,6,Ø,39,6,DØ,3D,CØ 3Ø,36,11,32,11,36,3Ø,36,21,32,21 3D, DØ, 6, Ø 18Ø DATA91,3Ø,11,32,11,36,21,CØ, ,Ø,6,5Ø,6,3Ø,6,9Ø,6,3Ø,6,5Ø,6,3Ø ,6,Ø,6,5Ø,6,3Ø,6,3D,6Ø,6,3Ø,6,5Ø 21,36,11,32,11,37,91,Ø,FØ,2Ø,6,F

Ø,1Ø,6,Ø,FØ,2Ø,6,FØ,1Ø,6,Ø,11,32 6,11,32,31,36,FØ,8Ø,37,35,32,31, 36,21,Ø,3Ø,6,7Ø,51,32,81,36,FØ,4 ,11,34,7Ø,A1,6Ø,A1,7Ø,4,11,32,11 ,FF Ø,6,Ø,3Ø,6,4Ø,39,9Ø,33,4Ø,41,32, 19Ø '#3Ø 31,36,3D,6Ø,6,Ø,61,36,41,FØ,8Ø,9 200 DATA28, CØ, 3D, FØ, DØ, C, Ø, 21, 32 1,32,81,Ø,6Ø,6,Ø,6Ø,6,FØ,FØ,8Ø,3 ,21,36,21,32,21,AØ,F1,E1,Ø,7Ø,6, D,Ø FØ, AØ, 3, Ø, 7Ø, 6, FØ, FØ, 3D, Ø, 11, 32, 33Ø DATA11,32,71,36,41,BØ,51,32, 11,36,51,7Ø,51,36,31,BØ,31,32,31 61,32,51,36,21,Ø,BØ,6,FØ,FØ,7Ø,6 ,36,21,Ø,5Ø,6,FØ,2Ø,6,FØ,8Ø,6,Ø, ,Ø,28,9Ø,6,FØ,FØ,7Ø,6,Ø,41,32,B1 ,FØ,3Ø,28,8Ø,C,2Ø,6,Ø,FØ,EØ,31,3 5Ø,6,EØ,3D,6,1Ø,28,FØ,2Ø,28,1Ø,6 ,Ø,5Ø,6,3D,AØ,A1,BØ,21,36,91,Ø 2,31,5Ø,41,36,61,Ø,28,FØ,FØ,FØ,6 21ø DATA31,36,21,32,11,Fø,Fø,2ø, ,Ø,41,32,51,36,31,FØ,EØ,6,Ø,CØ,6 6,Ø,3Ø,6,FØ,FØ,8Ø,6,3D,Ø,3Ø,6,DØ ,EØ,31,32,31,9Ø,6,3D,1Ø,28,Ø 34Ø DATACØ,6,FØ,FØ,1Ø,41,32,31,Ø ,21,32,21,36,21,BØ,61,32,11,36,1 1,Ø,3Ø,6,3D,FØ,2Ø,6,FØ,8Ø,6,Ø,11 ,61,32,61,35,Ø,FØ,7Ø,33,FF 350 434 ,36,31,32,21,EØ,6,FØ,5Ø,3D,6,Ø,1 36Ø DATA3E, FØ, 3D, DØ, 3D, FØ, 39, Ø, 1 Ø,6,FØ,C1,BØ,21,36,11,32,51,Ø 1,36,11,37,81,32,71,36,71,32,81, 22Ø DATA1Ø,6,FØ,FØ,AØ,6,Ø,1Ø,6,7 Ø,28,FØ,FØ,1Ø,6,2Ø,39,Ø,71,32,31 3Ø,11,36,11,Ø,1Ø,6,FØ,7Ø,6,FØ,7Ø ,7Ø,41,32,41,BØ,B1,37,Ø,FØ,FØ,5Ø ,6,Ø,1Ø,6,3D,FØ,4Ø,6,FØ,4Ø,3D,6, ,3,FF Ø,51,32,21,36,51,30,D1,30,51,36, 23Ø '#31 21,32,51,Ø 37Ø DATAAØ,6,FØ,EØ,6,Ø,AØ,6,FØ,E 24Ø DATA28, 3D, FØ, 6Ø, 3D, FØ, 6Ø, 3D, Ø,6,Ø,21,35,11,32,61,36,31,34,AØ 28,Ø,41,36,21,32,11,3Ø,41,32,31, ,31,36,61,32,11,35,21,Ø,FØ,6,FØ, 36,31,32,41,37,11,32,21,36,41,Ø, 4Ø,6,Ø,28,DØ,6,3D,DØ,3D,6,DØ,28, 4Ø,6,FØ,4Ø,6,FØ,4Ø,6,Ø,1Ø,3D,6,F Ø,51,36,21,32,D1,3Ø,D1,32,21,36, Ø,4Ø,6,39,FØ,1Ø,6,3D,Ø,11,32,11, 51,Ø,5Ø,6,FØ,FØ,9Ø,6,Ø 36,51,36,21,50,91,50,21,36,51,36 38Ø DATA5Ø,6,3D,2Ø,28,9Ø,C,1Ø,3C ,11,32,11,Ø,5Ø,6,5Ø,6,FØ,8Ø,6,5Ø ,9Ø,28,2Ø,3D,6,Ø,31,36,31,32,31, ,6,Ø 6Ø,51,32,51,6Ø,31,32,31,36,31,Ø, 25Ø DATA2Ø,28,1Ø,6,5Ø,6,7Ø,3E,DØ 3Ø,6,FØ,FØ,DØ,6,Ø,3Ø,6,3D,FØ,FØ, ,6,5Ø,6,1Ø,28,Ø,2Ø,71,3Ø,81,32,3 7Ø,3D,6,Ø,91,32,31,6Ø,21,32,31,3 1,35,31,32,81,3Ø,71,Ø,Ø,BØ,C,4Ø, 2,21,6Ø,31,32,91,FF 28,6Ø,3D,6Ø,28,4Ø,3C,Ø,11,36,71, 390 \$#35 32,11,30,31,32,21,35,21,32,31,30 400 DATA10,39,10,28,F0,F0,B0,28, ,11,32,71,36,11,Ø,1Ø,6,FØ,FØ,FØ, 1Ø,3E,Ø,11,36,31,37,FØ,FØ,8Ø,31, 2Ø,6,Ø,1Ø,6,9Ø,3D,28,FØ,4Ø,28,3D 36,11,Ø,1Ø,6,3Ø,41,32,41,8Ø,3D,8 ,90,6,0 26Ø DATA41,3Ø,31,32,36,31,34,EØ, Ø,41,32,41,3Ø,6,Ø,1Ø,6,EØ,81,32, 31,36,32,31,3Ø,41,Ø,DØ,6,FØ,8Ø,6 81, EØ, 6, Ø, 21, 36, 32, 11, FØ, FØ, 7Ø, 1 ,Ø,4Ø,28,7Ø,6,3D,FØ,2Ø,3D,6,7Ø,2 1,32,36,21,Ø,2Ø,6,FØ,6Ø,3D,FØ,6Ø 8,Ø,3Ø,61,32,71,EØ,4,71,32,61,FF ,6,Ø,2Ø,6,EØ,71,32,71,EØ,6,Ø 270 #32 41Ø DATA28,6,5Ø,31,32,31,FØ,2Ø,3 28Ø DATA28, FØ, 3D, FØ, 3D, FØ, 28, Ø, 3 1,32,31,5Ø,6,28,Ø,31,36,32,11,FØ ,1Ø,3D,FØ,1Ø,11,32,36,31,Ø,3Ø,6, 1,36,41,32,51,36,51,32,51,36,51, DØ,21,32,21,36,21,32,21,DØ,6,Ø,2 32,41,36,31,Ø,3Ø,6,CØ,6,DØ,6,CØ, 8,1Ø,6,FØ,5Ø,6,FØ,5Ø,6,1Ø,28,Ø 6,Ø,3Ø,6,3D,9Ø,6,5Ø,3E,5Ø,6,9Ø,3 42Ø DATAA1,36,3D,AØ,6,AØ,3D,36,A D,6,Ø,81,36,21,32,A1,32,A1,32,21 ,36,81,Ø,8Ø,6,FØ,FØ,3Ø,6,Ø,28,6Ø 1,Ø,AØ,41,32,11,36,21,3Ø,6,3Ø,21 ,6,3D,FØ,CØ,3D,6,6Ø,28,Ø ,36,11,32,41,Ø,1Ø,28,FØ,81,36,81 ,FØ,28,Ø,41,32,31,FØ,1Ø,6,FØ,1Ø, 29Ø DATA31,32,61,32,21,36,37,CØ, 31,32,41,Ø,AØ,31,32,31,7Ø,6,3D,4 36,21,32,61,32,31,Ø,9Ø,3,5Ø,6,FØ Ø,31,32,31,Ø,FØ,4Ø,21,32,71,32,2 ,6,5Ø,33,Ø,FØ,2Ø,6,6Ø,39,6Ø,6,Ø, l,FF 11,32,11,BØ,41,6Ø,34,6Ø,41,BØ,11 430 #36 ,32,11,Ø,Ø,28,FØ,9Ø,3D,FØ,9Ø,28, Ø,51,BØ,41,32,31,36,31,32,41,BØ, 44Ø DATAØ,1Ø,28,3D,FØ,FØ,AØ,C,4Ø ,28,Ø,41,36,11,32,21,7Ø,81,32,51 51,Ø 3ØØ DATAFØ, BØ, 6, Ø, FØ, 8Ø, 3D, 6, Ø, 1 ,36,F1,21,Ø,4Ø,6,FØ,EØ,6,Ø,4Ø,6, 1,32,11,BØ,31,32,B1,32,31,BØ,11, 4Ø,28,FØ,8Ø,6,3D,BØ,28,Ø,81,32,2 32,11,Ø,9Ø,3,FØ,FØ,1Ø,33,FF 1,37,FØ,3Ø,C1,32,71,Ø,FØ,5Ø,21,3 310 433 6,21,32,21,Ø 45ø DATAFØ,7Ø,6,Ø,FØ,7Ø,6,3D,Ø,2 32Ø DATA28,3D,FØ,FØ,CØ,3E,Ø,31,3

1,36,31,32,31,80,61,32,51,32,51, 58Ø DATA8Ø,6,7Ø,3,DØ,33,7Ø,6,Ø,5 32,41,36,21,Ø,2Ø,6,FØ,FØ,FØ,IØ,6 Ø,3D,6,FØ,FØ,3Ø,6,3D,Ø,21,36,32, ,Ø,2Ø,6,3D,FØ,FØ,DØ,6,Ø,81,36,21 61, BØ, 11, 32, 11, BØ, 61, 32, 36, 21, Ø, ,9Ø,3C,FØ,BØ,6,Ø,8Ø,6,9Ø,21,36,9 2Ø,6,FØ,FØ,FØ,6,Ø,2Ø,6,FØ,FØ,FØ, 1,70,41,36,81,0 6,Ø,2Ø,6,7Ø,28,FØ,CØ,28,7Ø,6,Ø,8 46Ø DATA28,6Ø,6,BØ,6,FØ,5Ø,6,Ø,2 1,32,31,BØ,11,32,11,BØ,31,32,81, 1,32,91,8Ø,6,3Ø,39,1Ø,28,BØ,6,3D ,Ø,FØ,5Ø,81,32,31,8Ø,81,32,31,FF Ø,FØ,3Ø,3,DØ,33,FF 59Ø '#4Ø 47Ø 1#37 600 DATA28, FØ, 3D, FØ, 3D, FØ, 28, Ø, 5 48Ø DATA1Ø,28,FØ,3D,DØ,3D,FØ,28, 1,32,51,36,61,32,61,37,61,32,61, Ø,61,32,91,32,51,35,51,32,91,32, 61,Ø,Ø,FØ,BØ,3D,Ø,21,36,11,32,11 36,31,Ø,DØ,6,FØ,FØ,3Ø,6,Ø,AØ,3D, 6,FØ,7Ø,C,8Ø,6,1Ø,28,Ø,31,36,21, ,30,31,36,31,32,51,32,31,36,31,3 32,91,7Ø,91,36,61,32,71,Ø,3Ø,6,F 7,11,32,11,36,21,Ø,2Ø,6,BØ,6,FØ, Ø, FØ, 6, Ø, 3Ø, 6, FØ, FØ, 6, EØ, 28, Ø 2Ø,6,BØ,6,Ø,2Ø,6,BØ,6,7Ø,3D,7Ø,6 , BØ, 6, Ø 61Ø DATA11,36,31,32,21,7Ø,81,32, 49Ø DATA31,36,11,AØ,4,36,31,32,3 91,32,61,36,41,Ø,1Ø,6,FØ,FØ,EØ,6 ,Ø,1Ø,6,39,4Ø,28,8Ø,3C,FØ,3D,6Ø, 1,36,34,AØ,11,36,31,Ø,3Ø,6,EØ,6, 6,Ø,71,4Ø,81,36,D1,6Ø,31,32,31,3 9Ø,6,EØ,6,Ø,3Ø,6,3Ø,28,9Ø,6,3Ø,3 9,30,6,90,28,30,6,0,11,36,21,32, 6,21,Ø,FØ,4Ø,6,FØ,DØ,6,Ø,EØ,28,3 21, AØ, 4, 21, 36, 21, 34, AØ, 21, 32, 21, Ø,6,3D,6Ø,28,FØ,2Ø,6,Ø 36,11,Ø,1Ø,6,FØ,7Ø,6,FØ,7Ø,6,Ø 62Ø DATA21,32,21,7Ø,21,36,41,32, 500 DATA10,6,FØ,7Ø,6,3D,FØ,4Ø,6, 21,3Ø,B1,4Ø,91,Ø,FØ,1Ø,6,Ø,FØ,1Ø Ø,51,4Ø,31,36,41,32,B1,32,41,36, 6,3D,FØ,1Ø,28,Ø,21,32,21,7Ø,91, 31,4Ø,51,Ø,CØ,6,FØ,AØ,6,Ø,28,AØ, 32,61,32,51,6Ø,31,32,31,FF 6,3D,FØ,4Ø,3D,6,AØ,28,Ø,41,32,91 63Ø '#41 ,32,71,35,71,32,91,32,41,FF 64Ø DATAFØ, 3D, 8Ø, 39, 8Ø, 3D, Ø, 41, 3 510 #38 6,51,32,51,30,31,36,31,37,51,32, 51,36,41,Ø,4Ø,6,FØ,4Ø,6,FØ,4Ø,6, 52Ø DATA3Ø,39,8Ø,28,FØ,3D,FØ,4Ø, 28, Ø, 31, 36, 51, 3Ø, 31, 36, 51, 32, 51, Ø,28,2Ø,6,3D,FØ,1Ø,6,FØ,1Ø,3D,6, 36,51,32,51,36,31,Ø,3Ø,6,BØ,6,DØ 2Ø,28,Ø,61,36,21,32,21,5Ø,D1,5Ø, ,6,DØ,6,Ø,3Ø,6,BØ,6,3D,AØ,6,DØ,6 21,32,21,36,61,Ø ,Ø,61,36,41,32,31,36,31,32,31,36 65Ø DATA6Ø,6,FØ,FØ,7Ø,6,Ø,6Ø,6,3 ,51,3Ø,11,32,11,36,51,Ø D,FØ,FØ,1Ø,3D,6,Ø,11,32,41,36,31 53Ø DATA6Ø,6,AØ,6,9Ø,6,DØ,6,Ø,6Ø ,32,71,7Ø,11,32,41,32,D1,Ø,8Ø,6, 6Ø,33,FØ,3,Ø,28,3Ø,3B,6,Ø,31,32, ,6,3D,7Ø,6,9Ø,6,3D,AØ,6,3Ø,28,Ø, 71, BØ, 21, 32, 21, BØ, 41, 36, 11, 32, 21 11,32,81,36,A1,37,71,32,F1,21,Ø, ,ø CØ,6,Ø,28,7Ø,3D,6,FØ,8Ø,3C,Ø,31, 32,31,36,11,32,21,34,FØ,31,32,21 66Ø DATAFØ, FØ, FØ, 1Ø, 6, Ø, AØ, 3D, FØ , FØ, 3D, 6, 4Ø, 28, Ø, 31, 36, 21, 32, 21, ,ø 54Ø DATA9Ø,6,Ø,9Ø,6,3D,Ø,31,32,7 BØ,21,32,21,BØ,81,36,21,Ø,3Ø,6,F 1,36,21,AØ,4,21,32,21,36,21,5Ø,2 Ø, FØ, EØ, 6, Ø, 3Ø, 6, 5Ø, 28, FØ, FØ, 4Ø, 3D, 6, Ø, 81, 32, 21, BØ, 21, 32, 21, BØ, 2 1,32,21,Ø,DØ,6,FØ,7Ø,6,Ø,28,3B,8 1,32,81,Ø,FØ,2Ø,33,FØ,3,FF Ø,6,FØ,7Ø,6,Ø,41,32,D1,34,CØ,81, 67Ø '#42 5Ø,21,32,21,FF 55Ø 1#39 68Ø DATA28,3E,FØ,6Ø,39,FØ,9Ø,28, Ø,11,32,36,37,BØ,36,21,32,21,36, 56Ø DATA8Ø, 3E, FØ, 3D, FØ, 39, Ø, 21, 3 2,31,36,11,30,11,36,71,32,71,36, EØ,36,32,11,Ø,4Ø,6,BØ,36,31,7Ø,3 11,37,11,36,31,32,21,0,80,6,50,6 1,36,BØ,6,Ø,4Ø,31,36,5Ø,36,31,DØ ,FØ,2Ø,6,5Ø,6,Ø,8Ø,6,2Ø,3D,6,FØ, ,31,36,5Ø,36,31,Ø,7Ø,41,36,41,FØ 2Ø,6,3D,2Ø,6,Ø,2Ø,36,31,36,11,32 ,4Ø,41,36,41,Ø,BØ,6,FØ,CØ,6,Ø,7Ø ,11,36,31,36,50,36,31,36,11,32,1 ,28,2Ø,6,3D,FØ,6Ø,3D,6,2Ø,28,Ø 1,36,31,36,Ø 69Ø DATA7Ø,36,51,36,FØ,4Ø,36,51, 57Ø DATA21,36,32,41,3Ø,71,36,11, 36,Ø,4Ø,36,31,5Ø,31,36,DØ,36,31, 32,11,36,71,30,41,32,36,21,0,20, 5Ø,31,36,Ø,36,41,BØ,31,36,3D,4Ø, 6, FØ, 2Ø, 6, 5Ø, 6, FØ, 2Ø, 6, Ø, 2Ø, 6, AØ 36,31,BØ,41,36,Ø,6,FØ,3Ø,51,36,5 ,28,5Ø,6,1Ø,3D,1Ø,6,5Ø,28,AØ,6,Ø 1, FØ, 3Ø, 6, Ø, 6, 6Ø, 3D, 28, CØ, 6, CØ, 2 ,21,36,32,36,11,30,71,36,11,32,1 8,3D,6Ø,6,Ø 1,36,71,30,11,36,32,36,21,0,20,6 7ØØ DATA36,41,32,41,6Ø,28,4Ø,6,3 1,36,11,32,A1,5Ø,A1,32,11,36,61, D,1Ø,28,6Ø,41,32,41,36,Ø,6,FØ,2Ø ,36,32,31,32,36,FØ,2Ø,6,Ø,6,9Ø,3 6,11,32,41,9Ø,41,32,11,36,9Ø,6,Ø ,6,3D,2Ø,36,41,FØ,AØ,41,36,2Ø,3D ,6,Ø,41,32,41,FØ,FØ,3Ø,41,32,41, FF

#### 71ø '#43

72Ø DATA8Ø,3D,FØ,FØ,5Ø,3D,Ø,36,5 1,32,51,4Ø,36,31,32,31,36,5Ø,21, 32,51,32,21,Ø,6,FØ,2Ø,6,9Ø,6,Ø,6 ,FØ,2Ø,6,3D,6Ø,6,5Ø,28,BØ,28,Ø,8 1,32,51,4Ø,61,32,61,5Ø,61,35,36, 31,Ø

73Ø DATACØ,33,FØ,FØ,4Ø,6,Ø,FØ,FØ ,3Ø,28,BØ,3D,6,Ø,1Ø,21,32,21,BØ, 36,51,32,51,4Ø,36,31,32,31,36,Ø, FØ,4Ø,6,FØ,2Ø,6,9Ø,6,Ø,3Ø,39,DØ, 6,5Ø,3D,9Ø,6,9Ø,6,Ø,1Ø,71,BØ,81, 32,51,4Ø,61,32,61,Ø

74Ø DATAØ,FØ,FØ,6Ø,3D,9Ø,28,Ø,1Ø ,21,32,21,BØ,31,36,11,32,11,37,3 1,32,21,36,11,3Ø,31,36,21,Ø,FØ,7 Ø,6,FØ,1Ø,6,7Ø,6,Ø,1Ø,28,FØ,4Ø,6 ,3D,DØ,6,3D,4Ø,6,Ø,1Ø,71,BØ,91,3 2,31,4Ø,35,51,32,71,Ø,CØ,33,FF 75Ø '#44

76Ø DATAFØ, BØ, 28, FØ, 3D, Ø, 3C, FØ, 5 Ø, 37, 61, 32, 61, 32, 61, 36, 31, Ø, A1, F Ø, FØ, AØ, 6, Ø, AØ, 91, FØ, DØ, 3D, 6, Ø, 2



ARK ROYAL GAMES is drastically cutting prices and reducing our inventory on most of our CoCo products. Prices have been slashed on even our new programs. Send a SASE for complete price listing or \$1.00 for catalog (refunded with first order).

Better hurry. When item is depleted it will not be restocked.

#### EXAMPLES

ACES (64K Disk) WWI Flight/Combat simulator	\$15
DOUGHBOY (64K Disk) WWI Real Time Combat	\$14
COMPANY COMMANDER (32K) Tactical War Game	\$15
ALL MODULES FOR COMPANY COMMANDER	\$10
COMPANY COMMANDER SCENARIO CREATOR (32K)	\$12
OKINAWA (64K Disk) WWI Marine Invasion	\$12
LUFTFLOTTE (32K) Battle of Britain	\$14
FIRE ONE! (CoCo 3 Disk) Sub Warfare in WWII	\$15
PRO FOOTBALL (CoCo 3) 1 or 2 players	\$12
BATAAN (64K Disk] Two games in one	\$10
TUNIS (32K) Battle in North Africa	\$ 8
GUADALCANAL (32K) America Strikes Back	\$ 7
BOMBER COMMAND (32K)	\$ 6

And more! Almost all prices have been cut. Call or write for price list.

#### ARK ROYAL GAMES Post Office Box 14806 • Jacksonville, FL 32238 (904) 221-5712

Include 50 cents per program shipping and handling. Florida residents add 6% sales tax. 1,36,21,32,21,7Ø,81,FØ,1Ø,11,36, 32,61,Ø,2Ø,6,FØ,7Ø,A1,7Ø,6,Ø

77Ø DATA28,6,3D,FØ,FØ,6Ø,6,7Ø,28 ,Ø,71,36,41,32,51,FØ,6Ø,41,32,36 ,31,Ø,7Ø,6,FØ,FØ,AØ,6,Ø,7Ø,6,5Ø, 3E,5Ø,3D,FØ,6Ø,3D,6,Ø,31,36,81,3 2,B1,32,41,9Ø,21,36,71,Ø,3Ø,6,FØ ,33,FØ,7Ø,6,Ø

78ø DATA3ø,6,3D,Fø,4ø,28,4ø,39,9 ø,6,ø,71,32,11,36,31,Bø,31,36,31 ,5ø,91,36,21,ø,Bø,6,Fø,2ø,6,Fø,2 ø,6,ø,28,9ø,6,Fø,2ø,6,Eø,3D,6,ø, 41,32,A1,Bø,91,7ø,21,32,71,ø,Fø, 6ø,33,FF

79Ø '#45

800 DATAB0,3D,F0,F0,60,3D,28,0,3 1,36,81,32,81,50,41,36,41,32,41, 32,41,0,30,6,F0,D0,6,0,30,6,3D,C 0,28,3D,0,A1,36,41,37,E1,32,41,3 2,51,36,31,0,A0,6,D0,3,F0,50,6,0 810 DATA28,3D,50,6,F0,80,3D,0,51 ,32,61,32,51,B0,41,36,61,32,61,0 ,F0,F0,70,6,0,F0,F0,50,28,3D,0,3 1,36,61,32,71,B0,A1,32,31,36,31, 0,30,6,F0,F0,D0,6,0,30,6,3D,F0,A 0,3D,0,91,32,31,36,41,B0,41,36,3 1,32,91,0

82Ø DATAFØ,6,FØ,4Ø,6,Ø,1Ø,28,7Ø,

## TANDY COMPUTER DISCOUNTS

#### **COLOR COMPUTERS**

26-3334 CoCo 3	165.00
26-3215 CM-8 color monitor	259.95

#### PRINTERS

26-2802 DMP 106	179.95
26-2808 DMP 440	599.00
26-2814 DMP-132	299.95
Complete line of Tandy (Daisy Wheel) print wheels	

#### **MSDOS COMPUTERS**

599.00
799.00
1,050.00
1,500.00
249.95
110.00

We Carry the Complete Line of Tandy Computer Products at Discount Prices

CALL FOR A FREE PRICE LIST 800-257-5556 IN N.J. CALL 609-769-0551

WOODSTOWN ELECTRONICS

Rt. 40 E. WOODSTOWN, N.J. 08098

39, FØ, FØ, 7Ø, 3D, 28, Ø, 91, 32, A1, BØ, 41,32,81,32,41,Ø,FØ,BØ,3,FF 830 446 84Ø DATAFØ, 3D, FØ, 4Ø, 3D, Ø, 31, 36, 9 1,32,81,32,81,32,91,36,31,Ø,3Ø,6 ,FØ,3,7Ø,33,FØ,6,Ø,3Ø,6,FØ,FØ,3Ø ,39,7Ø,6,Ø,71,32,11,36,31,FØ,6Ø, 31,32,A1,Ø,BØ,6,Ø 85Ø DATA3E,8Ø,6,1Ø,28,FØ,FØ,3D,3 Ø,28,Ø,41,32,A1,FØ,6Ø,37,11,32,4 1,36,31,Ø,FØ,FØ,FØ,4Ø,6,Ø,28,3D, FØ, FØ, EØ, 6, Ø, 41, 36, 31, 32, 41, FØ, 6 Ø,31,36,11,32,71,Ø 86Ø DATA4Ø,6,FØ,FØ,4Ø,6,Ø,4Ø,6,F Ø, FØ, 4Ø, 6, 3D, 6Ø, 28, Ø, Cl, 36, 21, FØ ,6Ø,81,32,21,36,11,Ø,CØ,6,FØ,FØ, 6Ø, 6, Ø, 9Ø, 3D, 6, FØ, FØ, 3Ø, 3D, 6, Ø, 5 1,32,91,FØ,6Ø,51,32,91,Ø,FØ,6Ø,3 ,7Ø,33,FF 87Ø 1#47 88Ø DATABØ, 3D, FØ, CØ, 3D, Ø, 31, 32, 2 1,36,21,32,11,35,60,37,60,35,11, 32,21,36,21,32,31,Ø,8Ø,6,FØ,FØ,3 Ø,6,Ø,8Ø,6,BØ,C,1Ø,39,1Ø,3C,BØ,6 ,Ø,21,36,32,51,8Ø,11,32,11,36,11 ,32,11,8Ø,51,32,36,21,Ø,2Ø,6,FØ, 6Ø,6,FØ,6Ø,6,Ø 89Ø DATA2Ø,6,6Ø,28,6Ø,28,5Ø,6,5Ø ,28,60,28,60,6,0,11,36,31,32,31, 60,21,32,21,36,21,32,21,60,31,32 ,31,36,11,Ø,1Ø,6,FØ,7Ø,6,FØ,7Ø,6 ,Ø,1Ø,6,3E,FØ,4Ø,6,FØ,7Ø,6,Ø,51, 7Ø,91,36,71,36,91,7Ø,51,Ø,FØ,6Ø, 6,7Ø,6,Ø 900 DATAE0,28,3D,20,6,70,6,20,3D ,28,Ø,11,32,36,11,6Ø,21,36,71,3Ø ,71,36,21,60,11,36,32,11,0,40,6, 9Ø,6,FØ,2Ø,6,9Ø,6,Ø,28,2Ø,6,9Ø,6 ,3D,BØ,3D,6,9Ø,6,2Ø,28,Ø,81,6Ø,7 1,32,71,32,71,6Ø,81,FF 91Ø #48 92Ø DATAFØ,4Ø,C,BØ,3C,Ø,FØ,3Ø,21 ,32,31,36,31,32,21,Ø,FØ,BØ,6,Ø,A Ø,28,EØ,6,EØ,28,Ø,AØ,81,32,21,3Ø ,35,37,21,32,81,Ø,Ø,2Ø,28,FØ,7Ø, 39,7Ø,FØ,28,Ø 93Ø DATA1Ø,81,32,11,34,9Ø,11,36, 11,9Ø,34,11,32,81,Ø,FØ,BØ,6,Ø,AØ ,3D,DØ,6,DØ,3D,Ø,3Ø,21,36,71,32, RN2" F1,41,32,71,36,21,Ø,5Ø,6,BØ,33,B Ø,3,BØ,6,Ø 94Ø DATA5Ø,6,3D,FØ,FØ,3Ø,3D,6,Ø, 3Ø,51,32,36,11,BØ,35,BØ,11,36,32 ,51,Ø,BØ,6,FØ,CØ,6,Ø,4Ø,28,5Ø,6, FØ,CØ,6,5Ø,28,Ø,3Ø,31,32,61,FØ,A Ø,61,32,31,Ø,FØ,4Ø,33,BØ,3,FF 95Ø **'**#49 200 96Ø DATA28, FØ, 3D, FØ, 3D, FØ, 28, Ø, 6 1,32,71,36,21,32,21,37,21,32,21,

36,71,32,61,Ø,FØ,1Ø,6,FØ,2Ø,6,Ø, BØ,3D,2Ø,6,FØ,2Ø,6,2Ø,3D,Ø,21,32 ,21,36,F1,11,32,F1,11,36,21,32,2 1,Ø,7Ø,6,8Ø,3,DØ,33,8Ø,6,Ø,28,5Ø ,6,FØ,FØ,5Ø,6,5Ø,28,Ø 97Ø DATA41,32,41,EØ,11,32,11,EØ, 41,32,41,Ø,Ø,28,7Ø,3C,FØ,FØ,1Ø,C ,7Ø,28,Ø,31,36,31,32,21,BØ,11,32 ,11,BØ,21,32,31,36,31,Ø,3Ø,6,FØ, FØ, DØ, 6, Ø, 3Ø, 6, FØ, 5Ø, 39, FØ, 5Ø, 6, Ø,81,36,11,DØ,51,DØ,11,36,81,Ø,8 Ø,6,FØ,FØ,3Ø,6,Ø 98Ø DATA28,3D,3Ø,6,FØ,FØ,3Ø,6,3Ø ,3D,28,Ø,31,32,61,DØ,11,32,11,DØ ,61,32,31,Ø,FØ,3Ø,3,DØ,33,FF 99Ø '#5Ø 1000 DATA28, A0, 3D, 80, 39, F0, 3E, A0 ,28,Ø,31,36,21,32,41,32,21,35,31 ,34,AØ,41,32,41,36,31,Ø,3Ø,6,EØ, 3, FØ, CØ, 6, Ø, 3Ø, 6, 3D, 5Ø, 28, FØ, FØ, 1Ø,3D,6,Ø,A1,32,31,BØ,31,36,71,3 2, D1, Ø, FØ, FØ, 6, Ø, EØ, 28, EØ, 6, 3D, Ø 1Ø1Ø DATA11,32,51,32,41,BØ,61,32 ,81,32,41,36,21,Ø,FØ,FØ,6Ø,33,CØ ,6,Ø,3Ø,3C,FØ,FØ,FØ,6,Ø,11,32,11 ,36,51,32,11,AØ,11,32,11,BØ,21,3 6,32,51,Ø,5Ø,6,FØ,FØ,7Ø,6,Ø,28,3 Ø,6,FØ,FØ,7Ø,6,3D,Ø

1Ø2Ø DATAA1,36,31,CØ,37,CØ,31,36 ,21,32,21,Ø,AØ,6,FØ,FØ,3Ø,6,Ø,7Ø ,3D,6,FØ,FØ,3Ø,6,5Ø,28,Ø,35,21,3 2,61,DØ,11,32,11,BØ,81,32,21,Ø,F Ø,5Ø,33,DØ,3,FF 1Ø3Ø DATAØF

#### Listing 5: MAKEPROS

1Ø PCLEAR1: CLEAR5Ø, &H31FF 20 INPUT"ARE THE PROSPECTOR PROG RAMS ON (T) APE OR (D) ISK"; A\$: A\$ =LEFT\$(A\$,1):IFA\$="D"ORA\$="d"THE N5ØELSEIFA\$<>"T"ANDA\$<>"t"THEN2Ø 3Ø CLOADM"PROS1", &HDØØØ:CLOADM"P ROS2", &HEØØØ: CLOADM"SCRN1": CLOAD M"SCRN2" 4Ø GOTO6Ø 5Ø LOADM"PROS1", &HDØØØ:LOADM"PRO S2", &HEØØØ:LOADM"SCRN1":LOADM"SC 6Ø INPUT"PRESS ENTER WHEN READY TO SAVE COMPLETE PROGRAM"; B\$: IF AS="D"ORAS="d"THEN8Ø 7Ø CSAVEM"PROS", &H32ØØ, &H76FB, &H 32ØØ:GOT09Ø 8Ø SAVEM"PROS", &H32ØØ, &H76FB, &H3 9Ø INPUT"PRESS ENTER TO RUN PROS PECTOR"; A\$: EXEC&H32ØØ



THE RAINBOW is a teaching environment and we realize that the majority of our readers will always be beginners. In our continuing effort to always keep the new user in mind, and in addition to the many beginner feature articles and programs published in every issue, "Novices Niche" contains shorter BASIC program listings that entertain as well as help the new user gain expertise in all aspects of the Color Computer: graphics, music, games, utilities, education, programming, etc.



## Holidays at the Hearth By Peter E. Davies

16K ECB

For those of you who don't have a fireplace, this program

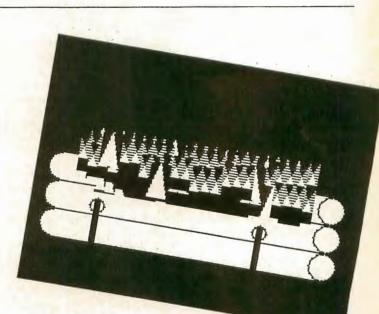
can allow you to huddle around the CoCo monitor for a little cozy electronic warmth during the holiday season.

Last year I sent my CoCo signal to a video recorder while running this program, then overdubbed the tape with some holiday music and mailed copies to friends who had neither a fireplace nor a CoCo.

Yule Log is drawn on the PMDDE 4 screen and animated by GET and PUT commands. For an extra challenge, try to modify the program so that the logs gradually burn away over a period of time.

The listing: YULELOG

```
1Ø PMODE 4,1
2Ø SCREEN 1,1
3Ø PCLS
4Ø DIM F(15,25)
5Ø DIM B(15,25)
6Ø FOR N=1ØØ TO 16Ø STEP 22
7Ø CIRCLE(2Ø,N),1Ø
8Ø CIRCLE(23Ø,N),1Ø
9Ø PAINT(2Ø,N),1,1
11Ø LINE(2Ø,N-1Ø)-(23Ø,N+1Ø),PSE
T,BF
12Ø CIRCLE(23Ø,N),11,2
```



```
13Ø NEXT N
14Ø LINE(5Ø,122)-(54,16Ø), PRESET
,BF
15Ø LINE (176,122)-(18Ø,16Ø),PRE
SET, BF
16Ø CIRCLE(52,126),6,2
17Ø CIRCLE(178,126),6,Ø
18Ø LINE(Ø,25)-(7,Ø),PSET
19Ø LINE(7,Ø)-(14,25),PSET
200 LINE (0,25) - (14,25), PSET
21Ø PAINT (1,24),1,1
22\emptyset \text{ GET}(\emptyset, \emptyset) - (14, 25), F
23Ø GET(1ØØ,Ø)-(114,25),B
24\emptyset PUT(\emptyset, \emptyset) - (14, 25), B
25Ø LET X=RND(195):LET R=RND(25)
    IF X<35 THEN GOTO25Ø
26Ø
27\emptyset PUT(X,9\emptyset+R)-(X+14,65+R),F
28Ø GOTO 25Ø
```

## Setting for One



#### **By Rick Cooper**

Some people collect and display baseball cards; others, butterflies; and still others, plates. If plate-collecting is one of your hobbies, you can add another dish to your store a Turkish plate, hand-painted by the CoCo 3.

#### The listing: TURKISH

100 ' TURKISH PLATE 110 ' BY RICK COOPER 12Ø ' PO BOX 276 13Ø ' LIBERTY, KY 42539 14Ø HCOLOR 1,Ø:HSCREEN2:POKE &HF FD9,Ø 15Ø REM COLORS ARE FOR RGB Ø= WHITE 1 & 2=LIGHT BLUE 3=BLA 4=BLUE-PURPLE 5=BROWN CK 6 =DARK BLUE 16Ø PALETTE Ø,63:PALETTE 1,25:PA LETTE 2,25: PALETTE 3, Ø: PALETTE 4 ,14:PALETTE 5,32:PALETTE 6,1 17Ø J=Ø 18Ø FOR Y=2Ø TO 173 STEP 12 19Ø HCOLOR 1,Ø 200 FOR X=80 TO 248 STEP 12 210 HLINE(X, Y) - (X, Y+8), PSET 220 HLINE (X-4, Y+4) - (X+4, Y+4), PSE T 23Ø IF J/2=INT(J/2) THEN HLINE(X

## Keeping a Card Count

16K	
ECB	

#### By Ernie Thompson

The practice of sending holiday greeting cards is wellestablished, and so is the practice of packing away the cards with the rest of the holiday gear. When the next season rolls around, there is usually a lot of head scratching and puzzlement about who sent cards to whom.

I would suggest keeping lists of holiday correspondents. As cards come in they can be checked as received. And when they are sent out they can be marked as sent. When the holiday season is over, the list can be packed away with the other holiday items. My program and a DMP-130 printer will help you set up just such a system. When you run *Card List*, the computer will prompt you for the name of the user, the list number and the year. The printer will then print out a blank 29-line, four-column form (name, address, "sent" and "received" columns).

If you do not have a DMP-130 printer, don't worry; other DMP models should work. When you get ready to print, make sure that the edge of the paper is even with the print head.

The listing: CARDLIST

```
1Ø PRINT#-2,CHR$(27);CHR$(28)
2Ø CLS:PRINTTAB(4);"CHRISTMAS CA
```

```
RD LIST PRINTER"
```

3Ø PRINTTAB(8);" BY ERNIE THOMPS ON"

4Ø PRINT@132,"PRINT NAME....": I NPUT K\$

```
+4, Y+4) - (X+7, Y+16), PSET ELSE HLI
NE(X, Y+8)-(X+12, Y+8), PSET: HLINE(
X, Y+12) - (X+12, Y+12), PSET: HDRAW
BM"+STR$ (X+6) +", "+STR$ (Y+9) +"C3D
201"
240 IF J/2=INT(J/2) THEN HCOLOR
3,Ø:HLINE(X+4,Y+11)-(X+8,Y+11),P
SET: HCOLOR 1,Ø
25Ø IF J/2<>INT(J/2) THEN HLINE(
X-4, Y+4) - (X-7, Y+16), PSET
26Ø J=J+1
27Ø NEXT X
28Ø NEXT Y
29Ø FOR X=86 TO 25Ø STEP 12:FOR
Y=38 TO 175 STEP 12:HPAINT(X,Y);
4,1:NEXT Y,X
300 HCOLOR 5,0
31Ø FOR X=1 TO 4:READ A, B, C:HCIR
CLE(A, B), C:NEXT X
32Ø FOR X=1 TO 6:READ A, B, C, D:HP
AINT(A, B), C, D:NEXT X
33Ø ATTR 3,1:HPRINT (12,22),"'TU
RKISH PLATE'"
34Ø POKE &HFFD8,Ø
35Ø GOTO 35Ø
36Ø DATA 159,96,5Ø,159,96,6Ø,159
,96,70,159,96,53
37Ø DATA Ø,Ø,Ø,5,159,38,3,5,159,
28,3,5,159,38,Ø,5,159,45,6,5,1Ø,
10,1,5
```

50 INPUT"PRINT LIST NO.";H 60 PRINT#-2,"CHRISTMAS CARD LIST NO.";H;"OF..";K\$;"..FOR":PRINT# -2,STRING\$(62,232) 7Ø CLS: INPUT"PRINT YEAR"; D\$ 8Ø PRINT#-2, CHR\$(27); CHR\$(14); CH R\$(27);CHR\$(19);CHR\$(27);CHR\$(31 9Ø PRINT#-2, TAB(13); "DECEMBER.." ; D\$ 1ØØ PRINT#-2, CHR\$(27); CHR\$(15); C HR\$(27); CHR\$(32) 11Ø PRINT#-2, STRING\$(76,229) 12Ø PRINT#-2, TAB(6) "NAME"; STRING \$(24,224);"ADDRESS";STRING\$(2Ø,2 24); "SENT"; STRING\$ (5, 224); "R'CD. 11 13Ø CLEAR1ØØØ 140 FOR Y=1T029 15Ø CLS3: PRINT@329, "W O R K I N G:"; 16Ø A=18:B=38:C=8 17Ø D=244:E=241:F=25Ø:G=249 18Ø PRINT#-2, CHR\$(D); STRING\$(A, 2 41);CHR\$(F);STRING\$(B,241);CHR\$( F);STRING\$(C,241);CHR\$(F);STRING \$(C,241);CHR\$(G) 19Ø FORX=1T03  $2\emptyset\emptyset$  A\$=CHR\$(245)

```
21Ø PRINT#-2,A$;STRING$(A,224);À
$;STRING$(B,224);A$;STRING$(C,22
4);A$;STRING$(C,224);A$
```

```
22Ø NEXTX
```

```
23Ø NEXT Y
24Ø PRINT#-2,CHR$(246);STRING$(A
,241);CHR$(248);STRING$(B,241);C
HR$(248);STRING$(C,241);CHR$(248)
);STRING$(C,241);CHR$(247)
25Ø CLS3:PRINT@331,"DONE PRINTIN
```



### Hacker, Beware By Steve Knapik

Г	1016
	16K
	ECB

Does your kid sister mess in your files? This'll keep her out, at least for a little while. *Lockout* adds password-protection to your sensitive programs — and, as a bonus, offers an attractive title screen.

Just merge your existing program with *Lockout*, but make sure there are no duplicate line numbers or variables. You may have to rename variables and renumber lines with the RENUM command. Also, make sure that your program begins at Line 100 and ends before Line 9800.

When you boot your modified program (or this listing), you are greeted with a title screen that prompts you to press the space bar and then to enter a password. CoCo will not echo your keypresses on the screen, so you don't have to worry about someone across the room learning the password. If you supplied the correct password, the program begins. If you didn't, the program terminates.

To personalize the title screen for your program, edit lines 9830 and 9835 (with the EDIT command) to add the program title and the date of the program's creation. You are limited to about nine or 10 characters for both the title and the date — make sure you don't add any extra spaces within the quotes, because that will throw off alignment for the title screen.

As of now, the password is LOKOUT. If you want to change the password, just examine the program lines containing BQ\$ strings. The character codes are the simple secret to this protection program. With any luck, you'll have staved off your pesky kid sister for a week or two.

#### The listing: LOCKOUT

```
1 REM
     LOKOUT
2 REM
     1.297 K
5 GOSUB 98ØØ
15 REM
          PROGRAM
                   LINES
25 CLS : X=-1 : XA=Ø
3Ø X=X+1 : IF X=32 THEN 4Ø
35 PRINT @ X, CHR$(128); : GOTO 3
ø
4Ø PRINT @ 1Ø, "enter"; : PRINT @
 16, "code";
45 X=-1 : XA=XA+1 : IF XA<4 THEN
3Ø
5\emptyset BQ\$=BQ\$+CHR\$(85) : XA=\emptyset
55 A$=INKEY$:IF A$<>"" THEN 65
6Ø GOTO 55
```

G";:PRINT@387,"NØ. OF LINES PRIN TED=..";Y-1;:PRINT#-2,"NO. OF LI NES PRINTED=..";Y-1;:PRINT#-2,ST RING\$(6,1Ø):PRINT@453,"MORE COPI ES?-<ANY KEY>";:EXEC44539:CLS:GO TO4Ø"RUN

```
65 XA=XA+1 : SOUND 220,1
7Ø BZ$=BZ$+A$ : IF XA<6 THEN 55
75 IF BZ$=BQ$+CHR$(84) THEN 1ØØ
80 CLS:PRINT:PRINT" >> P R O G R
A M"
85 PRINT"
            TERMINATED
11
90 NEW
95 END
100 CLS
          ******
98ØØ REM
98Ø5 REM
            PROGRAM LOGO
          ******
981Ø REM
9815 WIDTH 32 : MK=22824-MEM : M
K=MK/1ØØØ
982Ø A$="###.#" : CLS(3) : GOSUB
 994Ø
9825 PRINT @ 71," PROGRAM
                           LOADE
D ";
983Ø PRINT @ 167," TITLE:
   H ;
9835 PRINT @ 231,"
                    DATE:
   11 ;
984Ø PRINT @ 295," MEMORY: ";
9845 PRINT USING AS; MK;
985Ø BQ$=CHR$(76)+CHR$(79) : PRI
NT" K ";
9855 PRINT @ 354,"
                     SPECIAL
                              IN
             11 ;
STRUCTIONS
986Ø IF PEEK(65314)=4 THEN A$="P
RINTER IS READY
                 H
9865 IF PEEK(65314)=5 THEN A$="T
URN ON PRINTER
987Ø PRINT @ 386,"
                           "A$;
                     ===>
: SOUND 200,01
9875 GOSUB 994Ø
988Ø BQ$=BQ$+CHR$(75) : X=-1
9885 X=X+1 : IF X=32 THEN 99ØØ
989Ø PRINT @ X, CHR$(128);
9895 GOTO 9885
9900 PRINT @ 7, "protected";
9905 PRINT @ 17, "program";
991Ø FOR T = 1 TO 65 : NEXT T
9915 X=-1 : XA=XA+1 : IF XA<4 TH
EN 9885
9920 PRINT @ 451, "PRESS SPACE BA
R TO BEGIN";
9925 BQ$=BQ$+CHR$(79)
993Ø IF INKEY$ <> " " THEN 993Ø
9935 SOUND 200,5 : RETURN
994Ø FOR T = 1 TO 3ØØ : NEXT T :
 RETURN
```

## News Flash! News Flash! By Keiran Kenny

Home Help

4K

Whether it's Wall Street, Times Square or Piccadilly Circus, in any big city you'll always find a continuous news bulletin. To make your own newsreel for the CoCo, just put your messages into strings labelled &\$, as in lines 110 through 150 of the listing. Use the asterisk to separate news items. The entry DL=100 in Line 20 sets the speed of the display. You can increase that number to speed the display up or decrease it to slow it down.

The listing: NEWSREEL

1Ø ČLS 2Ø DL=1ØØ 3Ø CLSØ:GOTO9Ø 4Ø P=224:FORZB=1TOLEN(W\$):Y\$=Y\$+ MID\$(W\$,ZB,1) 5Ø PRINT@P,Y\$ 6Ø IFLEN(Y\$)/32=INT(LEN(Y\$)/32)T HENY\$=RIGHT\$(Y\$,LEN(Y\$)-1):FORD= 1TODL:NEXT:NEXTELSEFORD=1TODL:NE XT:NEXT 7Ø PRINT@P,Y\$; 8Ø RETURN

```
Game
```

## And for My Next Trick . . . By Paul Ruby, Jr.

4K

A quick shuffle of the cards — and nothing up my sleeve — just pick a card, any card. CoCo the Magnificent will mystically tell you which card you chose.

An ordinary deck of 52 unmarked cards will be placed in four columns. All you have to do is pick a card and tell CoCo which of the four columns the card is in. CoCo will then reshuffle and deal the cards into another four columns. Again, you indicate which column the card is in. The procedure is repeated twice more, and CoCo will reveal your card.

All doubters come forward and pick a card, any card . . . . The listing: CARDTRIK

ø	1***	****	***
1	1**		**
2	1 * *	CARD TRICK	**
3	1**	PROGRAMMED BY:	**
4	1 * *	PAUL RUBY, JR.	**
5	1**		**
6	**	COPYRIGHT (C) 1987	**
7	! * *		**
8	!****	****	***

9Ø PRINT@237,"one"+CHR\$(128)+"mo
ment"+CHR\$(128)+"please";

1ØØ FORD=1TO32:W\$=W\$+CHR\$(128):N EXT:GOSUB4Ø

11Ø W\$="THE NEWSREEL PROGRAM, BY KEIRAN KENNY, SYDNEY, 1988\*\*\*": GOSUB 4Ø

12Ø W\$="GET YOUR MESSAGE ROLLING ON NEWSREEL\*\*\*SENSATION! TANDY

ANNOUNCES 64Ø MEGABYTE COCO 4. R EFUSES TO CONFIRM PENTAGON OFFER ED TRADE-IN IBM 3ØØØØ'S\*\*\*":GOSU B 4Ø

13Ø W\$="COCO CAT ON STRIKE! SAYS MAXWELL MOUSE GOES OR I GO! HE' S INEDIBLE!\*\*\*":GOSUB4Ø

14Ø W\$="I'VE LOST COUNT, SAID FI LM STAR GLITTER GLAMMA WHEN ASKE D HOW MANY HUSBANDS SHE HAD HAD\* \*\*":GOSUB4Ø

15Ø W\$="WEATHER REPORT: STORM, W IND, RAIN, HAIL, TORNADOES, OTHE RWISE FAIRLY PLEASANT. LONG-TERM FORECAST BLEW AWAY\*\*\*STOCK MARK ET: ALL ORDINARIES UP. ALL EXTRA ORDINARIES DOWN\*\*\*":GOSUB4Ø 1ØØØ GOTO11Ø

1Ø DIM CD\$(52),S1\$(13),S2\$(13),S 3\$(13), 54\$(13)2Ø FOR A=1 TO 52:READ CD\$(A):NEX T  $3\emptyset$  CT= $\emptyset$ :FOR A=1 TO  $1\emptyset\emptyset$ :B=RND(52) :C=RND(52):Z\$=CD\$(B):CD\$(B)=CD\$(C):CD\$(C)=Z\$:NEXT  $4\emptyset$  C=1:FOR A=1 TO 13:S1\$(A)=CD\$( C):S2\$(A) = CD\$(C+1):S3\$(A) = CD\$(C+2):S4\$(A)=CD\$(C+3):C=C+4:NEXT5Ø PRINT TAB(5);"-1-";TAB(1Ø);"-2-"; TAB(15); "-3-"; TAB(2Ø); "-4-" 6Ø FOR A=1 TO 13 7Ø PRINT TAB(5);S1\$(A);TAB(1Ø);S 2\$(A);TAB(15);S3\$(A);TAB(2Ø);S4\$ (A) 8Ø NEXT 9Ø PRINT "WHICH STACK (1,2,3,4)? 11 ; 100 AS=INKEYS:IF AS<"1" OR AS>"4 " THEN 100 105 PRINT 11Ø ON VAL(A\$) GOSUB 2ØØ,21Ø,22Ø ,230 12Ø CT=CT+1:IF CT<4 THEN 4Ø 13Ø CLS:PRINT "YOUR CARD IS ";CD \$(1);

#### 14Ø END

```
2ØØ C=14:FOR A=1 TO 13:CD$(C)=S2
$(A):CD$(C+1)=S3$(A):CD$(C+2)=S4
$(A):C=C+3:NEXT:C=1:FOR A=1 TO 1
3:CD$(C)=S1$(A):C=C+1:NEXT:RETUR
N
```

21Ø C=14:FOR A=1 TO 13:CD\$(C)=S1 \$(A):CD\$(C+1)=S3\$(A):CD\$(C+2)=S4 \$(A):C=C+3:NEXT:C=1:FOR A=1 TO 1 3:CD\$(C)=S2\$(A):C=C+1:NEXT:RETUR N

22Ø C=14:FOR A=1 TO 13:CD\$(C)=S1 \$(A):CD\$(C+1)=S2\$(A):CD\$(C+2)=S4



## Play Your Piano By Gip Wayne Plaster



CoCo Keyboard is a short program that transforms the bottom two rows of your CoCo keyboard into a one-octave piano. The X, C, V, B, N, M and the comma keys serve as the "white" keys on a piano keyboard, and the D, F, H, J and K keys correspond to the "black" notes, or half-tones.

Not only does *CoCo Keyboard* allow you to control the pitch of a note, but also the octave — the up arrow key raises the octave and the down arrow key lowers it; five octaves are offered. The length of a tone is fixed, which means, for example, that you can't make a note play continuously by holding your finger down on a key. But you can change the duration of the note with the left and right arrow keys, to make it longer or shorter (left arrow key makes the note longer, right arrow key shortens it). Finally, the Q and A keys change the volume (Q raises it and A lowers it) — 1 to 31; but be sure you do not go too high or too low or you will get an error. The starting values include an octave of 1, a length of 1 and a volume of 15.

Once you get used to CoCo Keyboard, you can play the notes with your right hand while adjusting octave and note length with your left hand. For fun, after you type in and save the listing, see if you can figure out these melodies:

XBBBNMMMMMNMKVNB VVV VVV VNXCV BBBBBVVVVCCVC N VVV VVV VNXCV BBBBBVV NNBCX NNN NNVN NNN NNBN N,,,M MNNNB VVVVCCCCX

Happy Holidays!

The listing: KEYBOARD

```
10 ' PROGRAM NUMBER Ø788-2
```

- 2Ø ' COCO KEYBOARD \* GIP PLASTER 3Ø CLS
- 4Ø FORA=1TO4:PRINTSTRING\$(32,"\*"
  );:NEXTA
- 50 PRINT@40, "RAINBOW MAGAZINE";

\$(A):C=C+3:NEXT:C=1:FOR A=1 TO 1 3:CD\$(C)=S3\$(A):C=C+1:NEXT:RETUR N

23Ø C=14:FOR A=1 TO 13:CD\$(C)=S1 \$(A):CD\$(C+1)=S2\$(A):CD\$(C+2)=S3 \$(A):C=C+3:NEXT:C=1:FOR A=1 TO 1 3:CD\$(C)=S4\$(A):C=C+1:NEXT:RETUR N

5ØØ DATA AH, 1H, 2H, 3H, 4H, 5H, 6H, 7H ,8H, 9H, TH, JH, QH, KH, AD, 1D, 2D, 3D, 4 D, 5D, 6D, 7D, 8D, 9D, TD, JD, QD, KD 51Ø DATA AC, 1C, 2C, 3C, 4C, 5C, 6C, 7C ,8C, 9C, TC, JC, QC, KC, AS, 1S, 2S, 3S, 4 S, 5S, 6S, 7S, 8S, 9S, TS, JS, QS, KS

- 6Ø PRINT@76, "PRESENTS";
- 7Ø PRINT@167, "the co co keyboard
- 80 PRINT@198,"BY GIP WAYNE PLAST ER"
- 90 PRINT@262,"d f h j k"
- 100 PRINT0324,"X C V B N M,"
- 11Ø PRINT0388, "UP & DOWN ---OCTAVE"
- 120 PRINT0420,"LEFT & RIGHT ---LENGTH"
- 13Ø PRINT@452,"Q & A VOLUME"
- 14Ø PLAY"01;L1;V15"

```
15ø Q$=INKEY$:IFQ$=""THEN15ø
```

```
16Ø IFQ$="X"THENA$="1"ELSEIFQ$="
C"THENA$="3"ELSEIFQ$="V"THENA$="
5"ELSEIFQ$="B"THENA$="6"ELSEIFQ$
="N"THENA$="8"ELSEIFQ$="M"THENA$
="1Ø"ELSEIFQ$=", "THENA$="12"ELSE
IFQ$="D"THENA$="2"ELSEIFQ$="F"TH
ENA$="4"ELSEIFQ$="H"THENA$="7"
17Ø IFQ$="J"THENA$="9"ELSEIFQ$="
K"THENA$="11"
18Ø IFQ$=CHR$(94)THENA$="0+"ELSE
IFQ$=CHR$(1Ø)THENA$="0-"ELSEIFQ$
=CHR$(8)THENA$="L-"ELSEIFQ$=CHR$
(9)THENA$="L+"ELSEIFQ$="Q"THENA$
="V+"ELSEIFQ$="A"THENA$="V-"
19Ø PLAY"XA$;"
```

```
200 GOTO150
```

Submissions to "Novices Niche" are welcome from everyone. We like to run a variety of short programs that can be typed in at one sitting and are useful, educational and fun. Keep in mind, although the short programs are limited in scope, many novice programmers find it enjoyable and quite educational to improve the software written by others.

Program submissions must be on tape or disk. We're sorry, but we cannot key in program listings. All programs should be supported by some editorial commentary, explaining how the program works. If your submission is accepted for publication, the payment rate will be established and agreed upon prior to publication.

### **BASIC Training**

ast month, I left you with the prints of two pairs of shoes. This month, we will use our shoes to demonstrate the box step and sharpen our programming skills.

You were asked to design prints for a woman's shoes. If you followed the same procedure we used for the pair of men's shoes, you will need to reverse the women's shoes. We need the pairs to face each other so that they can dance.

At times when I move through a tutorial, I pass over material without fully explaining it. I do this for two reasons. First, it is easy to follow a thought down a byway and move away from the main subject. Second, you are forced to think out situations and come up with a logical conclusion. These tutorials are not exercises in copying listings. You may learn by following instructions, but you really understand something when you figure it out on your own.

Once you have reversed the second pair of shoes, we are ready to begin this tutorial.

The DRAW statement (with assistance from the LINE and PAINT statements) will be used to create our depiction of a box step. After you have seen what I have created, you may want to modify the program to suit your own interpretation of this dance step.

Listing 1 generates our footprints. String A\$ contains the left print and String B\$ contains the right, in lines 20 and 30 respectively. The woman's footprints are found in lines 40 and 50 and are contained in strings C\$ and D\$. The two sets of prints face each other. When the man's left foot leads, String A\$ moves that print, and String C\$ moves the woman's right print.

Before we continue this lesson in animation (yes, this is an animated program), load *Graph Paper* and check the contents of Line 40 to see the print that is created and the way this is accomplished.

Briefly, to create the reversed prints for lines 40 and 50, the work created in your original women's prints was rotated 180 degrees. To do this, add A2 to the DRAW instructions. You must also adjust the locating coordinates to return to the desired position. To do this, add

Florida-based Joseph Kolar is a veteran writer and programmer who specializes in introducing beginners to the powers of the Color Computer. Animate your graphics

# Shall We Dance?

#### **By Joseph Kolar** Rainbow Contributing Editor

+12 to the horizontal coordinate and +30 to the vertical coordinate. You must then make a similar change to all PAINT locations. LINE statement locations are not affected. Please note that if the heel is not centered on your six-by-15 canvas (so to speak), you may need to pick new points within the heel with PSET. If you must make any changes, save them.

Once we have finished these modifications, we no longer need Graph Paper. It has served its purpose creating footprints and supplying the data for this tutorial's DRAW statements.

Look at Listing 1 and type in lines 10 through 100 and Line 1000 (our hold line). Run the program.

Look at lines 20 through 50, which contain the strings for the footprints. Each string ends with E — the movement that completes the shoe outline and returns to the beginning of the drawing. However, Line 20 (the man's left footprint) adds BR7 to the end of A\$, and Line 40 (the woman's right footprint) adds BR5 to the end of C\$. These string commands leave a space between the shoes in each pair. Because the two sets of shoes are of different sizes, the space between each pair different.

Line 100 reflects our creation of a reasonably small (5B) man's left shoe, which was painted (C1) and was centered in the middle of the screen. What if we remove BM128,96? Because 128,96 are the default coordinates of DRAW, CoCo will use these coordinates if you do not include your own. Now omit C1, the default color, as well. Finally, remove S8 (which CoCo will replace with the default size, S4). Run the program.

The runaway painted screen you now

see was caused by the PAINT locations for the shoe's heel, which were located outside the new 54 shoe size. Replace 58C18M128, 96. The multiple statement that follows this contains the PAINT coordinates for the heel.

Please note: You could have painted your shoes in any number of ways soles only, heels only, etc. If you painted the entire shoe (including heel) the same color, you could have removed one PAINT statement per shoe. I chose to paint only the heel, to give the illusion of upper and lower brackets, and to accent the print — not overwhelm it. Other combinations could be equally effective. (Decisions!)

Type in Line 101. DRAWB\$ attaches B\$ to the end of A\$. Because we gave CoCo no new instructions, it assumed that it should link the strings. Prove this by deleting DRAWB\$ and joining the two strings in Line 100. Run the program. If you want, you may now join the rest of Line 101 to the end of Line 100 and delete Line 101.

Return lines 100 and 101 to their original state, and type in lines 102 and 103. These two lines contain the data for the woman's footprints. Next, enter Line 140. This line contains a very useful command. Now you may press any key except BREAK to continue. This command is a very convenient motionstopper, which allows you to look at a particular dance position. Run the program and then press BREAK.

From this initial position, we will place the man's left foot, A, next to the woman's left foot. Then we will move the woman's right foot, C\$, one step away from the man's left foot. Now we must erase the original A\$ and C\$.

To do this, type in lines 150 and 151. Run the listing, and then press any key. A and C\$ both vanish.

Look at Line 150. We use the LINE statement found there to paint over (BF) A\$'s location in the the background color, PRESET. The starting coordinates are found in Line 100. Remember that when drawing each print, we started in the left corner. To find the ending coordinates, consider the left corner's coordinates (0,0). Next, multiply each element in our shoe size (8,20) by two. The results are 16 and 40. Because the print is on the right (or positive) side of our screen, add +16 to the horizontal coordinate (128) for a total of 144, and add +40 to the vertical coordinate (96) for a total of 146. This gives us the

closing coordinates (144,146). The invisible box that we created in Line 150 covers A<sup>\$</sup>. This is one way to erase the footprint.

Line 151 completes the same process for C<sup>\$</sup>. Just substitute the coordinates (6,15) for (8,20) and follow the same steps. (No pun intended.)

Enter lines 200, 201 and 210. Line 200 moves the woman's right footprint up an arbitrary number of units (-40) on the vertical axis; Line 201 completes the same move for the man's right footprint. Neither line causes the prints to move horizontally.

The next movement will bring the man's right foot up, next to the left foot, and move the right foot to the right.

Enter Line 250 and run the program. D\$, the woman's left footprint, was erased. (I lost track of feet at this point and began tacking on REM statements at the end of the program lines. Some of the remarks may be incorrect, but it's a confusing program.) Line 251 will place the woman's left footprint (D\$) next to the right footprint. Enter that line and run the program. Lines 260 and 261 do the same thing to the man's footprints. Enter these lines and run the program.

This dance position is temporary; both B\$ and D\$ will move to the right. To indicate this, we will enter Line 262, which adds a short pause at this point. (Don't bother to run the program at this point; it would be a waste of time.)

For our next step, we must erase D<sup>5</sup>. This time, let's use a DRAW statement to erase the print and compare the results with those of a LINE statement. After all, there's more than one way to do anything. Right?

Enter Line 300. Compare this line to Line 251 by first listing and then entering each line. Line 251 (which placed D\$ in its last position) is copied into Line 300. We will copy the line exactly *except* that we will change Color 1 to Color 0 in three places. When you run Line 300, DRAW will paint over Line 251 in the background color, making the print disappear.

This method seems simpler than the line method. (Can yoù guess which method I prefer?) To avoid confusion, let's add ON and OFF as REM statements to the end of multiple-program DRAW lines.

Line 301 will move D\$ to the right 40 units on the horizontal axis. The print's position on the vertical axis is unaffected. Enter line 301 and run it a few times. Next enter lines 310, 320 and 340. B\$ has been erased and moved under D\$. (B\$, the man's right foot, moved 42 units to the right in order to be centered under D\$.) Now run the listing.

Next we must erase C and A and move them next to D and B respectively. To do this, enter lines 350, 351, 400, 401 and 410. Both C and A were erased in lines 350 and 351, and moved to the new location in lines 400 and 401. Moving the two prints simultaneously makes the action smoother.

Congratulations! Your footprints have just completed one-half of the boxstep. Finish entering the listing. To get the full benefit of the tutorial, enter and run the lines of the listing one at a time. This will help you to fully understand this animation technique.

Look at Line 750. At this point, we have returned to our original print positions. In order to have a smooth rerun, go to the location that erases and relocates A<sup>\$</sup>. If you change Line 750 to GDTD 100 instead of GDTD 150 and run the listing, a jerking pause and misplaced foot (D<sup>\$</sup>) appear. These problems are not seen when Line 750 reads GDTD 150. This would be a good time to debug this minor problem, but, if you're like me, you won't worry about it.

This was the step-through version of our program. To view the animated version, add the following GOSUB routine:

2000 FOR Z+1 TO 1000: NEXT: RETURN

Edit lines 140, 210, 340, 410, 470 and 610 to read:

GOSUB2000

Edit Line 750 to read:

GOSUB2000:GOTO150

Run the listing and then press BREAK.

You can give your dancers a beat of sorts by inserting the following line at the beginning of the program:

#### 50UND100,2

When you run the program, you will see that the movement now seems a little jerky. Just change the pause count in Line 2000 to 500 instead of 1000. Now, if you want to see see your dancers *really* move, change the pause count to 1, and mask lines 262 and 609. Now run the listing.

Now you know *one* way to animate. The program looks pretty good this way. The SOUND statement acts as a

## A CoCo Christmas

T'was the night before Christmas, And all through the house Not a peripheral was active, Not even the mouse.

The disk drives were quiet, The keyboard was still, On the printer and modem Activity was nil.

The lights were shut off, The power shut down, The computer looked lonely For there was no one around.

So for the Color Computer, This night was no fun. CoCo didn't like sitting With no programs to run.

Then the next morning, The lights were turned on. In rushed the children, The silence was gone.

On went the power, Which turned on the rest. The Color Computer Was now at its best.

Then from that room Such sounds did arise, Of young children's laughter And exclamatory cries.

The monitor shone, With colors so true. The reds were so red, And the blues were true blue.

The Color Computer Ran on through the day, But soon came the time To put it away.

So off went the power, And off went the light, So to you from the CoCo — Have a wonderful night.

> Ken Murray Cornwall, Ont.

#### CBASIC III EDITOR/COMPILER

The ULTIMATE Color Computer III BASIC COMPILER!!!

CBASIC III EDITOR/COMPILER In ULTIMATE Color Computer III BASIC COMPILER!!! If you want to write fast efficient machine language programs and you don't want to spend the next few years trying to learn how to write them in Assembly language or with a cheap compiler, then CBASIC III is the answer!!! CBASIC III is the only fully integrated Basic Compiler and Program Editing System available for the Color Computer 3. It will allow you to take full advantage of all the capabilities available in your CoCo-3 including \$12K RAM, without having to spend years trying to learn assembly language programming. CBASIC III allows you to create, edit and convert programs from a language you are already familiar with Enhanced Disk Color Basic, into fast efficient machine language programs easily and quickly. CBASIC III supports all the enhanced hardware available in the CoCo-3, including Hi-Res Graphics, & Sereen displays, Extended Memory and Interrupts (Keyboard, Timer, Serial & Clock). We even added advanced commands not available in Basic to give you a level of control only avialable to very advanced Machine Language Programmers. Plus we made it exceptionally easy to use, not like some other compilers. CBASIC III is the inclined lies and casics compiler available for the Color Computer II. The Machine Language programmer. You can write programs without having to worv about the Stack. DP Register, memory allocations and so on, because CBASIC III will handle it for you automatically. For Advanced users, CBASIC III will et you control every available in Direct access files, Tape, Printer and Streen I/O. It support Disk Sequential and Direct access files, Tape, Printer and Streen I/O. It supports ALL the High and Low Resolution Graphics, Sound, Play and String Operations available in Enhanced Color Basic, including Graphics H/GET, H/Put, H/Play and H/DRAW, all with 99.9% syntax compatibility. CBASIC III also supports the built in Serial I/O port with separate programmable prINT, NPUT, INKEY, GETCHAR and

and single or double bytes.

CBASIC has its own completely integrated Basic Program Editor which allows you to load, edit or create programs for the compiler. It is a full featured editor designed specifically for writing Basic programs. It has block move and copy, program renumbering, automatic line number generation, screen editing, printer control and much more.

control and much more. The documentation provided with CBASIC III is an 8 1/2 by 11 Spiral Bound book which contains approximatly 120 pages of real information. We went to great lengths to provide a manual that is not only easy to use and understand, but complete and comprehensive enough for even the most sophisticated user. CBASIC III is the most expensive Color Basic Compiler on the market, and well worth the investment. You can buy a less expensive compiler for your CoCo-3, and then find out how difficult it is to use, or how limited its features are. Then you'll wish you had bought CBASIC III in the first place. Dollar for dollar, CBASIC III gives you more than any other compiler available. If you can find a better CoCo-3 Basic Compiler the buy it!!!

Requires 128K & Disk \$149.00

DATAPACK III PLUS V1.1 SUPER SMART TERMINAL PROGRAM AUTOPILOT & AUTO-LOG PROCESSORS X-MODEM DIRECT DISK FILE TRANSFER VT-100 & VT-52 TERMINAL EMULATION

VT-100 & VT-52 TERMINAL EMULATION No lost data even at 2400 Baud on the COCO-3 Serial I/O port. 8 Display Formats, 32/40/64/80 columns at 192 or 225 Res. 50K Text Buffer when using the Hi-Res Text Display & Disk. ASCII & BINARY disk file transfer support via XMODEM. Directly record receive data to a disk file (Data Logging). VT-100 terminal emulation for VAX, UNIX and other systems. VT-100/52 cursor keys, position, insert/delete, PF & Alt. keys. Programmable Word Length, Parity, Stop Bits and baud rates. Complete Full and Half Duplex operation, with no garbled data. 9 Variable length, Programmable Macro Key buffers. Programmable Vorther rates from 110 to 9600 baud. Send Files directly from the Buffer, Macro Keys or Disk. Display on Screen or Print the contents of the Buffer. Freeze Display & Review information On Line with no data loss. Built in Command Menu (Help) Display. Built in Command Menu (Help) Display. Supports: R.S. Modem-Pak & Deluxe RS-232 Pak, even with Disk. Requires 128K & Disk, \$59.95

## EDT/ASM III

#### **128/512K DISK EDITOR ASSEMBLER**

**128/512K DISK EDITOR ASSEMBLER** EDT/ASM III is a Disk based co-resident Text Editor & Assembler. It is designed to take advantage of the new features available in the CoCo-3 with either 128K or 512K of memory. It has 8 display formats from 32/40/64/80 columns by 24 lines in 192 or 225 Resolution, so you use the best display mode whether you are using an RGB or Composite monitor or even a TV for your display. Plus you can select any foreground or background colors or even monochrome display modes. It will even support 512K by adding an automatic 2 drive Ultra Fast Ramdisk for lightning fast assembly of program source code larger than memory. There is also a free standing ML Debug Monitor, to help you debug your assembled programs. EDT/ASM III has the most powerful, easy to use Text Editor available in any Editor/Assembler package for the Color Computer. • Supports Local and Global string search and/or replace. • Full Screen line editing with immediate line update. • Easy to use Single keystroke editing commands. • Load & Save standard ASCII formatted file formats. • Block Move & Copy, Insert, Delete, Overtype.

- Load & Save standard ASCII formatted file formats.
  Block Move & Copy, Insert, Delete, Overtype.
  Create and Edit files larger than memory.
  The Assembler portion of EDT/ASM III features include:
  Supports the full 6809 instruction set & cross assembles 6800 code.
  Supports Conditional IF/THEN/ELSE assembly.
  Supports Disk Library file (include) up to 9 levels deep.
  Supports standard Motorola assembler directives.
  Allows multiple values for FCB & FDB directives (unlike R.S. EDT/ASM) Allows assembly from the Editor Buffer, Disk or both.

#### Requires 128K & Disk \$59.95

#### TEXTPRO IV

#### "The ADVANCED COCO-3 Word Processing System"

- 9 Hi-Res Displays from 58 to 212 columns by 24 lines in 225 Res.
  On Screen Display of Bold, Italic, Underline & Double Width print.
  Up to 8 Proportional Character Sets Supported with Justification.
  Up to 80 Programmable Function Keys & Loadable Function key sets.

- Up to 80 Programmable Function Keys & Loadable Function key sets
  Fully Buffered keyboard accepts data even duiring disk access.
  Autoexecute Startup files for easy printer & system configuration.
  8 Pre-Defined Printer function commands & 10 Programmable ones.
  Supports Library files for unlimited printing & configurations.
  Disk file record access for Mail Merge & Boiler Plate printing.
  Completely Automatic Justification, Centering, Flush left & right.
  Change indents, margins, line length, etc. anytime in the text.
  Create and Edit files larger than memory, up to a full disk.
  Easily imbed any number of printer format and control codes.
  Built in Ultra Fast 2 drive RAMDISK for 512K support.
  TEXTPRO IV is the most advanced processing system available.

<sup>6</sup> Built in Ultra Fast 2 drive RAMDISK for 512K support. TEXTPRO IV is the most advanced word processing system available for the COCO-3, designed for speed, Rexability and extensive document processing. It is not like most of the other word processing programs available for the Color computer. If you are looking for a simple word processor to write letters or other short documents, and never expect to use multiple fonts or proportional spacing, then most likely you'll be better off with one of the other simpler word processors. But, if you want a powerful word processor with extensive document formatting problems and letter writing, then TEXTPRO IV is what your looking for. It works in a totally different way than most word processing programs. It uses simple 2 problems and letter writing, then TEXTPRO IV is what your looking for. I works in a totally different way than most word processing programs. It uses simple 2 character abbreviations of words or phrases for commands and formatting information that you imbed directly in your text. There are over 70 different formatting commands you can use without ever leaving the text your working on. There are no time consuming, and often frustrating menu chases, you are in total control at all times. You can see what the formatted document will look like before a single word is ever printed on your printer. Including margins, headers, footers, page numbers, page breaks, column formatting, justification, and Bold, Italic, Underline, Double Width, Superscript and Subscript characters right on the screen. screen

TEXTPRO IV can even support LASER PRINTERS with proportional fonts, take a good look at this AD? It was done with TEXTPRO IV on an OKIDATA LASERLINE-6 laser printer!!! All the characters sets used on this AD are proportional spaced characters, all centering, justification, and text printing was performed automatically by TEXTPRO IV.

#### Requires 128K & Disk \$89.95

#### HI-RES III Screen Commander

#### The DISPLAY you wanted but didn't get on your CoCo-3

- S4 Different Character Sizes available from 14 to 212 cpl.
  Bold, Italic, Underline, Subscript, Superscript and Plain character styles.
  Double Width, Double Height and Quad width characters.
  Scroll Protect form 1 to 23 lines on the screen.
  Mixed Text & Graphics in HSCREEN 3 mode.
  PRINT @ is available in all character sizes & styles.

- Programmable Automatic Kayarete Sizes & Siyes.
  Programmable Automatic Kay repeat for fast editing.
  Full Control Code Keyboard supported.
  Selectable Character & Background color.
  Uses only 4K of Extended (2nd 64K) or Basic RAM.
  Written in Ultra Fast Machine Language.

HI-RES III will improve the standard display capabilities of the Color Computer 3, even the 40 and 80 column displays have several features missing. For example, you can't use PRINT @ or have different character sizes on the same screen, even when mixing text and graphics with the HPRINT command. Hi-RES III can give you the kind of display you always dreamed about having on your CoCo-3, with a wide variety of display options that you can easily use with your

HI-RES III is totally compatible with Enhanced Color Basic and its operation is invisible to Basic. It simply replaces the normal screen display with an extremely versatile display package. With the full control code keyboard, you can control many of HI-RES III extended functions with just a couple of simple keystrokes.

#### Requires 128K Tape or Disk \$34.95

512K RAMDISK & MEMORY TESTER

RAMDISK is an ALL Machine Language program that will give you 2 ULTRA High Speed Ram Disks in you CoCo-3. It does not need or require the OS-9 operating system. It works with R.S. DOS V1.0 or V1.1 and it is completely compatible with Enhanced Color Disk Basic! Plus it allows your CoCo-3 to run at double speed all the time even for floppy disk access!!! It will not disappear when you press reset like some other ramdisk programs. The MEMORY tester is a fast ML program to test the 512K ram. It performs several bit tests as well as an address test so you know that your 512K of memory is working perfectly.

#### Requires 512K & Disk \$19.95

## "The SOURCE III" DISASSEMBLER & SOURCE CODE GENERATOR

The SOURCE III will allow you to easily Disassemble Color Computer machine language programs Directly from Disk and generate beautiful, Assembler compatible Source code.

- compatible Source code.
  Automatic label generation and allows specifying FCB, FDB and FCC areas.
  Disassemble programs Directly from disk, unlike other disassemblers.
  Automatically locates Begin, End and Execution address.
  Output Disassembled listing with labels to the Printer, Screen or both.
  Generates Assembler source files directly to disk or printer.
  Built in Hex/Ascii dump/display to locate FCB, FCC & FDB areas.
  8 Selectable Display formats 32/40/64/80 columns in 192 or 225 Res.
  8 Selectable Foreground & Background colors & Printer Baud rates.
  Built in Disk Directory an Kill file commands.
  Menu display with single key commands for smooth, Easy operation.
  Written in Ultra Fast Machine Language.

#### Requires 128K & Disk \$49.95

To order products by mail, send check or money order for the amount of purchase, plus \$3.00 for shipping & handling to the address below. To Order by VISA, MASTERCARD or COD call us at (702) 452-0632 (Monday thru Saturday, 8am to 5pm PST) CER-COMP LTD.

5566 Ricochet Avenue

Las Vegas, Nevada 89110

## "Window Master"



#### Screen Display Fonts

Window Master supports up to 54 different character sizes on the screen with 5 different character styles. You can have Bold, Italic, Underlined, Super-Script, Sub-script or Plain character styles or any combination of them in any character size. You can also change the text color and background at any time to get really colorful displays.

#### **Fully Basic Compatible**

Window Master is fully compatible with Enhanced Color Disk basic with over 50 Commands & functions added to fully support the Point & Click Window System. Window Master does not take any memory away from Basic, so you still have all the Basic Program memory available.

#### **Hi-Resolution** Displays

Window Master uses the full potential of the Color Computer 3 display by using the 225 vertical resolution display modes instead of the 192 or 200 resolution modes like most other programs. It uses either the 320/16 color mode or the 640/4 color display to give you the best display resolution possible, and can be switched to either mode at any time.

#### **Mixed Text & Graphics**

Window Master fully supports both Text & Graphics displays and even has a Graphics Pen that can be used with HLINE, HCIRCLE, HSET and more. You can change the Pen width & depth and turn it on or off with simple commands. We also added Enhanced Graphics Attributes that allow graphics statements to use And, Or, Xor and Copy modes to display graphic information. With the Graphics enhancements added by Window Master, you could write a "COCOMAX" type program in Basic! In fact we provide a small graphics demo program written in Basic.

#### **Event Processing**

Window Master adds a powerful new programming feature to Basic that enables you to do "Real Time" Programming in Basic. It's called Event Trapping, and it allows a program to detect and respond to certain "events" as they occur. You can trap Dialog activity, Time passage, Menu Selections, Keyboard activity and Mouse Activity with simple On Gosub statements, and when the specified event occurs, program control is automatically routed to the event handling routine, just like a Basic Gosub. After servicing the event, the sub-routine executes a Return statement and the program resumes execution at the statement where the event occured.

#### **Enhanced Editing Features**

Window Master adds an enhanced editor to Basic that allows you to see what you edit. It allows you to insert & delete by character or word, move left or right a word or character at a time, move to begin or end of line. toggle automatic insert on/off or just type over to replace characters. The editor can also recall the last line entered or edited with a single key stroke. You can even change the line number in line to copy it to a new location in the program.

#### Window Master Features

#### **Multiple Windows**

Window Master supports multiple window displays with up to a maximum of 31 windows on the screen. Overlapping windows are supported, and any window can be made active or brought to the top of the screen. Windows can be picked up and moved anywhere on the screen with the mouse. There are 6 different Window styles to choose from and the window text, border and background color is selectable.

#### **Pull Down Menus**

Menus are completely programmable with up to 16 menus available. They can be added or deleted at any time in a program. Menu items can be enabled, disabled, checked or cleared easily under program control. Menu selection is automatically handled by Window Master & all you have to do is read a function variable to find out which menu was selected.

#### **Buttons, Icons & Edit Fields**

Each Window can have up to 128 buttons, Icons or Edit fields active, if you can fit that many. Buttons, Icons and Edit field selection is handled automatically by Window Master when the mouse is clicked on one. All you have to do is read a Dialog function to find out which Button, Icon, or Edit field was selected, its very simple.

#### Mouse & Keyboard Functions

Window Master automatically handles the Mouse pointer movement, display and button clicks. It will tell you the current screen coordinate, the local window coordinate, window number the mouse is in, the number of times the button was pressed, which window number it was clicked in and more. The Keyboard is completely buffered, and supports up to 80 programmable Function keys that can contain any kind of information or command sequences you can imagine. You can load and save function keys for different tasks. The "Ctrl" key is supported so that you have a full control code keyboard available.

#### **Window Master Applications**

Window Master pushs the Color Computer 3 far beyond its normal capabilities, into the world of a "User Friendly" operating enviornment. We are already planning several new programs for use with Window Master. So you don't have to worry about having to write all your own programs. And don't forget that many existing Basic and M.L. programs will run under Window Master with little or no changes. The Possibilities for Application programs are endless: Spread Sheets, Word Processing, Communications, Education, Games, Graphic Design, Desk Top Publishing and on and on.

#### Hardware Requirements

Window Master requires 512K of memory, at least 1 Disk Drive, a Hi-Res Joystick Interface and a Mouse or Joystick.

#### **Technical Assistance**

If you run into difficulty trying to use some of Window Master's features, we will be happy to assist you in any way possible. You can write to us at the address below or call us between 10am and 2pm Pacific Standard Time for a more timely response. Sorry, no collect calls will be accepted.

#### **Ordering Information**

To order WINDOW MASTER by mail, send check or money order for \$69.95, plus \$3.00 for shipping & handling to the address below. To order by VISA, MASTERCARD or COD call us at (702)-452-0632 (Monday thru Saturday, 8am to 5pm PST)

> CER-COMP Ltd. 5566 Ricochet Avenue Las Vegas, Nevada 89110 (702)-452-0632

pause. Now, if you take out all the GDSUB lines and leave lines 262 and 609 masked, it should go even faster.

Next, let's change Line 10 to SCREEN, 1 to add color to the dance. (This looks terrible to me, but beauty is in the eye of the beholder.) Now, if you want to see something odd, change Line 10 to PMDDE3, 1, etc., and run. Try to figure out what is what.

Ready to go nuts? Let's change Line 10 further. Change PCLS to PCLS2 and run the listing.

Something is wrong here. The first thing you will want to do is to change it back. Wrong! The way to tame CoCo

is to study mistakes. After all, you made the mistake - not CoCo. Learn from these surprises. Try to figure out what is causing this mistake. You never know what CoCo might reveal to you.

I have barely opened the lid to Pandora's Box. For now, forget about it. As you continue your studies, you will move closer and closer to CoCo's very soul. You will be on the threshold of an interesting learning experience.

I recommend that you keep an open and inquiring mind. Study all mistakes and odd occurrences that you encounter with CoCo. Never dismiss them by pressing BREAK or typing NEW without trying to determine what they signify. They might be useful to you. Some things you learn might be useless or be filed away for future reference. Some may be incorporated into your expanding storehouse of knowledge. Be curious. Investigate every mistake and try to learn from it.

Modify this program in any way you want. This is a good place for me to leave you. You have achieved a certain degree of animation by using DRAW statements. (Do you want to guess what our next tutorial will cover?)

6

The listing:	35ø DRAW"CØBM13ø,16"+C\$:PAINT(13 7,18),ø,ø'WROUT
Ø 'LISTING1	351 DRAW"CØBM128,56"+A\$:PAINT(13
1Ø PMODE4,1:PCLS:SCREEN1,Ø	6,92),Ø,Ø'MLOUT
2Ø A\$="BR3R2FM+2,6DG3M+1,4DNL4D3	4ØØ DRAW"CIBM17Ø,56"+A\$:PAINT(17
GL2HU4M-2,-6U2M+2,-6EBR7"	8,92),1,1'MLON
3Ø B\$="BR3R2FM+2,6D2M-2,6DNL4D3G	4Ø1 DRAW"BM172,16"+C\$:PAINT(179,
L2HU4M+1,-4H3UM+2,-6E"	18),1,1'WRON
4Ø C\$="BR3RFDNL3D2M-1,3M+2,4M-2,	41ø EXEC44539
4L2M-2,-5UM+2,-4U4EBR5"	45ø DRAW"CØBM19ø,56"+B\$:PAINT(19
5Ø D\$="BR2RFDNL3D3M+2,4DM-2,5L2M	8,92),Ø,Ø'MROUT
-2,-4M+2,-4M-1,-3U3E"	451 DRAW"C1BM19Ø,96"+B\$:PAINT(19
100 DRAW"S8C1BM128,96"+A\$:PAINT(	8,132),1,1'MRON
136,132),1,1	46ø DRAW"CØBM188,16"+D\$:PAINT(19
1Ø1 DRAWB\$:PAINT(156,132),1,1	3,18),Ø,Ø'WLOUT
102 DRAW"BM130,56"+C\$:PAINT(137,	461 DRAW"C1BM188,56"+D\$:PAINT(19
58),1,1	3,58),1,1
1Ø3 DRAWD\$:PAINT(15Ø,58),1,1	47ø EXEC44539
14Ø EXEC44539	5øø DRAW"CØBM17ø,56"+A\$:PAINT(17
15ø LINE(128,96)-(144,146), PRESE	8,92),Ø,Ø'MLOUT
T,BF	5Ø1 DRAW"C1BM17Ø,96"+A\$:PAINT(17
151 LINE(13Ø,56)-(144,96),PRESET	8,132),1,1'MLON
,BF	51Ø DRAW"CØBM172,16"+C\$:PAINT(17
2ØØ DRAW"CIBM13Ø,16"+C\$:PAINT(13	7,18),Ø,Ø'MLOUT
7,18),1,1	511 DRAW"C1BM172, 56"+C\$: PAINT(17
2Ø1 DRAW"BM128,56"+A\$:PAINT(136,	7,58),1,1
94),1,1	55ø DRAW"CØBM17ø,96"+A\$:PAINT(17
21Ø EXEC44539	8,132),Ø,Ø'MLOUT
25Ø LINE(146,56)-(164,92), PRESET	551 DRAW"CØBM172,56"+C\$:PAINT(17
, BF'WL	7,58),Ø,Ø'WRØUT
251 DRAW"C1BM148,16"+D\$:PAINT(15	6ØØ DRAW"C1BM128,96"+A\$:PAINT(13
3,18),1,1'WL	6,132),1,1'MLØN
26Ø LINE(148,96)-(164,136),PRESE	6Ø1 DRAW"C1BM13Ø,56"+C\$:PAINT(13
T,BF'MR	5,58),1,1'WRON
261 DRAW"C1BM148,56"+B\$:PAINT(15	6Ø9 FORQ=1TO1ØØ:NEXT
6,92),1,1'MR	61Ø EXEC44539
262 FOR Q=1TO1ØØ:NEXT	65Ø DRAW"CØBM19Ø,96"+B\$:PAINT(19
3ØØ DRAW"CØBM148,16"+D\$:PAINT(15	8,132),Ø,Ø'MROUT
3,18),Ø,Ø'WLOUT	651 DRAW"CØBM188,56"+D\$:PAINT(19
3Ø1 DRAW"C1BM188,16"+D\$:PAINT(19	5,58),Ø,Ø
3,18),1,1'WLON	7ØØ DRAW"C1BM148,96"+B\$:PAINT(15
31Ø DRAW"CØBM148,56"+B\$:PAINT(15	6,132),1,1'MRON
6,92),Ø,Ø'MROUT	7Ø1 DRAW"C1BM148,56"+D\$:PAINT(15
32Ø DRAW"C1BM19Ø,56"+B\$:PAINT(19	5,58),1,1'WLON 75Ø EXEC44539:GOTO15Ø
8,92),1,1'MRON 34Ø EXEC44539	IØØ GOTO IØØØ

# DIGISECTOR DS-69B VIDEO VIDEO DIGITIZER FOR THE COCO 3

# SUPERUTION !!! RESOLUTION !!!



COCO 3 SCREEN

#### **USE YOUR COCO 3 TO ITS FULL POTENTIAL!**

Use The Micro Works' DIGISECTOR<sup>™</sup> DS-69 or DS-69B and your COCO 3's high resolution graphics to capture and display television pictures from your VCR or video camera. The DIGISECTOR<sup>™</sup> systems are the only COCO video digitizers available that accurately capture and reproduce the subtle shades of gray in TV pictures!

- COLOR: Add color to your screen for dramatic special effects.
- HIGH RESOLUTION: 256 by 256 spatial resolution.
- PRECISION: 64 levels of grey scale.
- SPEED! 8 images per second on DS-69B, 2 images per second DS-69.
- COMPACTNESS: Self contained in a plug-in Rompack.
- EASY TO USE: Software on disk will get you up and running fast!
- COMPATIBLE: Use with a black and white or color camera, a VCR or tuner.
- INEXPENSIVE: Our low price puts this within everyone's reach.

#### **POWERFUL C-SEE 3.3 SOFTWARE**

This menu-driven software will provide 5 and 16 shades of gray to the screen and to the printer with simple joystick control of brightness and contrast. Pictures taken by the DIGISECTOR™ may be saved on disk by C-SEE 3.3 and then edited by our



optional MAGIGRAPH, or by COCO MAX or GRAPHICOM. This versatile new software is included in both DIGISECTORS™

DS-69B and C-SEE 3.3	
DS-69 and C-SEE 3.3	

\$149.95 \$ 99.95

#### TRADE IN YOUR OLD DIGISECTOR

If you already have one of The Micro Works' DS-69 or DS-69A DIGISECTORS<sup>™</sup>, you may return it to us and we will upgrade your unit to a DS-69B.

UPGRADE DS-69A to DS-69B	\$49.95
UPGRADE DS-69 to DS-69B	\$69.95

The DS-69B comes with a one year warranty. Cameras and other accessories are available from The Micro Works. DS-88 version available for IBM PC.

#### NO RISK GUARANTEE

If you are not completely satisfied with the performance of your new DS-69B, you may return it, undamaged, within ten days for a full refund of the purchase price. We'll even pay the return shipping. If you can get any of our competitors to give you the same guarantee, buy both and return the one you don't like. We know which one you'll keep.



Purveyors of Fine Video Digitizers Since 1977.

Feature

CoCo 3 Disk

Get more memory from your CoCo 3 without disconnecting your disk drive

# What Disk Drive?

## **By Jeremy Spiller**

fter the publication of *DiskOff* for the CoCo 1 and 2 (July '88, Page 118), I received a number of requests for a version compatible with the CoCo 3. Because of these requests, I created *DiskOff 3*, which works essentially the same as my original version.

DiskOff 3 is a machine language program that makes your CoCo 3 think no disk drive is plugged in, even though it is. You may wonder why anyone would want to do such a thing. Even though your machine came with 128K of memory, Disk BASIC can handle a range of only 64K. As soon as you power up with a disk controller in place, Disk BASIC rearranges the available memory and gives itself 2,048 bytes of memory to use for its own housekeeping activities. This 2K of memory is no longer available for the care and feeding of your BASIC program. While most BASIC programs are short enough to run in the machine with the disk drive plugged in, many excellent programs

Jeremy Spiller is a high school student who has been programming his CoCo for over three years. He learned the information needed for this program by disassembling parts of ROM. are too long.

So what? Why not just disconnect the disk drive and load the program off tape? Well, if you're like me, once you buy a disk drive, you don't *want* to disconnect it and load off tape. Remember all those IO errors? Remember how *long* it takes to load a long BASIC program? It would be so much easier if you could load your program off disk and then magically rearrange memory to make the missing 2K available to run your program. That's what *Disk Off 3* does.

To use my program, transfer your long program from tape to disk. You may have to type PCLEAR 1 before you CLDAD it. While your long program may not *run* with the disk drive connected, it should fit into the computer with the drive in place. After CLDADing your program, save it to disk as usual.

Now, enter *DiskOff 3* and save it to disk. When you run *DiskOff 3*, you are asked for the name of the file you want to load from disk. At the prompt, type the name of the program and press ENTER. The disk drive will spin one last time as it loads your BASIC program into memory. When the cursor returns, the computer will think the disk drive is no longer connected. You may list, run or modify the program, and everything should work as if you loaded the program off tape without the disk drive in place.

Note that at this point, if you type a Disk Extended BASIC command like LOAD or SAVE from the keyboard, you will get a syntax error message. The computer simply doesn't speak Disk BASIC any more.

One very important note: If you use Disk Off 3 to load from disk a program that includes Disk BASIC commands (LOAD, SAVE, MERGE, DSKINI, COPY etc.), and then try to list it, the computer will crash. This is not a Disk Off 3 problem. It involves the way that BASIC was written for the CoCo 3. Now that the computer doesn't speak Disk BASIC anymore, running into a token for a Disk command gives the computer a nervous breakdown. This shouldn't be a problem with any program written to be used without a disk drive.

When entering the program, note that the string D<sup>\$\$</sup> in lines 30 and 35 must be entered exactly as printed or the program will not work. These lines do not contain the letter O. If the character looks like 0, then it is a zero. Also, be careful not to confuse the characters F and E. Line 42 contains a checksum. If

you make any errors in typing, *DiskOff* 3 tells you, so make sure you enter Line 42 correctly. The best way to double check your code if you get a checksum error is to have a friend read it from the magazine one character at a time while you check each character in your code.

Enjoy your added memory. Use it to create and save longer, more interesting programs on disk for your CoCo 3. (Questions or comments about the program may be directed to the author at RFD 1, P.O. Box 109, Townsend, MA 01469. Please include an SASE when requesting a reply.)

The listing: DISKOFF3

<u>]</u> ************************************
2 '* DISKOFF3 (COCO 3 ONLY) *
3 '* BY JEREMY SPILLER *
4 '* 1988 *
5 *********
6 1
1Ø CLS:CLEAR 1ØØØ:PRINT"THIS PRO
GRAM WILL ALLOW YOU TO LOAD AND
RUN PROGRAMS OFF YOUR DISK DRI
VE WHICH NORMALLY CANNOTBE RUN W
ITH THE DISK CONTROLLER PLUGGED
IN. (COCO 3 ONLY!)"
20 PRINT@204, "thinking"
3Ø D\$="81ØD27761A5Ø8EFF98CCCE34A
718E7ØA7FFFDE8ECØØØCE4ØØØ5F8D578
D558D538D51CCØE33FD41A87F41287FF

EEDØF717E4Ø3F7FCØØØ8EØFØØCE8ØE8C 6518D33CEE2F8C61D8D2CCCØE5ØFD8ØB E7EAØ275F9E191F123ØØ4A68Ø26FC5D2 6Ø3AFA45CA68426FØ3ØØ29F" 35 D\$=D\$+"1B9F1D9F1F7FFF4Ø7EAØE2

A68ØA7CØ5A26F939" 4Ø C=Ø:FOR X=1 TO LEN(D\$)/2:A=VA L("&H"+MID\$(D\$,X\*2-1,2)):POKE &H DFF+X,A:C=C+A:NEXT

42 IF C<>14599 THEN PRINT "CHECK SUM ERROR, CHECK DATA!":STOP

45 A\$="YOU ARE NOW IN EXTENDED B ASIC WITH YOUR PROGRAM IN MEMO RY.":A\$=A\$+STRING\$(113-LEN(A\$),3 2):FOR X=1 TO LEN(A\$):POKE X+&HE FF,ASC(MID\$(A\$,X,1)):NEXT 5Ø FOR X=1 TO 2Ø:PRINTCHR\$(8);:N EXT:PRINT:INPUT"ENTER PROGRAM NA ME":A\$\*POKE 25 30\*POKE \$H168 5HE

EXT: PRINT: INPUT"ENTER PROGRAM NA ME";A\$:POKE 25,3Ø:POKE &H168,&HE :POKE &H169,Ø:LOAD A\$

> Art Deli (440 Pix on 10 Disks) - \$99.95 Art Deli II (220 Pix on 5 Disks) - \$49.95

# Holiday Specials

Gauntlet - \$28.95

Sixdrive - \$19.95

Max 10 - \$79.95

Special - Bare SSDD Half Height Drives - \$69.95 Drive 1 Upgrades (26-3129 or 3131) - \$99.95 2 Drive System\* (2 DSDD, 6ms) - \$299.95 Drive 0 - SSDD Full Height\* - \$199.95 Drive 1 - SSDD Full Height\* - \$125.95 COCO 1 & 2 64K Upgrade - \$19.95 COCO 3 512K Upgrade - \$189.95 Disto Controller - \$99.95 Serial to Parallel Interface \$54.95

\*Drive System furnished with Disto Controller FKEYS III - \$19.95 Coco Max III - \$79.95

Pyramix - \$24.95

MAX Templates - \$9.95

Kung Fu Dude - \$24.95

Dragon Blade - \$19.95

Telewriter 64 - \$59.95

Coco in Stitch Patterns - \$3.95

ADOS - \$29.95 ADOS 3 - \$ 39.95

6

All Drives carry a 90 Day Warranty.

5512 Poplar Ave. Memphis, TN 38119 901-761-4565

Add \$4.90 for Shipping and Handling. Visa, Master Card, and Money Orders Accepted. Allow 3 Weeks for Personal Checks. NO CODS. Orders Outside 48 States please double Shipping Charge. Prices may change without notice.

#### Education Notes

16K ECB

This month's program presents a working alarm clock. Alarm Clock can serve two purposes. First, it can present to the child (or adult) a real use for your computer. The program can indeed be used as an alarm clock to remind you to perform some task such as turning off the stove in your kitchen or stopping the silent reading session in the classroom.

Second, and more importantly, it can be used as a math device for reinforcing the skill of telling time. The program asks the student to tell the computer the correct time and to ring the alarm in a certain number of minutes. With the help of a teacher or parent, a child can use this program to learn the computing of alarm time. Questions like "If it is 2:30 now, what time will it be in 20 (or 30 or 45) minutes?" can be worked out.

The hardest question of this kind usually involves going from a time before the hour to a time past the hour. This time concept involves more than just addition and is often the last to be mastered. Questions that use this time element (i.e., If it is now 12:50, what time will it be in 15 minutes?) can determine whether or not the child understands this concept.

Alarm Clock gives students an opportunity to view the passage of time for

Steve Blyn teaches both exceptional and gifted children, holds two master's degrees and has won awards for the design of programs to aid the handicapped. He owns Computer Island and lives in Staten Island, New York.

This program deals with an alarming problem

# l'ime's UD

#### **By Steve Blyn Rainbow Contributing Editor**

these math examples on their computer screens. The program also allows students to check their computed answer. The manner in which you use this program is yours to choose.

Lines 40 to 70 ask the user to input the current time in hours and minutes. Error-trapping is included here to prevent incorrect responses. We have found that in this type of program, there are always several adventurous students who will attempt to enter examples such as 30:00 or 2:85. These are more harmless mischief or a desire to test the programmer's abilities than actual errors. It is simple to error-trap for both honest and intentional mistakes.

The user is asked to enter on lines 80 to 90 the time at which the alarm should sound. The program asks for a specific number of minutes from the present

time. Although we needed to error-trap this answer also, it was difficult to decide on the time limitations. A student could easily choose to enter 1,000 or 10,000 minutes and probably defeat any normal use of the program. On the other hand, one may want to use this program as an alarm clock for perhaps 480 minutes (8 hours). We settled for time choices ranging from 1 to 200 minutes from the current time. Change the value of Variable A in Line 90 to best suit your needs.

The time that the alarm clock should ring is computed on lines 100 to 120. The computer stores this information as Variable AN. Lines 130 to 250 draw the clock, and compute and print the correct hours, minutes and seconds. Line 260 plays a second ticker and Line 270 is a minute beeper. These sounds are included to make our clock more realistic and to keep the students' attention on the program. You may adjust your volume control or eliminate these two PLAY statements from the program if you want.

The check to determine whether the correct time has been reached is contained on Line 240. When that time arrives, the program branches to the alarm on lines 290 to 320. The alarm will continue until the ENTER key is pressed.

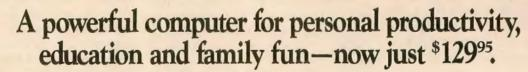
We at Computer Island hope you and your students can make use of this program. We would be grateful to hear of any uses for it that we have not considered. We are always happy to hear from you about your reactions to our programs. See you next month.

```
T
```

he listing: ALARM		8:NEXT T	
10 REM"ALARM C	LOCK"	16Ø POKE 1386,191:POKE1395,191	
	LYN, COMPUTER ISLAN	17Ø PRINT@363,"";:B=INT((TIMER/6	
D, STATEN ISLAN		Ø)+.95)	
	9, "ALARM CLOCK";	18Ø PRINT@363,"";	
	":PRINT@64, "TYPE I	19Ø IF M>59 THEN M=Ø:H=H+1	
N THE HOUR ";:		200 IF H>12 THEN H=1:M=0	
5Ø IF H<1 OR H		21Ø PRINTUSING"##";H;:PRINT":";	
	": PRINT@128, "TYPE	22Ø PRINTUSING"##";M;:PRINT":";	
IN THE MINUTE		23Ø PRINTUSING"##";S;	
7Ø IF M<1 OR M		24Ø IF M=AN THEN 29Ø	
80 PRINT@224,"	": PRINT@192, "HOW	25Ø S=INT(TIMER/6Ø): IF S=6Ø THEN	
	ROM NOW WOULD YOU	S=Ø	
LIKE THE ALARM	TO RING"; : INPUT A	26Ø IF S=B THEN PLAY"O3L2ØØC"	
9Ø IF A<1 OR A	>2ØØ THEN 8Ø	27Ø IF TIMER>36ØØ THEN TIMER=Ø:M	
100 REM"COMPUT		=M+1:PLAY"L5ØG"	
11ø AN=M+A		280 GOTO 170	
120 IF M+A>59	THEN AN=M+A-6Ø	29Ø PLAY"O5L1ØØCEG": PRINT@416, "P	
13Ø TIMER=Ø:RE	M"DRAW THE CLOCK'S	RESS -ENTER- TO TURN OFF ALARM";	
BORDER"		300 IN\$=INKEY\$	
14Ø FOR T=1354	TO 1363: POKE T, 17	31Ø IF INS=CHR\$(13) THEN END	
9:NEXT T		32Ø FOR T=1 TO 3Ø:NEXT T:GOTO 29	
15Ø FOR T=1418	TO 1427: POKE T, 18	ø	6



Save <sup>\$70</sup> on a gift for the whole family.



Internation

Have a colorful Christmas with the advanced Color Computer 3. This powerful computer is perfect for all kinds of applications: word processing, education, entertainment, programming, graphics and more. It's a gift for the whole family.

TANDY Has count monitor on a

Start computing Christmas day. Just attach the Color Computer 3 to your color TV, and you're ready to begin programming in BASIC. Or plug in a Program Pak<sup>™</sup> for instant fun and games, personal finance and many other applications. The Color Computer 3 is compatible with software and accessories designed for our popular Color Computer 2.

Add a monitor for advanced graphics. For razor-sharp color graphics, add our CM-8 high-resolution monitor. With the CM-8, you can achieve up to  $160 \times 192$  or  $320 \times 192$  resolution

#### Tandy Computers: Because there is no better gift value.™

Sale ends 12/24/88. Reg. \$199.95. FD-502 Color Disk #0 reg. \$299.95. Prices apply at Radio Shack Computer Centers and participating stores and dealers. Monitor platform sold separately. graphics using 16 colors, or  $640 \times 192$  with 4 colors.

16: Matalie Justing lan. Justing Vak Mon & Dak

Save on a disk drive. To make the Color Computer 3 even more powerful, add a disk drive, now on sale for just \$199.95. You can store over 156,000 characters of programs and data on 5<sup>1</sup>/4" diskettes.

**Come in today!** The Color Computer 3 offers uncompromising performance at an incredible sale price.



#### Feature

The sixth in a series of tutorials for the beginner to intermediate machine language programmer

## Machine Language Made BASIC Part VI: I Draw the Line

#### By William P. Nee

This article will discuss and use a routine that executes the BASIC LINE command in machine language. The execution of this command will not be faster in machine language than it is in BASIC, since the LINE command itself is a machine language routine whether it is called from a BASIC or a machine language program.

The machine language program, however, will run more quickly than the BASIC program because all addition and subtraction functions use registers A and B rather than FP1 and FP2. Also, the computer does not have to parse (read each character of) the program to check for a wrong command or a syntax error.

Finding the point where a machine language routine stops reading the BASIC program and actually starts executing the command is one of the major difficulties in implementing RDM routines. Sometimes we need to add a small, but necessary, subroutine like the SCALE subroutine in last month's article, because we have skipped a portion of the RDM routine.

Bill Nee bucked the "snowbird" trend by retiring to Wisconsin from a banking career in Florida. He spends the long, cold winters writing programs for his CoCo.

	Subrouti	ine	Description
\$959A TST	LDB \$C2	\$82	foreground color 1 = PSET; 0 = PRESET
BNE	\$95A2		branch if PSET
LDB \$95A2	\$83 STB	\$B4	background color color to use
LDA MUL	#\$55		to fill one byte
STB	\$85	Figure 1	color byte
RTS		rigure 1	

I have included a subroutine at Address \$959A that uses the foreground or background colors to either PSET or PRESET. The subroutine is shown in Figure 1.

The TST command checks the CC register to see whether or not a number is equal to zero, and can also check to see if a signed number is positive or negative. You can then branch accordingly.

This routine works because PRESET works invisibly, like drawing a red line on a red background: It's there; you just can't see it. This subroutine was not part of the PSET routine we used last month, and it is not part of the LINE routine used in this article. We must skip the routine because the program looks at BASIC for the proper syntax during the ROM PSET and LINE routines. Our routine must start after this process.

If you are going to use a lot of color

changes and LINE PRESETs in your program, you may want to include this subroutine just before the LINE routine. However, you may find it easier to enter the proper color number (#\$0, #\$55, #\$AA, or #\$FF) into Location \$B5 prior to the LINE routine. Entering the background color number will PRESET; any other color number will PSET. See what happens if you put color number other than these in Location \$B5.

16K ECB

The BASIC  $\perp$ INE command requires an old  $x_1,y_1$  and a new  $x_2,y_2$ . In machine language, these coordinates are located at the following locations:

Location					
<b>X</b> 1	\$BD/BE				
yı	\$BF/C0				
X2	\$C3/C4				
<b>y</b> 2	\$C5/C6				

These locations are two bytes long, so your program could use registers X or Y as well as registers A or B to load the locations.

Again, we must scale these locations or our program will work only in PMDDE 4. We have already used the routine at \$931D to scale  $x_1,y_1$  at \$BD and \$BF, but to scale  $x_2$  and  $y_2$ , we must load Stack U with the actual location of the  $x_2$  coordinate and perform a JSR \$9320. The entire scaling routine is as follows:

JSR \$931D	scales x1,y1
LDU #\$C3	x <sub>2</sub> starts at
	\$C3
JSR \$9320	scales x <sub>2</sub> ,y <sub>2</sub>

Normally, this routine should be done just before executing the LINE routine at \$94A1. Anything necessary in registers A or B must be saved prior to using the scale routine.

The program in this article is in PMODE 3 and uses all available colors. It draws a line pattern in the following colors and order — cyan, magenta, orange and magenta — on a buff background (Color Set 1). To see Color Set 0, change the '1' in Line 190 to a '0'. Instead of using the subroutine at Address \$959A, the program puts the color number directly into Location \$B5 (lines 210, 420, 630 and 840). When it has done this, press any key to interrupt execution of the program.

Before entering this program, set Location \$FF/100 to #\$2000. This moves the *EDTASM*+ buffer up to Location \$2000, well beyond graphics but below the ORG address of the program. If you run the program from BASIC, clear enough memory by using CLEAR 200, &H3000-1.

(Questions or comments concerning this tutorial may be directed to the author at Route 2, Box 216 C, Mason, WI 54846-9302. Please enclose an SASE when requesting a reply.)

Listing 1: BASLINE		9Ø NEXT
		100 COLOR 8,5
	1Ø PMODE 3,1:PCLS:SCREEN 1,1	11Ø FOR X=Ø TO 92 STEP 4
	2Ø COLOR 6,5	12Ø LINE(36+X,96+X)-(128+X,188-X
	3Ø FOR X=Ø TO 92 STEP 4	), PSET
	4Ø LINE(22Ø-X,96-X)-(128-X,4+X),	13Ø NEXT
	PSET	14Ø COLOR 7,5
	5Ø NEXT	15Ø FOR X=Ø TO 92 STEP 4
	6Ø COLOR 7,5	16Ø LINE(128+X,188-X)-(22Ø-X,96-
	7Ø FOR X=Ø TO 92 STEP 4	X), PSET
	8Ø LINE(128-X,4+X)-(36+X,96+X),P	17Ø NEXT
	SET	180 COTO 180

Listing 2: BINLINE

		ØØ1ØØ * \$FF,	/100=#\$2	øøø	
3000		ØØ11Ø	ORG	\$3000	
3ØØØ C6	Ø3	ØØ12Ø START	LDB	#3	
3ØØ2 BD	9628	ØØ13Ø	JSR	\$9628	
3ØØ5 C6	Ø1	ØØ14Ø	LDB	#1	PAGE 1
3007 BD	9653	ØØ15Ø	JSR	\$9653	
300A BD	9542	ØØ16Ø	JSR	\$9542	PCLS
3ØØD C6	Ø1	ØØ17Ø	LDB	#1	GRAPHICS SCREEN
300F BD	95AA	ØØ18Ø	JSR	\$95AA	
3Ø12 C6	Øl	ØØ19Ø	LDB	#1	COLOR SET 1
3Ø14 BD	9682	ØØ2ØØ	JSR	\$9682	
3Ø17 C6	55	ØØ21Ø COLOR1	LDB	#\$55	CYAN
3Ø19 D7	B5	ØØ22Ø	STB	\$B5	
3Ø1B 5F		ØØ23Ø LINE1	CLRB		
3Ø1C 86	DC	ØØ24Ø LOOP1	LDA	#22Ø	
3Ø1E 17	ØØA7	ØØ25Ø	LBSR	SUBT	
3021 97	BE	ØØ26Ø	STA	\$BE	X1 LOCATION
3023 86	6Ø	ØØ27Ø	LDA	#96	
3025 17	ØØAØ	ØØ28Ø	LBSR	SUBT	
3028 97	CØ .	ØØ29Ø	STA	\$CØ	Y1 LOCATION
3Ø2A 86	8Ø	ØØ3ØØ	LDA	#128	
3Ø2C 17	øø99	ØØ31Ø	LBSR	SUBT	
3Ø2F 97	C4	ØØ32Ø	STA	\$C4	X2 LOCATION
3Ø31 86	ø4	ØØ33Ø	LDA	#4	
3Ø33 17	ØØ97	ØØ34Ø	LBSR	ADN	
3Ø36 97	C6	ØØ35Ø	STA	\$C6	Y2 LOCATION
3Ø38 34	Ø4	ØØ36Ø	PSHS	В	
3Ø3A 17	ØØ95	ØØ37Ø	LBSR	LINE	

	3Ø3D 35	Ø4	ØØ38Ø	PULS	В	
	3Ø3F CB	Ø4	ØØ39Ø	ADDB	#4	
	3Ø41 C1	5C	ØØ4ØØ	CMPB	#92	END OF LINE1 YET?
	3Ø43 23	D7	ØØ41Ø	BLS	LOOP1	
	3Ø45 C6	AA	ØØ42Ø COLOR2	LDB	#\$AA	MAGENTA
	3Ø47 D7	B5	ØØ43Ø	STB	\$B5	MODATA
	3Ø49 5F	55	ØØ44Ø LINE2	CLRB	QD3	
	3Ø4A 86	8Ø	ØØ45Ø LOOP2	LDA	#128	
	3Ø4C 8D	7A	ØØ46Ø	BSR	SUBT	
	3Ø4E 97	BE	ØØ47Ø	STA	\$BE	X1 LOCATION
	3050 86	Ø4	ØØ48Ø	LDA	#4	AT LOOATION
	3Ø52 8D	79	ØØ49Ø	BSR	ADN	
	3054 97	CØ		STA	\$CØ	Y1 LOCATION
	,		ØØ5ØØ 00510	LDA	#36	II LOCATION
	3056 86	24	ØØ51Ø			
	3Ø58 8D	73	ØØ52Ø ØØ52Ø	BSR	ADN	X2 LOCATION
	3Ø5A 97	C4	ØØ53Ø	STA	\$C4	XZ LOCATION
	3050 86	60	ØØ54Ø	LDA	#96	
	3Ø5E 8D	6D	ØØ55Ø	BSR	ADN	NO LOCATION
	3060 97	C6	ØØ56Ø	STA	\$C6	Y2 LOCATION
	3Ø62 34	Ø4	ØØ57Ø	PSHS	B	
	3Ø64 8D	60	ØØ58Ø	BSR	LINE	
	3Ø66 35	Ø4	ØØ59Ø	PULS	В	
	3Ø68 CB	Ø4	øø6øø	ADDB	#4	
	3Ø6A C1	5C	ØØ61Ø	CMPB	#92	END OF LINE2 YET?
	3Ø6C 23	DC	ØØ62Ø	BLS	LOOP2	
	3Ø6E C6	FF	ØØ63Ø COLOR3	LDB	#\$FF	ORANGE
	3Ø7Ø D7	B5	øø64ø	STB	\$B5	
	3Ø72 5F		ØØ65Ø LINE3	CLRB		
	3Ø73 86	24	ØØ66Ø LOOP3	LDA	#36	
	3Ø75 8D	56	ØØ67Ø	BSR	ADN	
	3Ø77 97	BE	ØØ68Ø	STA	\$BE	X1 LOCATION
	3Ø79 86	6Ø	ØØ69Ø	LDA	#96	
	3Ø7B 8D	5Ø	ØØ7ØØ	BSR	ADN	
	3Ø7D 97	сø	ØØ71Ø	STA	şcø	Y1 LOCATION
	3Ø7F 86	8ø	ØØ72Ø	LDA	#128	
	3Ø81 8D	4A	ØØ73Ø	BSR	ADN	
	3Ø83 97	C4	ØØ74Ø	STA	\$C4	X2 LOCATION
	3Ø85 86	BC	ØØ75Ø	LDA	#188	
	3Ø87 8D	3F	ØØ76Ø	BSR	SUBT	
	3089 97	C6	ØØ77Ø	STA	\$C6	Y2 LOCATION
	3Ø8B 34	Ø4	ØØ78Ø	PSHS	В	
	3Ø8D 8D	43	ØØ79Ø	BSR	LINE	
	3Ø8F 35	Ø4	ØØ8ØØ	PULS	В	
	3Ø91 CB	Ø4	ØØ81Ø	ADDB	#4	
	3Ø93 C1	5C	ØØ82Ø	CMPB	#92	END OF LINE3 YET?
	3095 23	DC	ØØ83Ø	BLS	LOOP3	
	3Ø97 C6	AA	ØØ84Ø COLOR4	LDB	#ŞAA	MAGENTA
	3Ø99 D7	B5	ØØ85Ø	STB	\$B5	
	3Ø9B 5F		ØØ86Ø LINE4	CLRB		
	3090 86	8Ø	ØØ87Ø LOOP4	LDA	#128	
	3Ø9E 8D	2D	ØØ88Ø	BSR	ADN	
	3ØAØ 97	BE	ØØ89Ø	STA	\$BE	X1 LOCATION
	3ØA2 86	BC	øøøøø	LDA	#188	
	3ØA4 8D	22	ØØ91Ø	BSR	SUBT	
	3ØA6 97	cø	øø92ø	STA	şcø	Y1 LOCATION
	3ØA8 86	DC	øø93ø	LDA	#22Ø	
	3ØAA 8D	10	ØØ94Ø	BSR	SUBT	
	3ØAC 97	C4	ØØ95Ø	STA	\$C4	X2 LOCATION
-						

3ØAE 86	6Ø	øø96ø	LDA	#96	
3ØBØ 8D	16	ØØ97Ø	BSR	SUBT	
3ØB2 97	C6	ØØ98Ø	STA	\$C6	Y2 LOCATION
3ØB4 34	Ø4	øø99ø	PSHS	В	
3ØB6 8D	1A	øløøø	BSR	LINE	
3ØB8 35	Ø4	Ø1Ø1Ø	PULS	В	
3ØBA CB	Ø4	Ø1Ø2Ø	ADDB	#4	
3ØBC C1	5C	Ø1Ø3Ø	CMPB	#92	END OF LINE4 YET?
3ØBE 23	DC	Ø1Ø4Ø	BLS	LOOP4	
3ØCØ BD	ADFB	Ø1Ø5Ø DONE	JSR	<b>\$ADFB</b>	WAIT FOR INPUT
3ØC3 5F		Ø1Ø6Ø	CLRB		TEXT SCREEN
3ØC4 BD	95AA	Ø1Ø7Ø	JSR	\$95AA	
3ØC7 3F		Ø1Ø8Ø	SWI		RTS IF IN BASIC
3008 34	Ø4	Ø1Ø9Ø SUBT	PSHS	В	
3ØCA AØ	EØ	Ø11ØØ	SUBA	,S+	
3ØCC 39		Ø111Ø	RTS		
3ØCD 34	Ø4	Ø112Ø ADN	PSHS	В	
3ØCF AB	EØ	Ø113Ø	ADDA	,S+	
3ØD1 39		Ø114Ø	RTS		
3ØD2 BD	931D	Ø115Ø LINE	JSR	\$931D	SCALE X1 AND Y1
3ØD5 CE	ØØC3	Ø116Ø	LDU	#\$C3	START OF X2
3ØD8 BD	932Ø	Ø117Ø	JSR	\$9320	SCALE X2 AND Y2
3ØDB BD	94A1	Ø118Ø	JSR	\$94A1	DRAW THE LINE(X1,Y1)-(X2,Y2)
3ØDE 39		Ø119Ø	RTS		
	3000	Ø12ØØ	END	START	

#### 00000 TOTAL ERRORS



#### JUBILEX

0

A fast paced arcade game that requires skill and quick thinking. Pilot your ship over the planet Jubilex. Avoid cannon shots and rockets from tha ground while you battle their aircraft. You can modify and improve your weapon system. Requires joystick, CoCo III, and disk drive. \$25

#### GAT BACKUP

The ultimate 128k CoCo III backup utility. It gives you the options to backup the entire disk, a section, or only the granules used. It makes multiple copies, copies 35 tracks in two passes -- fast, and formats and gives directories. \$15

#### DIASM

This disassembler can disassemble files even if they overlap Diasm, Basic, or other dangerous parts of memory -- a must for hackers. It can insert, delats, and change bytes. Works with auto-executing programs. Supports printer. Many other features. CoCo I, II, or III. Disk only. \$20

#### OMNI UTILITY

The ultimate CoCo III disk utility. An on screen directory allows you to copy, kill, list, execute, and rename files at the touch of a key. Includes a full featured sector editor. Format, backup, and verify disks. Alphabetize and move directory entries. Many other features. \$20

All programs are 100% machine language. For an extra \$5 you can get the source file with the program. Wa pay shipping and sales tax. Write for more information, or send check or money order to:

GSW Software 8345 Glenwood Overland Park, KS 66212 Feature

#### Save your computer screen's life



### **By Paul E. Jones**

Perhaps you've seen an arcade game that had a game screen image "burned" into it. Have you ever seen a television or monitor with that problem? Although this doesn't happen often, any picture left on a screen for a long period of time can damage that screen — even your Coco screen.

Because of this danger, I wrote an assembly language utility that clears your CoCo screen and changes the screen color to black if you do not press a key for several minutes. This could save your monitor's life if you often leave your CoCo on without using it. The program, Screen Saver, was written with EDTASM+ and requires a CoCo 3. It was written to remain in the upper programming area, but you may reassemble and place this utility in another location. Screen Saver uses the IRO interrupt and resides in the BASIC program/variable area. It will not operate with some programs that either take

Paul Jones, a college student majoring in mathematics, has been a CoCo fan for five years.

erhaps you've seen an arcade over the IRQ or use the same memory game that had a game screen space.

CoCo 3

Screen Saver is easy to use. Before loading the program, type CLEAR 200, &H7EFF to clear that location for your program. Then type the following:

#### (C)LOADM "SCRNSAVE": EXEC

to execute the program. You will see a message on the screen telling you that the program has been installed. Now, if no key is pressed within approximately two minutes, the screen will go black.

Don't worry if you have a BASIC program running. Screen Saver does not stop the execution of a program; it just turns off the video. When you want to see the screen again, press any key. Your screen will return, and you may continue programming.

Use this utility to save the life of your monitor. Trust me, your monitor will thank you.

(Questions or comments concerning this utility may be addressed to the author at 205 Baldwin Ave., Princeton, KY 42445. Please enclose an SASE when requesting a reply.)

The listing: SCRNSAVE							
	ØØ1ØØ * Screen Saver 1.1						
	ØØ11Ø * Copyright (C) 1988						
	ØØ12Ø * By Pa						
	ØØ13Ø * System	m: Color	Computer 3				
	ØØ14Ø *						
	ØØ15Ø * Compi	led with	EDTASM+				
	ØØ16Ø *						
7FØØ	ØØ17Ø	ORG	\$7FØØ				
7FØØ 1A 5Ø	ØØ18Ø START	ORCC	#\$5Ø	Disable Interupts			
7FØ2 34 16	ØØ19Ø	PSHS	X,D	Link to IRQ			
7FØ4 BE Ø1ØD	ØØ2ØØ	LDX	\$1ØD				
7FØ7 BF 7F22	ØØ21Ø	STX	RETAD				
7FØA 8E 7F59	ØØ22Ø	LDX	#INT				
7FØD BF Ø1ØD	ØØ23Ø	STX	\$1ØD				
7F1Ø 8E 7F24	ØØ24Ø	LDX	#MES	Display Message			
7F13 A6 8Ø	ØØ25Ø LOOP1	LDA	,X+				
7F15 27 Ø6	ØØ26Ø	BEQ	EXIT1				
7F17 AD 9F AØØ2	ØØ27Ø	JSR	[\$AØØ2]				
7F1B 2Ø F6	ØØ28Ø	BRA	LOOP1				
7F1D 35 16	ØØ29Ø EXIT1	PULS	D,X				
7F1F 1C AF	ØØ3ØØ	ANDCC	#\$AF				
7F21 39	ØØ31Ø	RTS	,	Link made- return			
7F22 ØØØØ	ØØ32Ø RETAD	FDB	aaaa	Store IRQ return address			
7F24 53	ØØ33Ø MES	FCC	"Screen Sav				
63							
72							
65							



-						
		6E 2Ø 53 61 76 65 72 2Ø 31				
		2E				
	7F34	31 ØD	ØØ34Ø	FCB	13	
	7F35	43	ØØ35Ø	FCC		t (C) 1988"
		6F 7Ø				
		79 72				
		69				
		67 68				
		74				
		2Ø 28				
		43 29				
		2Ø 31				
		39				
		38 38				
-	7F47 7F48	ØD	ØØ36Ø ØØ37Ø	FCB FCC	13 "Paul E.	Ionee"
	/ [ 40	5Ø 61	<i>קיו בפו</i> ק	FUU	raul E.	Jones
		75 6C				
		2Ø 45				
		2E				
		2Ø 4A				
		6F 6E				
		65				
	7F55	73 ØD	ØØ38Ø	FCB	13	
	7F56 7F57	øø Øøøø	ØØ39Ø ØØ4ØØ COUNT	FCB FDB	ø øøøø	Time of last key press
	7F59 34	36	ØØ41Ø INT	PSHS	X,D,Y	IRQ interupt
	7F5B BE 7F5E 8C	Ø152 FFFF	ØØ42Ø ØØ43Ø	LDX CMPX	\$152 #\$FFFF	Are Any keys pressed?
	7F61 26	4F	ØØ44Ø	BNE	RESET	If so, reset colors
	7F63 BE 7F66 8C	Ø154 FFFF	ØØ45Ø ØØ46Ø	LDX CMPX	\$154 #\$FFFF	
	7F69 26 7F6B BE	47 Ø156	ØØ47Ø ØØ48Ø	BNE LDX	RESET \$156	
	7F6E 8C	FFFF	ØØ49Ø	CMPX	#\$FFFF	
	7F71 26 7F73 BE	3F Ø158	ØØ5ØØ ØØ51Ø	BNE LDX	RESET \$158	
	7F76 8C	FFFF	ØØ52Ø	CMPX	#\$FFFF	

 7F79 26	37	ØØ53Ø	BNE	RESET	
7F7B BE	7F57	ØØ54Ø	LDX	COUNT	If not, increase counter
7F7E 3Ø	Ø1	ØØ55Ø	LEAX	1,X	
7F8Ø 8C	1FFF	ØØ56Ø	CMPX	#\$1FFF	Key pressed in a long time?
7F83 26	5B	ØØ57Ø	BNE	EXIT2	If so, exit
7F85 B6	7F24	ØØ58Ø SAVE	LDA	MES	Save all Colors
7F88 27	10	ØØ59Ø	BEQ	BLACK	
7F8A 8E	FFBØ	ØØ6ØØ	LDX	#\$FFBØ	
7F8D 1Ø8E	E678	ØØ61Ø	LDY	#\$E678	
7F91 A6	8Ø	ØØ62Ø LOOP2	LDA	, X+	
7F93 A7	AØ	ØØ63Ø	STA	, Y+	
7F95 8C	FFCØ	ØØ64Ø	CMPX	#\$FFCØ	
7F98 26	F7	ØØ65Ø	BNE	LOOP2	
7F9A 8E	FFBØ	ØØ66Ø BLACK	LDX	#\$FFBØ	Turn screen black
7F9D 86	ØØ	ØØ67Ø	LDA	#Ø	
7F9F B7	FF9A	ØØ68Ø	STA	\$FF9A	
7FA2 A7	8Ø	ØØ69Ø LOOP3	STA	, X+	
7FA4 8C	FFCØ	ØØ7ØØ	CMPX	#\$FFCØ	
7FA7 26	F9	ØØ71Ø	BNE	LOOP3	
7FA9 7F	7F24	ØØ72Ø	CLR	MES	
7FAC 35	36	ØØ73Ø	PULS	Y,D,X	Endt to BACTC
7FAE 6E	9F 7F22	ØØ74Ø	JMP	[RETAD]	Exit to BASIC
7FB2 8E	ØØØØ	ØØ75Ø RESET	LDX STX	#Ø	Replace all Colors
7FB5 BF	7F57	ØØ76Ø	LDA	COUNT #1	
7FB8 86	Ø1	ØØ77Ø	STA	#1 MES	
7FBA B7	7F24 E678	ØØ78Ø 88708	LDX	#\$E678	
7FBD 8E		ØØ79Ø aasaa	LDX	#\$E678 #\$FFBØ	
7FCØ 1Ø8E 7FC4 A6		ØØ8ØØ	LDI	,X+	
7FC4 A0 7FC6 A7	8Ø AØ	ØØ81Ø LOOP4 ØØ82Ø	STA	, хт , Y+	
7FC8 8C	E688	ØØ83Ø	CMPX	#\$E688	
7FCB 26	F7	ØØ84Ø	BNE	LOOP4	
7FCD 96	E7	ØØ85Ø	LDA	\$E7	
7FCF 27	ØF	ØØ86Ø	BEQ	EXIT2	
7FD1 81	Ø1	ØØ87Ø	CMPA	#1	
7FD3 27	Ø5	ØØ88Ø	BEQ	COL4Ø	
7FD5 B6	EØ47	ØØ89Ø COL8Ø	LDA	\$EØ47	
7FD8 2Ø	Ø3	ØØ9ØØ	BRA	BORD	
7FDA B6	EØ3E	ØØ91Ø COL4Ø	LDA	\$EØ3E	
7FDD B7	FF9A	ØØ92Ø BORD	STA	\$FF9A	
7FEØ BE	7F57	ØØ93Ø EXIT2	LDX	COUNT	
7FE3 3Ø	Ø1	ØØ94Ø	LEAX	1,X	
7FE5 BF	7F57	ØØ95Ø	STX	COUNT	
7FE8 35	36	ØØ96Ø	PULS	Y,D,X	
7FEA 6E	9F 7F22	ØØ97Ø ZZ	JMP	[RETAD]	Exit to BASIC
	7FØØ	ØØ98Ø	END	START	
 ØØØØØ TOT	TAL ERRORS			A Contraction	

STATEMENT OF OWNERSHIP, MANAGEMENT AND CIRCULATION 1A) Title of publication: The Rainbow, The Color Computer Monthly Magazine. B) Publication No.: 705050.2) Date of filing: September 12, 1988.3) Frequency of issue: Monthly. 3A) No. of issues published annually: 12. 3B) Annual subscription price: \$31.00. 4) Complete Mailing Address of known office of publication: The Falsoft Building, 9509 U.S. Highway 42, Prospect, Jefferson County, Kentucky 40059. 5) Complete Mailing Address of headquarters of general business offices of the publisher and Editor: Lawrence C. Falk, The Falsoft Building, 9509 U.S. Highway 42, Prospect, Kentucky 40059, Managing Editor: Jutta Kapfhammer, The Falsoft Building, 9509 U.S. Highway 42, Prospect, Kentucky 40059, 8) Known bondholders, mortgagees and other security holders owning or holding 1 percent or more of total amount of bonds, mortgages or ther securities: None. 9) For completion by nonprofil organizations authorized to mail at special rates (Section 423.12 DMM). The purpose, function and nonprofil status of this organization and the exempt status for Federal Income tax purposes (Check one): Not applicable. 10) Extent and nature of circulation: (X)=Average No. copies each issue during preceding 12 months: of this organization and the exempt status for Federal Income tax purposes (Check one): Not applicable. 10) Extent and nature of circulation: (X)=Average No. copies each issue during preceding 12 months; (Y)=Actual No. copies of single issue published nearest to filing date. A) Total No. of copies printed: (X)42,000 (Y)59,750. B) Paid circulation: 1) Sales through dealers and carriers, street vendors and counter sales: (X)24,079 (Y)31,490. 2) Mail subscription: (X)25,410 (Y)25,109. C) Total paid circulation: (X)50,489 (Y)56,579. D) Free distribution by mail, carrier or other means, samples, complimentary and other free copies: (X)2,647 (Y)2,551. E) Total distribution: (X)53,136 (Y)59,130. F) Copies not distributed: 1) Office use, left over, unaccounted, spoiled after printing: (X)230 (Y)580. 2) Returns from news agents: (X)10,834 (Y)40. G) Total: (X)64,200 (Y)59,750.



### Feature

16K ECB

### Send your favorite CoCoist a musical holiday greeting



# The Singing Card

### **By Rebecca Kastack**

eason's greetings! The holiday season is upon us. We have presents to choose, cookies to bake and cards to send — lots of cards to send. If you are sending a card to your favorite CoCoist, why not let CoCo lend a hand? CoCo can make this holiday ritual a little different and a lot more fun.

Instead of the usual holiday card you find in any drug store, use CoCo to create the perfect holiday card. Then, once the scene is set, add a little Christmas music to make your card special. Once the program is complete, save it

Rebecca Kastack is an 11th grade student in Ontario. Her interests include art, science and computers. to tape or disk to send out to your favorite Color Computer user.

My program, Singing Card, uses 16K of memory and presents a Christmas card scene complete with a country house and falling snow. While you view this scene, CoCo plays the song "Have Yourself a Merry Little Christmas." This card will delight friends and relatives. It offers season's greetings to your loved ones and lets you make that greeting as unique and special as all CoCo users are.

(Questions or comments about the program may be directed to the author at P.O. Box 47, South Lancaster, ON, Canada KOC 2CO. Please enclose an SASE when requesting a reply.)

	1	 132
V	130	 61
	200	 67
	290	 3
	440	 94
-	650	 127
	880	 126
	END	 180
5.00		

The listing: SINGCARD

3Ø ' KASTACK

5Ø DIM C\$(122):P\$="T4"

6Ø DATA BD6BR1R1U1L1D1,

7Ø DATA BRIR2FID4GIL2HINE4U4E1 8Ø DATA BR2NGID6RIL2, BDIEIR2FID IGIL2GID2R4, BDIEIR2FIDIGILIRIFI DIGIL2H1, BR3D6U6G3DIR4, NR4D2R3 FID2GIL2H1, BR3LIG2D3FIR2EIUIHIL 3, R4DIG4D1, BDID1FIGID1FIR2EIUI HINL2EIUIHIL2G1

9Ø DATA BD6BRIR1E2U3H1L2G1D1F1R3 1ØØ DATA ,,,,,

11ø DATA BD2D4U2R4D2U4H2G2, R3F1 D1G1F1D1G1L3R1U3NR2U3, BR1R2F1BD 4G1L2H1U4E1, R3F1D4G1L3R1U6, R4L 4D3R2L2D3R4, R4L4D3R2L2D3, BD1BR 4H1L2G1D4F1R2E1U2L1, D6U3R4U3D6, BR1R2L1D6R1L2

12Ø DATA BD4D1F1R2E1U5, D6U3R1NE 3F3, D6R4, ND6R1F1D1U1E1R1D6, ND 6F1D1F2D1F1U6, BR1R2F1D4G1L2H1U4 E1, D6U3R3E1U1H1L3, BR1R2F1D3G1F 1H2F1G1L1H1U4E1, R3F1D1G1L3R1NF3 L1D3U6

13Ø DATA BR4BDIHIL2G1D1F1R2F1D1G 1L2H1, R4L2D6, D5F1R2E1U5, D2F1D 1F1D1U1E1U1E1U2, D6R1E1U1D1F1R1U 6, D1F2E2U1D1G4D1U1E2F2D1, D1F2N D3E2U1, R4D1G4D1R4

14Ø DATA ,,,,,

15Ø DATA BD2BR1R2F1D3L3H1E1R3, D 6U1R1F1R1E1U2H1L1G2, BD3D2F1R2E1 BU2H1L2G1, BR4D6U1L1G1L1H1U2E1R1 F2, BD4R4U1H1L2G1D2F1R2, BD3BR1R 2L1D3U5E1F1, BD2BR4D2H2L1G1D1F1R 3U1D3G1L2H1

16Ø DATA D6U2E2R1F1D3, BR2DØBD2L 1R1D4R1L2, BR4BD1DØBD2D4G1L2H1, D6U2R1NE2F2, BR1R1D6R1L2, BD2D4U

4R1F1ND3E1F1D3, BD2D4U2E2R1F1D3, BD3D2F1R2E1U2H1L2G1, BD2D6U4F2R 1E1U2H1L1G2

17Ø DATA BR4BD2D2H2L1G1D2F1R1E2D 4, BD2D4U2E2R1F1, BR4BD2L3G1F1R2 F1G1L3, BR2D2R2L4R2D3F1E1, BD2D3 F1R1E2U2D4, BD2D2F2E2U2, BD2D3F1 E1NU1F1E1U3, BD2F4H2E2G4, BD2D2F 1R3U3D5G1L2H1

18Ø DATA BD2R4G4R4 19Ø 'MUSIC

Tan Most

2ØØ DATA 03,L4,C,E,G,O+,C,O-,L8, G,F,E,D,L4,C,D,C,E,G,O+,C,O-,L2. ,G,P4,L4,E,G,O+,C,E,L8,D,C,O-,B, A,L4,G,F,L2,E,L4,B-,A,L2,A,L4,A-,G,C,E,G,O+,C,O-,L8,G,F,E,D,L4,C ,D,C,E,G,O+,C,O-,L2.,G,P4,L4,E,G ,O+,C,E,L8,D,C,O-,B,A,L4,G#,B,L2 ,O+,C,O-,L4,E,A

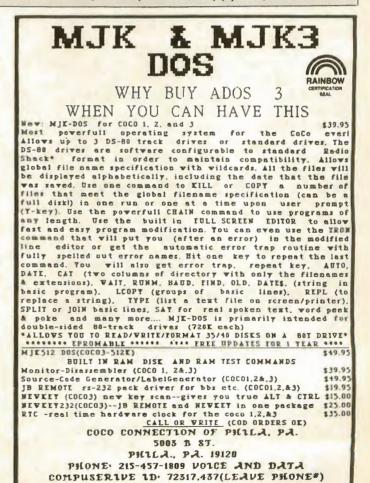
21Ø DATA B,O+,D,L2,C,L4,E,P1ØØ,E ,P1ØØ,E,L8,D,C,O-,B,O+,C,L4,D,P4 ,L8,C,O-,B,A,B,O+,L2,C,O-,L4,B,L 2.,B,P4,O+,L4,C,P1ØØ,C,P1ØØ,C,O-,L8,B,A,G,A,L4,B,P4,L8,G,A,B,O+, C,L2,D,O-,L4,D,L1,G,L4,C,E,G,O+, C,O-,L8,G,F,E,D,L4,C,D,C,E,G,O+, C,O-,L2.,G,P4

22Ø DATA L4,E,G,O+,C,E,L8,F,E,D, C,O-,L4,B,O+,D,L1,EL2E,P4,L4,E,P 1ØØ,E,O-,F,A,O+,C,L8,E,D,C,O-,B, L4,A,B,O+,L1,CL2.C,P4

23Ø DATA ZZ

24Ø FORA=46TO122:READC\$(A):NEXTA 25Ø PMODE 3,1:PCLS(6):SCREEN1,1: POKE 65314,248

26Ø S=8:A\$="PRESS ENTER IF":H=1Ø :V=1Ø:GOSUB1ØØØ:A\$="SCREEN IS RE D.":H=1Ø:V=3Ø:GOSUB1ØØØ:A\$="PRES



S ANY OTHER": H=10:V=50:GOSUB1000 :A\$="KEY IF SCREEN":H=1Ø:V=7Ø:GO SUB1ØØØ:A\$="IS BLUE.":H=1Ø:V=9Ø: **GOSUB1000** 27Ø EXEC 44539:IF ASC(INKEY\$) <>1 3 THEN BL=6:RE=7 ELSE BL=7:RE=6 28Ø PMODE 3,1:PCLS(8):SCREEN 1,1 : POKE 65314,248 290 COLOR 5,8 300 LINE(68,110)-(111,99), PSET:L INE-(120,87), PSET:LINE-(156,87), PSET:LINE-(172,11Ø),PSET:LINE-(6 8,11Ø), PSET 31Ø LINE(168,1Ø8)-(178,111), PSET :LINE-(168,111), PSET:LINE-(168,1 Ø8), PSET: LINE (175, 111) - (175, 128) , PSET: LINE- (168, 128), PSET: LINE- ( 168,123), PSET: LINE-(175,123), PSE 32Ø PAINT(14Ø,1ØØ),5,5 33Ø PAINT(17Ø,11Ø),5,5:PAINT(173 ,126),5,5 34Ø COLOR BL,8 35Ø LINE(48,41)-(218,149), PSET, B 36Ø LINE(1Ø9,128)-(1Ø9,1Ø8),PSET :LINE-(12Ø,1Ø8), PSET:LINE-(138,8 2), PSET: LINE-(156, 108), PSET: LINE -(167,108), PSET: LINE-(167,128), P SET:LINE-(109,128), PSET 37Ø PAINT(14Ø,1Ø5), RE, BL 38Ø PSET(14Ø,85,RE):PSET(14Ø,86, RE): PSET(14Ø,84,RE) 39Ø FOR A=71 TO 1Ø8 STEP 2 400 IF CO=5 THEN CO=RE ELSE CO=5 41Ø COLOR CO,8 420 LINE(A,111)-(A,128), PSET 430 NEXTA 44Ø LINE(83,114)-(97,122), PSET, B F 45ø LINE(121,81)-(131,81),PSET 46Ø FOR A=82 TO 89 47Ø IF CO=RE THEN CO=5 ELSE CO=R 480 COLOR CO,8 49Ø LINE(123, A) - (129, A), PSET 500 NEXTA 51Ø LINE(131,1Ø8)-(145,127),PSET , B 52Ø PAINT(138,12Ø),8,5 53Ø LINE(114,112)-(124,121), PSET ,B 54Ø PAINT(12Ø,115),8,5 55Ø LINE(151,112)-(161,121),PSET ,B 56Ø PAINT(156,115), RE, 5 57Ø COLOR BL,8 58Ø LINE(152,12Ø)-(156,113), PSET :LINE-(16Ø,12Ø), PSET:LINE-(152,1 2Ø), PSET 59Ø PAINT(156,118), BL, BL 600 COLOR 5,8

61Ø LINE(156,112)-(156,121), PSET 62Ø LINE(12Ø,112)-(12Ø,121), PSET 63Ø LINE(151,116)-(161,116), PSET 64Ø LINE(114,116)-(124,116),PSET 65Ø LINE(136,96)-(14Ø,1Ø1), PSET, B 66Ø PAINT(138,98),8,5 67Ø LINE(136,98)-(14Ø,98), PSET 68Ø COLOR RE,8 69Ø CIRCLE(137,113),4 700 LINE(137,116)-(137,119), PSET 71Ø PSET(14Ø,118,5) 72Ø COLOR BL,8 73Ø LINE(49,69)-(55,7Ø), PSET:LIN E-(64,69), PSET: LINE-(106,72), PSE T:LINE-(114,68), PSET:LINE-(152,7 2), PSET: LINE-(162,75), PSET: LINE-(178,71), PSET: LINE-(199,71), PSET :LINE-(217,68), PSET 74Ø PAINT(13Ø,5Ø) 75Ø CIRCLE(161,67),7,5,.87 76Ø PAINT(161,67),8,5 77Ø CIRCLE(161,67),7,8,.87 78Ø DRAW"S4" 79Ø FOR A=77 TO 114 STEP 6 800 B=8+RND(5) 81Ø D\$="BM194, "+STR\$ (A) +"NG"+STR (B) + F' + STR(B)82Ø DRAW D\$ 83Ø NEXTA 84Ø COLOR 5,8 85Ø LINE(194,75)-(194,129), PSET 86Ø FOR A=136 TO 148 STEP 4 87Ø LINE(49,A)-(217,A), PSET 88Ø NEXT 890 FOR A=49 TO 217 STEP 8 900 LINE(A,135)-(A,148), PSET 91Ø NEXT 92Ø LINE(125,134)-(148,148), PRES ET,BF 93Ø DRAW"C"+STR\$(RE):A\$="Wishing you a":V=Ø:H=3Ø:GOSUB1ØØØ:A\$="M erry Christmas": V=2Ø:H=Ø:GOSUB1Ø ØØ:A\$="and":V=86:H=Ø:GOSUB1ØØØ:A \$="a":V=86:H=228:GOSUB1ØØØ:A\$="H appy New Year": V=16Ø:H=8:GOSUB1Ø ØØ 94Ø Y=RND(1Ø6)+41:X=RND(167)+49 95Ø IF PPOINT(X,Y)=8 THEN CL=BL ELSE CL=8 96Ø PSET(X,Y,CL) 97Ø IF P\$="ZZ" THEN 94Ø 980 PLAY P\$:READ P\$ 99Ø GOTO 94Ø 1000 H1=8\*(S/4):DRAW"S"+STR\$(S): L=LEN(A\$):FORA=1 TO L:M=ASC(MID\$ (A, A, 1))1Ø1Ø D\$="BM"+STR\$(H)+", "+STR\$(V) +C\$(M):DRAW D\$ 1020 H=H+H1:NEXTA 1Ø3Ø RETURN 6

# **OUR LATEST 30 ISSUES**

**ISSUE #47, MAY 1986** CHRISTMAS LIST BLACK HOLE PITCHING MANAGER SYMBOLIC DIFF. BUG SPRAY **OWARE CAPTURE** EASY GRAPHICS DESERT JOURNEY SCREEN CONTROL FULL ERROR MESSAGE

**ISSUE #48, JUNE 1986** CHESTER TV SCHEDULE BASE RACE ROMAN NUMERALS ASTRO DODGE HIRED AND FIRED MULTI COPY AUTO MATE SCROLL PROJECT NOISE GENERATOR

**ISSUE #49, JULY 1986** COMPUTER I.O.U. DISK DISASSEMBLER BAKCHEK PACHINKO STOCK CHARTING HAUNTED STAIRCASE CANYON BOMBERS DRAGONS 1 & 2 GRAPHIC SCROLL ROUTINE AUTO BORDER

**ISSUE #50, AUG. 1986 BUSINESS INVENTORY** D & D ARENA DISK CLERK PC SURVEY TREASURE HUNT SCREEN GENERATOR ASTRO SMASH NFL SCORES BARN STORMING SMASH GAME

ISSUE #51, SEPT. 1986 ASSET MANAGER MONEY CHASE FISHING CONTEST RIP OFF HAND OFF **BUDGET 51** VAN GAR OOS EMULATOR MEM DISK VARIABLE REFERENCE

VISA

RAINBOW

SEAL

ISSUE #52, OCT. 1986 ACCOUNTS RECEIVABLE WORKMATE SERIES CAL ENDAR INVASION THE TRIP ADVENTURE FOOT RACE FLIPPY THE SEAL SCREEN CALCULATOR ABLE BUILDERS SUPER ERROR2

ISSUE #53, NOV. 1986 CORE KILL LUCKY MONEY COOKIES ADVENTURE NICE LIST SPANISH QUIZZES PAINT EDITOR CARVERN CRUISER SNAP SHOT MEGA RACE KICK GUY

**ISSUE #54, DEC. 1986** JOB LDG

PEGS DIGITAL SAMPLING JUNGLE ADVENTURE PAINT COCO 3 CONVERT 3 COMPUTER TYPE PANZER TANKS MRS PAC BIG NUM

**ISSUE #55, JAN. 1987** GRADE BOOK MAIL LIST

DOWN HILL FIRE FOX JETS CONTROL GALLOWS DIR MANAGER FIRE RUNNER GRAPHICS BORDER COSMIC RAYS

### **ISSUE #56, FEB. 1987**

CALENDAR PRINT CRUSH GALACTA OCEAN DIVER CLUE SUSPECT WORD EDITOR ALIEN HUNT DEMON'S CASTLE PICTURE DRAW DIG

ISSUE #57, MAR. 1987 THE BAKERY ENCHANGED VALLEY ADV. SAFE KEEPER WAR 1

LIVING MAZE

GEM SEARCH

MULTI CAKES

ELECTRONICS |

ISSUE #59, MAY 1987

HOME PLANT SELECTION

**ISSUE #60, JUNE 1987** 

ISSUE #61, JULY 1987

EZ ORDER SUBMISSION WRITER

CHOPPER COMMAND

BIT CODE PLOTTING

**ELECTRONICS 4** 

KING PEDE

BAIDEB

UNDERSTANDING OPPOSITES

**KEYS ADVENTURE** 

WALLPAPER

BATTLE TANK

WEIRDO

GENEOLOGY

KABOOM

ZOOM

NEW PONG CROQUET

CHECK WRITER HELIRESCUE

FUNCTION KEYS

**ELECTRONICS 2** 

JOB COSTING

CATCH A CAKE COCO MATCH

STREET RACERS

BOWLING 3 ELECTRONICS 3

LABELS

ROBOTS

GRAFIX

KRON

SIMON

CATOLOGER UTILITY BAIDERS BOMB DISABLE ALPHABETIZING PIANO PLAYER SPREAD SHEET U.F.O. ELECTRONICS 5 SLOT MANEUVER RAMBO ADVENTURE BLOCKS MULTI SCREEN CAVES ISSUE #58, APRIL 1987 ISSUE #63, SEPT. 1987

ACCOUNTS PAYABLE PRINTER GRAPHICS GENEOLOGIST HELPER SMART COPY MAINTENANCE REPORTING COCO3-COCO 2 HELPER DIRECTORY PICTURE PANELING HELPER SUB ATTACK SAVE THE MAIDEN CAVIATOR DISKETTE VERIFY ELECTRONICS 6 MONKEY SHINE

> ISSUE #64, OCT. 1987 GARDEN PLANTS FORT KNOX ELECTRONICS FORMULAS SNAKE IN THE GRASS CYCLE JUMP GEOMETRY TUTOR WIZARD GAME OF LIFE ELECTRONICS 7 FLIGHT SIMULATOR

ISSUE #62, AUG. 1987

PENSION MANAGEMENT

HERB GROWING

ISSUE #65, NOV. 1987 TAXMAN DAISY WHEEL PICTURES CHILDSTONE ADVENTURE SIR EGGBERT CROWN QUEST GYM KHANA COCO 3 DRAWER ELECTRONICS 8 CHOP

ISSUE #66, DEC. 1987 ONE ROOM ADVENTURE

**OS9 TUTORIAL** RIVER CAPTAIN SOUND EFFECTS BETTING POOL ADVANCE MATH TABLES **ELECTRONICS 9** LOWER TO UPPER NOIDS

**ISSUE #67, JAN. 1988** AUDIO LIBRARY SAVE THE EARTH

WEIGHTS AND MEASURES LOW RES PICTURES WORD COUNTER BACARAT BATTLE SHIP ELECTRONICS 10 TAPE CONVENIENCE PENQUIN

ISSUE #68, FEB. 1988 COINFILE WORD COUNTER SQUIRREL ADVENTURE AREA CODES DRAW POKER TURTLE RACES ELECTRONICS 11 MULTI SCREEN CANON PRINT COCO TENNIS

**ISSUE #69, MAR. 1988** POLICE CADET STAMP COLLECTION BARRACKS ADVENTURE CITY/TIME HI-LO/CRAPS OLYMPICS HI-RES CHESS **ELECTRONICS 12** DOUBLE EDITOR DOUBLE BREAKOUT

**ISSUE #70, APRIL 1988** BLOTTO DICE SUPER COM **GENESIS ADVENTURE** PLANETS PHK/WAR SIGN LANGUAGE ARX SHOOTOUT ELECTRONICS 13 MAGIC KEY SNAP PRINT

**ISSUE #71, MAY 1988** SUPER LOTTO ROBOT ADVENTURE MAZE YAHTZEE 3 PHASER SHAPES & PLATES STAR WARS **ELECTRONICS** 14 PRINTER CONTROL MAZE 2

**ISSUE #72, JUNE 1988** MARKET WATCHER THREE STOOGES HOSTAGE PROGRAM TRIO GLADIATOR US & CAN QUIZ JEOPARDY **ELECTRONICS 15** COCO 3 PRINT CTTY COMMUNICATOR

**ISSUE #73, JULY 1988** FOREIGN OBJECTS CHESS FUNDAMENTALS WATERFOWL QUIZ WHAMMY 3 ADVENTURE TUTORIAL CIRCLE 3 EDUCATIONAL TRIO WRITE-UP EDITOR AIR ATTACK

ISSUE #74, AUGUST 1988 VIDEO CATALOG 3 ONE EYE WILLIE **JAVA** GAME TRIO CRIONAUT WARRIOR ENVELOPE PRINT RAM DRIVE 3 MODE 2 UTILITY XMODEM TRANSFER CAVE I

ISSUE #75, SEPT. 1988 ORACULA HUNT HELP TRIO SHOWDOWN DICE TARZAR 1 AOVENTURE ARAKNON CASHFLOW REPORTING GRAPHIC LETTER GRAPHIC EDITOR ADDRESS BOOK SQUARES

ISSUE #76, OCT. 1988 SUPER BLITZ 3 CHAMBERS TRIO RACE EARTH TROOPER STARGATE BOWLING SCORE KEEP JOYSTICK TO KEYBOARD KEYBOARD TO JOYSTICK DISK TUTORIAL SAILORMAN

EACH ISSUE CONTAINS 10 PROGRAMS READY TO LOAD. AVAILABLE ON TAPE OR DISK. SEE NOVEMBER '88 RAINBOW FOR EARLIER ISSUES.

### SUPER SAVINGS

SINGLE ISSUE	\$	800	
2-5 ISSUES	s	600	EA
6-10 ISSUES	s	500	EA
11 OR MORE ISSUES	s	450	EA
ALL 76 ISSUES	\$19	9900	

PURCHASE 20 OR MORE ISSUES AND RECEIVE A FREE 6 MONTH SUBSCRIPTION

### COCO I, II, and III \* All Programs Include

- Documentation.
- We Send 1st Class-\* No Charge!
- \* For Information on Subscription Prices, Turn to Page 137

### MAIL TO **T&D SUBSCRIPTION SOFTWARE** 2490 MILES STANDISH DR. HOLLAND, MI 49424 (616) 399-9648

	(010) 000
NAME	
ADDRESS	
CITY	
STATE	ZIP
CREDIT CARD #	
TOTAL AMOUNT	

#### CIRCLE ISSUES DESIRED 1 9 17 25 33 41 49 57 65 73 2 10 18 26 34 42 50 58 66 74 3 11 19 27 35 43 51 59 67 75 4 12 20 28 36 44 52 60 68 76 5 13 21 29 37 45 53 61 69 6 14 22 30 38 46 54 62 70 7 15 23 31 39 47 55 63 71 8 16 24 32 40 48 56 64 72 PLEASE CIRCLE TAPE OR DISK

### **Feature**

Get rid of slow graphics scrolls, and put these faster routines to work

# **All the Right Moves**

Then scrolling a full graphics screen on a CoCo 1 or 2, you don't need assembly language to surpass GET and PUT. In this article, I will discuss three scrolling methods that use BASIC. I will also present two programs. The first will allow you to compare the methods and determine the best one for your needs. The second keeps only the fastest method for each direction; use it as a subroutine with your own graphics creations.

### **The Programs**

Table 1 outlines the organization of the first program, Scroll Demo. This program uses its own character font to draw a diagram and an accompanying text. It saves the screens and then presents a menu of demonstration scrolling methods. Fast Scroll, outlined in Table 2, reloads the screens from tape or disk and then uses the fastest scrolling method for the desired direction. You can substitute any picture that you have saved for the screens produced by Scroll Demo.

Either program reserves 10 graphics pages, which are divided into five PMODE 1 screens. Three of these screens are explanatory text, one is a diagram (reproduced in Figure 1) and the fifth is a mobile window of the other four screens. Pages one to eight are written while displayed in PMODE 3 to show that the 2-by-2 grid of the PMODE 1 screens is equivalent to two PMODE 3 screens, side by side.

If you run Scroll Demo, choose a scrolling method from the menu. Now, for either program, press any key to see the window in the upper-left PMODE 1,1 screen. From this position, you can move the window either one row down or one column right. If you press the

Barry Mitchel is a structural/mechanical engineer, who also plays in a handbell choir and foresees a day when cumbersome sheet music is replaced by video monitors that are controlled by the director.

### By Barry J. Mitchel

down arrow, the first row is removed from the screen. The other 15 rows all move up one row, and the bottom row is replaced by a copy of the top row of the PMODE 1,3 screen. If you press the right arrow, 31 (of 32) columns are moved left, and the right column is replaced by a copy of the far-left column of the PMODE 1,5 screen.

By pressing SHIFT and an arrow key, you can repeat the same move until you reach the opposite border. Then an elapsed time is shown briefly on the text screen. Pressing ENTER moves the screen up and to the left edge; pressing CLEAR moves the screen to the bottom right corner; and pressing SHIFT and CLEAR moves the screen to the top right corner. Pressing any key other than

these wir	ndow-movers	will brin	ig up the
menu.	ALL AND		
Wilson	the mindam	-	nunhara

When the window moves anywhere other than along a border, the vacated row or column is replaced by pieces from two neighboring screens. The size of each piece is related to the dimensions L, R, U and D. (See Figure 1.) These single-row or single-column replacements are always formed by GET and PUT. However, the bulk of the screen window can be moved faster using less memory — by other methods. In this article, we will look at four of these methods.

### The GET-and-PUT Method

Lines

Together, GET and PUT move any or all rectangular parts of a screen, using

Purpose(s)

Lines	Purpose(s)
20	Reserves eight graphics
	pages; reads text font; be-
	gins loop to display graphics
	text
21	Moves display pointer to
	start of text row; prints all
	capital letters and @
22-24	Print a blank, comma or pe-
	riod
25	Advances pointer to next
	text cell; ends loop
26	Draws diagram of graphics
	page layout (Figure 1)
27	Option to save screens; if no,
00	skip to Line 49
28	Saves screens, then jumps
00.04	over DATA to Line 48
29-31	Text DRAW fonts for @
	through G, H through Q and R through Z
32-36	Text of PMODE 1,1 (upper
52-50	left) screen
37-41	Text of PMDDE 1,3 (lower
07-41	left) screen
42-46	Text of PMODE 1,7 (lower
	right) screen
47-48	Text of PMODE 1,5 (upper
	right) screen
48	Sets program-start pointer
	to end of DATA + 2
49	Reserves 10 graphics pages,
	and, optionally, deletes Line
	48 Table 1: Road N

Lines	ruipose(s)
50-51	Set up string pool and stack; offer method menu
52-53	Initialize variables and ar- rays; poke pointers
-	
54	Initializes window to upper left quadrant
55	Displays lapsed time of
55	sweep move for 1.2 seconds
56	Senses control keys, or re-
30	turns to method menu
57-65	
57-05	Move window in response to up arrow
66-75	Move window in response to
00-75	down arrow
76-84	Move window in response to
10-04	right arrow
85-93	Move window in response to
00 00	left arrow
94	Method 3 subroutine using
54	
	spare graphics page
95-96	Method 4 subroutines to re-
	store pointers
97	Moves window to lower left
	quadrant, using the CLEAR
	key
98	Moves window to upper right
00	audrant using the CLUET
	quadrant, using the SHIFT-
	CLEAR keys
99	Moves window to left border
	and down, using the ENTER
	key
	NCY

Table 1: Road Map to Scroll Demo

116 THE RAINBOW December 1988

Line(s) 20	Purpose(s) Reserves eight graphics pages, and reads pages from disk
49	Reserves 10 graphics pages, and sets window display
50-99	See Table 1; only fastest method for each direction is used

### Table 2: Road Map to Fast Scroll

the numeric array P as a buffer. The buffer size must be *at least* the number of bytes that map into the moved graphics rectangle. Since a PMODE 1 screen contains 3,072 bytes and each array element has five bytes, an array dimension equal to 614 (3,075 divided by five, minus one) is enough.

### The MID\$= Method

The fifth PMODE 1 screen (the window) is mapped into 16 strings in Array P\$ by poking the pointer bytes of each array element in Line 52. The MID\$= command does not change these pointers; it changes the content of the string — provided that the string is in the pool. Therefore, POKE 33 in the program sets the bottom of the pool pointer below the graphics pages during these moves. In order to study the movement, you can freeze the move process at any point by pressing SHIFT-@.

### The VARS= Method

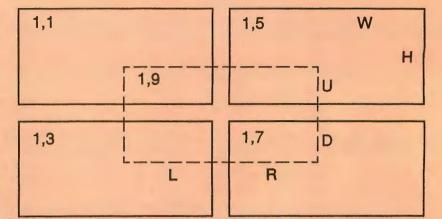
The VAR\$= method is a variation of MID\$=. All others use a scratch area in free memory as a temporary string pool. This was chosen to match the location of graphics pages 17 and 18, so that two PCDPYs (Line 94) can return the result back to the window.

### **The PCLEAR Method**

The PCLEAR method pretends that the graphics window is the program and moves it in a single step, using no arrays, string pools or scratch area. Most of the coding sets up and dismantles this pretext. After each PCLEAR, variables, arrays and program start are recovered in lines 95 and 96.

### Time Trials of the Four Methods

Table 3 compares average timer methods for 32 scroll steps (i.e., one full horizontal sweep or two vertical sweeps along a border). The times may increase by 0.8 to 1 second for interior sweeps because small pieces of two adjacent screens are copied by GET and PUT. After verifying Table 3 yourself, replace Line 55 with a REM.



Each rectangle represents two pages or 3K RAM, with PMODE shown at upper left. Window is dashed. The six position variables (L,R,U,D,W,H) are also shown.

**Figure 1: Schematic Diagram of Graphics Pages** 

N	lethod		Sh	ifted A	rrow Ke	ey
No.	Name	U	lp	Down	Left	Right
1	GET-and-PU	T 16	.76	16.6	16.77	16.71
2	MID\$=	10	.02	9.88	12.66	12.60
3	VAR\$=	*7	.55	10.05	9.54	*9.63
4	PCLEAR	7	.74	*7.34	*7.26	17.50
Time	s for Method	s When u	sed in	Fast S	croll:	
Up	Down	Left	Rig	ht		
6.81	7.05	6.96	8.5	2		
	Table 3: Time			1		

The benchmark method, GET-and-PUT, takes 16.7 seconds in any scroll direction. The second method, MID\$=, requires 10 seconds for up and down movement, but it is slower for right and left movement because of the second MID\$=. The third method, VAR\$=, takes 10 seconds to move in the three directions that require an extra PEDPY; however, it takes less than eight seconds when moving up. Finally, the fourth method, PCLEAR, takes seven to eight seconds for all moves except those to the right, which (because of additional movement) take twice as long.

Fast Scroll condenses the scrolling routine in Scroll Demo (lines 56 to 96) and uses only the fastest method in each direction (i.e., Method 3 for up and right, Method 4 for down and left). Removal of the code for alternative methods improves execution times. (See Table 3.) If we compare the execution of these methods in Fast Scroll to the execution of GET-and-PUT in Scroll Demo, we see that Fast Scroll is two to two-and-a-half times faster.


### **Applications and Improvements**

These scrolling methods can be adapted readily to joystick or mouse control, and to any graphics screen you create. When using a joystick or a mouse, you can add diagonal scrolls to your options. Method 3 seems to be the easiest routine to generalize for any scrolling direction.

Finally, the size of the spreadsheet or scene across which the window scrolls is not limited to the two-by-two screen shown in Figure 1. With a disk drive and the PCOPY command, the contents of pages 1 to 8 can be updated each time the window reaches a border, so new territory to explore appears continually.

Those of you interested in using the routines described here should contact me for technical information about methods 2 through 4, which are fraught with perils and pitfalls.

(Questions or comments concerning these programs may be directed to the author at 70 Longview Rd., Reading, MA 01867. Please include an SASE when requesting a reply.) Editor's Note: In order to run these programs on a cassette-based system, the following programming lines must be edited: In Line 27 of Listing 1, change the DISK IN DRIVE 0 to TAPE IN RECORDER; In Line 28 of Listing 1, delete the VERIFY DN: command and change both SAVEM commands to CSAVEM; and in Line 20 of Listing 2, change LOADM to CLOADM.



### Listing 1: SCRLDEMO

Ø 'ALL THE RIGHT MOVES'LISTING 1
- BARRY J. MITCHEL - JUNE 1988
2Ø PMODE3:PCLEAR8:SCREEN1,1:PCLS
:DIMC\$(26):FORL=ØT026:READC\$(L):

NEXT: FORL=ØTO53: READP\$, L\$: IFL=3Ø THENEXEC42961: PMODE3, 5: SCREEN1,Ø : PCLS

21 DRAW"BM"+P\$:FORP=1TOLEN(L\$):C =ASC(MID\$(L\$,P)):IFC>63ANDC<91TH ENDRAWC\$(C-64):GOTO25

22 IFC=32THENDRAW"BR4

23 IFC=44THENDRAW"RNEBR3

24 IFC=46THENDRAW"BR2UØBR2

25 DRAW"BR4":NEXTP,L

26 B\$="R96D36L96U36BF4D6BR6NGBR4 ":DRAW"BM3Ø,12C3XB\$;U6BR84C4U4XB \$;R6U3L6U3R6BD32C3L2ØXB\$;E6L6BL9 8C4R6D3NL4D3L6BH1ØL4XB\$;BE36BD8C 2XB\$;R6U6L6D3R4

27 EXEC:CLS1:PRINT"DO YOU WANT T O SAVE THE SCREENS FOR QUICK REC OVERY NEXT TIME ? PRESS N TO BY PASS SAVE, OR ELSE PUT DISK IN D RIVE Ø AND PRESS Y":EXEC44539:IF INKEY\$<>"Y"THEN49

28 VERIFYON: B=PEEK(188)\*256:E=B+ 6143:SAVEM"PAGES1-4", B, E, B:B=E+1 :E=B+6143:SAVEM"PAGES5-8", B, E, B 29 DATABLBU3ER3FD2GL2HLRERFBF, U2 E2F2NL3D2, U4R3FGNL2FGL2BR3, U4R4B G4R4, U4R3FD2GL2BR3, U4R4BG2L2D2R4

,U4R4BG2NLBF2,U4R4BD2D2NL3 3Ø DATAU4D2R4U2D4,BR2NU4BR2,NUR4 NU4,U4BR4G2F2,NU4R4,U4FR2ED4,U4F 4NU4,HU2ER3FD2GL2BR3,U4R4D2L3RBF 2,HU2ER3FD3L3REF

31 DATAU4R4D2L3RDRF,R4U2L4U2R4BD 4,BE4L4R2D4BR2,NU4R4NU4,BU4D2F2E 2U2BD4,NU4ER2FNU4,E4BL4F4,BR2U2H LUBF2REUBD4,BU4R4G4R4

32 DATA"1Ø,5",SCREEN WINDOW BY B ARRY MITCHEL,"1Ø,11",..... JUNE MCMLXXXVIII ....,"26,23",THIS PROGRAM SHOWS THAT BASIC

33 DATA"2,29",HAS FOUR WAYS TO S CROLL THROUGH,"2,35",SPREADSHEET

S AND OTHER HIGH RES, "2,41", DISP LAYS. YOU CAN BROWSE USING 34 DATA"2,47", "THE ARROW, ENTER AND CLEAR KEYS, ", "2, 53", PLUS SHI FT TO REPEAT. THIS TEXT, "2, 59", " IS NORMAL WIDTH, BUT BELOW IT IS 35 DATA"2,65", DOUBLE WIDTH. TEXT AND GRAPHICS, "2,71C3", "CAN BE M IXED IN THREE COLORS, ", "2,77C2", "AS YOU CAN SEE, SO CHARTS AND 36 DATA"2,83C4", GAMES CAN USE TH ESE METHODS TOO., "26,89", NOW PRE SS THE DOWN ARROW TO, "2,95", CONT INUE READING BELOW. 37 DATA"26,1Ø1", USE THE RIGHT AR ROW NOW TO LE, "2, 107", TO START T HE NEXT LINE. A FASTER, "2, 113", S HIFT RIGHT ARROW. PRESS SHIFT @ 38 DATA"26,119", THE TEXT COULD B E REPLACED BY, "2, 125", SCENES FRO M A GAME OR ADVENTURE., "2, 131", Q UADRANT BE CAN CHANGED QUICKLY 39 DATA"26, 137", THIS ENTIRE TEXT IS ON EIGHT, "2, 143", IT IS VIEWE D ON A FIFTH PMODE ON, "2, 149", OF EACH QUADRANT UNDER KEYBOARD 4Ø DATA"2,155", THE LOWER RIGHT Q UADRANT AND SHI, "26, 161", WHEN YO U FINISH READING PRESS, "2, 167", T HE GRAPHICS PAGE LAYOUT. FOR MO 41 DATA"2, 179", P.S. THE PROGRAM CAN BE CHANGED, "42, 185", TO WORK WITH A JOYSTICK OR, "42, 191", MOUS E INSTEAD OF KEYBOARD. 42 DATA"2, 101", ARN THAT THE ENTE R KEY RETURNS, "10, 107", WAY TO SC AN RIGHT IS TO USE THE, "10,113", TO PAUSE AT ANY POINT. 43 DATA"2,119"," CHARTS, GRAPHS, MUSIC SCORES OR", "10,125", "WITH DISK DRIVE, ANY UNGUARDED", "2,1 31", TO ADD UNCERTAINTY TO GAMES. 44 DATA"2,137", "PAGES, FOUR PMOD E ONE QUADRANTS.", "2, 143", E WIND OW WHICH COPIES A PIECE, "2,149" CONTROL. THE CLEAR KEY MOVES TO 45 DATA"2,155", FT CLEAR GOES TO UPPER RIGHT., "2, 161", " SHIFT CLE AR TO SEE A DIAGRAM OF", "2, 167", "RE INFORMATION, WRITE TO ME. 46 DATA"82, 179", BARRY J. MITCHEL ,"82,185",LXX LONGVIEW ROAD,"82, 191", READING MA MDCCCLXVII 47 DATA"14, 5C2", SCHEMATIC DIAGRA M OF GRAPHICS, "6, 11", PAGES. SCRE EN WINDOW IS YELLOW., "10,89", UPP ER LEFT CORNER SHOWS PMODE. 48 POKE26, PEEK(52) + 1AND255: POKE2 5, PEEK(51) - (PEEK(26) =  $\emptyset$ ) : DATA" 18 $\emptyset$ ,41",U,"18Ø,59",D,"98,73",L,"154 ,73",R,"178,18C4",W,"216,33",H



R.S.B. is a complete, OS9-compatible version of Disk Extended Color BASIC. Burke & Burke has added new software to give you OS9-style graphics, sound, printer, and disk I/O. The BASIC you know and love is now running under Level 2 OS9 windows! XT-ROM: Install XT-ROM in your hard disk controller's BIOS ROM socket. It CoCo XT Into your Multi-PAK, and Install the OS9 or BASIC

R.S.B. loads and saves files using OS9's file format. The R.S.B. package includes utility programs that let you transfer BASIC programs and data files between OS9 and BASIC disks. Of course, you can't use R.S.B. to run machine language programs, and some BASIC commands work slightly differently under R.S.B.

Your BASIC programs can take full advantage of great OS9 features like hard disks, no-halt flopples, multi-tasking, and 2 MHz operation.

R.S.B. requires a CoCo 3 with at least 128K RAM, a floppy disk controller with either Tandy Disk Extended Color BASIC or DISTO CoCo 3 CDOS ROM, and Level 2 OS9.



automatically boots and reboots OS9 from your hard disk.

\$19.95

Now BASIC runs hard drives

big floppies, and more!

Palatine, IL 60078-1283 (312) 397-2898

<u>HYPER-I/O</u>

Box 1283

COD's

software, Prestol

**OS9** Utilities

Wild & MV Version 2.1

),P 73 IFR THENPMODE1, 7:GET (Ø, D) - (R-1, D+11), P: PMODE1, 9: PUT(L,U) - (W,H ),P 74 D=D+12:IFP=91THEN67ELSE56 75 PMODE1: POKE25, B: POKE26, S: POKE 27, E: POKE28, Ø: PCLEAR8: GOTO71: EXE CUTION POINTER-192 76 L=W-7:S=PEEK(188) 77 ONR<W ANDM GOTO78,79,80,81:IF P-9THEN55ELSE56 78 GET  $(8, \emptyset) - (W, H)$ , P: PUT  $(\emptyset, \emptyset) - (W - W)$ 8,H), P:GOT082 79 FORS=ØT015:MID\$(P\$(S),1)=MID\$ (P\$(S),2):NEXT:GOTO82 8Ø S=-2:GOSUB94:GOT082 81 PMODE1: POKE25, B: POKE26, 2: PCLE AR8: POKE25, PEEK(9): POKE26, Ø: POKE 188, PEEK(183): PCLEAR8: GOSUB96: PO KE188,S 82 IFU THENPMODE1, 5:GET(R, D) - (R+ 7, H), P: PMODE1, 9: PUT  $(L, \emptyset) - (W, U-1)$ ,P 83 IFD THENPMODEL, 7:GET(R, $\emptyset$ ) - (R+ 7,D-1), P: PMODE1, 9: PUT(L,U) - (W,H) ,P 84 R=R+8:IFP-9THEN77ELSE56 85 S=E-1 86 ONR>7ANDM GOT087,88,89,9Ø:IFP

### Two-Liner Contest Winner . . .

This shortie is a Mastermind-type game in which the goal is to guess the computer's code (use four positions to play the "classic" version). Each position contains a number between 1 and 6. Type in your guess (for example, 2216) and press ENTER. CoCo responds with B (black) for a correct number in the correct position. W (white) indicates a number that is correct but in the wrong position. In a four-position game, four B's would indicate a win.

### The listing:

Ø CLS:PRINT@8,"MINI MASTERMIND": INPUT"HOW MANY #'S";S:DIMN(S,2), G(S):FORI=1TOS:N(I,1)=RND(6):NEX T:PRINT"GUESS MY NUMBER":FORK=1T O9999:FORI=1TOS:N(I,2)=N(I,1):NE XT:PRINT:PRINTK;:INPUTA\$:FORI=1T OS:G(I)=VAL(MID\$(A\$,I,1)):NEXT:F ORI=1TOS

1 A=(N(I,2)=G(I)):PRINTCHR\$(66\*-A);:N(I,2)=N(I,2)\*(A+1):G(I)=G(I) )\*(A+1)+A:T=T-A:NEXT:IFT=S THENP RINT" YOU WIN!"ELSET=Ø:FORI=ITOS :FORJ=1TOS:A=(G(I)=N(J,2)):PRINT CHR\$(87\*-A);:N(J,2)=N(J,2)\*(A+1) :G(I)=G(I)\*(A+1)+A:NEXTJ,I,K ' (C) 1988 M. TOEPKE

Michael Toepke Oak Harbor, WA

(For this winning two-liner contest entry, the author has been sent copies of both *The Rainbow Introductory Guide to Statistics* and its companion *The Rainbow Introductory Guide to Statistics Tape.*)

-8THEN55ELSE56 87 GET $(\emptyset, \emptyset) - (W-8, H), P:PUT(8, \emptyset) - (W-8, H)$ W,H),P:GOTO91 88 FORS=ØTO15:MID\$(P\$(S),2)=MID\$ (P\$(S),1):NEXT:GOT091 89 S=Ø:GOSUB94:GOTO91 9Ø PMODE1: POKE25, B: POKE26, Ø: POKE 27, S: POKE28, 255: PCLEAR8:: GOSUB95 91 IFU THENPMODEL:GET(R-8,D)-(R-1, H), P: PMODE1, 9: PUT  $(\emptyset, \emptyset) - (7, U-1)$ ,P 92 IFD THENPMODEL, 3:GET  $(R-8, \emptyset) - ($ R-1, D-1, P: PMODE1, 9: PUT(Ø, U) - (7, H), P 93 R=R-8: IFP-8THEN86ELSE56 94 POKE36, W ANDS: POKE35, S/256+E+ 48:FORS=ØTO15:P\$=P\$(S):NEXT:PCOP Y17T09: PCOPY18T010: RETURN 95 POKE25, PEEK(9): POKE27, PEEK(53 ): POKE28, PEEK(54) 96 POKE29, PEEK(73): POKE3Ø, PEEK(7 4): POKE31, F: POKE32, G: RETURN 97 PCOPY7T09: PCOPY8T01Ø:R=256:D= 192:GOT056 98 PCOPY5T09: PCOPY6T01Ø:R=256:D= Ø:GOTO56 99 R=Ø:D=(U>ØAND12)+D:PMODE3:GET (Ø, D/2) - (W, D/2+95), P: PMODE1, 9: PU

### Listing 2: FASTSCRL

 $T(\emptyset, \emptyset) - (W, H), P:GOTO56$ 

Ø 'ALL THE RIGHT MOVES'LISTING 2 - BARRY J. MITCHEL - JUNE 1988 2Ø PMODE3:PCLEAR8:PCLS:SCREEN1,1 :LOADM"PAGES1-4", Ø:EXEC42961:PMO DE3, 5: PCLS: SCREEN1, Ø: LOADM" PAGES 5-8", Ø: EXEC42961 49 PMODE3: POKE188, PEEK(183): PCLE AR6: POKE188, PEEK(186): PMODE1, 9 5Ø CLEAR: CLS3: PRINT"COCO2 HIGH-R ES GRAPHICS SCROLLER", , " JUNE 88 BY BARRY J. MITCHEL", ,, "THIS VERSION USES FASTEST METHODOF MO VING WINDOW ON 2 X 2 SCREEN 51 PRINT"3.VAR\$= (QUICKEST UP AN D RIGHT) 4. PCLEAR (FASTEST DOWN AND LEFT) ", , "PRESS ANY KEY TO BE GIN DEMO": EXEC44539 52 W=255:H=191:E=PEEK(183):B=PEE K(186):DIMD,R,S,P\$,F,G,P\$(15),P( 38):FORL=ØTO15:U=VARPTR(P\$(15-L) ): POKEU, 192: POKEU+2, L\*3/4+B: POKE U+3, L\*192ANDW:NEXT 53 FORP=27TO3Ø: POKE (P<29) \*18+44+ P, PEEK(P):NEXT:F=PEEK(31):G=PEEK (32)54 PCOPY1TO9: PCOPY2TO1Ø: GOTO56 55 PRINT"KEY"P"TIME"TIMER/60:EXE C42961:EXEC 56 SCREEN1: POKE33, 127: U=1+H-D:L= 1+W-R:EXEC44539:P=ASC(INKEY\$):ON P-7GOT085,8Ø,74,,97,99:TIMER=Ø:I FP=21THEN85ELSEIFP>950RP<91THEN5 ØELSEONP-9ØGOT074,98,8Ø

59 IFD<12THEN56ELSEPOKE33,B-1:U= E-1:FORD=D TOD+(P=95AND12-D)STEP -12:POKE35,U:POKE36,W:FORS=1TO15 :P\$=P\$(S):NEXT

62 IFL THENPMODE1:GET(R,D-12)-(W ,D-1),P:PMODE1,9:PUT(Ø,Ø)-(L-1,1 1),P

63 IFR THENPMODE1,5:GET(Ø,D-12)-(R-1,D-1),P:PMODE1,9:PUT(L,Ø)-(W ,11),P

64 NEXT: IFP=95THEN55ELSE56

71 GOSUB95:IFL THENGET(R,D)-(W,D +11),P:PMODE1,9:PUT(Ø,U)-(L-1,H) ,P

72 IFR THENPMODE1,7:GET(Ø,D)-(R-1,D+11),P:PMODE1,9:PUT(L,U)-(W,H ),P

73 D=D+12:IFP=91THEN75ELSE56 74 U=18Ø:S=193

75 IFD>H THEN55ELSEPMODE1,3:POKE 25,B:POKE26,S:POKE27,E:POKE28,Ø: PCLEAR8

8Ø IFR>W THEN56ELSEPOKE33,B-1:L= E+47:FORR=R TOW+(P=9ANDR-W)STEP8 :POKE35,L:POKE36,W-1:FORS=ØTO15: P\$=P\$(S):NEXT:PCOPY17TO9:PCOPY18

### HOLIDAY SPECIALS from SPORTSware

Offer good thru 31 Jan 89. Previous orders excluded.

WARGAME DESIGNER: The LAST wargame you will ever need to buy. Play the 4 scenarios included. Modify them. Create your own 1 and 2 player simulations! Perfect for wargamers, adventurers, and science fiction addicts. See the RAIN-BOW AUGUST 88 review. You get 2 flippy disks & 23 page manual. Requires COCO 3 w/ 1 drive & RGB, CMP monitor or TV. Works great with ram disk. Regular \$29.00 Sale ONLY \$25.00.

#### STAND ALONE WGD SCENARIOS

INVASION NORTH: lead your modern forces across the river & capture 9 enemy held objectives.

ATTACK ON MOSCOW: Relive the WW2 German assault on Moscow.

ROBOT COMMAND: Enter the command post. Fight your way to the central computer and disable it.

DUNGEON WARRIOR: Rescue Jamie from her cell deep in Zarcon's dungeon. GHOST HUNTERS: You and your team must clear the mansion of ghosts or die trving.

DESERT RATS: A free for all tank battle in the wastelands of North Africa.

ZULU REVENGE: A few hundred British soldiers face repeated assault by thousands of Africa's most feared warriors? You command!

All of the above are for 1 & 2 players. WGD is not necessary to play. WGD owners can modify these games with the WGD system.

Each of the above scenarios is only \$15.00 and comes w/ manual. Requires COCO 3 & 1 disk drive.

WGD ICON SETS: One disk full of Unit and Terrain Icon sets for use with the WGD System. Just \$10.00

GRIDIRON STRATEGY: The BEST football strategy game ever written for the COCO 3. See the AUGUST 87 RAINBOW review. RGB CMP or TV. For two players. Unique playing system keeps the tension high! COCO 3 w/ 1 disk drive. Was \$21.00 NOW \$18.00 Set, Hut, Order!

BY POPULAR DEMAND; WEEKLY WINNER 2.0 our innovative lotto player's best friend is now available on disk and tape for both COCO 3 and COCO 2. Enhance your chances of winning your State lottery. For 3, 4, and 6 digit lottos with 1 to 50 number variations. All versions, tape or disk, ONLY \$15.00

All orders shipped FIRST CLASS FREE within 24 hours of receipt. ORDER YOUR FUN TODAY!

SPORTSware 1251 S. Reynolds Rd. Suite 414, Toledo, OH 43615 (419) 389-1515 FREE Catalog on disk (COCO 3 only) Send \$3.00 to cover cost of disk & mail. SEE before you BUY. Deduct \$3.00 from any product ordered from the flippy disk! Both sides full of value. TOIØ

82 IFU THENPMODE1,5:GET(R,D)-(R+ 7,H),P:PMODE1,9:PUT(W-7,Ø)-(W,U-1),P

83 IFD THENPMODE1,7:GET(R,Ø)-(R+ 7,D-1),P:PMODE1,9:PUT(W-7,U)-(W, H),P

84 NEXT: IFP-9THEN55ELSE56

85 S=E-1

9Ø IFR>7THENPMODE1:POKE25,B:POKE 26,Ø:POKE27,S:POKE28,255:PCLEAR8 ::GOSUB95ELSE55

91 IFU THENGET (R-8, D) - (R-1, H), P: PMODEL, 9: PUT (Ø,Ø) - (7, U-1), P

92 IFD THENPMODE1,3:GET(R-8,Ø)-( R-1,D-1),P:PMODE1,9:PUT(Ø,U)-(7, H),P

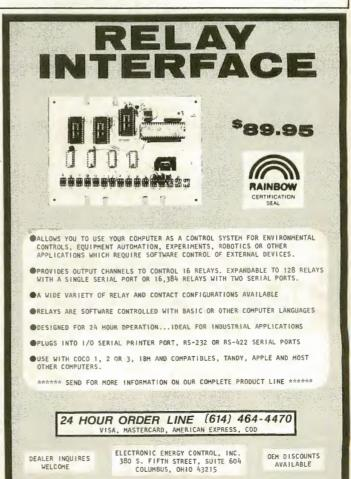
93 R=R-8:IFP-8THEN9ØELSE56

95 POKE27, PEEK(53): POKE28, PEEK(5
4): POKE29, PEEK(73): POKE3Ø, PEEK(7
4): POKE31, F: POKE32, G: POKE25, E: RE
TURN

97 PCOPY7T09:PCOPY8T01Ø:R=256:D= 192:GOT056

98 PCOPY5T09:PCOPY6T01Ø:R=256:D= Ø:GOT056

99 R=Ø:D=(U>ØAND12)+D:FORU=ØTOH STEP12:L=(D+U)/2:PMODE3:GET(Ø,L) -(W,L+5),P:PMODE1,9:PUT(Ø,U)-(W, U+11),P:NEXT:GOTO56



\*\*\*\*\*\*

Give us your best: Join the ranks of these courageous CoCoists in showing the Color Computer world your high score at your favorite micro-diversion. We want to put your best effort on record in THE RAINBOW'S "Scoreboard" column. All entries must be received 60 days prior to publication. Entries should be printed legibly — and must include your full name, address, game title, company name and, of course, your high score. Each individual is limited to three score entries per month. Send your entries to Scoreboard, c/o THE RAINBOW. For greater convenience, your high scores may also be sent to us through the MAIL section of our Delphi CoCo SIG. From the CoCo SIG> prompt, pick MAIL, then type SEND and address to: EDITORS.

### Current Record Holder

Shutout

	DRACONIAN	
	114,470	*Donna Ashby, Annandale, VA
	ENCHANTER	
	400/223	*Konnie Grant, Toledo, OH
	202	(Computerware) *Roy Grant, Toledo, OH
	100	Milan Parekh Anabeim CA
	FIRESTORM (	Milán Parekh, Anaheim, CA THE RAINBOW, 1/86) *Chad Presley, Luseland,
	22 505	*Chad Presley, Luseland,
		Saskatchewan
	11,250	Stephane Martel, Laval, Quebec
	5,680	Kathy Rumpel, Arcadia, WI
	3,760	Rick Beevers, Bloomfield, MN
	3,505	Blake Cadmus, Reading, PA
		TACK (Radio Shack)
	31,100	*Upton Thomas, Arnold, MD
	29,030	David Czarnecki, Northhampton, MA
	26,370 22,250	Jeff Remick, Warren, MI Dave Staub, Moundsville, WV
	11,830	Shelden Benney, Green Bey
	11,000	Sheldon Penney, Green Bay, Newfoundland
	GALAGON (S	pectral Associates)
	751,020	*Sofia Giorgi, Brasilia, Brazil
	357,890	Jason Clough, Houston, TX
	328,820	Bernard Burke, Lee's Summit, MO
	249,960	Matthew Fumich, Munford, TN
	169,410	Danny Dunne, Pittsfield, NH
	GANTELET (D	hiecom Products)
	45,235,820	★Ken Hubbard, Madison, Wi
	23,643,720	Geran Stalker, Rivordalo, GA
	20,921,490	Randall Edwards, Dunlap, KS
	10,222,940	Clinton Morell, Sacramento, CA
	7,493,340	Stirling Dell, Dundalk, Ontario
		(Diecom Products)
	17,701,060	★Bryan Bell, Manassas, VA RAINBOW, 8/86)
	600	*Brian Matherne, Gretna, LA
	GHANA BWAL	NA (Radio Shack)
	2,350,750	*Michael Heitz, Chicago, IL
	702,520	Joseph Delaney, Augusta, GA
	282,070	Kelly Jones, West Salem, OH
	105,820	David Reash, Hadley, PA
	GIN CHAMPIC	N (Radio Shack)
		Jimmy Garner, Ft. Worth, TX
	1,120-0	•Kim Johns, Port Cog., British
	Columbia	
		R (NOVASOFT)
	2,031,800	*Gary Grant, Exeter, Ontario
		CHALLENGE (Diecom Products)
	67,710 GROBOT (Ch	*H. Dingwell, Litchfield, CT Idren's Computer Workshop)
	9,665	*Wendy Staub, Moundsville, WV
	8,090	Curt Lebel Louisville KY
	HELICOPTER	HERO (THE RAINBOW, 3/88)
	103	*Phil Holsten, Moraga, CA S GUIDE TO THE GALAXY (Infocom)
	HITCHHIKER'	S GUIDE TO THE GALAXY (Infocom)
	400/359	*Rov Grant, Toledo, OH
	400/422	Jeff Holtham, Waterloo, Ontario Brad Wilson, Lithia Springs, GA
	400/510	Brad Wilson, Lithia Springs, GA
		NCIDENT (Radio Shack)
	4,861	*Shara and Chris Euton, Lilburn, GA
	3 631 600	(Diecom Products) *Douglas Paulson, Richfield, ID
	3,173,200	Charles Boyd Amerillo TY
	2,676,300	Charles Boyd, Amarillo, TX Janet Boyd, Amarillo, TX Jack Faircloth, Nashville, TN
	1,335,500	Jack Faircloth, Nashville, TN
	1,141,650	Craig Pennell, Amarillo, TX
,	JOKER POKER	(THE RAINBOW, 3/87)
	62,067,906	Carole Rueckert, Mansfield, OH
X	XXX	$\star$
		*************

*****	RA	
******	high score at your favorite mic "Scoreboard" column. All entrie legibly — and must include your Each individual is limited to three For greater convenience, your	hks of these courageous CoCoists in show cro-diversion. We want to put your best as must be received 60 days prior to public full name, address, game title, company n e score entries per month. Send your entr r high scores may also be sent to us throu prompt, pick MAIL, then type SEND and a
£		Current Record Holder • Shu
I	ADVANCED STAR*TRENCH (THE RAINBOW, 7/86) 4,750 *Stephane Martel, Laval, Quebec	DALLAS QUEST (continued) 85 David and Shirley Johnson, Leicester,
C	4,475 David Schaller, Clarkston, WA 4,500 Frankie DiGiovanni, Olney, MD	NC 86 Roy Grant, Toledo, OH
T	4,300 Jeffrey Warren, Waynesville, NC	86 Melanie Moor, Florence, AL
*	3,960 Maurice MacGarvey, Dawson Creek, British Columbia	89 Ari Enkin, Neapen, Ontario DEF MOV (THE RAINBOW, 1/87)
1	ASTRO BLAST (Mark Data) 48,825 *Tony Bacon, Mt. Vernon, IN	50,566 *Frankie DiGiovanni, Olney, MD
C	BASH (SRB Software)	43,806 Domingo Martinez, Miami, FL 35,331 David Schaller, Clarkston, WA
*	744,900 *Andy Carter, North Charleston, SC BEE ZAPPER (THE RAINBOW, 9/87)	31,673 Douglas Bacon, Middletown, CT
*	28,275 #William Currie, Bryans Road, MD	30,753 Pasha Irshad, Silver Spring, MD DEMOLITION DERBY (Radio Shack)
	15,785 David Hartmann, Osoyoos, British Columbia	100,500 ★Richard Winkelbauer, Bronx, NY DEMON ATTACK (Imagic)
7	12,825 Frederick Lajoie, Middleton, Nova	279,435 #Jon Hobson, Plainfield, WI
×	Scotia 12,350 Tom Carpenter, Palenville, NY	202,260 Tom Briggs, Hillsdale, NY
5	12,175 Sara Mittelstaedt, Kiel, WI	89,285 Upton Thomas, Arnold, MD 72,410 Glenn Hodgson, Aberdeenshire,
T	BLITZ (THE RAINBOW, 6/88) 32,440 ★Joel Klein, Indianapolis, IN	Scotland
*	BOUNCING BOULDERS (Diecom Products)	DESERT PATROL (Arcade Animation)
1	10,930 *Patrick Garneau, Ste-Croix, Quebec BIOSPHERE (Radio Shack)	234,300 ★Steven Turcotte, Matane, Quebec DESERT RIDER (Radio Shack)
	64,000 <b>*</b> Ty Stocksdale, Racine, WI	80,703 *Thomas Payton, Anderson, SC
*	51,925 *Wendy Staub, Moundsville, WV	65,351 Jason Hackley, Clinton, CT 64,789 Roby Janssen, Clear Lake, IA
X	CANYON CLIMBER (Radio Shack)	63,014 Rebecca Henderson, Ballston Spa,
	1,725,100 *John Guptill, Columbia, MO 1,627,500 Matthew Fumich, Munford, TN	NY 62,702 William Currie, Bryans Road, MD
*	293,200 Alan Kramer, Cooksville, MD	DEVIL ASSAULT (Tom Mix)
×	213,400 Sara Mittelstaedt, Kiel, WI 202,000 David Brown, New Waterford, Nova	1,866,100 *Stephane Martel, Laval, Quebec 623,550 Dale Krueger, Maple Ridge,
	Scotia	British Columbia
1	CASHMAN (MichTron) 9,870 *Martin Parada, Arcadia, CA	75,000 Blake Cadmus, Reading, PA 40,800 Benoit Landry, Drummondville,
*	CAVEWALKER (Radio Shack)	Quebec
	27,380 #William Currie, Bryans Road, MD COLOR BASEBALL (Radio Shack)	DONPAN (Radio Shack) 53,100 ★Jim Davis, Sandwich, IL
T	387-0 ★●Joel Stocksdale, Racine, WI 238-0 ●John Valentine, Marlborough, CT	52,600 Eric Olson, Wheaton, IL
×	238-0 •John Valentine, Marlborough, CT 149-0 •Jon Breckel, Wilmington, OH	DOWNLAND (Radio Shack) 125,450 *Pat Norris, O'Fallon, MO
5	137-0 •Scott Galvao, Tiverton, RI 137-0 •Jennifer Johnson, Meriden, CT	99,980 Danny Wimett, Rome, NY
T	130-0 •Matthew Snider, Pinehurst, TX	98,985 Karl Gulliford, Summerville, SC 97,740 Stephane Deshaies, Beloeil, Quebec
×	130-2 Greg Allen, Atwater, CA 125-0 •Andrew Smith, Cincinnati, OH	89,490 Neil Edge, Williston, FL
1	119-0 •Adam Silverstein, Chicago, IL	77,254 Tom Audas, Fremont, CA 73,346 Jean-Francois Morin, Loretteville,
C	111-2 David Czarnecki, Northhampton, MA 96-0 •Chad Blick, Irwin, PA	Quebec 70,142 Chris Goodman, Baltimore, MD
*	95-0 •Philip Salathe, South Sutton, NH	68,142 Cooper Valentin, Vavenby,
*	78-0 •Ronald Reynolds, Ottawa, IL 74-0 •Mike Korte, Vienna, VA	British Columbia 67,721 Keith Yampanis, Jaffrey, NH
5	46-0 •Patrick James, Scott AFB, IL COLOR CAR (NOVASOFT)	62,442 Eddie Lawrence, Pasadena,
7	343,075 *Duncan Cameron, Chippewa Falls,	Newfoundland 55,300 Patrico Gonzalez, Buenos Aires,
XXXXXXXXXX	WI 316,550 Alan Martin, Cornwall, Ontario	Argentina
1	113,970 Chad Blick, Irwin, PA	50,362 Jennifer Johnson, Meriden, CT 49,500 Danny Perkins, Clifton Forge, VA
	110,870 Martin Parada, Arcadia, CA COLOR POKER (THE RAINBOW, 4/83)	49,441 Kevin Pater, Port Alberni, British
*	44,022,600 *Earl Foster, Lynchburg, VA	Columbia 49,254 David Brown, New Waterford, Nova
2	THE CONTROLLERS (THE RAINBOW, 2/88)	Scotia
T	148 *Phil Holsten, Moraga, CA 188 Frederick Lajoie, Middleton, Nova	44,281 Kelly Jones, West Salem, OH 43,502 Mike Ells, Charlotte, MI
×	Scotia	43,369 Jason Kloostra, Jenison, MJ
1	Ballas QUEST (Radio Shack) 81 *Brad Wilson, Lithia Springs, GA	41,896 Antonio Hidalgo, San Jose, Costa Rica
T	85 Paul Summers, Orange Park, FL	40,360 Jesse Binns, Phoenix, AZ
*	*********	********

\*

JOKER POKER (continued) Jon Fogarty, Yale, MI Brenda Kim, Athens, OH 21,733,284 8,179,710 Curtis Trammel, Murphysboro, IL Blain Jamieson, Kingston, Ontario Todd Noel, Nash Creek, New Brunswick 3,796,898 2,793,285 325.887 JUNIOR'S REVENGE (Computerware) 2,503,000 \*Stephane Martel, Laval, Quebec Keith Cohen, Rocky Mount, NC (THE RAINBOW, 11/84) \*Charlie Ginn, Augusta, GA Joel Klein, Indianapolis, IN 257 600 JUNKFOOD 535,760 18,990 KING PEDE (T & D Software) 83,855 \*Mike Snyder, Allen, OK KNOCK OUT (Diecom Products) 183,675 \*Rush Caley, Port Orchard, WA 162,555 Martin Parada, Arcadia, CA 147,235 Mike LeBrun, Cornwall, Ontario KORONIS RIFT (Epyx) ★Tony Harbin, Cullman, AL Russell Johnson, Sarnia, Ontario John Farrar, Lebanon, TN 186,710 184,180 184,120 174,810 Donald Cathcart, Halifax, Nova Scotia TALSTON Donato Cathcart, Hamax, Nova Sch 133,990 Paul Blessing, Spring, TX
 KUNG-FU DUDE (Sundog Systems) 32,000 \*Tony Geitgey, University Park, PA 12,150 Cody Deegan, Fallon, NV
 THE LAIR (Freebooter Software) 112,940 \*James Walton, Pittsburgh, PA LANDER (T&D Software) LANDER (7&D Software) 780 \*Ari Enkin, Neapen, Ontario LASER SURGEON: THE MICROSCOPIC MISSION (Activision) 42,767 \*Joe Stanley, Harrisburg, IL LUNAR-ROVER PATROL (Spectral Associates) 45,700 \*Kameron Pence, Little Rock, AR 37,890 Dave Staub, Moundsville, WV 20,000 Winsent Trombury, Motore Quob 30,000 Vincent Tremblay, Matane, Quebec MARBLE MAZE (Diecom Products) 353.220 \*David Boland, Dubuque, IA F 17,530 Dave Staub, Moundsville, WV F A MAZING WORLD OF MALCOLM MORTAR (Radio Shack) 6,125 \*Stephen McJohnathan, Keymar, MD 5,030 Jeanne Henning, Quincy, IL MEMOCARDS (THE RAINBOW, 8/87) 3,130 \*Lice Corport Of David Corport ★Lise Gagne, St-David, Quebec Brian Willwerth, Hingham, MA Edward Kavanaugh, North Easton, MA 3,120 1.418 1,414 Sara Mittelstaedt, Kiel, WI 1,122 Phil Holsten, Moraga, CA MISSION: F-16 ASSAULT (Diecom Products) 468,750 \*Karen Jessen, Cleveland, OH Stirling Dell, Dundalk, Ontario Jeremy Pruski, Sandwich, IL Donald Cathcart, Halifax, Nova Scotia Mike Grant, Fresno, CA 355,570 318,160 144,510 137,920 Mike Grain, riesno, CA MissiON: RUSH'N & SSAULT (Diecom Products) 361,750 \*Clay Jones, Wooster, OH 195,250 Kelly Jones, West Salem, OH MONSTER MAZE (Radio Shack) 12,950 \*Paul DeVita, Vallejo, CA MOON SHUTTLE (Datasoft) \*Christopher Cromwell, Monument, 16,220 CO **ONE-ON-ONE** (Radio Shack) UNE-ON-UNE (Hadio Shack) 1,310-0 \*\*Jon Breckel, Wilmington, OH 1,302-0 •Thomas Payton, Anderson, SC 1,276-0 •Jonathan Dorris, Indianapolis, IN 1,260-0 •Brandon Reece, Chickamauga, GA 1,242-0 •William Currie, Bryans Road, MD 1,210-0 •Gregg Thompson, Chesterfield, VA OUTHOUSE (MichTron) 59.641 +Sam Zahal Ocal Ocator 20 \*Sam Zehei, Coal Center, PA Dave Staub, Moundsville, WV 59,641 38,640 PAC PANIC (Cougar) 34,950 \*Heather Hamblen, Bar Harbor, ME PITFALL II (Activision) \*Keith Catrett, Montgomery, AL John Akan, Chippewa Falls, WI David Cornette, Green Bay, WI 197,048 164.088 159,400 104,479 David Stewart, Kent, OH POLTERGEIST (Radio Shack) \*Jon Breckel, Wilmington, OH 3.300 **OOYAN** (Datasoft) 373,900 \*Duncan Cameron, Chippewa Falls, WI

Jeff Mrochuk, Edmonton, Alberta

236,650

**POOYAN** (continued) William Cathey, Kings Mtn., NC 111.600 PROSPECTOR (THE RAINBOW, 12/88) 15,150 4,050 \*Cray Augsburg Jutta Kapfhammer 3,550 Lauren Willoughby PYRAMID (Radio Shack) \*Jason Ebbeling, Berkshire, MA 220 
 220
 \*Jason Eobeling, Berkshire, MA

 PYRAMID 2000 (Fadio Shack)
 220

 \*Darren King, Yorkton, Saskatchewan

 220
 \*Mike Snyder, Allen, OK

 125
 Chris VanOosbree, Emmetsburg, IA

 100
 Peter Antonacopoulos, Toa Baja,
 Puerto Rico QUIX (Tom Mix) \*/ \*John Haldane, Tempe, AZ Curtis Goodson, Sao Paulo, Brazil Milan Parekh, Anaheim, CA Elisa Goodson, Sao Paulo, Brazil 8,407,772 1,201,383 326,192 Martin Parada, Arcadia, CA RADIO BALL (Radio Shack) (Radio Shack) \*Jocelyn Gagne, St-David, Quebec Lise Gagne, St-David, Qeubec Richard Winkelbauer, Bronx, NY Eric Mellon, Newark, DE Steve Slaven, Yakima, WA Mike Snyder, Allen, OK Jake Runge, Franklin, OH Matt Wardell, Tacoma, WA 1,780,870 1,116,050 996,750 800,150 760,380 607.950 RED ALERT (Ark Royal) Ensign-\*Richard Kelton, Newport News, VA 
 Class 4
 Anticiato Relion, Nenport News,

 1,000,948
 \*Steven Ujvary, Calgary, Alberta

 323,167
 Kenneth Hill, Severna Park, MD

 292,633
 David Richards, Huntington, WV
 Donald Cathcart, Halifax, Nova Scotia Russell Johnson, Sarnia, Ontario 288 084 270,000 RETURN OF THE JET-I (Thunder Vision) 336,563 \*Jesse Collicott, Inman, KS RETURN OF JUNIOR'S REVENGE3RESCUE ON RETURN OF JUNIOR'S REVENGE3RESCUE FRACTALUS (Epyx) ) 1,000,948 \*Steven Ujvary, Calgary, Alberta 323,167 Kenneth Hill, Severna Park, MD 292,633 David Richards, Huntington, WV 288,084 Donald Cathcart, Halifax, Nova Scotia 270,000 Russell Johnson, Sarnia, Ontario RETURN OF THE JET-I (Thunder Vision) 225 Fed + Jesee Collicett Leman, KS 336,563 \*Jesse Collicott, Inman, KS RETURN OF JUNIOR'S REVENCE (Colorware) \*Chad Presley, Luseland, Saskatchewan 1,792,800 ROGUE (Epyx) 71,833 \*Jon Fogarty, Yale, MI Marshall Weisenburger, Quincy, IL Hans Lutenegger, Madison, IA Melanie Lapoint, Fitchburg, MA Paul Blessing, Spring, TX Frankie DiGiovanni, Olney, MD 63 934 43,222 27,542 21,682 15 445 SAILOR MAN (Tom Mix) SAILOR MAN (Tom Mix) 231,700 \*Luis Camino, Lima, Peru SANDS OF EGYPT (Radio Shack) 67 \*Tristan Terkuc, Richmond, Ontario 82 Edward Rocha, Cobleskill, NY 85 Paul Summers, Orange Park, FL 86 Roy Grant, Toledo, OH 87 Neil Haupt, Elyria, OH SAUCER DEFENSE (THE RAINBOW, 4/87) 40.000 \*Deau Hartman, Oenvoor, British 40,000 \*David Hartmann, Osoyoos, British Columbia Frankie DiGiovanni, Olney, MD 4,000 SHAMUS (Radio Shack) \*Scott Galvao, Tiverton, RI Doug Burns, Moscow, OH Greg Allen, Atwater, CA John Garness, Newell, SD 30,515 29,850 28,150 25.450 25,450 John Garness, Newell, SD SHOOTING GALLERY (Radio Shack) 27,270 ★Jocelyn Heliyer, Montgomery, IL 25,510 Donaid Knudson, Minot, ND 20,480 Kevin Pereira, Corsicana, TX SHOOT'N RANGE (THE RAINBOW, 8/87) 55,623 ★Paul Robbins, Picagune, MS 14,702 Richard Winkelbauer, Bronx, NY 13,794 Phillip Holsten, Modesto, CA 6 082 Dowid Marrison Brows, ME David Morrison, Brewer, ME Benoit Landry, Drummondville, 6,082 5,433 Quebec SLAY THE NERIUS (Radio Shack) 73,091 \*Jeff Remick, Warren, MI

\*

SPACE INVADERS (Spectral Associates) 3,920 \*Ari Enkin, Neapen, Ontario SPACE ASSAULT (Radio Shack) \*Jeff Remick, Warren, MI Jason Kopp, Downs, IL 13,110 7,280 6,200 John Weaver, Amsterdam, NY SPEED RACER (MichTron) \*Christopher Cromwell, Monument, CO 94,430 SPEEDSTER (THE RAINBOW 8/87) 211,300 \*Paul Robbins, Picayune, MS 103,140 Richard Winkelbauer, Bronx, NY Jason Landreth, Texico, IL Jennifer Johnson, Meriden, CT Kevin Pereira, Corsicana, TX 88 090 60,430 44,540 SPIDERCIDE (Radio Shack) (Hadio Snack)
\*Mike LeBrun, Cornwall, Ontario David Morrison, Brewer, ME Wendy Staub, Moundsville, WV Dave Staub, Moundsville, WV 27,730 3,460 2 500 1,840 1,650 Philip Salathe, South Sutton, NH SPRINGSTER (Radio Shack) 303,520 \*Mavis Hartmann, Osoyoos, British Columbia Denise Root, Thorndale, PA STAR BLAZE (*Radio Shack*) 6,550 \*Flint Weller, Swarthmore, PA STRATA (THE RAINBOW, 5/88) 2,888 \*Paul Robbins, Picayune, MS 2,768 H. Dingwell, Litchfield, CT TEMPLE OF ROM (*Radio Shack*) 604,000 \*Troy Graham, Arnold, MD 507,700 Adam Broughton, Morris, PA 303,600 Tim Hennon, Highland, IN 138,400 Gary Budzak, Westerville, OH 125,200 Michelle Murray, Salem, IN THEXDER (*Sierra On-Line*) Columbia THEXDER (Sierra On-Line) 2,033,000 \*Frankie DiGiovanni, Olney, MD Tom Gauwitz, Roanoke, IL Steve Hallin, Biloxi, MS Timothy DeJong, Rock Valley, IA ,823,900 1.411.700 312,300 274,300 TIME BANDIT (MichTron) 76,030 + Brent Morgan, Centerville, OH 59,020 Stephanie Morgan, Centerville, OH TREKBOER (Mark Data) 

 THERBOEH (Mark Data)

 123
 \*Roy Grant, Toledo, OH

 132
 Matthew Fumich, Munford, TN

 TRIG ATTACK (Sugar Software)

 196,000
 \*Cassaundra Stewart, Sacramento, CA

 TUT'S TOMB (THE RAINBOW, 7/88)

 53,280
 \*William Currle, Bryans Road, MD

 VABL OC (Badio Shack)

 53,280 \*William Currie, Bryans Hoad, MD VARLOC (Radio Shack) 2,032 \*Tony Harbin, Cullman, AL 2,032 \*Edward Rocha, Cobleskill, NY 2,013 Ryan Grady, Newbury Park, CA 2,011 Antonio Souza III, North Dartmouth, MA MA 2,008 Philip Puffinburger, Winchester, VA VICIOUS VIC (THE RAINBOW, 7/86) 18,813 #Talib Khan, Bronx, NY 15,063 John Conley, Everett, WA 14,613 Carolyn de Lambert, Everett, WA 11,902 Martha James, Swarthmore, PA Karl Gulliford, Summerville, SC 10,489 WARP FACTOR X (Prickly-Pair) 10,577,051 \*Doug Lute, Clymer, PA WILDWEST (Tom Mix) 35 \*Paul Summers, Orange Park, FL WISHBRINGER (Infocom) 400/201 \*Brad Wilson, Lithia Springs, GA WIZARD'S DEN (Tom Mix) 593,950 \*Richard Winkelbauer, Bronx, NY 593,950 425,350 425,350 Leif Smedberg, Columbia City, IN 195,050 Mark Touchette, Preston, CT WRESTLE MANIAC (Diecom) NIAC (Diecom) \*Marc Reiter, Cincinnati, OH Louis Bouchard, Gatineau, Quebec Tony Bacon, Mt. Vernon, IN David Brown, New Waterford, Nova 956,971 546.315 45,483 42,105 Scotia Doug Burns, Moscow, OH 41,125 ZONERUNNER (Radio Shack) 5,918 \*Sam Zehel, Coal Center, PA 5,918 \*Sam Zenel, Coal Center, PA ZONX (THE RAINBOW, 10/85) 12,000 \*Adam Broughton, Morris, PA — Angela Kapfhammer ⊀

(

(

K

(

## 

In conjunction with THE RAINBOW'S Scoreboard, we offer this column of pointers for our game-playing readers' benefit. If you have some interesting hints, tips or responses to questions, or want help yourself, we encourage you to write to the Scoreboard, c/o THE RAINBOW.

In response to questions from:

• Timothy Bishop: In *Black Sanctum*, the woman's hair is one of the ingredients you need to complete the game. If you aren't wearing the cloak, you will get sent back into the closet where the mirror is.

• James Wilcox, Mike Walter and Mark Fernandez: In *Dungeons of Daggorath*, you get ice out of rime with the definition of rime, which is white frost or the freezing of vapor in drifting fog. The strategy of killing the wizard's image is to attack and run. The evil knight is killed by 10 or 15 hits with the iron sword. Just remember to drop all the items except the attack weapon and the torch. After you kill the wizard's image you cannot get your stuff or the scroll back.

#### Mike Sillanpaa Campbell River, British Columbia

• Charles Bell: In Lighthouse Adventure, to get past the guard SAY MARPLE.

In Escape from Sparta, each computer can be accessed by inserting a chip (each computer takes only one color) and typing ON. The chips are in the rubble remaining from destroyed robots. Just SEARCH RUBBLE and TAKE GREENCHIP (or REDCHIP or SILVERCHIP). Normally a robot in the same room as a computer will have a chip that turns on the computer. The Silverchip only works in one of the Escape Pods.

> Joel F. Klein Indianapolis, IN

• John Sprinkle: To pass the 3rd level in *Dungeons of Daggorath* you have to destroy the wizard by going to the longest hall in the game and hitting the wizard once with the Ice ring and twice with the Fire ring. He will die and drop a scroll that you can't pick up because you are transported to the fourth level.

• Tommy Upton: To get past the wheat field in *Dallas Quest* go in the pasture and move around; the bulls will become restless. They will kill you if you do not PLAY HORN. The bulls will uncover a grave stone that will tell you the direction to go in the wheat field.

> John Johnson Winter Park, FL

#### Scoreboard:

In *Trekboer*, when you give the capsule to the spider it doesn't kill him, it merely knocks him out. The second spider you encounter is really the first one back in action. If you pick up the spider and drop him in the room where you get the plant and are ready to leave, type PRESS RED and go to the grate. You will have no problem with the second spider.

I can get past the grate to the stream of lava, go east and west and over the rubble, but I can't get out.

Melanie Lapoint Fitchburg, MA

#### Scoreboard:

In Sands of Egypt, how do you remove the scepter from the carving? When I type HELP, it says "try the snake oil." Well, I can oil the scepter, but then when I type GET SCEPTER the response is "how?" I've tried using the oil in every way I can think of and the scepter remains tightly clasped in the Pharaoh's hand. I even tried drinking the oil and that really was a mistake.

> Floyd Keirnan Orange, CA

#### Scoreboard:

How do you get to the maze in *Pyramid*? Where is the sarcophagus, and how do you get past the serpent?

Chris Franson Terre Haute, IN

#### Scoreboard:

In Wild West, shoot the miners. Go to Room 4 in the hotel, show Jenny your badge, and get the paper from the desk in the lobby. Then go to the canyon and look at the desert. You will find a piece of charcoal. Draw a fake copy of the map. Does anybody know what to do after that?

In Sea Quest, break the window of the beach house. Inside you will find the credit card. Dig in the cave to find the bottle of rum to give to the pirate so he will let you on his island.

In *Dallas Quest*, an easier way to get all of your things down into the secret tunnel is to put everything in the knapsack except the flashlight. Drop the

knapsack and climb the ladder. Drop the flashlight in the tunnel and go east, then south. Get the knapsack and climb the ladder. Pick up the flashlight and go west. This saves the batteries in the flashlight. *Chad Presley* 

Luseland, Saskatchewan

#### Scoreboard:

In Dungeons of Daggorath, I can only get to the second level. A knight always kills me. How can I kill him? I also acquired a ring on the first level, and I incanted it as fire. When I killed a stone giant, it turned gold. What does that mean?

> Patrice Colancecco Perkasie, PA

#### Scoreboard:

Here are a few tips for the Interbank Incident.

Bribe everybody; give the knife to the salmon salesman; search all trees, fountains, beaches, lockers and drawers; give the piano strings to the piano player; wear the military hat from the boutique in Paris to get into the naval base in Seattle; don't give the wallet to the guard in Seattle or the program will bomb.

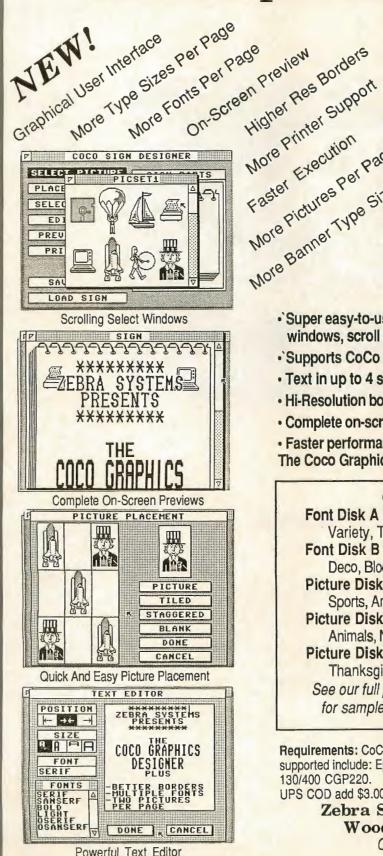
Use the computer, cartridge, tracker and rod in both museums to fill the disk with the files UNLOCKI and UNLOCK2; and pry up the manhole cover (in Europe) with the steel rod.

> Shara and Chris Euton Lilburn, GA

To respond to other readers' inquiries and requests for assistance, reply to "Scoreboard Pointers," c/o THE RAIN-BOW, P.O. Box 385, Prospect, KY 40059. We will share your reply with all "Scoreboard" readers in an upcoming issue.

For greater convenience, "Scoreboard Pointers" and requests for assistance may also be sent to us through the MAIL section of our Delphi CoCo SIG. From the CoCo SIG> prompt, pick MAIL, then type SEND and address to: EDITORS. Be sure to include your complete name and address.

# MAX PERFORMANCE! CoCo Graphics Designer Plus<sup>TM</sup>





Faster En Per Pres Faster En Pictures Per Pres Nore Pictures Type Sizes The Coco Graphics Designer Plus, produces beautiful greeting cards, banners, and signs for holidays, birthdays and other occasions.

- Super easy-to-use point and click graphical interface, features windows, scroll bars, radio buttons, and joystick or mouse control.
- · Supports CoCo II 64K and CoCo III
- Text in up to 4 sizes and 16 fonts per page
- Hi-Resolution borders for exciting presentations
- Complete on-screen preview in full and reduced size

• Faster performance with 100% machine language The Coco Graphics Designer Plus is bargain priced at \$29.95

Optional Extra Font and Picture Disks:
Font Disk A 10 Fonts: Western, Stencil, Banner, Shadow,
Variety, Type, Stripes, Digital, Bold3, Object \$14.95
Font Disk B 10 Fonts: Arcade, Circle, Alien, Cube, Baroque,
Deco, Block, GrayComputer, Script \$14.95
Picture Disk #2 4 sets of 30 pictures ea.
Sports, America, Party, Office \$14.95
Picture Disk #3 4 sets of 30 pictures ea.
Animals, Nature, Religion, Travel \$14.95
Picture Disk #4 120 Holiday Pictures: Christmas, Chanukah,
Thanksgiving, New Year's, Easter, Halloween, etc \$14.95
See our full page ad (page 53) in the October issue of Rainbow
for sample picture and font printouts, or send for free flyer.

Requirements: CoCo II 64K or CoCo III, disk drive, RSDOS, joystick or mouse. Printers supported include: Epson RX/FX/LX, Gemini 10X, SG10, NX10, NX1000, DMP105/110/ 130/400 CGP220. Ordering Instructions: All orders add \$3.00 Shipping & Handling. UPS COD add \$3.00. VISA/MC Accepted. NY residents add sales tax.

Zebra Systems, Inc., 78-06 Jamaica Ave. Woodhaven, NY 11421 (718) 296-2385 Orders shipped same or next day!





### Software/Hardware

Iron Forest — Phaser Action Comes to the CoCo 3

I do not know any trolls personally. In fact, other than an especially surly waiter a few years ago, I'm not sure I've met any trolls.

However, based on a recent experience, I now know the sound of a troll's voice. As the Diecom Products' *Iron Forest* title screen came up on the monitor, a low and cynical voice grated, "Welcome to the *Iron Forest*." This was at first a little disconcerting to one who is alone in the house, and whose computer is in the basement. Cooler heads prevailed, just before I started to bolt for the stairs.

This is another game exclusively for

the CoCo 3 and a disk drive. The main disk is copy-protected, but Diecom encourages you to back up the graphics disk. The set requires a light phaser and light phaser interface, which makes it a bit expensive in the way of "start-up" costs; but there are other Diecom games that also use the light phaser, so it's a one-time expense.

CoCo 3

The graphics ... ah, the graphics. They are just as good on an RGB monitor as in any commercial arcade game, though slightly less spectacular on a color television. And you don't have to keep plunking quarters into your CoCo, either.

The game's basic premise is simple: As the sacred white dove flies across the screen, it will be attacked by various, numerous and sundry monsters. Your job is to destroy them before they get to the bird. This is a new wrinkle in arcade-style games; not only do you have to shoot the bad guys in droves, but also avoid hitting the good gull, ah, dove. This is similar to the FBI's reaction range, where you have to make split-second decisions as targets suddenly appear — some bad guys, some good guys. The instructors don't look kindly on agents who shoot an innocent person, and the program does not appreciate players who shoot the bird.

You begin with three birds and are awarded a "bonus" bird for each 50,000 points you earn — not an easy task. There are a total of 10 different screens arranged in a pattern of 15 boards. When (and if) you complete all 15 boards, the patterns repeat and the monsters move faster — as if things weren't already bad enough.

As the instructions state, the light phaser takes a little getting used to. That means you have to work out your own Kentucky Windage and Tennessee Elevation to compensate for the sights being just a little bit off-true. Since a small, blue explosion shows on the screen when you fire the phaser, you extankers can apply the old "Burst on Target" technique — noting where the "blue tracer" passed the target and moving the phaser so the next shot will adjust for that error.

The next shot, by the way, isn't instantaneous, which I like. That way, people with a tendency to hold their finger on the trigger will not, repeat *not*, get a solid stream of phaser bolts. It does take a fraction of a second to reload, guys. The instructions also tell you to take the 9-volt battery out of the phaser interface/adapter when you're not playing; heed the instruction. Overnight, the adapter completely drained a new battery when I forgot to remove it.

The scenery appears to have been designed by a team made up of H.P. Lovecraft, J.R.R. Tolkien and Stephen Spielberg. There are views of exotic planets, strange and bizarre Freudian landscapes and decidedly offbeat architecture. It's worth attempting to get to the higher levels just to see what new terrain you'll be confronted with.



The monsters? There are green selfpropelled saw blades, blue-studded spheres, skulls, wraiths, beings that look like baboons wearing scuba gear, giant spiders and something that looks suspiciously like a demented cricket. Just tell me it's not Jiminy Cricket gone bad! And then there's the . . . well, you can find out about that one by yourself.

The monsters are also sneaky. While you're involved in blasting one of them, another will slide deftly into some portion of the terrain that matches its

## Larger Than Life

"Vampire! Vampire!" the radar console operator shouted. His SPQR-79 had just detected a missile launch from the incoming Bear Bomber. It looked like a small volcanic eruption on the detail screen.

"Transfer firing parameters and data to chaff control," the watch officer ordered grimly. He looked around the dimly lit Combat Information Center. Other crewmen had momentarily stopped their own duties and were gazing curiously at the large blue situation display, which now showed the incoming hostile missile.

"Chaff control malfunction!"

"Put it on manual! CIC to bridge: Chaff launcher on manual. Request permission to fire."

"Bridge to CIC: Fire when ready, grid to lee."

"Fire one!"

We've come a long way from the days of playing ping-pong on television screens, using a device that, by comparison with today's computer-aided simulations, is straight out of the Bronze Age. The above conversation could have taken place at a U.S. Navy training site, simulating the actions taken during highly complex and technologically loaded modern naval combat.

Although there are still plenty of arcade games around, even they are getting more and more sophisticated as companies find new ways to challenge players. Just having a quick trigger finger isn't enough; neither is the ability to keep a finger down on the button while the machine unrealistically produces an endless supply of bullets, laser bolts or boulders. Guile and the ability to absorb seemingly unrelated facts into a whole and make a decision are becoming more important, and thus games are becoming more realistic and lifelike.

The U.S. Army has a tank gunnery simulator that looks and even feels like the gunner's station in an M-l Abrams tank. The action is so realistic that trainees have been known to leave the simulator in a cold sweat. Airlines have used simulators for years (and these have also caused trainees to break out in a cold sweat).

Now some of that electronic wizardry and imagination is falling into the hands of the normal citizen. We can try our hand at controlling air traffic, sinking enemy ships from our submarine or correcting the environmental ills of a strange new world. Not only has the software gotten more sophisticated, some of it includes new hardware to increase our enjoyment and add to the realism. Future "games" including the new hardware may cause a sharp rise in deodorant sales.

Those of us who have "passed the big four-oh" can remember back to the days when recreational technological marvels were basically confined to pinball machines. Now we're deluged with products and nifty little electronic gadgets to make our lives more interesting, more productive and sometimes a lot more fun. There has to be a certain number of people out there who can't wait to fire up their CoCo at the end of a long and difficult day, just so they can take out their frustrations on all sorts of enemies, foreign or domestic or alien.

Physical exercise, of course, is a good way to work off those destructive tendencies, but isn't always practical in the winter. A computer, especially one such as the CoCo, having so many companies writing excellent software for it, can be a great companion at those times. It can even be used to pull a family back together and away from those infernal brain-bashing devices called sitcoms, especially if there are games that can be played by several people.

"The chaff screen is drifting too fast!" "Fire two! Fire three! Arm the Phalanx!"

Too late. Impact came three seconds later.

The lights came on and the chief instructor walked into the room. "All right, men, let's analyze what happened and what could've been done to prevent the damage or loss of your ship."

We've come a long way from pingpong, baby.

Listen carefully — that sound on the sonar. It is probably a Viktor. "Sounds like the Kharkov, sir."

"Range?"

"Twelve thousand yards, sir."

"He's so close to our territorial waters. If he gets too close, lash him with the targeting sonar."

Piiliiinnnnnnnggggg. Pong!

color and wait there for the bird to fly by. Some are more subtle than others, which means you've got to pay attention constantly. What you don't need is for one of those lurking beasts to spring suddenly on your bird, a deed that results in two pitiful caws and a spray of white feathers. This sound and feathery explosion also occurs if you happen to shoot your own bird in the excitement of the moment.

Which leads to a theory. Try keeping both eyes open while still sighting with your "shooting eye." That'll help you keep track of the entire screen. Unfortunately, it may also result in more phaser-soiled doves, because your aim may not be as precise when you're trying to destroy a monster on a collision course with your bird.

For the graphics-minded, devotees of Rambo movies and the like, the monsters explode very satisfyingly when hit, scattering fragments all over the screen as well as producing a small "blam" type of sound.

It should be intuitively obvious to even the most casual observer that the game's difficulty increases in direct proportion to the level attained, primarily due to the denser population of monsters and their increased velocities. In short, this whole thing turns into a gigantic goat-rope at the higher levels.

## Focus on the Phaser Folks

Remember the television commercial where the personnel manager asks, "You know a lot about computer games. What do you know about computers?" The applicant shrinks visibly before our eyes.

Not to worry, fantasy game fans. Dave Dies and Kevin Hoare of Diecom Products, Inc., know a lot about both. They are the creators of *Iron Forest* and are avid computer fantasy game players in their own rights. Having sampled what is out there, they decided to add another dimension to fantasy games by developing hardware as well as software.

The result is the light phaser. At first they tried one of their own design, but found that the Sega light phaser served their purpose at a lesser price. A friend who is a programmer and engineer developed the interface box.

The result is also brilliant graphics, produced primarily by Kevin Hoare. He must be a very patient man to have done that; hats off to him.

Diecom Products, which will be four years old in October '88, is based in the town of Milton, Ontario, about 30 miles west of Toronto (pronounced "Tronto" by the inhabitants). Although Dave Dies said they do accept drop-in customers, the town doesn't have the population to support a computer software company, so most of their business comes through the mail.

At the moment, they devote their talents to the CoCo exclusively, but might expand. Take heart, CoCo 1 and 2 users! They also write software to support your beloved computers and, in fact, are hoping to write a light phaser game for the early CoCos. I think this is a good idea because a lot of people really can't spring for the extra bucks to convert to the CoCo 3.

The next phaser game coming out, Medieval Madness, has you using the light phaser against the appropriate medieval monsters. This includes dragons, but I forgot to ask about trolls. The next projects for the light phaser series could be a Western shootout, a war scenario (perhaps Vietnam) or a futuristic spacecraft game. Other ideas are to design a game that uses two light phasers so that players can compete directly with each other.

Just think, direct competition might even involve two sacred white doves, and you could end up blowing your opponent's bird to smithereens. What a grand way to cement a friendship.

The latest hardware project — for the CoCo 3 — is a digital sound synthesizer. By using the hardware coupled with the software, you could record and alter sound, music and voices. The results would be stored on the disk for replay.

Dave Dies used his sister's voice, recorded first at a high rate and then slowed down, to produce the troll's voice that made me look nervously over my shoulder for a split second. They experimented for about six hours to get the right sound.

These appear to be people with diabolical and horribly logical minds, despite that slight accent Dave exhibited during the telephone interview — an accent so many Americans find charming. That includes me, but I'm able sometimes to see past the surface. Lurking somewhere behind that facade of civility and technological expertise may lie the heart of a demon. Mind you, one with the ability to amuse you for hours on end, but a demon nevertheless.

From a sample of one of its games, I think this company has great things ahead of it. If the quality continues to be on the same level as *Iron Forest*, I'm sure of it.  $\Box$ 

This is when old age and treachery come in handy, helping to anticipate where the next monster will come from and zapping it when it appears.

After about eight games, I had progressed right up to Level 10 and scored some 111,000 points. Not too bad for a guy who dislikes arcade games because his reflexes have slowed down.



The light phaser adapter/interface plugs into the serial I/O and right joystick ports. It has an 8-foot cord leading to the light phaser itself. After congratulating myself for doing so well at the 2-foot range, I foolishly moved to the cord's full length.

A whole new game, pilgrim. No more virtually point-blank-range volleys; it becomes long-range sniper fire. It is difficult to see those little blue bursts so you can adjust your shots. The "tracers" aren't nearly as helpful and the phrase "You shot your bird!" is heard with alarming regularity. My 111,000 point record dropped to 1,800 as avoiding the sight of detonating doves became much more of a challenge. For that matter, it had become yet another of those ugly reminders about my reflexes.

And then a devious thought came to me. My youngest boy, the arcade ace, showed considerable interest in the game, particularly in showing me up. If I charged him 25 cents for every two games, he'd get to play twice as much for the same amount of money he spends in the arcades, and he'd be staying away from those arcade halls right here in River City — and I'd pay for the whole thing in a month.

(Parents of the world! Rise and unite to crush the oppressor arcades! Establish your own independent family entertainment center and rake in the dough! Save your children before they begin using words such as "y'know" and "awesome.")

The concept of supplemental income aside, this is a heck of a game.

Depending largely on the range, you can play *Iron Forest* purely to exercise your destructive tendencies in a socially acceptable manner, have a challenging game, or participate in a real test of your marksmanship skills. Diecom Products has a winner here.

(Diecom Products, Inc., 6715 Fifth Line, Milton, Ont., L9T 2X8, 416-878-8358; \$29.95 U.S., \$37.95 CDN; with phaser and interface, \$74.95 U.S., \$93.95 CDN)

- John M. Hebert



### Legend Quest — Beyond the Rainbow

Legend Quest is a fun, high resolution graphics Adventure that requires a joystick and a minimum of 64K ECB. The object of the game is to guide your man (Professor Ludwig) through a maze in search of the gold at the end of the rainbow.

There are a total of five missing pieces of the rainbow that must be collected before your time runs out. Whenever you collect a piece, the timer resets. You will have to guide Professor Ludwig through not only the Enchanted Forest and the Living Cemetery, but also the Deserted Castle, the Temple of Blue Gold, the Hidden Caverns, the Lair of Hormelia and, finally, the Riddle of the Three Locks.

As you advance through the screens, you will be confronted by various creatures that will try to stop your progress. If one of them hits you, you will lose one unit from your power supply. Also, you should avoid the shrinking and expanding lava pits and other hazards you'll run up against in your quest for the gold. One of my favorite screens is the Living Cemetery — skeletons pop up from their graves! If you get too close to them, Professor Ludwig begins to shake from fear.

During game play you can map your progress so as not to retrace your path. You may see the map at any time by pressing the joystick firebutton. The map is displayed on an 8-by-8 square grid; the number of the screen you are currently occupying is also displayed. A bonus is given to those who visit all 64 screens. The game begins with Professor Ludwig having a full 15 units of power; it ends when you either run out of power or time on the clock.

The program, which is supplied only on disk, is not copy-protected, so you can make a backup copy for your own protection. The game is simple to load. After typing RUN "LEGEND" you are greeted with a screen in the form of a scroll that unrolls and displays the title. Pressing the firebutton on the right joystick starts the game.



If you run this program on a CoCo 3 hooked up to an RGB monitor, you will get a black-and-white picture. Using a color composite monitor will provide color. *Legend Quest* offers good graphics and colorful effects. The animation is smooth, and movement is controlled with the right joystick.

Legend Quest is a fun game that's fine for all ages, and I would like to see it available on tape as well as on disk. The action is fast, the sound effects are cute, and the plot is a refreshing diversion from the usual CoCo fare.

(Nick Bradbury, 10500 Sandpiper Lane, Knoxville, TN 37922, 615-966-0172; \$15) — Robert Gray

Software CoCo 3 VIP Database III — Information Management on the CoCo 3

VIP Database is certainly not a newcomer to the Color Computer software market. In fact, its origins go back almost to the beginning of the Color Computer. Part of the VIP library of integrated software, VIP Database was originally developed by VIP Technologies and recently acquired by SD Enterprises, a company that has been upgrading the VIP library to take advantage of the CoCo 3's features.

VIP Database III, as the latest version is called, has been optimized for the CoCo 3. It is essentially the same program that runs on the Color Computer 1 and 2, but adds the following enhancements: faster clock speed, 80-column display, more memory, a print spooler and in-memory sorting. And it retains full compatibility with databases created by the older versions of the program.

The original VIP Database was reviewed by Frank J. Esser (July 1984, Page 245). This is an in-depth review, and I strongly recommend readers interested in this program to read it, as I will not go into all the details that Mr. Esser has previously covered. Briefly, VIP Database III provides all the capability of a good basic database program: sorting, screen and print formatting, and multi-key search capability with relational operators (i.e., it can let you pinpoint people having last names beginning with D and having a ZIP code of 56xxx).

VIP Database III comes with a wellwritten users manual; however, the screens are designed such that you almost don't need the manual. All of the commands are nicely displayed on the bottom four lines of the screen. Color, which is user-controlled, makes for pleasing, easy-to-read screens.

Creating the database is very easy. With a full-screen editor, the user simply creates a form that contains field names (such as Name, Address, City, etc.), leaving the appropriate amount of space for each field in the record. (Note: *VIP Database* refers to each record as a file. This is not standard nomenclature for databases and could be somewhat confusing to the new user.) This form is then used for data input and editing, as well as for searching.

Searches, including multi-field searches, are accomplished painlessly. Simply call up the screen form and move the cursor to the field of interest — ZIP codes, for example. Enter the ZIP code for the search and the program begins searching. For multi-field searches, you fill in the appropriate fields and respond to the prompts for the type of relation (equal, less than or greater than, etc.).

Report generation is also easy. Again, using the full-screen editor, you design a form that will contain the information you want in the report. Although the setup is the same, the report form is different from the screen form. In fact, you may have a number of report forms saved on disk depending on your needs. When it comes to printing a report, VIP Database has a built-in print spooler which means that you can print a report and do other functions, like searching for more information, within the program at the same time. Note that the print spooler is effective only while VIP Database is running.

Finally, VIP Database III contains a math package, which allows calculations based on data contained in the database fields. With this capability you can add, subtract, multiply or divide any of the numeric fields in the database. This would make it very easy to set up a small inventory or similar type business package.

Program operation is very straightforward, and VIP Database III's display of commands and options makes it easy for novice users.

I have one major complaint, which was also noted by Mr. Esser: VIP Database III saves information to disk in 512-byte blocks. In other words, if a record contains 260 bytes, two blocks or 512 bytes are set aside on the disk for that record. There will be a significant waste of disk space as you build a large database with this size of record.

Because it is difficult to create a database with records in increments of 256, wasted disk space becomes a problem. The program *does* allow for continuation of the database to other disks on other drives, but this doesn't resolve the issue of wasted space. This may not be a problem depending on the length of records, though. I have a friend who maintains a business with VIP Database; he set up his database such that a record is 511 bytes; however, this is not always possible.

Overall, VIP Database III is a good program to perform standard database functions in the home or small business. (SD Enterprises, P.O. Box 1233, Gresham, OR 97030, 503-663-2865; \$69.95 for disk, \$39.95 for upgrade, \$3 for S/H)

- Donald Dollberg



### Software COCO 1, 2 & 3 GCS File Transfer Utilities — Bridging the Cross-DOS Gap

Imagine that you have a Flex-based computer at home, along with a CoCo 3, of course, and at the office you have a CoCo 3 and a Tandy 1000 TX. While at home you write a text file using an editor under Flex and then decide to transfer the file to the CoCo 3 for merging into an OS-9 document. Well, you have a utility that can do that, because you just bought *File Transfer Utilities* from Granite Computer Systems at RAINBOWfest Princeton.

You take the Flex file on its Flexformatted disk, boot *Multi-Vue* and select the FTU icon, and up comes the *File Transfer Utilities* screen. Selecting Flex Transfers, you open a dialog box that selects writing a Flex file onto an OS-9 disk. In seconds the drive thrums, and you have transferred your file. Opening a shell, you do a directory on the OS-9 disk, and sure enough, it's there. Great. Then you decide to take the file to work the next day, because you have some text on the Tandy 1000 that you want to merge into this document.

At work the next day, you turn on the CoCo (which is not equipped with *Multi-Vue*) and boot OS-9. You type in PCWrite, providing parameters for the name of the file to transfer and the drive it is on — and the same file that started off in Flex format is now on a PC disk. You insert the disk in the Tandy 1000, pleased with the results of your work, and go on about your business.

Does this sound farfetched? Well, if it does, read on, because with *File Transfer Utilities* from Granite Computer Systems, all of what you have just read and more is possible.

File Transfer Utilities is a package containing programs that run under OS-9 to transfer files between different operating systems and disk file formats. MS-DOS users, please note: This file transfer utility will transfer only text files between operating systems, as the operation codes in the Intel (PC) computers and the Motorola (CoCo) computers are not compatible. Binary and text files can be passed between Flex and OS-9, but only text can be passed between Disk BASIC and OS-9. Flex users, please note: Flex-based binary files are not directly executable under OS-9.

FTU uses standard OS-9 syntax and is very easy to learn and use. There is a thorough 20-page manual that gives instructions on loading the programs and a brief tutorial on using the transfer utilities. A nice added feature is that each program will give you online examples of how it is used.

Some of the commands available are PCDir, PCDump, PCRead, PCWrite, PCDelete, PCRename and PCFormat. Most of these commands are replicated under the Disk BASIC and Flex DOS file transfer utilities, but not all of them. The PCDump feature, available in both the Disk BASIC and Flex DOS transfer utilities, displays individual sectors on the disk. One slight drawback to FTU is that it will read only first-level subdirectories on a PC disk — this is because it was not feasible to implement the full MS-DOS hierarchical handling capabilities. I found this to be only the slightest inconvenience.

*FTU* provides a lot of convenience and versatility. Output can be redirected from the screen to a file or a printer if the user likes. So, if you wanted to print a file on a PC disk from your CoCo, you could PCRead it to the printer without needing to change machines!

#### Some Hints, Tips and Bewares

FTU requires that SDisk, a software package from the D.P. Johnson Company of Portland, Oregon, be in memory when FTU is run. There are no easy options around this — I could not run FTU without SDisk. There is also an SDisk3 program. Either version of SDisk is available from D.P. Johnson or Granite Computer Systems for \$29.95, plus shipping and handling. The OS-9 driver, called CC3Disk, which is loaded and linked into memory at startup, must be unlinked from memory after loading and linking SDisk.

In addition, you must have at least two disk drives. One can be a hard drive, but I recommend that at least one of the other drives be double-sided/doubledensity. This allows room for a large commands directory that can hold all the programs you need on one system disk, making the file transfer process a much easier one. It is possible to use two 35-track, single-sided/double-density disks (Radio Shack standard), but this means that disk swaps will be necessary. All of this information and more is clearly explained in the documentation. Although the manual is well-written, I would recommend a good working knowledge of OS-9 before leaping into the fray with *FTU*.

CoCo 3 users with Multi-Pak Interfaces, be sure that you have upgraded your Multi-Pak to be compatible with the CoCo 3, as non-upgraded Multi-Paks may give you trouble with these transfer utilities.

You must specify single- or doublesided disks when ordering, and also which version of the program you want — there are two. The *Multi-Vue* version requires two disk drives, 512K memory, *Multi-Vue* and OS-9 Level II. The standard version requires a CoCo 1 or 2 and OS-9 Level I or II, 64K of memory and two disk drives. Both versions require some form of *SDisk* (*Multi-Vue* requires *SDisk3*). File Transfer Utilities from Granite Computer Systems is a well-designed file transfer utility. Instead of being a stripped-down program, this is a fullfeatured and well-programmed package that goes a step further than it needs to, giving the user some nice extras. The fact that the Read programs automatically strip line feeds (or optionally, retain them) is an extra. The capability of specifying many disk formats under different operating systems is another nice extra. There are other extras, too, but too many to list here!

The program works quickly, effectively and accurately, and is easy to operate. The documentation is good and solid, and so is the online help. While it is a costly package when combined with the *SDisk* program it requires to operate, in the context of



allowing you to transfer files among no less than four different operating systems *FTU* is more than worth its price. And it could be priceless to the user in a pinch. If you are a multicomputer user, I can recommend Granite Computer Systems' *File Transfer Utilities* for the CoCo without reservations as one of the most important utilities in a CoCo software library.

(Granite Computer Systems, Route 2, Box 445, Hillsborough, NH 03244, 603-464-3850; \$44.95 plus \$1.50 S/H, \$54.95 plus \$1.50 for *Multi-Vue* version: First product review from this company appearing in THE RAINBOW.)

- Jeffrey S. Parker

CoCo 3

Software

### Super Pitfall — Back in the Salt Mines

Super Pitfall is a new action arcade game that's written by Steve Bjork, published by Activison and marketed by Tandy. It comes on a ROM pack for the CoCo 3. In the game you play the part of Pitfall Harry, that courageous — and in this case, desperate — explorer who must comb the depths of many caverns in his triple quest.

Pitfall Harry's sweetheart, Rhonda, somehow managed to lose her way while exploring the caves and has been turned to stone. You must locate an antidote from another cave in order to set her free. Harry's "feline friend," Quickclaw the cat, has also met a dastardly fate in the caves — he has been caged in an iron kennel, and a gold key is required to free him. And, oh, yes, rumor has it that the priceless Raj diamond was lost in the caves years ago.


Your map led only to the cave's entrance. From there you must rely on your experience, cunning, wit (and maybe a gun, if one is to be found) to help you face the perils ahead. Using a joystick or the keyboard arrow keys, you will climb, swim and jump your way through a myriad of caverns, seeking treasure and trying to avoid the frogs, *spiders*, *snakes*, *scorpions*, bats, vultures, Skullmen and Lizardmen, piranhas, and other creatures beyond description. But there are piles of gold just lying around to sweeten the deal.

The graphics are great. When I

slipped the ROM pack into my CoCo 3, I felt as if I had brought home an arcade machine. The different caves and their "props" are fantastic (would you believe an underground city, or a balloon that, if you catch it just right, can take you up to other levels?). Harry's movement is smooth. There are no quirky mishaps — and no one to blame for the jams you get into but yourself and the entourage of creatures that lurk around every corner. Trying to escape from or kill these beasties without falling into the many traps will keep you on your toes. And once you're in the caves, Pitfall Harry, you're locked in: You can't exit until all three of your missions are accomplished.

After you insert the pack and turn on the CoCo, the game automatically boots and presents you with an options menu. There are three levels of play: novice, expert and explorer. In the novice level, the treasures Harry seeks are visible — familiarizing you with their locations and preparing you for the expert level, in which they are all *in*visible.

In the expert mode, you'll find it necessary to hop around in order to find the treasure (treasure and other finds are hung just a little above Harry's reach, so he has to jump to get them). In the explorer level, Harry has unlimited lives and the treasure remains visible. Explorer may prove to be the most practical level when learning the ropes and honing your skills.



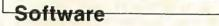
One or two players can get involved — both joystick ports can be used. It's even possible for the two players to be on different skill levels. A note to keyboard users: If you press the BREAK key while playing, your efforts will be lost, and the game will end. Near the end of a long expedition this could dampen your spirits. Mine were dampened, at a very inappropriate time — I'd just rescued Rhonda and Quickclaw and was close to finishing the game. I've never been that close since.

Super Pitfall is fun and challenging

and will provide hours of enjoyment for adventurers of every age. This one belongs in your CoCo 3 library. Let the games begin!

(Activision, distributed by Tandy; \$29.95: Available in Radio Shack stores nationwide.)

- Tony Olive



### Wildcard Copy — A Pseudo Copy "\*" Command

If you do a lot of file handling or have many disks with related files scattered around, *Wildcard Copy* is the utility for you! It provides a means of doing multiple file transfers without typing complete filenames, extensions and drive designations.

Minimum requirements include a CoCo 2 with 32K, Disk Extended BASIC and two disk drives. It will work on a CoCo 3, also.

The packaging and documentation, as I received it, is not very impressive. The disk label was handwritten, and the documentation consists of two sheets of paper printed on a draft-quality dot matrix printer. There is a phone number for technical assistance (*not* toll-free). I was, however, impressed with the software.

When run, the program calls up a main screen that includes a copyright notice, the instructions to enter END to quit, and a request for a filename to copy. You may, at this point, enter a complete filename, the first letter or couple of letters of a filename, or a period and extension. The disk of origin must be in Drive 0.

As the copying procedure progresses, the filename and extension of the files copied are displayed to the screen. All files on the disk in Drive 0 matching the specification you gave will be copied to the disk in Drive 1. If END was entered as a filename, the program stops and removes itself from memory to avoid conflict with any program you run later. Operation is simple and straightforward, so extensive documentation is not required.

As you can see, this is not a true "wildcard" copy, but it is close enough to do the trick. Over the years I have accumulated quite a few disks with all kinds of files scattered among them. I had lost control over the organization of my information! Using this utility, I am able to regain control without the formidable task of manually copying, one at a time, every file to a permanent home on a disk in a particular category. I can also make a backup of one disk on another without destroying the contents of the destination disk. In the future, keeping control will be much easier.

I found Wildcard Copy very useful after sessions on bulletin boards and information databanks such as Delphi. I no longer have to shuffle disks while downloading and saving the capture buffer. I can dump everything to one disk and then, after signing off, sort the files to other disks with this utility. Using the file extension parameter, I can quickly move BASIC programs to one disk and binary files to another. Text files are easily sorted by category (stock quotes, billing info, SIG messages, etc.) using the filename only.

I think most everyone could find many uses for this utility. Although the program does everything the author claims, and does it well, for its price (\$15) I think a few more frills are warranted. There is no error-trapping. If the file already exists, the program stops with an AE Error message. If no files are found, the program flips to the main screen without any indication of the fact.

In all fairness to the author, I usually compose a wish list of features not included in the software I purchase. Modifying and adding to other people's programs has made me the software hacker I am today! *Wildcard Copy* is not copy-protected and is written in BASIC. Therefore, it should be easy to remedy most of my complaints.

Overall, I give the program a high rating. As it stands, my only objection is the price. I have seen similar programs advertised at slightly lower prices, but I've not tried them.

(RVC Software, P.O. Box 560, Englishtown, NJ 07726, 201-446-2033; \$15: First product review for this company appearing in THE RAINBOW.)

- William Baird

### Software CoCo 1, 2 & 3 The Lyra Lybrary — An Instant Repertoire for Your CoCo MIDI

The Lyra Lybrary collection is an 11disk assortment of 230 music files that can be played by one or more MIDI synthesizers in conjunction with the Color Computer. Requirements include 64K ECB, a disk drive with Disk BASIC 1.0 or higher, a Y-cable or Multi-Pak Interface, a MIDI cable and a mouse or joystick. A CoCo-MIDI interface is supported but not required.

Lyra Lybrary songs can also be played, with some limitations, through any of the Multi-Pak synthesizer hardware modules available (such as Tandy's Orchestra 90), or even through the monitor speaker. But to take full advantage of the collection's features, a MIDI synthesizer with a minimum eight-voice multi-timbral capability is required and strongly recommended.

Do you own a CoCo and a MIDI



synthesizer but have yet to create data files to hear it play? Or perhaps you don't have time to transcribe all the music you would like to work with? The Lyra Lybrary may have the ready-toplay music files you've been looking for. Featured on the disks is a wide variety of music transcriptions selected to appeal to many different tastes. Including the original three-disk Lybrary, now expanded with the addition of eight "supplement" disks, Lyra Lybrary has offerings from rock and popular songs to traditional and classical works.

All Lyra Lybrary selections were created by the Lyra music editor (also available from Rulaford Research). The user need only load a selected song file into Lyra and play it. Each song is a standard Lyra music file and can be modified by any of Lyra's editing features. (The Lybrary is compatible with all versions of Lyra.)

If you don't have the Lyra editor, the songs can be played with a "jukebox" program (by Lyra author, Lester Hands) that is provided with each initial Lybrary purchase. With the jukebox, you can select a single file or a series of files and play them through one or more MIDI synthesizers.

There are also options for playing through other devices: the monitor speaker, Symphony 12, Stereo Pak and Orchestra 90 (the last two playing in mono only). Again, only a MIDI synthesizer can make full use of the music files.

The Lybrary selections appear to have been put together with an emphasis on consistency and maximum compatibility. Most of the files have been transcribed for seven to eight voices. Each file has four of the voices highlighted so that a user with a single fourvoice synthesizer can easily select the four most significant lines of music.

To further ease the program's use, the melody line on each file (with few exceptions) is played in MIDI Channel 1, Lyra Voice 1, while the bass line is in MIDI Channel 4, Lyra Voice 8. All the files have their instrument tables configured for the Casio CZ-230S. This seems to be a fairly popular four-voice synthesizer. There are also conventions for the eight-voice Yamaha FB-01. Documentation is provided that offers some general suggestions on getting the most out of your particular system.

My system consists of an eight-voice Yamaha TX81Z and a four-voice Casio CZ-101, so I needed to edit the instrument tables on each file before playing. It should be noted that because of the differences among various synthesizer models, you will more than likely need to make changes to each file's instrument configuration table and MIDI channels to get acceptable results.

The process of making these changes is straightforward, and, in fact, I found experimenting with different instruments one of the more enjoyable features of working with the Lybrary. Unfortunately, there is no global method for modifying all the music files on a disk; each file must be loaded from disk, modified and then resaved to disk to preserve the changes. It is, of course, recommended that only copies of the Lybrary disks be modified, while the originals are safely stored unaltered.

Each of the 11-disk set is filled nearly to capacity with music. Each disk "plays" for 40 to 80 minutes when run sequentially using Lyra or the jukebox. The different playing times are due to the files varying in tempo and complexity. Some of the files are quite large, requiring up to 11 granules of disk space each. Having spent many hours myself transcribing and debugging sheet music into Lyra, I can attest to the effort that went into these files. All of the transcriptions make use of specific instruments appropriate to each song, and many have velocity (volume) data for synthesizers that are velocity-sensitive.

On the whole, there seems to be a pervasive emphasis on pop, traditional and classical favorites, but the music does represent a variety of different musical periods and styles. One disk, for example, has mainly popular and show tunes, including such well-knowns as the Pink Panther and Hawaii Five-O themes. Another is a classical tour with selections by Bach, Debussy and Tchaikovsky. Other disks are mixtures, offering movie and Broadway themes from the '50s through the '80s, along with contemporary rock-and-roll. There is even a disk of Christmas music. The documentation lists the complete song titles and their composers in the order they appear on the disks. For a selfaddressed stamped envelope, the author will send you a list of titles.

While there is a whole world of music waiting to be included in the Lyra Lybrary, overall there is a satisfying variety to this collection. This is all the more impressive because one industrious individual, Cecil Houk, is responsible for all the transcriptions. From Mozart and Beethoven to Irving Berlin and Henri Mancini to Phil Collins and Michael Jackson, there is a great deal of music here to explore and enjoy.

If you are considering whether or not ready-to-play music files would be of value to your CoCo MIDI setup, all I can offer is this MIDI user's experience: When I first put together my CoCo MIDI system, my interests were in transcribing personal musical favorites and in trying my hand (and ear) at some original composition. The last thing I expected was to be purchasing music ready to play — I didn't want my synthesizer to be a "player piano" for passive listening. But from the time I first experimented with the sample files that came with the Lyra editor, I discovered that I was not in a passive role at all. Suddenly I was a musical arranger and conductor, selecting instruments for this passage and that, picking up the tempo here and slowing it down there. I found myself actively participating in and learning about music I would have never sought out before.

Whether you purchase one disk or the whole set, I can strongly recommend *Lyra Lybrary* for your CoCo MIDI.

(Rulaford Research, P.O. Box 143, Imperial Beach, CA 92032, 619-690-3648; \$14.95 per disk: First product review for this company appearing in THE RAINBOW.)

- Walter B. Myers

CoCo 1, 2 & 3

### **Software** Hall of the King Trilogy — In Quest of the Earthstone

Attention, Adventure fans! Now offered as a complete package are the Hall of the King programs: Hall of the King, Hall of the King II: The Inner Chambers and Hall of the King III: The Earthstone Revealed. These adventures are a pleasure to play. The graphics are sharp and the text is easy to read.

The locations range from rather stark and simple to charming and picturesque. In *The Earthstone Revealed*, the third installment of the trilogy, animation adds to the beautiful depiction of the countryside. (If you can't fix the bridge, at least you can admire the view.) The text, which appears below the graphics part of the screen in upperand lowercase, is well done.

The scenario concerns dwarves who had to flee their mountain home, Firrest, after a natural disaster many years ago. You have been called upon to find the way into the mountain and recover the powerful Earthstone, which was left behind. Your journey is divided into the three programs, each of which can be played independently of the others.

The documentation is brief, but quite adequate, consisting of one mimeo sheet per Adventure. The sheet is packed along with the companion disk in a vinyl container for easy storage. The disks, guaranteed to work properly for one year, will be replaced if defective.

Each program is supplied on a flippy disk. During play, the Adventurer is prompted to "flip" the disk. Be sure to follow directions exactly. I did not find "flipping" especially inconvenient. The programs are copy-protected. In the first two games of the trilogy, though, it is possible to back up Side 2.

Hall of the King and The Inner Chambers allow only one "save" at a time, and on Side 1 you must choose your "save" location carefully. In The Earthstone Revealed, things are better: You can save 10 times on each side, but you must load on the correct side.

The documentation does not specify

which model of the CoCo the trilogy should work with, or which Disk BASIC, but an earlier ad for *Hall of the King* does claim full compatibility with all CoCos. Of course, this trilogy was written before the CoCo 3 came out. I do not have a CoCo 3, so I was not able to check the program's operation on the newest CoCo. However, I would suspect that there might be color problems. It is always wise to mention which CoCo you have, along with the version of Disk BASIC it uses, when you order a piece of software.

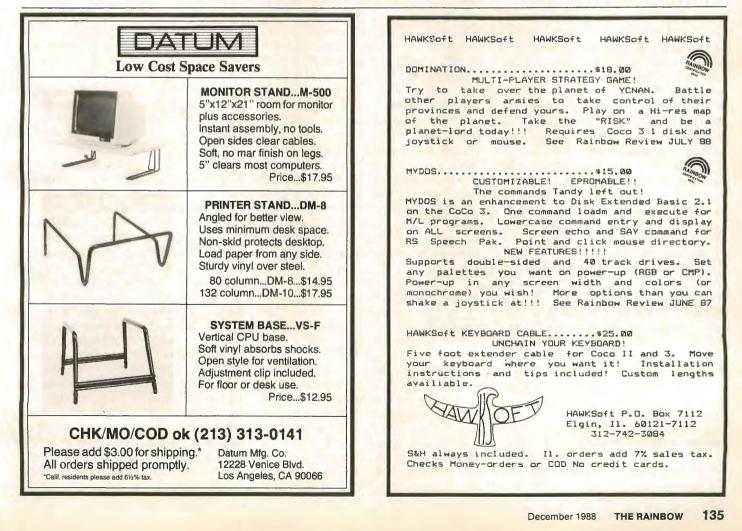
As stated, the programs can be played in any order. I recommend that the background information be read at least once: It's not exactly the same for each game and may offer clues. The games get progressively longer and harder as you work along in the trilogy. I don't think a player must be an expert to win, but some previous Adventuring experience would help.

Some words in the vocabulary are given, but most must be discovered. Because the game is composed of interlocking programs, a command may work at one time and not at another. Also, some commands are shared by all three adventures. Others are unique. Pay close attention to the responses acceptable commands have a definitive response. It is possible to "die," so do use your lifesaver.

Hall of the King, the first in the trilogy, takes you through the hall as you search for the first piece of the Earthstone. Clues are given and the solutions are all logical. An interesting poem will furnish more information about the quest. The beginner can find almost enough outside help in certain back issues of RAINBOW to win. Note I said *almost*. The player cannot exit the last room and win unless he or she is carrying all the required items.

The Inner Chambers continues from the "Hall" through the "Sea of Death" to the "Crypt." There are no clues in RAINBOW for this game, but those who pay close attention to both the pictures and the words won't need any. The trickiest part will be finding the map. You will need to learn when a trap is not a trap and when you should slip or slide. Every object has its uses, but you can carry only six items at a time. Choices, always choices!

The Earthstone Revealed takes you on the last lap, where you finally will find the Earthstone. The scenery is



moving. There is a new complication, though — it gets dark. In the earlier parts the action was aboveground, but here the action occurs deep inside the mountain. Most of the clues are clear, but some might be misleading and players may wish to have outside help. As in all good adventures, the command EXAM is very important and should be used repeatedly.

The author has done a fine job on the graphics, but is not devoted to beeps or proofreading. The programs work well with a minimum of delay. If you have 64K and a disk drive, the *Hall of the King Trilogy* is a good addition to your Adventure library.

(Sundog Systems, 21 Edinburg Drive, Pittsburgh, PA 15235, 412-372-5674; \$74.95 plus \$2.50 S/H)

- Audrey De Lisle

Software

### CoCo 1, 2 & 3

### *MoneyMan II —* Refinance Yourself

Tired of wrestling with your budget? Does getting your checkbook to balance seem a statistical improbability? Tired of being body-slammed by good old Form 1040? If your answer to any of these questions is yes, then you should consider picking up a copy of Tothian Software's *Money Man II*.

MoneyMan II consists of a set of seven 32K ECB programs designed to perform most household financial chores. It is a disk-based, menu-driven program with limited interactive capabilities, which is to say that some of the programs generate data useful to some of the other programs.

In all of the seven programs, the information generated may be sent to either the CoCo's screen or to the printer. The use of a data disk is supported and certainly required if continual updating of your personal financial status is to be accomplished. This program can even write your checks. But to see if *MoneyMan II* is worth its \$24.95 price tag, we should take a close look at its specific functions.

### **Option 1: Savings Planner**

This section of *MoneyMan II* will work out various types of compound interest problems as they relate to different types of savings plans. A wide range of possibilities in the way of interest rates, compounding periods, terms of the plan, etc., are allowed for.

The Savings Planner basically breaks down into two parts. The first five options of Savings Planner will allow you to find the starting principal, total future principal, yearly interest rate required, amount of time required, or total amount of interest earned. You can find any one of the above by inputting the other four.

The second part of Savings Planner can help you create a periodic savings plan tailored to your needs. You can do this by inputting various figures for the amount of your periodic deposit, the number of years money is deposited and the rate of interest paid. The program will then tell you the total amount accrued. The second portion of Savings Planner could be particularly useful in setting up an IRA, tax-deferred annuity or similar plan.

### **Option 2: Loan Planner**

After you input the total amount borrowed, the number of payments per year and the annual percentage rate, Loan Planner will calculate either the required term of the note, the amount of each payment, or the amount of the balloon payment (this, of course, may be deleted), with any two of the three variables known. I personally found Loan Planner to be quite useful as I am currently contemplating the purchase of some real estate. Its ability to quickly figure my monthly liability came in quite handy.

Loan Planner will also tell you the total amount repaid — which, as anyone who has calculated compound interest can tell you — is usually quite a staggering figure. But the same people will also heartily concur that the first two options of *MoneyMan II* make short work of the normally arduous task of compound interest calculations.

### **Option 3: Budget Planner**

If you are one of those folks who has trouble living within a budget, this portion of *MoneyMan II* could well be worth the purchase price by itself. With this option you can create and categorize a monthly budget. It will allow up to 25 categories (such as transportation, food, shelter, etc.) Within each category there is an allotted amount and the actual amount spent.

Taking into consideration the fact that these two figures will rarely if ever match, Budget Planner also includes a carryover feature. So the difference between the allotted amount and the actual amount spent, whether you overspent or underspent, can be carried over to the next month.

This carryover feature — aside from dealing with financial realities — can also be used to bring your allotted and actual figures more into line with each other. Of course, to keep the monthly budget updated and edited, abilities for hard copy output and saving to disk are required. No problem. The folks at Tothian Software included these functions very nicely into the program's layout. So once your budget has been initially created, it requires only updating, editing and self-discipline to stick with it to keep your budget effective.

### **Option 4: Checking Account**

Checking Account is basically an electronic checkbook. However, your willingness to use this portion of the program will determine to a large degree just how useful *Money Man II* will be to you. This is because two of the remaining options in the program are totally dependent on the data files generated by Checking Account.

Using this option requires that you enter in a starting balance (this really should be a balance reconciled from your bank statement, or your initial starting balance when you opened the account), the date of the check or deposit, the party to whom the check was written or source of the deposit, a general description of what the check was for, the check number and a check code for tax purposes (which will be used by Option 7). Checking Account can handle up to 150 entries, so you will have to occasionally use the "create a new account" feature even though you have not changed banks.

This portion of Money Man II can actually write your checks for you on your line printer; the feature requires Radio Shack's "multipurpose" checks (Cat. No. 72-153A). This is the first portion of MoneyMan II that 1 feel needs improvement. First, a minor point: The check date must be entered exactly in the form MM/DD/YYYY. Second, there is no provision to automatically withdraw service charges or add in money for interest-bearing checking accounts. Again, this is a minor point, as the deductions or credits can easily be entered manually. With the plethora of different types of checking accounts available, it was probably in Tothian's best interest to leave these entries manual.

### **Option 5: Savings Account**

Savings Account is an electronic passbook that resembles Option 4 in commands and features. Once you have used Option 4 you will certainly have no difficulties with Option 5. But again a flaw, and this one would have been easy to fix: There is no provision for automatically adding interest. Savings account interest (unlike checking account charges and credits) is fairly straightforward, and I feel this feature would have enhanced an otherwise complete home financial package. But, once again, this information can be entered manually.

### **Option 6: Reconcile Bank Statement**

Of all the possible household financial jobs, probably the most tedious has got to be reconciling the bank statement with the checkbook. The basic problem with this is checks never clear at the bank in anything like the order you wrote them. The Reconcile Bank Statement portion of *Money Man II*, when properly used, will make this task easy.

However, this option is totally dependent upon the data files generated by options 4 or 5 and the type of file to be used (correlating to whether you are reconciling checking or savings statements). Remember when I stated that your starting balance on options 4 and 5 should be a balance reconciled with your bank statement or your initial starting balance? This is, of course, so that the reconciled balances generated by this option will be accurate. Using the option basically consists of going through the appropriate file and marking the checks, deposits and withdrawals that have cleared the bank. Once this is complete, you can balance and reconcile. Your reconciled balance should match the balance on your bank statement. If it doesn't, the real fun begins and you must start looking for an entry error — or a bank error.

### **Option 7: Summarize Deductibles**

This can be a very handy little option. Again, it is dependent upon the data files created by Checking Account and Savings Account. It was for this part of the program that you input tax codes of the checking and savings options. The tax code numbers are assigned to payments that you want to use as write-offs on your income tax. Summarize Deductibles will read the data files and collect, sort and add the entries that have been given a tax code number. There are nine user-definable tax code numbers available. This option also includes "memory jogs" that remind you of what each tax code represents much preferable to leafing through your check ledger at tax time.

### **Options 8 and 9**

Option 8 is to assign drive priority for two-drive systems in regard to the data and master disks. Option 9 simply allows you to exit the program.

All in all, I feel that Money Man II represents good value for your 25 bucks if you have the willingness to use it properly. It requires 32K and a disk drive, and it supports two-drive systems and printers for hard copy. It ran without any problems on my setup. Sample data files are included on the master disk to get you up and running as soon as possible, and the documentation is most adequate. There are excellent failsafes built into the program. Despite multiple intentional errors, the only error I could create involving a loss of data was to send output to the printer without having the printer hooked up.

Having been in retail for 13 years, and, being somewhat mathematically gifted, I may have moved past the point



where Money Man II could really make a major difference in my personal financial dealings. But believe me, I can still appreciate its finer points, such as its Loan Planner, Reconcile Bank Statement and Summarize Deductibles options. In fact, I am currently planning on using Checking Account just to use the latter two options. These are very useful utilities that can save you an enormous amount of time. And, after all, in the final analysis, isn't that what computers are supposed to do?

(Tothian Software, Inc., Box 663, Rimersburg, PA 16248, \$24.95)

- James C. Hinton

OS-9

Software

### The Zapper — Disk Editing by the Numbers

The Zapper, a utility that may be used with OS-9 Level I and II, allows the user to edit an entire disk or a single file. If you're a newcomer to the OS-9 system, beware! Using this program could be hazardous to your disks. The manual warns you, and I will, too — an entire disk could be rendered totally useless if this program is used incorrectly.

The first course of action is to make an executable backup, which will become the working disk. According to your operating configuration, you put a copy of *Zapper* in your execution directory (probably the CMDS directory).

You have a choice of an 80-column or 32-column screen. The 80-column screen is for use on an OS-9 Level II system, and the 32-column screen can be used on either Level I or II. My system operates under Level II, and I tried both screen versions. Although I use a 13-inch TV for a monitor, I prefer the 80-column version; it is still readable and displays an entire sector on the screen. The 32-column version displays only a quarter of a sector at a time.

For those of you who are like me and dig in as soon as you open the package, let me offer a word of advice. Before even attempting to try to edit a disk or a file, it would be a very good idea to back up the disk to be edited or to copy the file to another disk. Destroying data is a possibility.

Executing this program is simple.

With Zapper in your execution directory, just type ZAPPER, followed by either a drive name (i.e., <D1) or a filename, with or without a path name. The program loads and a simple title screen appears. Next comes the display.

When you are editing a disk, you will see a title bar at the top of the screen with the following information: logical sector (current sector), track, sector and numeric mode. The logical sector gives your location on the disk or in a file. The numeric mode is for input on the command line and is available in hexadecimal, decimal or octal. It does not affect the sector display, which is always shown in hexadecimal. The rest of the display consists of three parts: the hex section, the ASCII section and the command line.

Moving through the sectors is accomplished by using the arrow keys. When you find a sector you want to edit, pressing the E key will move the cursor from the command line to the hex section. You can edit the sector by changing the hexadecimal numbers or moving over to the ASCII section and replacing the text. When you are finished with that sector, pressing ENTER will open an overlay window that prompts you to rewrite the section. Answering the prompt by pressing the Y key rewrites the sector, making the change permanent. Answering with an N deletes the changes, restores the display to its original state and leaves the sector unchanged.

And how about those command files? Sure, patching command files with *The Zapper* is another possibility. Well, what about the CRC, you ask? You're right. After patching a command file, the CRC will not be correct. Therefore, if you try to load a command file with a bad CRC, OS-9 will not allow the module into memory. Can it be fixed? Only if you follow the prompts. On the command line, press C. This tells *Zapper* to check the CRC. If the CRC is bad, another prompt appears asking if you want it corrected.

Saving files is an important option that allows you to save a sector to an altogether different file. Pressing S on the command line will display a prompt asking for a filename. Enter a filename and *Zapper* will create a new file on the disk. If you enter a complete path name, you may save the new file to another disk. If the file already exists, then the sector will be appended to the end of the existing file.

Would you like to hear about one of the better uses of this utility? How about

recovering lost files? Just edit the disk, save it sector by sector, exit, then edit the file to remove any unwanted garbage. You may not be able to get all the lost information, but it beats losing the data altogether.

Zapper's manual outlines the commands, explaining how to back up, load and run the program. A newcomer to OS-9 will probably have difficulties with this utility. The manual's explanations will most likely require an intermediate understanding of OS-9.

When you're finished and ready to move on to something else, don't look at the manual for instructions on exiting. I found the "exit" key by experimenting. Pressing the Q key deposits you at the OS-9 prompt.

(Alpha Software Technologies, 2810 Buffon St., Chalmette, LA 70043, 601-266-2733; \$19.95)

- Greg Snow CoCo 1, 2 & 3 Software

### Bug Buster 2000 — Zapping Bugs From Your System

Since the Color Computer is incredibly bug-free, this game from Tothian Software plays an important role in giving CoCo users a glimpse of what it would be like to use one of those "other" brands of computers. Bugs in the disk drive, bugs in the power supply, in the printer, even in RAM and ROM! What a mess! Fortunately, you're not completely helpless. Armed with cans of bug spray, you can delve into the innards of your system and blast those annoying critters before they do the same to you.


Bug Buster 2000 runs on any Color Computer with at least 32K of memory, a joystick and a disk drive, and it supports the standard speed-up pokes. I had no trouble of any kind understanding, loading or using the program. The documentation is brief but clear, and the screen menu is completely selfexplanatory. Upon running the program you are greeted with a "scenario" screen, which explains your predicament and presents a delightful close-up picture of the dreaded bug.

Achieving a high score is not as easy as using the package, however. You can choose at the menu which of the five areas of the computer you want to debug (disk drive, RAM, ROM, power supply or printer). Pressing the firebutton on the joystick advances you to the next area by default.

Maneuvering your spray canister, you attempt to nail the elusive bugs while avoiding an often intense barrage of cross fire. Each of the five areas has its own screen configuration, and strategies that seem to work in one area will fail miserably in the next. I managed to find a workable method for RAM and ROM but am still struggling with the printer and disk drive!

I was pleasantly surprised to find that selecting the speed-up poke option on the menu does more than simply make things move quicker. It actually changes the nature of the game. At normal speed, *Bug Buster 2000* is lively and fun, but slow enough to allow a bit of strategic thinking. At high speed, you toss strategy out the window and hone your reflexes! I had enormous fun alternating between modes, feeling almost as though I were playing two different games.

As with most video games, accomplishing the stated objective does not result in victory but in an increasingly difficult objective. Once you manage to clean out all the bugs in your system, you are rewarded with a new infestation — with faster, more numerous bugs. You do get more points for blasting them, but they defend themselves much more efficiently! The program enables you to keep a permanent record on disk of your 10 highest scores.



Bug Buster 2000 is great fun, and I recommend it to any video game enthusiast who wants to try to clean out a bug-ridden computer system. Or, I suppose, you could go buy a Commodore ....

(Tothian Software, Box 663, Rimersburg, PA 16248; \$19.95)

- Jim K. Issel

Hardware

### AR-16 Relay Interface and RI-8 Relay Card — Hardware for Controlling External Devices

If you've ever wanted to use your CoCo to control things in the real world but had trouble following how-to articles for building the necessary interfacing circuitry, you should look into some hardware from Electronics Energy Control.

I just spent some time experimenting with two of their products that simplify controlling electrical devices from a CoCo. The main unit is the AR-16 Relay Interface. This unit connects to the CoCo's serial port and directly controls up to 16 devices. If control over 16 devices is not enough for the job you have in mind, the AR-16 can be connected to expansion cards, allowing control of up to 128 devices. The AR-

	CODIS ENTERPRISES	
22	SOI-C CENTRAL DRIVE, SUITE 684, BEDFORD, TX. 76021	
P.	MDUMP Versatile graphics dump for DMP-103, 106 or other compatible. Print out "PMODE4" scree iny rectangular section thereof in custom height/ izes, upright or sideways, and negative or pos mage. Bample printouts available upon request in urn postage provided. <u>K ECB, tape or disk</u>	idth tive
8	E: REPUBIC 1.8 - Powerful music synthesis soft hat complete REM statements into up to 4 mun roices with amplitude envelopes. Requires IV or 1 for w/ speakert No other extra sound hardware not see May 198 RAINBOW review. K ECB, Disk only	ded.
١, ١, ٣, ٣, ٣, ٣, ٣, ٣, ٣, ٣, ٣, ٣, ٣, ٣, ٣,	H LOVERS, UNITE! 6 dieks, each containing ov 1.8. Bach four-part chorales in unique REMUBIC for and another disk with Bach two-part inventions a c viscellameous crud 7 dieke in all! REMUBIC 1.8 chase NOT required. ch Bach disk	mat,
COD	☐ 7	CoCo mock duct les" Let-
	nce. Bend for your subscription now. hilarious monthly issues	

"The Year Of The Hard Drive" Hackers Holiday Special Hard Drive Kits (Drive, SAS1 controller, Power Supply & Cables) 5Meg....\$120 8Meg.....\$140 10Meg.....\$160 \*Disto Hard Drive Interface...\$50.00 20Meg System. Complete. Ready to plug in and run....\$350.00 ARIZONA SMALL COMPUTER PERIPHERALS 930 W. 23rd St. Suite 26 Tempe, Az. 85282 Phone (602)-829-8028 \*When purchased with kit. All drives formatted in CoCo OS9 format. Os9 SASI drivers included. Burke & Burke HyperIO supported.

16 is designed to control relays, which can be used to control anything that doesn't exceed their electrical ratings.

The unit I received included one RI-8 relay card with eight relays and all relay interfacing circuitry. The relays on this card are output-rated for 3 amperes at 125 volts and can be used to control household lights, appliances and other devices. Other relay cards are available from Electronic Energy Control for those with different needs. Two relay cards can be connected directly to the AR-16 for a total of 16 relays under the CoCo's control without the need of an expansion card.

The AR-16 is controlled by any RS-232 port, including (but not limited to) the printer port built into the CoCo. The instructions detail how to connect the AR-16 to a standard RS-232 port such as a Deluxe RS-232 Program Pak or the serial port of another computer. This makes the AR-16 a good investment for those with access to several computers or those looking forward to purchasing another computer. For many of us, this may be just the thing for returning that retired CoCo 1 or MC-10 to productive service.

Both devices are well-designed, professionally constructed and durablelooking. I especially appreciate the fact that input, output and power connectors are of sturdy screw design. Both units appear to be "industrial strength" — an important point considering the amount of connecting and reconnecting they'll have to withstand at the hands of the experimenters.

The instructions included with the AR-16 are terse but complete. The seven-page manual lists all specifications and pinouts for the input, power and relay connectors. A driver circuit is included for those wanting to build their own relay boards. Radio Shack part numbers are supplied for all parts in the relay driver circuit as well as for the required power supply. This helps those of us who don't have access to other sources of electronic parts.

The AR-16 is easy to program. Relays are controlled by sending characters out through the serial port. The instructions include a very simple program for controlling the relays. I would like to have more complete examples included, but the AR-16 is so easy to program that even a beginner should have no trouble building on the information supplied. Electronic Energy Control will supply control software for a small fee to those who don't want to write their own.

I do have a couple of comments about

the system — sort of a wish list. First, a case, which the AR-16 requires. You can easily build one, but a custom case would be helpful. Several sizes would probably be needed to accommodate different relay card combinations. Maybe this is impractical, but I like professional cases. Second, the manual doesn't include a schematic for the AR-16 or the RI-8. I hardly ever use supplied schematics, but when I need one for a particular piece of equipment, I really need it! Because the circuitry is simple and all ICs are socketed, this isn't a very important gripe, just another one of my personal preferences.


My major wish is really a positive one. The manual states that Electronic Energy Control has a variety of other hardware devices available and that they have several stock control programs available for the AR-16. This interested me enough that I wish they had included a catalog along with their manual. When this is your major complaint, you're dealing with quite a company.

The AR-16 and RI-8 aren't for everybody. They won't sell as well as inexpensive game software. Those who want or need these types of devices know who they are. If you're one of them, I strongly suggest that you contact Electronic Energy Control for more information. It could save you a great deal of time.

(Electronic Energy Control, Inc., 380 S. Fifth St., Suite 604, Columbus, OH 43215, 614-464-4470; \$89.95 for AR-16, \$79.95 for RI-8: First product review for this company appearing in RAINBOW)

- Donald L. McGarry

CoCo 1, 2 & 3



### The Entertainer – A Collection of Puzzles and Games

The Entertainer consists of a set of 12 programs — puzzles, brain-teasers, games of chance and feats of magic that will provide you with some light moments of fun and games. The Hi-Res programs are written for the 64K CoCo 1 and 2 and come on a single nonprotected disk.

A menu is booted by entering RUN "BOOT". You use the up and down arrow keys to select the program of your choice and press ENTER to execute it. When you are finished with one game, run BOOT again to select another.

Mark 7 is a challenging puzzle in which you must select the starting and stopping points on a star. Although it's simple to solve for five points, the real challenge is to get to seven.

Mark 9 is like Mark 7, but here the ultimate goal is to cover nine circles. This is a real brain-buster.

Cliche is a word puzzle in which you must find a saying, phrase or cliche that is represented in each box shown on the screen. You have seen these before: Picture the word working drawn over the word time and you come up with working overtime.

Symbols is a series of symbols or letters shown in such a way as to create a humorous phrase. You try to guess what the phrase is, then press C to view the answer and continue.



Magic consists of three puzzles in which you pick a number or a card and the computer prompts you through various steps to come up with an answer. This one is based on some ageold number games and card tricks, and it is fun to watch your CoCo do the magic.

Memory starts off easy but really gets tough as you try to key in the evergrowing number sequences. Ten numbers are about my limit.

Nibbles draws a four-by-four grid filled with 0s and 1s. You try to memorize their positions and fill in the grid after the computer blanks them out. Incorrect answers are shown in red. I never did advance to the succeeding grid!

In Sequence you are given a sequence of numbers and must then fill in the next logical number that follows. This one is fun and challenges your math instincts.

In *Mad Libs*, the computer will ask you for various nouns and other parts of speech. CoCo then prints out a number of hilarious paragraphs. The more unusual your inputs, the more bizarre the results! Not One is a challenging dice game in which you try to beat the computer at its own game. After rolling two dice, the challenge is to not repeat the first roll. Your score is based on the value of the dice. I beat the computer several times on this one.

In St. George & the Dragon, 10 rocks are shown on the screen and each bears a letter. The challenge is to uncover each rock without uncovering the dragon. You accumulate gold pieces, but the trick is knowing when to stop. The longer you play, the greater the chance that you'll uncover a dragon. This one is fun, but I am entirely too greedy!

Mill is a two-player game in which each player takes a turn in placing nine chips on the playing board. As soon as a player gets his mill, he may remove one of his opponent's chips that has not formed a mill. This one is fun, and the playing board seems 3-D.

The Entertainer package is bargainbasement-priced, and each game is fun. I spent a challenging and fun-filled evening with it. I believe you will, too.

(Aftamonow Software, 46 Howe St., Milford, CT 06460, 203-878-3602; \$10: First product review for this company appearing in RAINBOW.)

- Jerry Semones

CoCo 1 & 2 Software

### Adventure in Lumeria — King William Takes a Wife

There you are, King William, just sitting on your throne in Templeton. As luck (?) would have it, you receive news that the princess of Lumeria has been kidnapped by an evil count. Her royal father doesn't have enough money to pay the ransom. Because Lumeria just happens to lie on the other side of the mountains of Templeton (remember them from *Quest for the Ring*?), you decide to embark on another adventure. At the least it will take your mind off your loneliness — and, hey, a princess is a princess, right?

Adventure in Lumeria is a graphics Adventure game, and you begin by standing in a field on the Lumerian side of the mountain. You'll wander around fields, caverns and underground rivers trying to find and rescue the princess.

If you've already solved Labyrinth and Quest for the Ring (the first two programs of this trilogy), you'll have an advantage — knowing how the author's mind works. Just to make things more interesting, though, Lumeria has more graphics screens, a larger vocabulary (there are even some three-syllable words!), reincarnation and "quit" features, and some living things to help you.

Those of you who are "baby boomer" age will remember at least the tune, if not the title, of the song that plays during the start-up screen. You'll also recognize another song that plays during the Adventure. You may even find yourself humming it long after you turn the computer off.

I was impressed with the Hi-Res graphics in this game. The outdoor scenes are drawn in perspective, so that the closer you get to a mountain or pond, the larger it appears. The indoor scenes are quite detailed and I enjoyed looking at the pictures as much as I did playing the game. (By the way, the princess ain't half bad herself!).

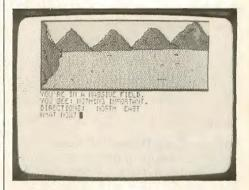
There is no game save feature. If you get tired of playing, you can "Quit," which will simply end the game. When you quit, the program asks if you want to "reincarnate." I found "reincarnation" to be a really handy feature; you end up back at the beginning of the game, *but* you find yourself equipped with all the objects you had when you quit. You can also reincarnate if you happen to die prematurely. Reincarnation saves you the time and trouble of having to go back to every single place you've already been — it should be a required feature on *all* games!

A couple of other improvements in the commands are worth mentioning. You need only type INV instead of the old USE INV for inventory. Also, typing LOOK provides a scene description.

There isn't any formal HELP command. Help comes from examining the objects and living things you run across. (*What* is an Indian doing camped in the middle of the kingdom?!)

You can check your progress with the SCDRE command. A perfect score is 504, and each object is worth 36 points, so you can figure out how many objects there are to find. Of course, after you find that last object, you still have to rescue the princess.

Even though Adventure in Lumeria is the final installment of a trilogy, it is also a stand-alone game. It is designed to run on a 64K Disk Extended BASIC CoCo 1 or 2. This two-disk program will run on either a one- or two-drive system, but with a single drive you do have to switch disks occasionally. I reviewed the game on a CoCo 2 (F board), then I commandeered a CoCo 1 (E board with capabilities of both DOS 1.0 and 1.1) from someone in a local users group. It worked fine on the CoCo 1 E board in DOS 1.1, but not while in DOS 1.0.



RTB Software guarantees all its software to load. If for some reason it doesn't, just return it for a free replacement. I found the company to be very helpful in all aspects, and a real pleasure to work with.

Adventure in Lumeria is an entertaining game, no matter what your age or level of Adventuring. If you're skilled at solving the more complicated games that require "illogical" reasoning, you'll find this game to be a relaxing diversion. Younger and beginning Adventurers won't get so frustrated that they'll want to throw the computer. The entire game will hold your interest, as well as that of any spectators who happen to wander by while you're playing.

At \$36.95 (a \$2 increase over Quest for the Ring), you get plenty of value for your money due to the increased difficulty, additional screens and added commands. This game has sound, graphics and adventure, and I'd recommend it — and the entire trilogy — to anyone. I'm hoping King William and his bride will have some little King Williams who will start another trilogy, but instead I hear that RTB has yet another game in the making. I can't wait!

(RTB Software, P.O. Box 777, West Acton, MA 01720, 508-263-0563; \$36.95 plus \$3 S/H)





The following products have recently been received by THE RAINBOW, examined by our magazine staff and issued the Rainbow Seal of Certification, your assurance that we have seen the product and have ascertained that it is what it purports to be.

Arizona Hard Drives, full-height hard drive kits available in three memory configurations: 5-Meg, 8-Meg and 10-Meg. Each comes with drive, SASI controller, power supply and cables. Buyers supply the case and the interface. A Disto hard drive interface is available for \$50 with purchase. (Arizona also offers a club deal of \$389 for 20-Meg drives.) Arizona Small Computer Peripherals, 930 W. 23rd St., Suite 26, Tempe, AZ 85282, (602) 829-8028; \$120 for 5-Meg, \$140 for 8-Meg, \$160 for 10-Meg.

Buried Buxx, an arcade game in which you must shoot holes in the ground to uncover the "buried buxx" and then descend into the holes to retrieve it, avoiding falling bombs all the while. For 32K ECB CoCos 1, 2 and 3; requires disk drive and a joystick. Jr. & Jr. Softstuff, P.O. Box 118, Lompoc, CA 93438, (805) 735-3889; \$19.95 plus \$3 S/H.

DiskEase, a menu-driven CoCo 3 disk utility designed to "assist you in maintaining a perfectly groomed software library." It supports Disk BASIC and offers the following commands: All, Drive, Copy, Kill, Name, Read, Run, Map, Backup, Restore and Quit. Two disk drives are required for the copying procedures. Jr. & Jr. Softstuff, P.O. Box 118, Lompoc, CA 93438, (805) 735-3889; \$24.95 plus \$3 S/ H.

**Diskman II**, an upgrade of the *Diskman* utility, featuring machine language coding and support for speed-up pokes and multiple drives. Options include examining or changing a sector, checking readability of disk granules, and backing up, restoring, reorganizing and alphabetizing directories. Included is a companion program called *FileCopy*, which assists in reviving files unreadable due to I/O Errors. For the CoCo 1, 2 and 3. *Tothian Software, Box 663, Rimersburg, PA 16248; \$24.95.* 

Disto Super Controller, a floppy drive controller that comes with C-DOS. Users can plug EPROMs and "Disto Super Add-Ons" into an internal miniexpansion slot. CRC Computers, Inc., 10802 Lajeunesse, Montreal, PQ, Canada H3L 2E8, (514) 383-5293; \$99.95 US.

Disto Super Controller II, a Tandycompatible floppy drive controller that works with all CoCos and the Multi-Pak Interface. It features an internal 17pin mini-expansion bus and gold-plated edge connectors. There are two modes of operation: "normal" (the default mode on power-up, compatible with the Super Controller I and the Tandy controller) and "buffered" (in which all sector reading and writing is done via a sector buffer). Under OS-9 it allows interrupt-driven operation for multitasking. CRC Computers, Inc., 10802 Lajeunesse, Montreal, PQ, Canada H3L 2E8, (514) 383-5293; \$130.95 U.S.

**FB-01 Calc**, a program designed to simplify the operation and understanding of the FB-01 Sound Generator in conjunction with the Lyra music editor. FB-01 C allows you to have the same control of the FB-01 from Lyra as you would from the Generator's pushbuttons. Requires FB-01 and Version 2.52 or higher of Lyra. Rulaford Research, P.O. Box 143, Imperial Beach, CA 92032, (619) 690-3648; \$19.95.

GFL Championship Football II, a football game that gives you two views of the field — one from overhead and one through the eyes of the quarterback. In addition to playing the part of the quarterback, you also draft the players and play coach, calling all the offensive plays. A glossary of football terms is supplied. On a ROM pack for the CoCo 3, joystick required. Gamestar, marketed by Tandy; \$29.95: Available in Radio Shack stores nationwide.

L1+L2 Combination Pak, a collection of utilities/commands for OS-9 levels I and II that includes the following: FixCRC, Grep, Info, Clone, DumpMem, ImageCopy, MacGen (generates macros), CP (copies files) and DL (deletes files). Note: Some utilities/commands are for use with the CoCo 3 and OS-9 Level II only. D.P. Microcomputer Consulting, 7655 SW Cedarcrest St., Portland, OR 97223, (503) 244-8152; \$75.

Lyra Lybrary Disks 12 and 13, two additional disks of synthesized music for the Lyra Lybrary collection. Requires 64K, CoCo MIDI and a synthesizer. Rulaford Research, P.O. Box 143, Imperial Beach, CA 92032, (619) 690-3648; \$14.95 each.

Maestro Disk Editor, a disk editor that features its own software-driven, Hi-Res 256-character ASCII set (128 unique characters) with true lowercase. It features four-directional cursor control, optional key click and support of 40-track drives under ADOS and 80track drives under ADOS3. It offers 32 editing commands, including CDPY, VERIFY and SEARCH, and can examine disks configured under OS-9. Marc Campbell Innovations, 266 Riverview Drive, Ephrata, PA 17522, (717) 733-2998; \$16.95 plus \$2 S/H.

Max-10, a menu-driven WYSIWYG word processor that can incorporate text and graphics. Features include a spelling checker, multiple column capability, online dictionary, 20 fonts, cut-and-paste capability, type-ahead buffer, 512K memory support, screen preview, word counts and ASCII output and compatibility. Requires a CoCo 3, at least one disk drive and a joystick or mouse; supports these printers: IBM/Epson, DMP-105, DMP-106, DMP-130, CGP-220 and Gemini/Star. Colorware, 242 West Ave., Darien CT 06820, (203) 656-1806; \$79.95 - CoCo Max III owners get a \$10 discount.

Mini EPROM Programmer, an EPROM programmer that attaches directly to any Disto Super Controller or MEB adapter (a stand-alone expansion bus) and to three 9-volt batteries. CRC Computers, Inc., 10802 Lajeunesse, Montreal, PQ, Canada H3L 2E8, (514) 383-5293; \$54.95 US.

**Project Board**, a "blank" board with gold-plated edge connectors ready for experimentation. CRC Computers, Inc., 10802 Lajeunesse, Montreal, PQ, Canada H3L 2E8, (514) 383-5293; \$12.50 US.

**Rad Warrior**, an arcade game set in 3088 A.D. It is up to you, Tal, to save humanity from alien invaders who have ravaged the planet and enslaved the survivors. In order to do battle with the jugoids, subtairs, sloths and bomber droids, you must travel to the ruined city and find the fabled anti-radiation suit. On a ROM pack for the the CoCo 3. Epyx, marketed by Tandy; \$29.95: Available in Radio Shack stores nation-wide.

RGB-Mono Video & Audio Interface, an interface that converts the CoCo 3's RGB output for monochrome monitors, resulting in better-than-composite resolution. A speaker with volume control is included. CRC Computers, Inc., 10802 Lajeunesse, Montreal, PQ, Canada H3L 2E8, (514) 383-5293; \$29.95 US. **RS-232** SuperPack, a stand-alone adapter that gives CoCoists RS-232 serial ports. It is compatible with OS-9's ACIA software and software for the Deluxe RS-232 Pack. A DB-25 cable is included. CRC Computers, Inc., 10802 Lajeunesse, Montreal, PQ, Canada H3L 2E8, (514) 383-5293; \$49.95.

**RS-232 Switcher**, a three-position switch for switching among RS-232 devices. CRC Computers, Inc., 10802 Lajeunesse, Montreal, PQ, Canada H3L 2E8, (514) 383-5293; \$19.95 US.

SolidDrive, a battery-backed, static RAM disk that write-protects itself and saves data on interruption of the power supply. It comes with an OS-9 Level I or II device driver; a Disk BASIC driver is available that treats the unit as three or six SSDD devices. Requires a Multi-Pak. Vidicom Corporation, 20 E. Main St., Suite 710, Mesa, AZ 85201, (602) 827-0107; \$695 for 1-Meg version, \$395 for 512K.

Super Pitfall, another mission for Pitfall Harry that has him hopping and swimming his way through a maze of five underground caverns. In this game he must "recover the priceless Raj diamond from a vast subterranean dwelling high in the Andes mountains." He must also rescue his beloved Rhonda and a feline friend, Quickclaw. Harry is menaced by frogs, spiders, scorpions, vultures, snakes and lizardmen. On a ROM pack for the CoCo 3; joystick optional. Programmed by Steve Bjork. Activision, marketed by Tandy; \$29.95: Available in Radio Shack stores nationwide.

Synlib 1.31, a multi-instrument, menudriven MIDI librarian that has the capability of sending and receiving MIDI "system exclusive" information to and from a variety of synthesizers. For the CoCos 1, 2 and 3. Intercomp Sound, 129 Loyalist Ave., Rochester, NY 14624, (716) 247-8056; \$95.

Warrior King, a machine language game in which you, Rastann, Warrior King of Aqualore, must recover your stolen crown from Faerendor, land of a thousand castles, if you want to retain control of your kingdom. You will travel through dungeons and wilderness, with a sword as your weapon. Requires a CoCo 3, disk drive and a joystick. The program uses 320-by-200, 16-color graphics. Sundog Systems, 21 Edinburg Drive, Pittsburgh, PA 15235, (412) 372-5674; \$29.95.

Window Master, a point-and-click graphics operating environment for the 512K CoCo 3 and Disk BASIC, featuring "Window BASIC," which adds 50 new commands. It automatically installs two RAM disks as drives 4 and 5, and it uses either 320-by-225 resolution with 16 colors or 640-by-225 resolution with four colors. "Almost all normal Disk BASIC commands are supported, except for Lo-Res graphics commands and cassette I/O." Requires Hi-Res adapter with mouse or joystick. Cer-Comp, 5566 Ricochet Ave., Las Vegas, NV 89110, (702) 452-0632; \$69.95 plus \$3 S/H.

Word Power 3.2, an upgrade to the Word Power word processor for the CoCo 3. Features include 80-column display, windows, menu-driven operation, split-screen editing, mail merge, a pop-up calculator, a print spooler, spelling and punctuation checkers, twocolumn printing and support for 72K or 128K systems and 450K on 512K. Microcom Software, 2900 Monroe Ave., Rochester, NY 14618, (800) 654-5244; \$79.95.

=First product received

The Seal of Certification program is open to all manufacturers of products for the Tandy Color Computer, regardless of whether they advertise in THE RAINBOW.

By awarding a *Seal*, the magazine certifies the product does *exist* — that we have examined it and have a sample copy — but this *does not* constitute any guarantee of satisfaction. As soon as possible, these hardware or software items will be forwarded to THE RAINBOW reviewers for evaluation.

- Lauren Willoughby

### **BASICally Speaking**

#### **Repeat After Me**

#### Dear Bill:

I'm writing a program that features a moving cursor on the screen. In my program, you must press the arrow keys to make a cursor move one space up, down, right or left. It works great, but I would like to make the cursor movement automatic by holding down a key rather than repeatedly pressing the key. Can you help?

### David Seefeld Ames, Iowa

I know of two procedures that will make your program slicker. Both procedures involve poking values into memory so that the computer will do something it wouldn't normally do. To get the INKEY\$ function to repeat itself, you'll have to do something like this:

10 CLS 20 A\$=INKEY\$:IF A\$=''''THEN 20 30 FOR X=338 TO 345:POKE X,255: NEXT X 40 PRINT A\$; 50 GOTO 20

Without Line 30, the INKEY\$ function will work as usual. That is, you'll have to press a key over and over to get results. Line 30 tricks the computer into thinking that the key has been pressed again for as long as you hold it down. If you press the key very quickly and let it up again, you can display just one character, but the repeat feature is almost immediate.

The second procedure also involves poking values *before* the INKEY\$ command. The routine looks like this:

10 CLS 20 POKE 341,255:POKE 342,255 30 A\$=INKEY\$:IF A\$=''''THEN 20 40 PRINT A\$; 50 GOTO 30

Notice that Line 30 goes to Line 20 instead of the INKEY\$ command in Line 30. You must poke those values each time you want the key press to repeat. If you incorporate these techniques into

**Bill Bernico, RAINBOW's newest col**umnist, is the author of more than 300 Color Computer programs. He founded Bill Bernico Software in 1987 and enjoys writing and recording his own music.



### **By Bill Bernico** Rainbow Contributing Editor

a graphics program, you can get a gun to shoot repeatedly, move your cursor around on the screen, etc.

### Follow the Bouncing Arrow

#### Dear Bill:

I'm just starting out with my CoCo. (I've had it only three months, but I'm already addicted.) I've seen a few programs that have objects moving around on the graphics screen. It looks awfully complicated, but I have an idea for a program that could incorporate such movement. How is it done?

> Dick Knight Asheville, NC

If Radio Shack sent manuals with its CoCos that told us everything there is to know about our machines, the manuals would have to be sold in volumes, and I'd be out of a job like this one. I can help you start moving things around on the screen without having to dimension arrays or learn animation commands like GET and PUT.

To begin, think of any spot on the graphics screen as having a horizontal and a vertical coordinate. (To shorten this, we'll call them H and V.) A standard example of the use of these coordinates might look like this:

#### DRAW "BM75, 90; R10NH3G3"

This will draw a small arrow at coordinates 75 across from the left and 90 down from the top of the screen. Suppose you'd like to move that arrow around on the screen. You'll have to erase that arrow and redraw it in another location. Not too hard if you only have to move it once. On the other hand, if you have to move it several times, this procedure could take up quite a few lines and quite a bit of memory. Let me show you a shortcut that will prove invaluable to you later.

First, let's put that graphic arrow in a string statement, A = R10NH3G3". Next we'll assign variables to the two coordinates, H = 75 and V = 90. So far, your program should look like this:

10 PMODE 4,1:SCREEN 1,1:PCLS1: COLOR 0,1 20 A\$="R10NH3G3" 30 H=75:V=90

Line 40 should read DRAW"BM=H;, =V;C0"+A\$. By doing this, you've told the computer to go to coordinates H and V and then to DRAW A\$, an arrow in this case. Now when you want to move that arrow around on the screen, change the values of H and V, and the arrow will reappear at the new coordinates. In some cases, you may want to erase the original arrow before drawing a new one. You can do that by adding these lines:

40 DRAW"BM=H;,=V;C0"+A\$ 50 FOR X=1 TO 400:NEXT X 60 DRAW"BM=H;,=V;C1"+A\$ 70 H=H+2:V=V+2 80 GDTD 40

Line 40 draws the arrow at the first location in black, Color 0 (C0). Line 50 is a delay to let you see the arrow before it is erased in Line 60. (Line 60 redraws that same arrow, using the background color (C1) to make it appear invisible.)

Each time the program reaches Line 80, it returns and redraws that arrow two spaces to the right and two spaces down. (This was accomplished in Line 70.) Eventually, Line 40 will draw the arrow at coordinates that are off the screen, and you'll get an FC (Function Call) Error.

The following simple program will allow you to move your arrow (A )around the screen by using the following keys: U for up, D for down, L for left and R for right. This arrow might be a pointer on a graphics screen menu or a cursor. Line 50 sets you up so that you need to press one of these four keys to get a response. Line 70 moves A\$ up ten spaces when you press U. Line 80 moves it down ten spaces. Line 90 moves it to the left ten spaces, and Line 100 moves A\$ to the right ten spaces. Line 110 makes sure you can't go past the right edge of the screen, and Line 120 keeps you within the boundaries of the left edge. Lines 130 and 140 keep you within the bottom and top edges of the screen.

Once you press a key, you're brought back to Line 40, where the computer waits again for a key to be pressed.

10 PMODE 4,1:SCREEN 1,1:PCLS1: COLOR 0,1 20 A\$="R10NH3G3" 30 H=10:V=10 40 DRAW"BM=H;,=V;C0"+A\$ 50 I\$=INKEY\$:IF I\$=''' THEN 50 60 DRAW"BM=H;,=V;C1"+A\$ 70 IF IS="U"THEN V=V-10 80 IF I\$="D"THEN V=V+10 90 IF I\$="L"THEN H=H-10 100 IF I\$="R"THEN H=H+10 110 IF H>245 THEN H=245 120 IF H<10 THEN H=10 130 IF V>185 THEN V=185 140 IF V<5 THEN V=5 150 GOTO 40

#### **A Long Adventure**

#### Dear Bill:

I'm working on a four-part series Adventure game. Is there a poke, line, or routine that will give me more memory to work on these Adventures?

> Domingo Martinez Miami, FL

This is not a difficult problem to solve. However, to answer your question specifically, I need to know what kind of Adventure you are writing (text or graphic) and how your Adventure is saved (to tape or disk). I will assume that you are using a tape system to create a text Adventure. Depending on the amount of additional memory you need, there are two solutions.

The first solution is the easiest, but it doesn't give you the maximum memory. Typing PCLEAR 1 directly into the computer will give you extra memory with which to work. If type PRINT MEM and press ENTER at power up, you'll see the number 24871 as your memory allotment. If you type PCLEAR 1 and then enter PRINT MEM, you will gain an additional 4,608 bytes of memory. This solution will work for either tape or disk.

The second solution will only work for tape systems. At power up, type POKE 25,6:NEW and press ENTER. Now when you enter PRINT MEM, you will see that you've gained 6,144 bytes of memory. Keep in mind that neither of these solutions will work if your program uses graphics pages. Neither PCLEAR 1 nor POKE 25,6:NEW allow graphics.

If you are working from disk and are not using graphics, you may do the following: Before you begin entering line numbers, type POKE 25,14:POKE 26,1:POKE 3584,0:NEW and press ENTER. This poke will wipe out anything that you have entered, so use this immediately following start up.

Questions about specific BASIC programming problems can be addressed to BASICally Speaking, THE RAINBOW, P.O. Box 385, Prospect KY 40059.

We reserve the right to publish only questions of general interest and to edit for brevity and clarity. We are unable to answer letters individually.





### **Turn of the Screw**

ast month, we started a one-chip beginner's project that turned on some LEDs. Let's expand that idea to a four-chip project that controls more than a few LEDs. We will begin with a short explanation of the electronic theories used in this project. Once you understand what we are doing, all you will need is a little patience and a few parts to complete this project.

If you look at the diagram we will use for this project (Figure 1), you will see that it differs in several ways from the one we used for the first part of the project. First, because there will be no changes in the circuit that involve the LEDs, I removed all the LEDs and their resistors from the diagram. This gives me more room to work and makes the schematic less cluttered. Leave the LEDs on your board, just expand it. Next, in the original diagram I used separate wires to connect the pins on the connector to the corresponding pins on the computer (i.e., D0 on the computer to D0 on the chip). During that phase of the project, each wire went to only one place.

When I expand, however, I must use a technique known as bussing to connect one pin to more than one other pin. To illustrate this change in the diagram, I used a thick line called a Bus line. This line indicates that several wires are grouped together. In such a grouping, the wires generally have something in common. In this case, all the wires are data lines. Bus lines may also carry address lines, control lines, etc. This technique saves space and makes things look neater. To identify these wires as they enter or exit the bus line, the wires must be labeled (see Figure 1).

In this project, we will use the same chip we used in the last phase, and we will change only one wire on this chip. If you begin with last month's project, the only wire you will need to change is the one connected to Pin 11.

Now look at U2 - a TTL chip 74LS138. It is a 3-to-8 decoder. In binary, one bit has two different conditions, two bits have four and three bits have eight. U2 takes a three-bit binary input and decodes it into eight different combinations. The three inputs are A,

Tony DiStefano is a well-known early specialist in computer hardware projects. He lives in Laval Ouest, Quebec. Tony's username on Delphi is DISTO. Use last month's project to power your imagination

# Project Expansion

### By Tony DiStefano Rainbow Contributing Editor

Y7. Normally, all but one of the outputs are high. The low output depends on the condition of the three inputs and the three control lines. The output is disabled (all high) unless G2A and G2B are low and G1 is high.

Look at the six inputs and their connections on the schematic. We can see from the three control lines that the outputs will work only when the following conditions are met:

1 — The SCS pin (G2B) is low. When this occurs, we can access the I/O area of the CoCo, located from \$FF40 to \$FF5F.

2 — The A4 pin (G1B) is low. This limits access. When A4 is low, we can access FF40 only to FF4F — half of the previous area. If we decode more address lines, we can limit it to a smaller area, but that is not required now.

3 -The E pin (G1) is high. This ensures that the data is valid when we use more than one chip. The CPU specifications manual states that data and address is valid during the high portion of the E clock.

Let's look at what we have so far. The chip select is properly active between FF40 and FF4F. Inputs A and B are connected to A0 and A1 respectively. This decodes to one of four memory locations (represented by Y0 to Y3 if our third input (R/W) is low, and Y4 to Y7 if R/W is high). If you look at the function of the R/W line, you will understand the final stage of this IC. In the CoCo, when the R/W line is high, the CPU reads in data from whatever address area the address bus dictates (represented by the PEEK command in BASIC). When the R/W line is low, the CPU writes data to whatever address area the address bus points (represented by the POKE command in BASIC).

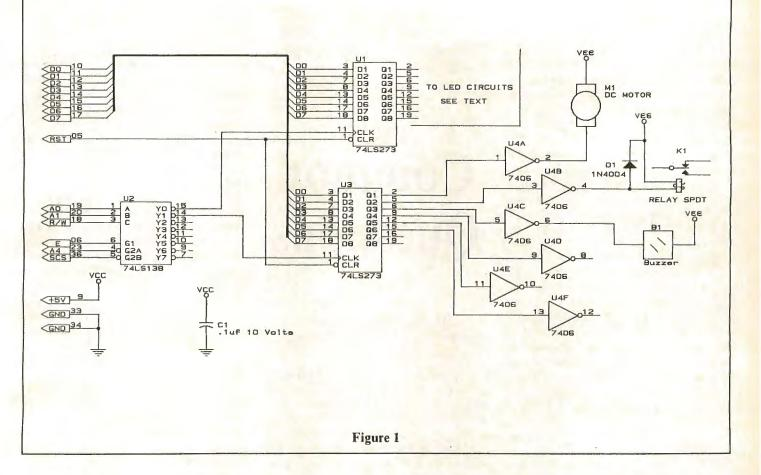
Instead of the one memory location to which you could write in last month's project, you now have four memory locations to which you can write (Y0 to Y3) and four from which you can read (Y4 to Y7). (More about the read locations next time.) Looking at Figure 1, you see that Y0 is connected to U1's CLK. Writing (or poking) data to \$FF40 will transfer that data to U1 and, in turn, light up the LEDs. That much of our project remains the same. Now, however, we have another data latch -U3. Because U3 is the same chip (74LS273) as U1, it presents the same output characteristics as U1. However, we want to control more fun things than LEDs with this chip.

Unfortunately, the 74LS273 chip cannot supply much current, so we will need another buffer chip that can. We will use the 7406 chip, which is a hex open-collector inverter/buffer chip. As an open collector, the chip can only act like a SPST (Single-Pole, Single-Throw) switch with one side connected to ground. It cannot supply voltage. As an inverter, the chip inverts the incoming signal, and as a buffer it can supply a larger sum of current. When the input to one of these inverters is high, the switch (output) is considered closed. When the input is low, the switch is opened. With this information, we can use our circuit to control small DC devices.

Look at Q1 of U3. It is connected to an input of one of the hex buffers (Pin 1 of U4). The output (Pin 2) goes to the negative side of a small DC motor. The other side of the motor connects to VEE. Connecting VEE to the CoCo's VCC puts 5 volts on the motor.

Before you connect any motor to our circuit, however, there are a few rules to follow. These important rules must not be broken. If they are, permanent damage may occur to your circuit and to your computer.

The chips on this board have a 5-volt control voltage. This voltage comes from the CoCo through Pin 5 on the connector. According to Tandy, the



current limitation on this supply is 300 ma (milliamps). It takes 1000 milliamps to make 1 amp, so 300 ma is .3 amp. Drawing more than 300 ma from the computer may damage the power supply. So how does one know when the limit is reached? When the computer smokes - just a joke, but drawing more than 300 ma isn't. If you have a meter that can measure current, you're in luck; if you don't, you'll have to calculate how much current you are using. TTL chips generally draw about 10 ma each. Depending on what you have on at the same time, you are left with about 250 ma. When the LEDs are on, they draw approximately 50 ma more. That leaves you with about 200 ma for the rest of the circuit.

The amount of current drawn by small devices (e.g., motors, relays and buzzers) is usually marked on the device. To be completely safe, you should not go over 300 ma for all connected circuits. Unfortunately, that may not leave you with many connected circuits. In that case, make sure you turn on the circuits one at a time.

Another solution is to power the devices with an external power supply.

Radio Shack sells several DC adapters — some with multi-voltages. If you power your devices externally, make sure the device and adapter you use are the same voltage. Connect the negative side of the adapter (usually black wire) to the ground of the project circuit and connect the positive side (usually red wire) to the point marked VEE on the device — not to the VCC of the computer. The maximum voltage you can use externally is 15 volts. More than that risks damage to the buffers. In addition, each buffer can sink only about 50 ma.

I got the small devices that I used from the Radio Shack catalog. I used the relay (Cat. No. 275-243), but look through the catalog; there are many things you can hook up. Use your imagination to control a robot arm, electric race car, train set, etc. But remember, it's important to match the voltages and not exceed current limitations. Most Radio Shack items mention voltages and currents.

Anything you use will connect in the same way — the negative (black wire) connects to the outputs of the buffers, and the positive (red wire) connects to the VEE source (either the VCC of the computer or the plus of an external DC adapter). The schematic shows only six buffers, because there are only six buffers in one chip. If you need the other two outputs of U3, you will need another 7406 chip.

To construct this project, continue as you were instructed in the last column. If you plan to use many small devices, leave room for other control circuits by using a multi-pin connector and mounting the devices on a separate board. When you build this, remember that Figure 1 does not show the +5 volt and ground connections shown for U1 to U4. Those connections are listed below:

IC	+5 volts	GND		
U1	20	10		
U2	16	8		
U3	20	10		
U4	14	7		

Well, that's it for this time. Enjoy your new toys. Next time we'll look at some input devices the computer can read.

# **Delphi Bureau**

Now that the weather is a bit colder and people are moving inside, we expect to see more users online. Therefore, we thought it might be a good idea to answer a few of the more commonly-asked questions before they came up.

#### **RS-0S9**

A number of users have asked about downloading OS-9 programs from OS-9 Online by using a standard terminal program (one not designed to run under OS-9). Fortunately, that isn't difficult.

The Utilities topic of the database on OS-9 Online contains a program allowing you to convert a CoCo Disk BASIC (RS-DOS) download from the Disk BASIC format to OS-9 format. It does its magic by converting the Disk BASIC directory into a pseudo-OS-9 directory.

Use a good Disk BASIC terminal program that supports Xmodem (I usually recommend *MikeyTerm*) and download RS-0S9.BAS from the Utilities database. Now, download the desired OS-9 program onto a freshlyformatted Disk BASIC disk. After that, just enter RUN "RS-0S9" to convert the disk format.

Please note: The program does not create a rigorous OS-9 format, so it's best to copy this file onto a true OS-9 disk as soon as possible. Then you can boot OS-9 and set the required permissions via OS-9's Attr command, as shown in the following example:

#### attr /d0/cmds/xcom9 e w r

(This example assumes that you copied a binary program called *XCom9* into the CMDS directory.)

There are a couple of important restrictions to this procedure. First, Track 0 must be unused in order for RS-059 to do its work. The utility checks to see if Track 0 is in use and will abort the conversion if it is. Second, only the first 12 files will appear in the OS-9 disk's directory. This should be sufficient for most purposes. However, remember that subsequent disk writes by either operating system will make the other directory obsolete.

Don Hutchison is an electrical engineer living in Atlanta, Ga. He works as a senior project engineer and is involved in the design of industrial control systems. On Delphi, Don is the Database Manager of the RAINBOW SIG. His Delphi username is DONHUTCHISON. Problems to solve, SIG sections to sampledeck

# **Common Questions**

#### By Don Hutchison Rainbow CoCo SIG Database Manager

In addition, I recommend that most users use *MikeyTerm* because of the way it handles the file creation chores. *MikeyTerm* writes files to disk in exactly the same way Disk BASIC does (i.e., keeping the files clustered near the *middle* track of the disk, which is also near the directory).

Other terminal programs (notably RickeyTerm and GETerm) will start writing files on Track 0, which is not usually a problem. However, because OS-9 uses Track 0 for its directory, RS-DS9 will not allow Track 0 to be in use.

# **Database Report**

This month in the database produced a very wide assortment of uploads probably something for everyone. Let's take a look at the new material.

#### **OS-9** Online

The Applications topic of the database gives us **Paul Jerkatis** (MITHELEN), who uploaded a packed version of his BASIC09 game program, *Star Trek*.

In the Utilities topic, Merle Kemmerly (TOOK3) sent an error translator utility that translates error numbers into readable text. Jeff Blower (SEBJMB) posted an interactive window creation utility written in BASIC09 for the CoCo 3 under OS-9 Level II. This command gives the user the options of window type, device descriptor, foreground color and background color. John Beveridge (JOHNTO-RONTO) uploaded a disk zapper utility for Level II written in C by Regan

You can save yourself some hassle by using *MikeyTerm*.

If you find yourself with a file that can't be converted by R5-059 and you suspect the problem is that the file uses Track 0, try copying the file to a newlyformatted disk. By using BASIC'S CDPY command, you create a copy of the file near the center of the disk. Then it should be usable by R5-059.

#### **Polls Section**

Delphi allows its users to survey the opinions of other users on matters of common interest. Here you can create a poll, express your opinion by voting in a poll, add comments or see poll results. Polls remain active for at least 30 days.

At the CoCo SIG prompt, enter POLL to get to the polls system. If you enter a question mark at the POLLS prompt, you'll receive the following menu:

Poll Menu: Browse through poll results Create a new poll Edit your poll comment Vote on a poll Help List poll names Results with comments Exit

Browse allows you to view each poll sequentially. Polls displayed won't show comments on the votes, but will carry a prompt after each poll asking if you

Johnson. Finally, Warren Moore (WJMOORE) posted CHWT, which allows a user to change window types.

**Chris Burke** (COCOXT) posted a set of bug fixes for *RSB* Version 1 in the Patches topic of the database.

In the Telcom topic, **Jim Hollier** (PGJIM) posted several support files to facilitate Xmodem and Ymodem file transfers for remote users. Jim also provided a simple directory utility that displays the current directory in file size, and in Xmodem or Ymodem blocks.

In the Graphics & Music topic, Chris Duncan (CWDUNCAN) uploaded a catalog of the Graphics & Music topic of the database in alphabetical order and by subject. Finally, **Dennis Weldy** (OS9ER) uploaded the C source code for his QuadDump utility.

#### CoCo SIG

Merle Metzger (MERLEMETZGER) posted a text file in the General topic that describes a *plagiarization* of the sharewant to vote, read comments or skip to the next poll. Using this feature, you can vote on every poll sequentially. You can also enter the first few letters of the name of the poll you wish to peruse. To find the name of the poll you want, enter a question mark. The polls will be listed.

Create lets you create a poll to sample the opinions of other Delphi users. Enter the poll's name, which has a 60character maximum, and select a poll format. Then enter the text to present your issue to the voters.

*Edit* permits you to amend or add to your comments after you vote on a poll, and *List* presents names of all available polls. *Results* shows you the complete results of any poll, including comments. While in the Poll Menu, you can directly view poll results without the prompt "Which poll?" by typing RESULTS followed by the name of the poll. *Vote* allows you to vote on a certain poll. You will be prompted for the particular poll name.

The following is a sample session in the polls system. First, let's get a listing of all the active polls by typing lis at the poll prompt. The following is a list of polls on the CoCo SIG that were active when I wrote this column:

Do you program on the CoCo?

Which word processor do you use, and why?

How many CoCo people own another home computer? Why OS-9?

OK, now let's choose a poll of interest to examine further. Let's look at the poll

#### ware terminal program Ultimaterm.

In the CoCo 3 Graphics topic of the database, Bob Wharton (BOBWHAR-TON) uploaded four more of his popular pictures of rock group logos. Bob also sent us his converted drawing of the popular Penguin Lust graphic. David Mills (DAVIDMILLS) gave us a great new micro viewer utility for enlarging your favorite CoCo 3 graphics. David also posted an excellent close-up picture of Vanna White, and a text file from Brad Bansner that describes some of the techniques artists can use to increase their chances of winning a CoCo Gallery prize. Marty Goodman (MARTYGOODMAN) sent us a character font for TW-80 that is very similar to the font used by V-Term. Christopher Smith (POSSUM-DARK) uploaded fifteen MacIntosh nude pictures, and Daniel Poirier (DIGI-TIZER) uploaded a page-turner utility for viewing multiple graphics images from memory. Jim Tatarka (TATARCOCO) uploaded two CoCo Max 3 pictures, one

entitled "Why OS-9?" To do so, type the following at the poll prompt:

#### results why os9?

At this request, the screen presented the following information:

Why OS-9?, created by MIKEWARD. Creation date: SEP 7,1988. Do you think that Tandy limited itself by restricting new software submissions to run only in an OS-9 environment? Has this had a negative impact on the CoCo software market from Tandy?

Choice	Votes	Percent
Strongly Agree	8	21%
Agree	7	18%
Uncertain	4	10%
Disagree	7	18%
Strongly Disagree	11	29%
Total Vote:	37	

#### Comments:

"I find (thus far) that I have no need for OS-9, so I naturally look for software that will run under Disk BASIC."

"As a programmer, I know there are a number of things (games) that can't be done nearly as well under OS-9."

"Tandy may have limited the number of infrequent users, but people who use the CoCo for more than games will find the versatility and power of OS-9 to be far superior. I admit that there is a huge learning curve for the beginner."

After displaying all the poll results, Delphi will ask if the user wants to vote.

of the rock group Grateful Dead and the other of a scene from *Robocop*. While **Richard Trasborg** (TRAS) gave us a GIF converter for viewing GIF pictures on a CoCo 3, **Greg Miller** (GREGMILLER) uploaded the technical specifications for the MGE picture file format. Finally, **Colin McKay** (COLINMCKAY) posted seven MGE pictures drawn by H.U.D.

In the Utilities & Applications topic, Robert Pierce (RPIERCE) sent a great disk directory sort subroutine for the CoCo 3, and James Wilcox (2USER) posted a record-keeping program. John Lucas (DUSTIN) gave us a fix for using TW-80 with double-sided drives. Ken Halter (KENHALTER) posted some useful utilities for CGP-115 users and a utility for use with the Disto controller, which finds the most current version of a utility. Ezra Story (EZY) sent a disk file organizer for the CoCo 3, and Mike Sweet (DODGECOLT) uploaded Cir-CAD, a drawing program to aid in designing single-sided PC boards. Alan

Naturally, you will answer Y (yes) to vote or N (no) to stop.

Next time you're online, check out the Polls section of the SIGs. A lot of people want to see your comments.

#### **A Few Notes**

In cooperation with PCM, The Portable Place has available the programs for portables from PCM ON DISK. We post these files each month in the PCM topic of the database, where they will be available for instant access via downloading. (These programs carry a \$3 surcharge.) At the time of this writing, all of the portable PCM files for the 1986, 1987 and current 1988 calendar years are online.

James Farmer (MODEMMASTER) has been very busy this month converting digitized pictures into GIF format for the Person-to-Person SIG. James posts the pictures in Person-to-Person for others to download and view. SIG members hope to introduce people to each other in this way.

If you'd like James to digitize your picture, send a good photograph of yourself (the bigger the better), and he'll take it from there. Send your photo to James Farmer, 5311 Barwick Road, N. Charleston, SC 29418. If you want your photo returned, please include an SASE suitable for photos. Remember to add some stiffening material so that your photo won't get crushed or bent in the mail.

That's it for this month. Feel free to send your suggestions for future Delphi Bureau columns to me (DONHUTCHI-SON) via Delphi Mail.

**DeKok** (ALANDEKOK) uploaded his patch files, which allow the use of a Hi-Res adapter with the popular game *Shanghai*.

Christopher Smith posted a solution file to the game *Hitch Hiker's Guide* in the Games topic of the database. Colin McKay uploaded a *Sea Battle* game, and Ken Halter sent us his favorite *Racko* game.

In the Classic Graphics topic, Kurt Stecco (HIGHRAILER) uploaded a BASIC program that draws a patriotic graphic, and Jay McGraw (MACJUN-IOR) posted a BASIC program that draws a picture of a Thunderbird automobile.

In the Music & Sound topic, Mike Stute (GRIDBUG) uploaded a music file for Lyra called Alchemy.

Finally, in the Data Communications topic, Daniel Poirier uploaded two WEFAX pictures taken from a GOES satellite.

See you online on Delphi!

### Wishing Well

If you have an idea for the "Wishing Well," submit it to Fred c/o THE RAINBOW. Remember, keep your ideas specific, and don't forget this is BASIC. All programs resulting from your wishes are for your use, but remain the property of the author.

Sometimes the hardest thing to do is to sit down and write an article. Just arriving at the right combination of words for an introduction or opening paragraph can often take longer than writing the entire article.

However, many years ago, when I first became a teacher, I was taught a simple technique to make composition writing easier. That technique is called *brainstorming*, and it lets you gather all the information you need in a free-flowing manner.

My first contact with brainstorming came at an educators' workshop where the guest speaker was Sidney Simon, who is the author of a number of books on values clarification. I have been a fan of his writing for many years.

#### **The Technique**

Brainstorming is very simple to do. In fact, you may already be doing it and not realize that it is a valid composition technique. In brainstorming, you simply take a blank sheet of paper and jot down virtually everything and anything that might be of value to you in the article or composition you are writing. You don't have to be neat about it or write on lines. You just cover the paper with every idea that comes into your head that might relate to your writing.

After you have done that, circle the most important things you have written on the sheet. You may also wish to rank the ideas from one (important) to five (not so important). From that point, you have a working skeleton on which to base your writing.

Sound simple? It certainly is, but you would be amazed at the number of people who do not even possess this simple skill when it comes to writing.

Fred Scerbo is a special needs instructor for the North Adams Public Schools in North Adams, Massachusetts. He holds a master's in education and has published some of the first software available for the Color Computer through his software firm, Illustrated Memory Banks. Make composition writing simple

# Hold That Thought!

#### By Fred B. Scerbo Rainbow Contributing Editor

Some people will agonize over a blank piece of paper and never be able to get the thing started.

Believe me, brainstorming works. Often in recent years, however, I have been reluctant to use this method since I do the majority of my writing on a word processor on my CoCo or Model 100. Years of hacking on my CoCo have given me the ability to type much faster than I can write. Therefore, brainstorming was put on the back burner.

Since I have been writing a number of political commentaries for our local newspaper recently, the need for this technique has come back — I had quite a bit to say, but wasn't ready to organize these ideas on a word processor.

That's when the idea of a brainstorming program hit me. Why not use a CoCo program to sort important data? That's how the idea for my program, *Brainstorm*, came about.

#### **The Program**

Brainstorm is written to run on even a 16K machine. You do not need a disk drive to make it work, but a line printer is almost essential. (If you are considering using your CoCo for composition writing, you probably already have a printer. Otherwise, why would you be using a CoCo for composition skills?)

The program has instructions embedded in the introduction, but it will not hurt to go over them here.

#### **Using the Program**

Brainstorm lets you create up to fifty short statements you may want to use in a composition you are writing. The screen numbers them from 1 to 50 and gives you a blank screen for each idea.

16K ECB

The program has been designed to prevent word-wrap at the end of the screen. In that regard, it works just like a word processor. However, you do not have a print-over cursor. You must make corrections by using the left arrow, which erases as it backs up.

The program is not designed for you to write really long statements. An eighty-character line is usually just about right. You will probably find that each idea statement might contain only five or six words anyway.

A composition on the SDI (Star Wars) defense program might have you developing short statements like:

- •The program may cost over one trillion dollars.
- •We have no way to shoot down enemy ICBMs now.
- •Ground-based lasers are used.
- •Weapons may be put in orbit.
- •Advanced computers play a big role.

As you can see, I just jotted down a few ideas that came off the top of my head. They are in no specific order; they are listed just as they came to mind.

Brainstorm lets you jot down these ideas on the screen. When you complete each idea, just press ENTER.

You then have three choices. Pressing C lets you correct what you have just written. Pressing N lets you go on to the next idea, and pressing E lets you end the entering of ideas. If you press E, you will be asked if you are certain. Answer either yes (Y) or no (N).

Once you have entered all the ideas, you can rank them. The screen will display each statement and ask you to rate it in importance on a scale of one to five. That way, the program can sort the information from most important to least important.

At that point, you can either view the information on the screen, print it out on paper, or save it to disk. By saving to disk, you can use the data with a word processor. You may want to use SHIFT-0 to get upper- and lower-case letters when you type the ideas. That way, you can use them in the body of your article by shuffling them around.

That's all there is to it. If you have a mental block when it comes to writing, *Brainstorm* should help you get over the obstacle.



### Pyramix

This fascinating CoCo 3 game continues to be one of our best sellers. Pyramix is 100% machine language written exclusively to take advantage of all the power in uour 128K CoCo 3. The Colors are brilliant, the graphics sharp, the action fast. Written by Jordon Tsvetkoff and a product of ColorVenture

# The Freedom Series Vocal Freedom

I've got to admit, this is one nifty computer program. Yocal Freedom turns your computer into a digital voice recorder. The optional Hacker's Pac lets you incorporate voices or sounds that you record into your own BASIC or ML programs. This is not

a sunthesizer. Sounds are digi-

tized directly into computer memory so that voices or sound effects

sound veru natural One "off-the-shelf" application for Vocal Freedom is an automatic message minder. Record a message for your family into memory. Set Vocal Freedom on automatic. When Vocal Freedom "hears" any noise in room, it plays the prethe recorded message! Disk operations are supported. VF also tests memory to take advantage of from 64K up to a full 512K. Requires low cost

and

amplifier (RS cat. #277-1008) any microphone.

### Mental

Freedom

Would your friends be impressed Ϊf. your

computer could read their minds? Mental Freedom uses the techniques of Biofeedback to control video action on the game screen. Telekinesis? Yes, you control the action with uour thoughts and emotions. And, oh yes, it talks in a perfectly natural voice without using a speech synthesizer! Requires Radio Shack's low cost Biofeedback monitor, Cat. #63-675.

# **BASIC Freedom**

13

Do you ever type in BASIC programs, manually? If you do, you know it can be a real chore. Basic Freedom changes all that. It gives you a full screen editor just like a word processor, but for BASIC programs. Once loaded in, it always on-line. It hides nvisibly until you call it forth with a single keypress! This program must for 13 8 progra mers or anyone who types in

programs. By Chris Babcock and a product of ColorVenture.

#### Lightning Series

These three utilities give real power to your CoCo 3.

Ramdisk Lightning This is the best Ramdisk available. It lets you have up to 4 mechanical disk drives and 2 Ram drives

on-line and fullu 13 compatible with our printer spooler below

# Printer

Lightning

Load it and forget it--except for the versatility it gives you. Never wait for your printer again! Printer runs at high speed while you continue to work at the keyboard!

### Backup Lightning

This utility requires 512K. Reads uour master disk once and then makes superfast multiple disk backups on all your dirves! No need to format blank disks first! Supports 35, 40 or 80 track drives.

#### COCO Braille

Produce standard grade 2 Braille on a Brother daisy wheel printer.

Easy	to use		
for	sighted		-

or blind user. No knowledge of Braille is necessary. Call for free sample.

#### Prices

#### CoCo 3 only

Ram Disk Lightning, Disk	\$19.95
Printer Lightning Disk	\$19.95
Backup Lightning, Disk	\$19.95
All three, Disk	
Pyramix, Disk	

#### CoCo 1,2, or 3

Vocal Freedom, Disk......\$34.95 Vocal Freedom Hackers Pac...\$14,95 COCO Braitle.....\$69.95

CoCo 2 or 3 only

Mental Freedom, Disk......\$24.95 Basic Freedom, Disk......\$24.95

#### CoCo 1 or 2 only

VDOS, The Undisk, ramdisk for the CoCo 1 or 2 only, Tape......\$24.95 VDUMP, backup Undisk files to single tape file, Tape .....\$14.95 VPRINT, Print Undisk directory, 

Add \$2.50 shipping/handling in USA or CANADA Add \$5.00 to ship to other countries

Dr. Preble's Programs 6540 Outer Loop Louisville, KY 40228 24 Hour Hot Line (502) 969 - 1818Visa, MC, COD, Check

1	
	H
50 179	75 PRINT: PRINT" TYPE THE IDEAS
85 133	DOWN IN ANY ORDER AS YOU WO
14029	ULD ON SCRAP PAPER."
20046	8Ø IFINKEY\$<>CHR\$(13)THEN8Ø
280 165	85 CLS:PRINT:PRINT" THE SCREEN
350 123	
END 203	
	SOR. YOU CAN MAKE CORRECTIONS
	USING THE BACKSPACE A
The listing: BRAINSTM	RROW. PRESS THE <enter> KEY</enter>
	WHEN YOU HAVE COMPLETED A
1 REM************************************	N IDEA."
2 REM* BRAINSTORM SCRATCH PAD *	90 PRINT: PRINT" YOU MAY CORRECT
3 REM* QUICK WRITING AID *	A STATEMENT BY PRESSING <c></c>
4 REM* BY FRED B. SCERBO *	& USING THE CURSOR. PRESSIN
5 REM* 60 HARDING AVENUE *	G <n> LETS YOU GO TO THE NEXT</n>
6 REM* NORTH ADAMS, MA Ø1247 *	IDEA, WHILE <e> WILL END YO</e>
7 REM************************************	UR INPUT FROM THE KEYBOARD."
8 CLEAR3ØØØ	95 IFINKEY\$<>CHR\$(13)THEN95
9 CLSØ	100 CLS: PRINT: PRINT" YOU WILL N
1Ø PRINTSTRING\$(32,22Ø)STRING\$(3	EXT BE ASKED TO GO OVER ALL Y
2,2Ø4)STRING\$(32,188);	OUR NOTES AND RATE THEM IN IM
15 FORI=1T016Ø:READ A:PRINTCHR\$(	PORTANCE FROM ONE TO FIVE. W
A+128);:NEXT	HEN YOU HAVE DONE THIS, THE
2Ø PRINTSTRING\$(32,188)STRING\$(3	PROGRAM WILL SORT YOUR IDEAS
2,2Ø4)STRING\$(32,22Ø);	IN ORDER OF THEIR IMPORTANCE
25 PRINT@39Ø," QUICK WRITING AID	, н
н;	105 PRINT: PRINT" YOU WILL THEN
30 PRINT@422," BY FRED B. SCERBO	HAVE THE OPTION OF VIEWING YOU
";:PRINT@454," COPYRIGHT (C)198	R IDEAS, MAKING A LIST WITH A
8 ";	LINEPRINTER, OR SAVING THEM TO
35 DATA125,124,121,116,126,124,1	DISK AS A FILE FOR USE ON A W
	ORD PROCESSOR."
14,126,124,122,125,120,125,114,1	
17,120,94,92,90,46,46,42,62,60,5	110 PRINT" START BRAINSTORMING!
8,29,28,25,85,92,94,93	18;
4Ø DATA117,,117,,122,,122,122,,1	115 IFINKEY\$<>CHR\$(13)THEN115
22,117,,117,116,119,,90,,,,42,,5	12Ø CLSØ:DIM A\$(5Ø), B(5Ø)
8,,58,21,,21,85,,9Ø,85	125 GOTO16Ø
45 DATA117,124,121,,126,125,112,	13Ø D=Ø
126,124,122,117,,117,,117,,92,92	135 IFLEN(J\$) <= 27 THEN 15 Ø
,90,,42,,58,,58,21,28,26,85,,90,	14ø FORT=27TOØSTEP-1:IFMID\$(J\$,T
85	,1)=" "THEN155
50 DATA117,112,117,,122,,122,122	145 NEXT
,122,117,,117,,117,,82,,9Ø,,42,	15Ø W\$=J\$+C\$:F=LEN(W\$):PRINT@M+D
,58,,58,21,16,21,85,,,85	,W\$:RETURN
55 DATA124,124,120,116,124,,120,	155 W\$=LEFT\$(J\$,T):C\$="":W\$=W\$+C
120, 120, 124, 120, 124, 120, 124, 120	\$:F=LEN(W\$):PRINT@M+D,W\$:C\$=D\$:J
,92,92,88,36,44,,6Ø,6Ø,56,28,24,	\$=\$\$+RIGHT\$(J\$, (LEN(J\$))-T):D=D+
	32:GOTO135
2Ø,84,,,84	
6Ø IFINKEY\$<>CHR\$(13)THEN6Ø	16Ø CLS:Q=Q+1:IFQ>5Ø THEN24Ø
65 CLS: PRINT@32," 'BRAINSTORMIN	165 PRINT@Ø, STRING\$(32,"=");" B
G' IS A SIMPLE TECHNIQUE USE	RAINSTORMING SCRATCH SHEET ";S
D TO HELP YOU PREPARE A COM	TRING\$(32,"=");
POSITION OR A SMALL REPORT.	17ø PRINT@13ø, "IDEA NUMBER ";Q
	175 M=193:PRINT@193,"=>"+CHR\$(12
7Ø PRINT: PRINT" USE THIS PROGRA	8);
M TO JOT DOWN SHORT SENTENCES	18Ø X=29:C\$=CHR\$(128):D\$=CHR\$(12
	8):5\$="""
OR IDEAS THAT YOU KNOW WOULD	0):53-
BE IMPORTANT TO THE TOPIC YO U ARE GOING TO WRITE ABOUT.	<pre>0):53= 185 Y\$=INKEY\$:IFY\$=CHR\$(13)THEN2 Ø5ELSEIFY\$=CHR\$(8)THEN195ELSEIFY</pre>

S=""THEN185 19Ø R\$=R\$+Y\$:J\$="=>"+R\$:PRINT@29 1,"";:GOSUB13Ø:PRINT:GOTO185 195 IFLEN(R\$)<1THEN185 200 M=193:L=LEN(R\$):R\$=LEFT\$(R\$, L-1):PRINT@M, "";:J\$="=>"+R\$:GOSU B13Ø:PRINT:GOTO185 205 PRINT@384,STRING\$(32,"=")" (E)ND, (C)ORRECT, OR (N)EXT? "S TRING\$ (32, "="); 21ø X\$=INKEY\$:IFX\$="E"THEN23ØELS EIFX\$="C"THEN215ELSEIFX\$="N"THEN 22ØELSE21Ø 215 PRINT@384,STRING\$(96,32);:GO T0185 22Ø A\$(Q)=R\$:R\$="":GOTO16Ø 225 GOT0225 23Ø PRINT@416," ARE YOU SUR . E(Y/N)? 235 X\$=INKEY\$:IFX\$="Y"THEN24ØELS EIFX\$="N"THEN2Ø5ELSE235 24Ø IFR\$=""THENQ=Q-1ELSE A\$ (Q) =R \$:R\$="" 245 FORZ=1TOQ:CLS:D\$="":C\$="":PR INT@32,STRING\$(32,"=")" RATE THI S IN IMPORTANCE ON A SCALE OF "STRING\$ ( (1) -HIGH TO (5) -LOW, 32,"="); 25Ø PRINT: PRINT" BRAINSTORM ST ATEMENT #";Z 255 D=Ø:M=257:J\$=" "+A\$(Z):PRIN T:GOSUB135 26Ø PRINT: PRINT" LEVEL OF IMPO RTANCE:=> "; 265 X\$=INKEY\$:IFX\$=""THEN265 27Ø X=VAL(X\$):IFX<1THEN265 275 IFX>5THEN265  $28\emptyset$  PRINTX\$;:B(Z)=VAL(X\$) 285 FORY=1T05ØØ:NEXTY:NEXTZ 29Ø CLS: PRINT@231, "NOW SORTING D ATA"; 295 IF Q=1 THEN325 3ØØ S=Ø 3Ø5 FORZ=1T0Q-1 31Ø IF B(Z) <= B(Z+1) THEN32Ø 315 T\$=A\$(Z):A\$(Z)=A\$(Z+1):A\$(Z+ 1) = T; T = B(Z) : B(Z) = B(Z+1) : B(Z+1) =T:S=1 32Ø NEXTZ:IFS=1THEN3ØØ 325 CLS: PRINT@102, "<<<SELECT ON E>>>>":PRINT@2Ø1,"A) VIEW LIST" 33Ø PRINT@265,"B) PRINT LIST":PR INT@329, "C) SAVE TO DISK": PRINT@ 393, "D) END PROGRAM" 335 X\$=INKEY\$:IFX\$=""THEN335ELSE IFX\$="A"THEN34ØELSEIFX\$="B"THEN3 7ØELSEIFX\$="C"THEN385ELSEIFX\$="D "THEN425ELSE335 34Ø FORZ=1TOQ:CLS:PRINT@32,STRIN G\$(32,"=")" PRESS <ENTER> TO VIE W NEXT ONE "STRING\$(32, "=") 345 PRINT: PRINT" BRAINSTORM ST ATEMENT #";Z 35Ø M=257:J\$=" "+A\$(Z):PRINT:GO SUB135 LEVEL OF IMPO 355 PRINT: PRINT" RTANCE := > "; B(Z)36Ø IFINKEY\$<>CHR\$(13)THEN36Ø 365 NEXTZ: GOTO325 37Ø CLS:PRINT@231, "NOW PRINTING DATA" 375 PRINT#-2," BRAINSTORM DATA S HEET": PRINT#-2," " 38Ø FORI=1TO Q:PRINT#-2,B(I);" " ;A\$(I):NEXT:GOTO325 385 CLS: PRINT@227, "ENTER FILENAM E:=>"; 39Ø INPUT T\$:IF LEN(T\$)>8THEN385 395 T\$=T\$+"/TXT" 400 CLS: PRINT@231, "NOW SAVING DA TA"; 405 OPEN"O", #1, T\$ 41ø FORI=1 TO Q:PRINT#1,A\$(I):NE XT 415 CLOSE 42Ø GOTO325

425 CLS:END

6

# **MLBASIC 2.0 - BASIC Compiler**

If you want your BASIC programs to run up to 50 times faster, or want more programming features without learning another language, MLBASIC is for you. MLBASIC is the most compatible BASIC compiler available for the Color Computer. WHY? Because MLBASIC fully supports:

Low- and high-resolution graphics
 All types of I/O (disk, screen, printer, RS232)
 All available commands offered with BASIC
 Floating point functions and expressions

- Integer, floating point and string type variables and arrays - Use of all available 512K RAM in the COCO 3

- 80,40 or 32 column text displays

MLBASIC not only contains everything that you would expect a BASIC programming language should contain, MLBASIC has features that offer flexibility of other languages like C, Pascal, FORTRAN and even assembly language. These features will allow programmers to directly access the CPU registers on the COCO, produce modular program code with SUBROUTINES, manipulate memory in blocks, and even call ROM routines in other areas of memory.

MLBASIC revision 2.0 has incorporated all enhancements that were suggested by MLBASIC 1.0 users and more. Revision 2.0 did away with all the incompatibility problems that existed with revision 1.0.

MLBASIC allows for the first time user to quickly compile a program using default compiler settings. The advanced user has the capability of controlling over a dozen settings which control where the program is compiled, which medium to compile to (memory or disk), string space, compiler listings and more.

With all this going for MLBASIC, your might expect the cost to be a little out of your budget. After looking at prices of other BASIC compilers for the COCO 3 you might be correct. But look again at this ad; for only \$59.95, you can have a programming language that will spark your interest once again in the COCO.

programming language that will spark your interest once again in the COCO. Before you buy another BASIC compiler for the COCO, find out if it supports everything MLBASIC supports. Then look at the price tag. We feel that it won't be long before you place an order for MLBASIC.



# **CoCo Consultations**

#### High-Speeds, Sector Editors, Terminal Programs, Hi-Res Graphics, Etc.

I have a number of questions. To begin, how can I keep a CoCo 2 or 3 in high-speed mode during most operations, but in low-speed for proper Disk I/O operation, without constantly typing in pokes? Where might I find an inexpensive disk-sector editor for Disk BASIC and OS-9, and the best commercial terminal program for the CoCo 3? How could I make and use BASIC programs that are bigger than the 24K allowed by Disk BASIC? Also, what is the highest resolution graphics mode available on the CoCo 3? Is there any way to get more than 64 colors on a CoCo 3?

> James M. Huebner Cumberland, WI

First, the CoCo 2 was not designed for use in the high-speed mode and should *never* be used that way. The CoCo 3 can run at double speed, but Disk BASIC's software was not designed for reliable disk operation at double speed. ADOS-3 from Spectrosystems corrects the flaws in Disk BASIC that cause the problems, and permits reliable access of the disk at double speed on the CoCo 3. After you burn it into a ROM and replace your vanilla Disk BASIC with the modified Disk BASIC, you will never have to poke different speeds on your CoCo 3 again.

Ken Wuelzer has a powerful disk editor, *KDisk*, and he sells both CoCo 2 and 3 versions for \$15. Orders may be sent to Ken at 113 Arrowhead Dr., Montgomery, AL 36117. The two most sophisticated commercial CoCo 3 terminal programs I know are Cer Comp's *Data Pak 3* and Gimmesoft's *Vterm. Data Pak 3* offers Xmodem checksum protocol, downloading direct to disk and sophisticated auto-logon features. It also features some degree of VT 100 emulation. *Vterm* offers VT 100 emula-

Martin H. Goodman, M.D., a physician trained in anesthesiology, is a longtime electronics tinkerer and outspoken commentator — sort of the Howard Cosell of the CoCo world. On Delphi, Marty is the SIGop of RAIN-BOW's CoCo SIG and database manager of OS-9 Online. His non-computer passions include running, mountaineering and outdoor photography. Marty lives in San Pablo, California.



### CONSULTATIONS

#### By Marty Goodman Rainbow Contributing Editor

tion, but lacks sophisticated auto-logon capability. However, unlike *Data Pak 3*, it offers Ymodem capability (for 30 percent faster protocol transfer at 2400 baud if you use a packet-switching network) and has an optional software character font for its 80-column screen (considerably more pleasing to look at than the ugly GIME chip hardware font).

The highest resolution graphics mode on the CoCo 3 has 640 vertical and 225 horizontal lines. In practice, that mode is seldom used. The 640-resolution horizontal mode permits use of only four pure colors. The graphics mode most commonly used by professional CoCo-graphics programmers is the 320by-192 mode. This mode permits use of 16 colors from a palette of 64 and is similar to color-graphics modes used on the IBM PC and the Atari ST series of computers. Get a CoCo 3 service manual (you can order one from any Radio Shack Store) or a copy of Super BASIC Unraveled (from Microcom) for detailed technical information about the CoCo 3, its GIME chip and video modes.

Next, Disk BASIC was written for a 32K CoCo 1, and was not substantially altered when it was brought over to the CoCo 3. It is incapable of using the extra memory in the CoCo 3. You must switch to OS-9 Level II and use BASIC09 to write larger programs.

Finally, by using the composite video output of the CoCo 3 and producing "artifact colors" on the screen, you can achieve a great variety of color shades. However, the results vary widely from TV set to set, and so professional programmers don't use that trick. It is also possible to achieve the illusion of many shades using mixed color patterns on an RGB monitor. But, speaking professionally, the CoCo 3 can reliably display and reproduce only just under 64 pure colors.

#### **Powering a Hard Drive**

Is the power supply in an FD 501 drive cabinet, or similar floppy drive cabinet, strong enough to power a standard hard drive? What sort of hard drive system equipment will I need? Can a power supply be "too strong" for a given drive?

> Earl R. Blake Owings Mills, MD and Ken Halter (KENHALTER) Chino Hills, CA

In general, you cannot use a power supply intended for a floppy drive to power a hard drive. Almost all hard drive units require more power than a floppy drive needs. Burke & Burke, CRC, RGB Systems, and Owlware all have complete hard-drive packages available for those wishing to hook hard drives to their computers. Typically, these packages consist of a host-adapter card that plugs into the Multi-Pak Interface, a disk-controller board, the hard drive, including case, power supply, and cabling (in terms of their hardware), and software drivers for OS-9, Disk BASIC or both. These packages vary in cost, capabilities, and compatibilities. However, all should work fine under OS-9. It is more difficult to write software for a hard drive under Disk BASIC. Talk to the various producers of these systems before you choose. Owlware's system has been on the market longest. Burke & Burke's is low in cost because of its clever use of an IBM-style disk controller card. It also has extensive support for both Disk BASIC and OS-9. CRC's (Disto's) system can be set up without a Multi-Pak if you use its Super Controller, which saves space and cost. And RGB Systems concentrated on making a system with extensive Disk BASIC compatibility.

When a power supply is rated in strength, that rating (usually expressed in amps at a given voltage, and sometimes expressed in watts) tells you the maximum power the supply is capable of delivering if asked by what is hooked up to it (i.e., capability). The power supply will put out only as much power as the device hooked up to it requests (unless the device wants more power than the power supply is capable of supplying, in which case the power supply will shut down, blow a fuse or start to burn up).

#### Correcting Multi-Vue's Docs

There's been a lot of confusion caused by a nasty typographic error in the Multi-Vue documentation. The error occurs on Page 1-7. The documentation for Step 4 reads as follows:

4. Type: chx d0/cmds ENTER

Change that to read:

4. Type: chx /d0/cmds ENTER

The slash before do is vital for getting this step to work. On Page 1-6, Step 4 is also in error. Currently it reads as follows:

4. edit /do/sys/env.file ENTER

Change that to read:

4. edit /d0/sys/env.file ENTER

The incorrect version asks you to enter do instead of d0.

Greg Law (GREGL) SysOp for Delphi's OS9 Online SIG

Thanks for the warning, Greg. Readers can find other current corrections, fixes, patches and live advice on OS-9 matters on the Delphi OS-9 Online SIG.

#### Storing ML Addresses

I want to know how the starting, ending and execute addresses of a machine language program are stored. I looked in my Disk BASIC manual, but I didn't find this information. Can you help?

#### David Harris Wyoming, MI

The valuable information you seek is not in your Disk BASIC manual. However, it is described in the book *Disk*  BASIC Unraveled, sold by Microcom. That book is an annotated disassembly of the Disk BASIC ROM.

Binary Program files come in two types: non-segmented and segmented. Non-segmented files are created when you use the SAVEM command from BASIC. Segmented files are a bit more complicated. This file type allows you to load bits and pieces of code or data over non-contiguous parts of memory. You cannot create non-segmented files from BASIC in any straightforward manner, but it is easily created when you use an assembler.

On a disk, all binary program files start with a *five-byte preamble*. The first byte of this preamble is set to zero. The next two bytes specify the number of bytes of data in that segment, and the last two bytes specify the *starting load address* for the segment. If the file is non-segmented, the segment ends with a *postamble*. This starts with one byte set to \$FF, then two bytes set to zero, and finally two bytes that specify the *execute address*.

If the file is a segmented binary program file, then after the first segment, you'd encounter *another* preamble that specifies another segment's length and starting load address. There can be any number of such segments before a final five-byte postamble is encountered. Therefore, you can have an ML program file that loads 5K bytes in one area of memory, then 3K bytes into another, etc.

Even a simple non-segmented binary file will be 10 bytes bigger than the amount of data it contains because of the five-byte preamble and postamble. You can determine the execute address only after looking through the entire file to find its final, five-byte postamble.

#### Similar MS-DOS Programs

Are there any exact work-alike versions of the IBM programs Lotus 1-2-3 or WordStar? If not, why doesn't someone write some?

> David Johnston Torrington, CT

Computerware sells a program called Screen Star that is quite similar to WordStar. Frank Hogg Laboratory sells DynaStar, which is somewhat like WordStar. While neither of these are exact work-alikes, if you are familiar with WordStar you should be able to use these other programs without difficulty. Both programs run under OS-9. While neither can directly read an MS-DOS disk, there are OS-9 utilities that do this. DP Johnson sells such a utility, and Granite Computer Systems has just introduced an elaborate file transfer utility between OS-9 and MS-DOS that even supports file location within subdirectories on an MS-DOS disk.

I do not believe that either Screen Star or DynaStar uses the exact same file format as WordStar, so you'll have to save text files in ASCII to bring them across.

l don't know of any work-alike of Lotus 1-2-3 for the CoCo 3. The 512K CoCo 3 is a powerful machine, capable in theory of doing almost anything an IBM PC XT clone can. But few CoCo owners are willing to pay \$300 to \$600 for a piece of software, so developers are unlikely to take the time and effort needed to rewrite and market such complex packages as Lotus 1-2-3. Also, while hard disk drives are nearly standard on IBM PC clones, they are rare among CoCo owners. Complex, massive programs like Lotus 1-2-3 really need a hard drive to be usable.

On the other hand, OS-9 Level II users can choose from several powerful database and spreadsheet programs, including *Sculptor* and *DynaCalc*, from Frank Hogg Laboratory. Such OS-9 Level II users can increase their disk system's performance without a hard disk drive by using one of the three No-Halt disk controllers available from Disto, Performance Peripherals, and Sardis.

Your technical questions are welcomed. Please address them to CoCo Consultations, THE RAINBOW, P.O. Box 385, Prospect, KY 40059.

We reserve the right to publish only questions of general interest and to edit for brevity and clarity. Due to the large volume of mail we receive, we are unable to answer letters individually.

Questions can also be sent to Marty through the Delphi CoCo SIG. From the CoCo SIG> prompt, pick Rainbow Magazine Services, then, at the RAIN-BOW> prompt, type ASK (for Ask the Experts) to arrive at the EXPERTS> prompt, where you can select the "CoCo Consultations" online form which has complete instructions.



# NEW DISK DRIVES



95 with case & Power Supply

129.95

TANDON MPI TEAC Speed 6ms tk to tk and up Capacity 250k unformatted Tracks 40 Warranty now 1 Year

SATISFACTION GUARANTEED!

ALL DRIVES FULLY TESTED AND WARRANTEED

We carry only the finest quality disk drives no seconds • no surplus

#### **New Low Price!**



40 Tks 6Ms Double Sided **Double Density** 

40 or 80 Tracks 1/2 Hght. Teac/Panasonic



# Free Software for Drive 0 Systems

CoCo Checker...Test roms, rams, disk drives and & controller printer, keyboard cassette & more. Tape/Disk Utility... Transfers disk to tape and tape to disk.

69<sup>95</sup> Drive 0

- Full Ht Drive
- Single Case
- Heavy Duty Power Supply
- 2 Drive Cable
- Gold plated contacts
- Controller & manuals

# 8995 Drive 0

- Double Sided Slim Line Drive
- Case holds 2 slim line drives
- Heavy Duty Power Supply
- 2 Drive Cable
- · Gold plated contacts
- Controller & Manuals

#### 289 95 Drive 0 & 1

- 2 Double Sided Slim Line Drive
- Case holds 2 slim line drives
- Heavy Duty Power Supply
- 2 Drive Cable
- Gold plated contacts
- Controller & Manuals

# **Other Drive Specials**

2nd Drive

for new Radio Shack includes:

- Slim Line DS/DD Drive
- Cabling & Instructions
- Mounting Hardware

Full Ht Drive	89 95
Full Ht Drive Ps/Case	129 95
Slim Line Drive	
Slim Line Drive Ps/Case	139 95
2 Slim Drives Ps/Case	
Disk Controller	

### Dealer Inquiries Invited

617-278-6555

# TRUE DATA PRODUCTS

9 South Main Street Uxbridge, MA 01569 617-278-6555 Hours: Mon.-Sat., 9-6 (EST)

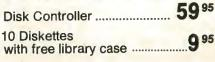
#### We welcome

- Visa/Mastercard
- Checks (allow 2 weeks for clearing)
- C.O.D. Add \$2.

Call us today! 617-278-6555 Order Toll Free 1-800-635-0300

Drives cleaned, aligned & tested, 2995

Single Ps & Case ..... Dual Full Ht. Ps & Case ...... 79 95



44 95

# **Doctor ASCII**

#### **Easy Transfers**

I am currently finishing a lengthy novel, which has been written using Telewriter 64 on an upgraded 64K CoCo. Files are stored on a cassette, and hard copies are printed with a Smith-Corona TP-I. It's a wonderful combination, but it would facilitate my editing if more of my copy could be stored on one cassette or disk. With that in mind, I have been investigating moving up to either a CoCo 3 with 512K of memory or to one of Tandy's 1000 series computers with at least that much memory. If I move to a PC compatible, I will need to transfer my files to the compatible's word processor. I am able to convert my stored material to ASCII, but no one at any of the Tandy stores can tell me how to transfer my data to the PC compatible. Is there a way? Cleve Cunningham

Penn Valley, CA

**R** Using telecommunications programs such as *MikeyTerm* on the CoCo and *Procomm* on the Tandy, you can interconnect the two machines with a null-modem cable to facilitate the file transfer.

#### **Commodore** Comparison

A friend of mine has a Commodore 64 computer and swears by it. I swear by my CoCo 3. What are the similarities and differences between the two? Michael Antonucci Placentia, CA

R If I had a Commodore 64, I wouldn't swear by it. I'd swear at it. How can your friend tolerate taking 20 minutes to back up a full disk and using only peripherals, such as printers, from Commodore? The Commodore's weird daisy-chained serial peripheral connections were obsolete years ago.

Richard Esposito is the principal engineer for BDM Corporation. He holds bachelor's, master's and doctorate degrees from Polytechnic Institute of Brooklyn. He has been writing about microcomputers since 1980.

Richard Libra is a simulator test operator for Singer Link Simulation Systems Division.



By Richard E. Esposito Rainbow Contributing Editor with Richard W. Libra

#### **Rich for CoCo's Taste!**

I am forming a company and am looking for a laser printer that is compatible with both my CoCo 3 and an IBM machine. I have noticed a program sold by Microcom Software that claims to be able to transfer CoCo files to IBM format. What are this program's hardware requirements? Will I be able to use my Disk Scripsit files on an IBM word processor like Word Perfect? Will a serial-to-parallel interface make my CoCo compatible with the new Tandy laser printer, TMP-1000? Finally, can I use a laser printer for desktop publishing or bit-image graphics?

> Mark Thompson Richmond Hill, Toronto

R If you want a laser printer that will work with both your CoCo and an IBM computer, look for one that has as an option hardware compatibility with an Epson dot matrix printer. There are many on the market that do. If you want true laser-quality graphics (300-by-300 dots per inch), you will have to write your own graphics drivers. Until the price of laser printers drops considerably, they will remain too costly for most CoCo users.

#### Changing DeskMate's Default

I have a small problem with Radio Shack's DeskMate (for the CoCo 2), which I run on my CoCo 3. DeskMate runs under OS-9's Shell, which is supplied with the software, and only offers two alternatives for printer baud rate: 1200 and 600. My printer (DMP-130) is set at 2400, and I would like to leave it there. I don't want to switch back and forth from one baud rate to another. My other software is set up for 2400 (although I could change it easily). Is there a way I can get around this software hang-up or change the Desk Mate default to 2400 baud? I assume that this software is protected. I do not have OS-9, and I am not a hacker.

Rev. Phillip Caruso

R I am not aware of any protected OS-9 software. In order to make any significant modifications to your Desk Mate program, you will need the complete OS-9 operating system with its Debug and Save commands.

#### **Mixing CoCos and PCs**

At present I own a CoCo 2 with Multi-Pak Interface, FD 502 disk drive and OS-9 Level I. I run a home day-care business and am very new to computing. In the future, I will be working as a preschool teacher. Most centers use PC compatibles, and most educational software is written for them. Is there a way to upgrade my system to be able to use PC-compatible software, or would it be too costly? I am considering buying a CoCo 3 512K upgrade and a double-sided disk drive. Would this be a wise investment for the applications stated above?

> Phyllis Lichi Flagstaff, AZ

R While it might be possible to modify the CoCo's hardware to make it PC-compatible by adding an 8088 and support circuitry, such a modification would cost more than a low-cost PC clone. It is possible to transfer ASCII text files back and forth between the CoCo and PC clones, but I see no way to run such formidable PC programs as Lotus 1-2-3 and dBase III on the CoCo.

#### Is RS-232 Available?

I recently got a copy of Desk Mate for my CoCo 2. All in all, it is satisfactory; however, one section of the program, Telcom, appears to be totally useless at the moment. This section of the program is written for the RS-232 Pak and Multi-Pak. While I can get a new Multi-Pak, the RS-232 Pak has been discontinued for some time. To further complicate the situation, Desk-Mate is an OS-9 package, and I know nothing about OS-9.

Two things make me think that I may be able to make the Telcom work with a built-in serial port. First, in his review of the program in the May '86 issue ["Accessible Applications," Page 219], Richard White mentions that while the program requires the RS-232 ROM Pak in the Multi-Pak, OS-9 owners with experience in customizing system disks can make it work through the CoCo serial port. Second, the instructions that come with Desk Mate say that if you use an RS-232 Pak, type /t2 at the prompt. The manual continues to explain that if you have other drivers connected and know their descriptors, you can specify the appropriate descriptor at this prompt. Is it possible to get one of these drivers without buying the entire OS-9 system? Could you print a fix for this problem?

R Since the introduction of OS-9 Level II for the CoCo 3, some Radio Shack stores have been closing out copies of Level I at significant discounts. Although Tandy has discontinued the RS-232 Pak, CRC Computers, Inc. has picked up the slack with the Disto RS-232 SuperPack (\$49.95), which is compatible with the original Tandy model.

#### Word Processors - CoCo's Favorites

My wife uses Bank Street Writer at work on her Apple IIe, and she likes it a lot. Is there a similar program available for the CoCo?

W.R. Simandl Omaha NB

**R** Bank Street Writer is not available for the CoCo. The most popular word processors for the CoCo 1 and 2 are Telewriter 64, Elite Word, and VIP Writer.

#### **Changing Drivers**

I bought a 1200-baud modem from DAC Comm. While it works fine on my CoCo 3 with OS-9 Level II and an RS-232 pack, I can't get it to work with the CoCo 3's serial port. Can you help?

> Edward A. Wolfe Ridgewood NY

R The OS-9 Level II /t1 driver is not capable of serial I/O to a modem. However, the /t2 driver will work fine.

#### Don't Squeeze too Tight

I recently completed a large war Simulation. I developed it over a long period of time and always saved it in condensed format (tokenized BASIC). I needed memory to convert the program to ASCII so that I could upload it to the SIG. Therefore, I ran it through the Crush utility (see "Hackers Haven," February '88, Page 154). When the utility had removed the spaces, my program looked just like the tokenized form, but the ASCII version would not run until I reinserted the spaces in the ON GOTO lines and some of the IF THEN lines. I am confused by this and would appreciate your help.

Lloyd R. Kimball Woodward, OK

In a tokenized BASIC program, all of the key words are translated into special hexadecimal numbers. Once these key words are tokenized, the spaces separating them can be squeezed out, which allows the program to take up less RAM. Sometimes when you convert a squeezed program to ASCII, the tokenization routine in the CoCo's BASIC interpreter will tokenize incorrectly (or fail to tokenize) some BASIC key words.

#### **Choose the Proper Driver**

Do you know of a way to use Radio Shack's direct-connect modem pack (Cat. No. 26-2228) with the Telecom section of DeskMate 3 for the CoCo 3? A. M. Fransen Calgary, Alberta

The device descriptor for the direct connect modem pack in OS-9 Level II is t 3. Select that descriptor in Desk Mate 3.

#### ECB on a PC?

For business reasons, I've acquired an IBM clone. I do a lot of work on various word processing and spread sheet programs that must be compatible with the programs used by everyone else in the office. Unfortunately, the IBM clone has a BASIC program as part of the DOS that is not like the BASIC I learned with my CoCo 2. While I realize that BASIC is BASIC, I'd prefer to use CoCo 2's Extended Color BASIC on the clone. (I put in a lot of sweat to learn it.) Is there any way I can use the BASIC used by the CoCo, with the IBM clone?

Richard Overbey Dyer, IN

R I know of no IBM-PC version of CoCo Extended Color BASIC. Tandy markets an Apple II emulator board for PC compatibles that allows them to run Apple programs, but there is no comparable CoCo emulator board.

#### **Black and White Blues**

In your August '88 column [Page 166], Charles Roman complained that some of his CoCo 2 programs displayed no color when run on a CoCo 3 with an RGB monitor. I have a Tandy CM-8 RGB monitor, which appears to have neither the composite video connection nor the CVBS button. Is there any solution to this same problem with my CoCo 3 and Tandy RGB monitor? W. Tudor Morris

Middletown, OH

R While there is no universal solution to your problem (as there is with a monitor that has composite video), you can modify some programs to use PMODE 3 instead of PMDDE 4. A utility such as Microcom Software's *RGB Patch* will do this for many programs.

For a quicker response, your questions may also be submitted through RAINBOW'S CoCo SIG on Delphi. From the CoCo SIG> prompt, pick Rainbow Magazine Services, then, at the RAINBOW> prompt, type A5K for "Ask the Experts" to arrive at the EXPERTS> prompt, where you can select the "Doctor ASCII" online form which has complete instructions.

### Feature

A utility that takes the drudgery out of changing parameters — and offers a little incentive

# Parameter Changes Made Easy

# **By Steve Goldberg**

Listing 1: DMode

ากกล่างกล่างกา		***
*		
* DMODE .	- COPYI	RIGHT (c) 1988 by S. B. GOLDBERG
*		
		changes the operating parameters
* for flo	oppy d	isk drives
rke .		
	ifpl	
	use	/dØ/defs/os9defs
	endc	
	mod	<pre>len,name,prgrm+objct,reent+1,entry,dsiz</pre>
*		
pointer	rmb	2 parameter pointer
modaddr	rmb	2 descriptor module address
temp	rmb	1 temporary storage
display	rmb	7 parameter display start

Changing the operating parameters of your printer or terminal has always been easy with the Xmode or Tmode utilities provided with your OS-9 operating system. However, to use a different disk drive with your system, you had to use alternate device drivers provided by Tandy. To do *that*, you had to configure an entirely new system disk. Enough is enough.

OS-9

Dmode, a utility similar to Xmode, lets you change disk-drive parameters by typing the following:

dmode / drive name options

While typing dmode on the command line gives you a description of the syntax and options on the screen, entering dmode, followed by a disk-drive name (i.e., dmode < d0), displays the current parameters for that drive.

To change drive parameters, enter dmode and the drive name, followed by any or all of the following options (where n is a decimal number):

- Tracks=n changes the number of tracks on each side of the disk.
- Sides=n indicates the number of sides the drive can access.
- Tpi=n changes the number of tracks per inch used by your drive — 48 or 96. (The track density is 48 tracks per inch for 35- and 40-track drives, and 96 tracks per inch for 80-track drives.)
- Step=n changes the head-stepping rate for the drive. The constants (n) are 3 for 6ms, 2 for 12ms, 1 for 20ms and 0 for 30ms.

Steve Goldberg is a dentist who lives in Bethpage New York. Steve enjoys programming on his son's CoCo.

tks	rmb	9 track number display (1-99)
sds	rmb	7 side number display (1 or 2)
stp		6 step constant display (Ø-3)
tpi	rmb	3 tracks per inch (48 or 96)
	rmb	
	rmb	200 parameters
dsiz	equ	
*	£	
name	fcs fcb	/Dmode/
un automotio	fcc	1 edition number
*	ICC	/(c)1988 S.B.Goldberg/
syntax	fcc	"Use: dmode  [options]"
		\$Ø7Øa
	fcc	/ displays or changes floppy disk parameters
	fcb	\$Øa
	fcc	/ sides=n number of sides (1 or 2)/
	fcb	\$Øa
	fcc	/ step=n head stepping rate (Ø-3)/
	fcb	\$Øa
	fcc	/ tpi=n tracks per inch (48 or 96)/
	fcb	\$Øa
	fcc	/ tracks=n number of tracks per side/
	fcb	
params	fcc	/tracks= sides= step= tpi= /
San Santa	fdb	\$9499
* DISPLA	VAAAAA DRIV VAAAAAA leay	With Science Contractions E FARAMETERS With Microsoft Contractions display, u parameter data area
* DISPLA	VAAAAA DRIV VAAAAAA leay	wi <del>nining and and and and and and and and and and</del>
* DISPLA	CANNER CONTRACTOR CONT	************** E FARAMETERS **************** display,u parameter data area <params,per address<br="" display="">,x+ display character</params,per>
* DISPLA ********* showpram	CANNER CONTRACTOR CONT	www.www.www.www. E PARAMETERS ************************************
* DISPLA ********* showpram	V DRIV V DRIV Heay leax lda sta bne	www.www.www.www.www. E FARAMETERS ************************************
* DISPLA ********* showpram	C DRIV C DRIV C DRIV Leay leax lda sta bne ldy	www.www.www.www.www. E PARAMETERS ************************************
* DISPLA ********* showpram	Y DRIV C DRIV Heay leax lda sta bne ldy ldb	<pre>************************************</pre>
* DISPLA ********* showpram	C DRIV C DRIV C DRIV Leay leax lda sta bne ldy	<pre>************************************</pre>
* DISPLA ********* showpram pramloop	Y DRIV A DRIV	**************************************
* DISPLA ************************************	Y DRIV A DRIV	<pre>************************************</pre>
* DISPLA ********* showpram pramloop	Y DRIV DRIV Heay leax lda sta bne ldy ldb lda bra inca subb	<pre>************************************</pre>
* DISPLA ************************************	Y DRIV A DRIV A DRIV Ieax leax lda sta bne ldy ldb lda bra inca subb bhs	<pre>************************************</pre>
* DISPLA ************************************	C DRIV C DRIV C DRIV C DRIV C DRIV Leay Leay Leay Leay Leay Leay Leay Leay	<pre>************************************</pre>
* DISPLA ************************************	C DRIV C DRIV C DRIV C DRIV C DRIV Leax lda sta bne ldy ldb lda bra inca subb bhs addb std	<pre>************************************</pre>
* DISPLA ************************************	C DRIV C DRIV C DRIV C DRIV C DRIV Leax lda sta bne ldy ldb lda bra inca subb bhs addb std lda	<pre>************************************</pre>
* DISPLA ************************************	V DRIV V DRIV V DRIV V V V V V V Ieax Ida sta bne Ida Ida Ida Ida bra inca subb bhs addb std Ida adda	<pre>************************************</pre>
* DISPLA ************************************	C DRIV C DRIV C DRIV C DRIV C DRIV Leax lda sta bne ldy ldb lda bra inca subb bhs addb std lda adda sta	<pre>************************************</pre>
* DISPLA ************************************	C DRIV C DRIV C DRIV C DRIV C DRIV Leax lda sta bne ldy ldb lda bra inca subb bhs addb std lda adda sta lda	<pre>************************************</pre>
* DISPLA ************************************	C DRIV C DRIV C DRIV C DRIV C DRIV C DRIV Leax lda sta bne ldy ldb lda bra finca subb bhs addb std lda adda sta lda	<pre>************************************</pre>
* DISPLA ************************************	C DRIV C DRIV C DRIV C DRIV C DRIV C DRIV Leax lda sta bne ldy ldb lda bra inca subb bhs addb std lda adda sta lda adda sta	<pre>************************************</pre>
* DISPLA *********** showpram pramloop addone	C DRIV C DRIV C DRIV C DRIV C DRIV Leax leay leay lda sta lda sta lda sta lda sta lda sta lda sta lda sta lda sta lda sta lda sta lda lda sta lda sta lda sta lda sta lda sta lda sta lda sta lda sta lda lda sta lda lda sta lda lda sta lda lda sta lda lda sta lda sta lda sta lda lda sta lda sta lda lda sta lda lda sta lda lda sta lda lda sta lda lda sta lda lda sta lda lda sta lda lda sta lda lda lda sta lda lda lda lda sta lda lda lda lda lda lda lda lda lda ld	<pre>************************************</pre>
* DISPLA *********** showpram pramloop addone	C DRIV C DRIV C DRIV C DRIV C DRIV Leax leay leay lda sta lda sta lda sta lda sta lda sta lda sta lda sta lda sta lda lda sta lda lda lda lda lda lda lda lda lda ld	<pre>************************************</pre>
* DISPLA *********** showpram pramloop addone	C DRIV C DRIV C DRIV C DRIV C DRIV C DRIV Leay Leay Leay Leay Leay Leay Leay Leay	<pre>************************************</pre>
* DISPLA *********** showpram pramloop addone	C DRIV C DRIV C DRIV C DRIV C DRIV C DRIV Leay Leay Leay Leay Leay Leay Leay Leay	<pre>************************************</pre>
* DISPLA *********** showpram pramloop addone	C DRIV C DRIV C DRIV C DRIV C DRIV C DRIV C DRIV Leax lda sta ldy ldb lda bra inca subb bhs addb std lda adda sta lda adda sta lda adda sta lda bita bita bita lda	<pre>************************************</pre>
* DISPLA' ******* showpram pramloop addone. tens	C DRIV C DRIV C DRIV C DRIV C DRIV C DRIV C DRIV Leax lda sta ldy ldb lda bra inca subb bhs addb std lda adda sta lda adda sta lda adda sta lda bita bita bita lda	<pre>************************************</pre>
* DISPLA' ******* showpram pramloop addone. tens	C DRIV C DRIV C DRIV C DRIV C DRIV C DRIV C DRIV Leax lda sta ldy ldb lda bra inca subb bhs addb std lda adda sta lda adda sta lda adda sta lda sta lda sta ldy ldb lda bra inca subb bhs addb std lda sta sta bhs addb std lda sta sta subb bhs addb sta lda sta sta subb bhs addb sta lda sta sta subb bhs addb sta lda sta sta subb bhs addb sta lda sta sta subb bhs addb sta lda sta sta sta sta sta sta sta sta sta st	<pre>************************************</pre>

To replace a single-sided 35-track drive with a two-sided 40-track drive, enter the following at the prompt:

dmode /d0 sides=2 tracks=40

Drode recalculates the descriptor CRC, after changing the parameters. Therefore, to keep these changes, use Cobbler to build a new boot file with the altered descriptor.

You can also use Dmode to change drive parameters while you need a different format (e.g., you can use it to format a 35-track single-sided disk on a 40-track double-sided drive and then return to the original parameters).

Those using Level I OS-9 with a standard disk-driver module in place of CCD15k can also use Dmode. For those using OS-9 Level II without an assembler (an unfortunate omission), I've included the BASIC09 procedure Make-Dmode, which will generate Dmode in your CMDS directory.

Finally, I have noticed that most 40track drives can access 42 tracks with no problems. If you can successfully format a disk with 42 tracks, you pick up an additional 36 sectors on single-sided drives and 72 extra sectors on doublesided drives. Give it a try. You should be able to put those additional sectors to good use.

(Questions or comments concerning these utilities may directed to the author at 695 Plainview Rd., Bethpage, NY 11714. Please include an SASE when requesting a reply.)

### ARE YOU READY FOR CHRISTMAS ? IS YOUR CoCo READY FOR CHRISTMAS



* DMODE		COODOCCOCOCOCC	passerr	bsr	pramerr no, prompt and quit bin make number binary
seven ne se	excledededed	ejelekekekekekekekekekekekekekekekekekek		beq	pramerr zero, prompt and quit
showerr	os9	f\$perr error number to screen			#2 >2 ?
rror		#2 standard error path		bhi	pramerr yes, prompt and quit
		syntax,pcr syntax prompt	passlook	stb	\$19,y set side count
creen		print to screen	passiook	DIA	look look for more parameters
rint		noerr quit #255 maximum length	step	ldd	,x++ next characters
rintl.	os9	iŞwritln to screen			#\$657Ø ep ?
	5	out exit with error		bne	pramerr no, prompt and quit
	rts	return		lda	,x+ next character
		the states and the second s		cmpa	#'= equals sign?
		ICE DESCRIPTOR		bne	pramerr no, prompt and quit
1 4 1 4				bsr cmpb	bin number to binary #3 >3 ?
ntry		x,y parameter start		bhi	pramerr yes, prompt and quit
owloop	lda cmpa	,y+ parameter character #\$Ød done?		stb	\$14,y step constant to descrip
	beg	link yes, link to descriptor		bra	passlook look for more paramet
	ora	#%99199999 make lower case	*		
	cmpa		track	ldd	,x++ next characters
	blo	lowloop no, check again			#\$6163 ac ?
	cmpa	#'z alpha?		bne	pramerr no, prompt and quit
	bhi	lowloop no, check again		1dd	,x++ next characters
	ŝta	-1,y yes, save it		cmpd bne	#\$6b73 ks ?
1-1-	bra	lowloop check next character		lda	pramerr no, prompt and quit ,x+ next character
ink	ldd			cmpa	<pre>,x+ next character #'= equals sign?</pre>
	cmpd bne	#\$2164 /d (Iloppy drive)? error no, prompt and quit		bne	pramerr no, prompt and quit
	clra	any type or language		bsr	bin number to binary
		u save U register		beq	pramerr zero, prompt and quit
	os9	f\$link link for address		stb	\$18,y track count do descripto
	bcs	showerr quit with error and prompt		bra	passlook look for more paramet
	stu	modaddr save descriptor address			nanananananananan
	puls	u retrieve V register			INARY CONVERSION
	lda	,x next parameter character		1 1	
		#\$Ød more parameters?	bin		temp zero temporary storage
	Lbeq	showpram no, display current drive data	convert		convert convert first digit ,x convert next digit
		A Martin Martin Carlos and Carlos	CONVELL		#'9 make binary
estatestestestestesteste	hinksinkeles	interienterienterienterienteriet		bmi	back not digit, return
* PROCES	S DESC	CRIPTOR CHANGES		cmpa	
*****	******	ich leine		bhi	back no, return
	ldy			pshs	a save digit
ook	stx	pointer save parameter pointer		lda	temp previous count
	lda	,x+ parameter character		ldb	#10 multiply by 10
	cmpa			mul	
	beq	look yes, look again			,s+ add current value
	cmpa		haste	leax stb	
	lbeg				temp save total
		fixere yes, calculate CRC	back		raturn
	1db	,x+ next parameter character		rts	return
	1db cmpd	<pre>,x+ next parameter character #\$7374 st ?</pre>	******	rts ******	walatakakakakakakakakakakakakakakakakakak
	1db cmpd beq	<pre>,x+ next parameter character #\$7374 st ? step yes, goto step routine</pre>	******** * Comman	rts ****** D LINE	
	1db cmpd beq cmpd	<pre>,x+ next parameter character #\$7374 st ? step yes, goto step routine #\$7472 tr ?</pre>	******** * Comman ******	rts ****** D LINE *****	<del>xxxxxxxxxxxxxxxxxxxxxxxxxxxxxxxxxxxxx</del>
	1db cmpd beq cmpd beq	<pre>,x+ next parameter character #\$7374 st ? step yes, goto step routine #\$7472 tr ? track yes, goto tracks routine</pre>	******** * Comman ******	rts ****** D LINE ****** leax	**************************************
	1db cmpd beq cmpd beq	<pre>,x+ next parameter character #\$7374 st ? step yes, goto step routine #\$7472 tr ? track yes, goto tracks routine #\$7369 si ?</pre>	******** * Comman ******	rts ****** D LINE ****** leax ldy	************************ ERROR PROMPT ******************* ≪noproc,pcr prompt address
	1db cmpd beq cmpd beq cmpd	<pre>,x+ next parameter character #\$7374 st ? step yes, goto step routine #\$7472 tr ? track yes, goto tracks routine #\$7369 si ? side yes, goto sides routine</pre>	******** * Comman ******	rts ****** D LINE ****** leax ldy lda lbsr	************** ERROR PROMPT ***************** <noproc,pcr address<br="" prompt="">#pmptlen prompt length #2 standard error path printl prompt to screen</noproc,pcr>
	1db cmpd beq cmpd beq cmpd beq	<pre>,x+ next parameter character #\$7374 st ? step yes, goto step routine #\$7472 tr ? track yes, goto tracks routine #\$7369 si ? side yes, goto sides routine</pre>	******** * Comman ******	rts ******* D LINE ****** leax ldy lda lbsr ldx	************* ERROR PROMPT *************** <noproc,pcr address<br="" prompt="">#pmptlen prompt length #2 standard error path print1 prompt to screen pointer parameter pointer</noproc,pcr>
	ldb cmpd beq cmpd beq cmpd beq cmpd	<pre>,x+ next parameter character #\$7374 st ? step yes, goto step routine #\$7472 tr ? track yes, goto tracks routine #\$7369 si ? side yes, goto sides routine #\$7470 tp ? passerr no, prompt and quit</pre>	******** * Comman ******	rts ****** D LINE ****** leax ldy lda lbsr ldx lbsr	************* ERROR PROMPT ************************************
rakdens	ldb cmpd beq cmpd beq cmpd beq cmpd bne	<pre>,x+ next parameter character #\$7374 st ? step yes, goto step routine #\$7472 tr ? track yes, goto tracks routine #\$7369 si ? side yes, goto sides routine #\$7470 tp ? passerr no, prompt and quit ,x++ next characters</pre>	******** * COMMAN ******** pramerr	rts ****** D LINE ****** leax ldy lda lbsr ldx lbsr lbra	**************************************
* crakdens	1db cmpd beq cmpd beq cmpd beq cmpd bns s 1dd cmpd	<pre>,x+ next parameter character #\$7374 st ? step yes, goto step routine #\$7472 tr ? track yes, goto tracks routine #\$7369 si ? side yes, goto sides routine #\$7478 tp ? passerr no, prompt and quit ,x++ next characters #\$693d i= ?</pre>	******** * COMMAN ******** pramerr	rts ******* D LINE ******* leax ldy lda lbsr ldx lbsr lbra ******	************ ERROR PROMPT ************************************
rakdens	1db cmpd beq cmpd beq cmpd beq cmpd bns s 1dd cmpd bne	<pre>,x+ next parameter character #\$7374 st ? step yes, goto step routine #\$7472 tr ? track yes, goto tracks routine #\$7369 si ? side yes, goto sides routine #\$747Ø tp ? passerr no, prompt and quit ,x++ next characters #\$693d i= ? passerr no, prompt and quit</pre>	********* * COMMAN ********* pramerr ********* * CALCUL	rts ******** D LINE ******* leax ldy lda lbsr lbra ******* ATE DE	*********** ERROR PROMPT ************************************
rakdens	1db cmpd beq cmpd beq cmpd beq cmpd bns s 1dd cmpd bne 1dd	<pre>,x+ next parameter character #\$7374 st ? step yes, goto step routine #\$7472 tr ? track yes, goto tracks routine #\$7369 si ? side yes, goto sides routine #\$747Ø tp ? passerr no, prompt and quit ,x++ next characters #\$693d 1= ? passerr no, prompt and quit ,x++ next parameter characters</pre>	********* * COMMAN ********* pramerr ******** * CALCUL ******	rts ******** D LINE ******* leax ldy lda lbsr ldx lbsr lbra ******* ATE DE ******	*********** ERROR PROMPT ************************************
rakdens	1db cmpd beq cmpd beq cmpd bns 1dd cmpd bne 1dd cmpd	<pre>,x+ next parameter character #\$7374 st ? step yes, goto step routine #\$7472 tr ? track yes, goto tracks routine #\$7369 si ? side yes, goto sides routine #\$747Ø tp ? passerr no, prompt and quit .x++ next characters #\$693d i= ? passerr no, prompt and quit .x++ next parameter characters #\$3438 48 2</pre>	********* * COMMAN ********* pramerr ********* * CALCUL	rts ******* D LINE ******* leax ldy lda lbsr lbsr lbra ******* ATE DE ******* ldx	**************************************
r :rakdens	1db cmpd beq cmpd beq cmpd bras s 1dd cmpd bns ldd cmpd bne	<pre>,x+ next parameter character #\$7374 st ? step yes, goto step routine #\$7472 tr ? track yes, goto tracks routine #\$7369 si ? side yes, goto sides routine #\$7478 tp ? passerr no, prompt and quit .x++ next characters #\$693d i= ? passerr no, prompt and quit .x++ next parameter characters #\$3438 48 ? bigdisk no, continue</pre>	********* * COMMAN ********* pramerr ******** * CALCUL ******	rts ******* D LINE ******* ldy lda lbsr ldx lbsr lbra ******* ldx lbra ******* ldx lbra ******* ldx lbsr lbra ******* ldx lbsr lbsr lbra ******* ldx lbsr lbra ******* ldx lbsr lbsr lbra ****** ldx lbsr lbra ******* lbsr lbra ****** lbsr lbra ****** lbsr lbra ****** lbsr	**************************************
r :rakdens	1db cmpd beq cmpd beq cmpd beq cmpd bns s 1dd cmpd bne 1dd cmpd bne 1da	<pre>,x+ next parameter character #\$7374 st ? step yes, goto step routine #\$7472 tr ? track yes, goto tracks routine #\$7369 si ? side yes, goto sides routine #\$7478 tp ? passerr no, prompt and quit ,x++ next characters #\$693d i= ? passerr no, prompt and quit ,x++ next parameter characters #\$3438 48 ? bigdisk no, continue \$16,y density flags</pre>	********* * COMMAN ********* pramerr ******** * CALCUL ******	rts ******* D LINE ******* lda lbsr lda lbsr lbra ******* ATE DE ******* Idx ldd subd	**************************************
rakdens	1db cmpd beq cmpd beq cmpd beq cmpd bns 1dd cmpd bne 1dd cmpd bne 1dd cmpd bae 1dd cmpd bae cmpd cmpd cmpd cmpd cmpd cmpd cmpd cmpd	<pre>,x+ next parameter character #\$7374 st ? step yes, goto step routine #\$7472 tr ? track yes, goto tracks routine #\$7369 si ? side yes, goto sides routine #\$747Ø tp ? passerr no, prompt and quit ,x++ next characters #\$693d i= ? passerr no, prompt and quit ,x++ next parameter characters #\$438 48 ? bigdisk no, continue \$16,y density flags #\$111111Ø1 clear track density flag</pre>	********* * COMMAN ********* pramerr ******** * CALCUL ******	rts ******* D LINE ******* leax ldy lda lbsr lbra ******* ATE DE ******* ldx ldx ldx ldx ldx ltra ********	**************************************
	1db cmpd beq cmpd beq cmpd beq cmpd bna 1dd cmpd bne 1dd cmpd bne 1dd cmpd bae s	<pre>,x+ next parameter character #\$7374 st ? step yes, goto step routine #\$7472 tr ? track yes, goto tracks routine #\$7369 si ? side yes, goto sides routine #\$747Ø tp ? passerr no, prompt and quit ,x++ next characters #\$693d 1= ? passerr no, prompt and quit ,x++ next parameter characters #\$3438 48 ? bigdisk no, continue \$16, y density flags #\$11111Ø1 clear track density flag savit save in descriptor</pre>	********* * COMMAN ********* pramerr ******** * CALCUL ******	rts ******* D LINE ******* leax ldy lda lbsr lbra ******* ATE DE ******* ldx ldx ldx ldx ldx ltra ********	**************************************
	1db cmpd beq cmpd beq cmpd beq cmpd bns 1dd cmpd bne 1dd cmpd bne 1dd cmpd bne 1dd cmpd bne cmpd bna	<pre>,x+ next parameter character #\$7374 st ? step yes, goto step routine #\$7472 tr ? track yes, goto tracks routine #\$7369 si ? side yes, goto sides routine #\$747Ø tp ? passerr no, prompt and quit ,x++ next characters #\$693d 1= ? passerr no, prompt and quit ,x++ next parameter characters #\$3438 48 ? bigdisk no, continue \$16,y density flags #\$11111Ø1 clear track density flag savit save in descriptor #\$3936 96 ?</pre>	********* * COMMAN ********* pramerr ******** * CALCUL ******	rts ******* D LINE ******* leax ldy lda lbra ******* ATE DE ******* ldx ldx lbra ********	**************************************
	1db cmpd beq cmpd beq cmpd beq cmpd bns 1dd cmpd bne 1dd cmpd bne 1dd cmpd bne 1dd cmpd bne cmpd bna	<pre>,x+ next parameter character #\$7374 st ? step yes, goto step routine #\$7472 tr ? track yes, goto tracks routine #\$7369 si ? side yes, goto sides routine #\$747Ø tp ? passerr no, prompt and quit .x++ next characters #\$693d i= ? passerr no, prompt and quit .x++ next parameter characters #\$3438 48 ? bigdisk no, continue \$16,y density flags #%11111Ø1 clear track density flag savit save in descriptor #\$3936 96 ? passert no, prompt and quit</pre>	********* * COMMAN ********* pramerr ******** * CALCUL ******	rts ******* D LINE ******* leax ldy lda lbsr ldx lbsr lbr lbr lbr lbr lbr ldx lds lbsr ldx lds lds lds lds lds lds lds lds	**************************************
	1db cmpd beq cmpd beq cmpd bns 1dd cmpd bns 1dd cmpd bne 1da anda bra cmpd bne	<pre>,x+ next parameter character #\$7374 st ? step yes, goto step routine #\$7472 tr ? track yes, goto tracks routine #\$7369 si ? side yes, goto sides routine #\$747Ø tp ? passerr no, prompt and quit ,x++ next characters #\$693d 1= ? passerr no, prompt and quit ,x++ next parameter characters #\$3438 48 ? bigdisk no, continue \$16,y density flags #\$11111Ø1 clear track density flag savit save in descriptor #\$3936 96 ?</pre>	********* * COMMAN ********* pramerr ******** * CALCUL ******	rts ******* D LINE ******* leax ldy lda lbsr ldx lbsr lbr lbr lbr lbr ldx ldx lds r lox ldx lds std	**************************************
oigdisk	1db cmpd beq cmpd beq cmpd bne s 1dd cmpd bne 1dd cmpd bne 1da anda bra cmpd bne	<pre>,x+ next parameter character #\$7374 st ? step yes, goto step routine #\$7472 tr ? track yes, goto tracks routine #\$7369 si ? side yes, goto sides routine #\$7476 tp ? passerr no, prompt and quit ,x++ next characters #\$693d i= ? passerr no, prompt and quit ,x++ next parameter characters #\$3438 48 ? bigdisk no, continue \$16,y density flags #%1111101 clear track density flag savit save in descriptor #\$3936 96 ? passerr no, prompt and quit \$16,y density flags #%2 set 96 track/inch flag</pre>	********* * COMMAN ********* pramerr ******** * CALCUL ******	rts ******* D LINE ******* ldy lda lbsr ldx lbsr lbr k****** ldx ldx lbsr lbr lbr ldx lbsr lbr ldx ldx ldx ldy lda lbsr ldx ldx ldy lda subd tfr lead subd tfr lead std sta sta	**************************************
oigdisk	1db cmpd beq cmpd beq cmpd beq cmpd bne 1dd cmpd bne 1dd cmpd bne 1dd cmpd bne 1dd cmpd bne 1dd cmpd bas cmpd cmpd cmpd cmpd cmpd cmpd cmpd cmpd	<pre>,x+ next parameter character #\$7374 st ? step yes, goto step routine #\$7472 tr ? track yes, goto tracks routine #\$7369 si ? side yes, goto sides routine #\$7476 tp ? passerr no, prompt and quit ,x++ next characters #\$693d i= ? passerr no, prompt and quit ,x++ next parameter characters #\$3438 48 2 bigdisk no, continue \$16, y density flags #%11111101 clear track density flag savit save in descriptor #\$3936 96 ? passerr no, prompt and quit \$16, y density flags #2 passer no, prompt and quit \$16, y density flags #2 set 96 track/inch flag</pre>	********* * COMMAN ********* pramerr ******** * CALCUL ******	rts ******* D LINE ******* ldy lda lbsr ldx lbsr lbra ******* ldx lbra ******* ldx lbsr lbra ******* ldx lbsr lbsr ldx lbsr lbsr ldx lbsr lbsr ldx lbsr ldx lbsr ldx lbsr lbsr ldx lbsr lbsr ldx lbsr lbsr ldx lbsr lbsr ldx lbsr lbsr ldx lbsr ldx lbsr ldx lbsr ldx lbsr ldx lbsr ldx lbsr ldx lbsr ldx lbsr ldx lbsr ldx lbsr ldx lbsr ldx lbsr lbsr lbsr lbsr lbsr lbsr lbsr lbsr ldx lbsr lbsd lbsr lbs	**************************************
oigdisk	1db cmpd beq cmpd beq cmpd beq cmpd bns 1dd cmpd bne 1dd cmpd bne 1dd cmpd bne 1dd cmpd sta sta	<pre>,x+ next parameter character #\$7374 st ? step yes, goto step routine #\$7472 tr ? track yes, goto tracks routine #\$7369 si ? side yes, goto sides routine #\$7476 tp ? passerr no, prompt and quit ,x++ next characters #\$693d i= ? passerr no, prompt and quit ,x++ next parameter characters #\$438 48 ? bigdisk no, continue \$16, y density flags #%1111101 clear track density flag savit save in descriptor #\$3936 96 ? passert no, prompt and quit \$16, y density flags #2 set 96 track/inch flag \$16, y return to descriptor</pre>	********* * COMMAN ********* pramerr ******** * CALCUL ******	rts ******* D LINE ******* leax ldy lda lbsr lbra ******* Idx ldd subd tfr leau ldd subd tfr leau ldd sta os9 bcs	<pre>************************************</pre>
pigdisk savit	1db cmpd beq cmpd beq cmpd bea cmpd bns 1dd cmpd bne 1da anda bra cmpd bne 1da anda bra 1da anda bra 1da anda bra 1da cmpd beq lda a anda bra lda a cmpd beq lda a cmpd lda a cmpd lda a cmpd lda a cmpd lda ba lda a cmpd lda ba lda bra lda a cmpd lda ba ba lda bra lda lda bra bra lda bra lda bra lda bra lda bra lda bra lda bra bra lda bra bra lda bra lda bra lda bra bra bra bra lda bra bra bra lda bra bra bra bra bra bra bra bra lda bra bra bra bra bra bra bra bra bra br	<pre>,x+ next parameter character #\$7374 st ? step yes, goto step routine #\$7472 tr ? track yes, goto tracks routine #\$7369 si ? side yes, goto sides routine #\$747g tp ? passerr no, prompt and quit .x++ next characters #\$693d 1= ? passerr no, prompt and quit .x++ next parameter characters #\$3438 48 ? bigdisk no, continue \$16,y density flags #%1111101 clear track density flag savit save in descriptor #\$3936 96 ? passerr no, prompt and quit \$16,y density flags #2 set 96 track/inch flag \$16,y return to descriptor look look for more parameters .x++ next characters</pre>	********* pramerr ********* * CALCUL ******** fixere	rts ******* D LINE ******* leax ldy lda lbsr ldx lbsr lbra ******* ATE DE ******* ldd sub tfr leau ldd std std sta os9 bcs com com	**************************************
pigdisk savit	<pre>1db cmpd beq cmpd beq cmpd beq cmpd bne ldd cmpd bne ldd anda bra cmpd bne lda anda bra bra bra bra cmpd bne lda anda bra bra bra bra bra bra bra bra bra br</pre>	<pre>,x+ next parameter character #\$7374 st ? step yes, goto step routine #\$7472 tr ? track yes, goto tracks routine #\$7369 si ? side yes, goto sides routine #\$7476 tp ? passerr no, prompt and quit .x++ next characters #\$693d i= ? passerr no, prompt and quit .x++ next parameter characters #\$3438 48 ? bigdisk no, continue \$16,y density flags #%1111101 clear track density flag savit save in descriptor #\$3936 96 ? passerr no, prompt and quit \$16,y density flags #2 set 96 track/inch flag \$16,y return to descriptor look look for more parameters .x++ next characters #\$6465 de ?</pre>	********* * COMMAN ********* pramerr ********* * CALCUL ******** fixere	rts ******** D LINE ******** ldy lda lbsr ldx lbsr lbsr ldx lbsr lbsr ldx lds lbsr ldx lds con com clrb	**************************************
	1db cmpd beq cmpd beq cmpd beq cmpd bne 1dd cmpd bne 1dd cmpd bne 1dd cmpd bne 1dd cmpd bne 1dd cmpd bne 1dd cmpd beq cmpd cmpd cmpd beq cmpd beq cmpd cmpd cmpd cmpd cmpd cmpd cmpd cmpd	<pre>,x+ next parameter character #\$7374 st ? step yes, goto step routine #\$7472 tr ? track yes, goto tracks routine #\$7369 si ? side yes, goto sides routine #\$7476 tp ? passerr no, prompt and quit ,x++ next characters #\$693d i= ? passerr no, prompt and quit ,x++ next parameter characters #\$438 48 ? bigdisk no, continue \$16, y density flags #%1111101 clear track density flag savit save in descriptor #\$3936 96 ? passerr no, prompt and quit \$16, y return to descriptor look look for more parameters ,x++ next characters #\$6465 de ? passerr no, prompt and quit</pre>	********* pramerr ********* * CALCUL ******** fixere	rts ******* D LINE ******* leax ldy lda lbsr lbra ******* Idx ldd subd tfr leau ldd subd tfr leau ldd sta os9 bcs com com com clrb ldu	**************************************
pigdisk savit	<pre>1db cmpd beq cmpd beq cmpd beq cmpd bne ldd cmpd bne ldd anda bra cmpd bne lda anda bra anda bra cmpd bne lda anda bra anda bra anda bra cmpd bne lda anda bra anda bra anda bra cmpd bne lda anda bra a</pre>	<pre>,x+ next parameter character #\$7374 st ? step yes, goto step routine #\$7472 tr ? track yes, goto tracks routine #\$7369 si ? side yes, goto sides routine #\$7476 tp ? passerr no, prompt and quit ,x++ next characters #\$693d i= ? passerr no, prompt and quit ,x++ next parameter characters #\$438 48 ? bigdisk no, continue \$16, y density flags #\$1111101 clear track density flag savit save in descriptor #\$3936 96 ? passerr no, prompt and quit \$16, y return to descriptor look look for more parameters ,x++ next characters #\$6465 de ? passerr no, prompt and quit ,x++ next characters</pre>	********* * COMMAN ********* pramerr ********* * CALCUL ******** fixere	rts ******** D LINE ******** ldy lda lbsr ldx lbsr lbsr ldx lbsr lbsr ldx ldx ldsr ldx ldx ldsr ldx ldsr ldx con com clrb	**************************************

,x++ next characters #\$657Ø ep ? pramerr no, prompt and quit ,x+ next character
#'= equals sign? pramerr no, prompt and quit bin number to binary #3 >3 ? pramerr yes, prompt and quit \$14,y step constant to descriptor passlook look for more parameters ,x++ next characters
#\$6163 ac ?
pramerr no, prompt and quit ,x++ next characters
#\$6b73 ks ?
pramerr no, prompt and quit ,x+ next character #'= equals sign? pramerr no, prompt and quit bin number to binary pramerr zero, prompt and quit \$18,y track count do descriptor passlook look for more parameters inininininininininininini NARY CONVERSION \*\*\*\*\*\*\*\* temp zero temporary storage convert convert first digit ,x convert next digit
#'9 make binary back not digit, return #9 digit? back no, return a save digit temp previous count #10 multiply by 10 .s+ add current value 1,x bump pointer temp save total return \*\*\*\*\*\*\*\*\*\*\*\* ERROR PROMPT \*\*\*\*\*\*\*\*\* <noproc,pcr prompt address #pmptlen prompt length #2 standard error path printl prompt to screen pointer parameter pointer print bad parameter to screen error syntax prompt and quit \*\*\*\*\*\*\*\*\*\*\* CRIPTOR CRC \*\*\*\*\*\*\*\*\*\*\*\* modaddr descriptor address 2,x length of module #3 less CRC bytes d,y update size to Y register d,x CRC address to U register #\$ffff CRC initializing value ,u initializa the 2,u CRC accumulator f\$crc do count out exit with error ,u+ complement ,u+ the CRC u bytes clear error modaddr module address f\$unlink unlink descriptor

noproc fcc pmptlen equ \*

/\*\*\*\*\* CAN'T PROCESS: / \*-noproc

emod equ

#### Listing 2: MakeDMode

1en

end

PROCEDURE MakeDmode gggg (\* Generates the module "Dmode" in the CMDS directory \*) ØØ38 (\* The "Attr" utility MUST be in execution directory \*) ØØ6F (\* or in memory for MakeDmode to operate correctly \*) ØØA4 DIM path, byt: BYTE ØØAF DIM count : INTEGER ØØB6 CREATE #path, "/dd/cmds/dmode": WRITE FOR count=1 TO 735 ØØCF ØØEØ READ byt ØØES FUT #path, byt ØØEF NEXT count ØØFA CLOSE #path Ø1ØØ SHELL "attr /dd/cmds/dmode e pe" Ø11C END ØILE DATA 135,205,2,223,0,13,17,129,245,1,153,1,181,68,109 Ø14F DATA 111,100,229,1,40,99,41,49,57,56,56,32,83,46,66 DATA 46,71,111,108,100,98,101,114,103,85,115,101,58,32,100 DATA 109,111,100,101,32,60,47,100,101,118,105,99,101,62,32 Ø18Ø Ø1B1 Ø1E2 DATA 91,111,112,116,195,111,119,115,93,7,19,32,32,32,32 DATA 32,100,105,115,112,108,97,121,115,32,111,114,32,99,104 DATA 97,110,103,101,115,32,102,108,111,112,112,121,32,100,105 Ø213 Ø244 Ø275 DATA 115,107,32,112,97,114,97,109,101,116,101,114,115,10,32 DATA 32,32,32,32,115,105,100,101,115,61,110,32,32,32,110 Ø2A6 G2D7 DATA 117,109,98,101,114,32,111,102,32,115,105,100,101,115,32 DATA 49,49,32,111,114,32,59,41,19,32,32,32,32,32,32,115 DATA 116,191,112,61,119,32,32,32,32,194,191,97,199,32,115 0308 0339 DATA 116,191,112,112,105,119,193,32,114,97,116,191,32,49,48 DATA 45,51,41,19,32,32,32,32,32,116,112,195,61,119,32 DATA 32,32,32,32,116,114,97,99,197,115,32,112,191,114,32 Ø36A Ø39B Ø3CC Ø3FD DATA 105,110,99,104,32,40,52,56,32,111,114,32,57,54,41 942E DATA 10,32,32,32,32,32,116,114,97,99,107,115,61,110,32 Ø45F DATA 32,110,117,109,98,101,114,32,111,102,32,116,114,97,99 Ø49Ø DATA 1Ø7,115,32,112,1Ø1,114,32,115,1Ø5,1ØØ,1Ø1,13,116,114,97 DATA 99,107,115,61,32,32,32,115,105,100,101,115,61,32,32 Ø4C1 Ø4F2 DATA 115,116,191,112,61,32,32,116,112,195,61,32,32,13,9 0523 DATA 49,69,48,140,218,166,128,167,160,38,250,16,158,2,230 0554 DATA 168,24,134,48,32,1,76,192,10,36,251,203,58,237,76 Ø585 DATA 166,168,25,139,48,167,200,21,166,168,20,139,48,167,200 Ø5B6 DATA 28,142,52,56,166,168,22,133,2,39,3,142,57,54,175 Ø5E7 DATA 200,34,48,69,134,1,32,9,16,63,15,134,2,48,141 DATA 254, 159, 141, 3, 22; 1, 59, 16, 142, 9, 255, 16, 63, 149, 16 Ø618 Ø649 DATA 37,1,40,57,31,18,166,160,129,13,39,14,138,32,129 Ø67A DATA 97,37,244,129,122,34,240,167,63,32,236,236,128,16,131 Ø6AB DATA 47,100,38,203,79,52,64,16,63,0,37,192,223,2,53 Ø6DC DATA 64,166,132,129,13,16,39,255,112,16,158,2,159,Ø,166 Ø7ØD DATA 128,129,32,39,248,129,13,16,39,0,198,230,128,16,131 Ø73E DATA 115,116,39,86,16,131,116,114,39,1Ø5,16,131,115,1Ø5,39 DATA 45,16,131,116,112,38,53,236,129,16,131,195,61,38,45 DATA 236,129,16,131,52,56,38,7,166,168,22,132,253,32,11 Ø76F Ø7AØ Ø7D1 DATA 16,131,57,54,38,24,166,168,22,138,2,167,168,22,32 DATA 177,236,129,16,131,199,191,38,6,236,129,16,131,115,61 Ø8Ø2 DATA 38,97,141,67,39,93,193,2,34,89,231,168,25,32,148 Ø833 Ø864 DATA 236,129,16,131,1Ø1,112,38,76,166,128,129,61,38,7Ø,141 0895 DATA 40,193,3,34,64,231,168,20,32,229,236,129,16,131,97 Ø8C6 DATA 99,38,51,236,129,16,131,107,115,38,43,166,128,129,61 Ø8F7 DATA 38,37,141,7,39,33,231,168,24,32,198,15,4,141,Ø DATA 166,132,128,48,43,15,129,9,34,11,52,2,150,4,198 Ø928 0959 DATA 10,61,235,224,48,1,215,4,57,48,140,55,16,142,0 Ø98A DATA 2Ø,134,2,23,254,247,158,Ø,23,254,238,22,254,224,158 Ø9BB DATA 2,236,2,131,Ø,3,31,2,51,139,2Ø4,255,255,237,196 DATA 167,66,16,63,23,37,7,99,192,99,192,99,196,95,222 DATA 2,16,63,2,16,63,6,42,42,42,42,32,67,65,78 Ø9EC ØA1D ØA4E DATA 39,84,32,89,82,79,67,69,83,83,58,32,59,59,168


3

# About Your Subscription

Your copy of THE RAINBOW is sent second class mail. You must notify us of a new address when you move. Notification should reach us no later than the 15th of the month prior to the month in which you change your address. Sorry, we cannot be responsible for sending another copy when you fail to notify us.

Your mailing label also shows an account number and the subscription expiration date. Please indicate this account number when renewing or corresponding with us. It will help us help you better and faster.

For Canadian and other non-U.S. subscribers, there may be a mailing address shown that is different from our editorial office address. Do not send any correspondence to that mailing address. Send it to our editorial offices at Falsoft, Inc., The Falsoft Building, P.O. Box 385, Prospect, KY 40059. This applies to everyone *except* those whose subscriptions are through our distributor in Australia.



Barden's Buffer



Win Millions (of Microdollars) in Pentomino Contest!

# **The Puzzling Pentomino**

#### By William Barden, Jr. Rainbow Contributing Editor

hile tooling along the 405 in California (if you consider grid-lock at 4 <sup>2</sup>/<sub>3</sub> miles per hour tooling) I happened to glance at the bumper sticker of the 1976 Volvo ahead of me. It said "Pentomino Freaks Do It With Five!" Curious, I followed the car to the University of California, Irvine Campus. It turned into the faculty parking lot and parked. I followed it in, breaking through the lot's movable arm as I did.

I came up to the Volvo just as the driver was emerging. He was a slight, bearded, balding fellow, with layered chalk dust covering his somewhat threadbare sport coat.

"I couldn't help noticing your bumper sticker," I started.

"Oh, are you interested in polyominoes?" he asked, brightening.

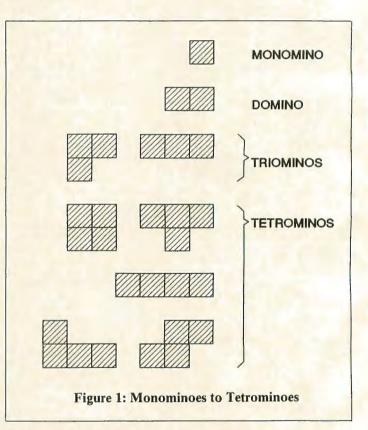
"Polyominoes?" I frowned.

"Come up to my office. I'll give you a brief introduction." We entered the mathematics department at the university and walked to a small office crammed full of books. I noticed a name on the door — R.E. Cursion, Ph.D. To my amazement, a CoCo 3 with assorted peripherals occupied a prominent place on the professor's desk. It was displaying multicolored squares on the screen at an alarming rate.

"Polyominoes are made up of equal-sized squares," he started. "A monomino is a single square. You know about a domino — it's two squares forming a one-by-two rectangle. A triomino is made up of three squares. A tetromino is made up of four squares. A *pentomino* is made up of five squares."

"Now there's not a whole lot of variation with monominoes, dominoes, or triominoes. There's only one shape with a monomino or domino, and only two with a triomino. However, the four squares of a tetromino can be formed into five different shapes." He drew a diagram on a scrap of printer paper from a DMP-130. (See Figure 1.)

Bill Barden has written 27 books and over 100 magazine articles on various computer topics. His 20 years' experience in the industry covers a wide background: programming, systems analysis and managing projects for computers ranging from mainframes to micros.



"That's four shapes if you assume that you can *rotate* or *flip over* the object," I offered.

"Precisely. When you have a pentomino — five squares — how many shapes can be made?" he asked.

"Ah well . . .

"Here are five square pieces. Arrange them as you will," he said, handing over five squares.

"Let's see. There's a straight line. A kind of L. A T-shaped piece . . ." I labored on for two minutes or so.

"Ten pieces!" I announced triumphantly.

"Actually 12 — you missed these two. Here's a diagram,"

he said patiently, handing over a sheet with 12 pentomino figures. (See Figure 2.)

"But what can you do with these pentominoes?" I queried. "What can't you do with them?" he countered. "There's been a lot of interest in them for many years. The problem of rearranging shapes is studied in combinatorial geometry. Back in the late 1800's, Dudeney, the puzzle expert, mentioned pentominoes. In the 1970's, Solomon W. Golomb wrote a book about polyominoes, appropriately called Polyominoes (Charles Scribner's Sons). Martin Gardner did a series of interesting columns on the subject in Scientific American. Pentominoes even figure prominently in Arthur C. Clarke's novel Imperial Earth.

He paused to let this brief history lesson sink in.

"Are you good at puzzles? he asked abruptly.

"Not bad," I lied.

"Can you, for example, arrange the 12 pieces into a 6-by-10 rectangle?"

"Well, let's see — there's five squares per pentomino and 12 pentominoes . . . making up 60 square units. Yes, that should be possible," I said.

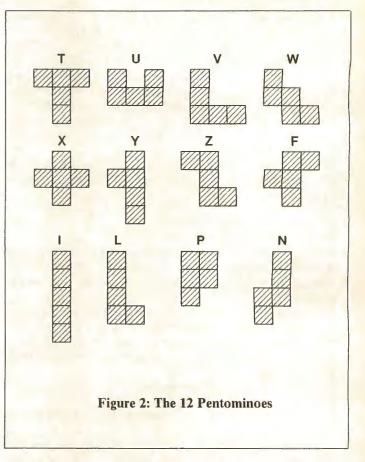
"Well, do so," he twinkled, handing over a set of 12 pentominoes arranged in all the possible shapes.


I labored over the problem for five minutes, but couldn't get the pieces to fit.

"I don't know — it might be easier if this whole thing was computerized," I lamented.

"Funny you should mention that!" he exclaimed. "Are you familiar with the Color Computer?" he asked.

"Vaguely," I replied.





#### COCO WHEEL OF FORTUNE

32K Ext. - \$19.95 tape/\$24.95 disk Hi-res graphics and screen in this version of the popular TV show. One to six players. Spin the wheel for points and guess a letter to solve the puzzle. Over 200 puzzles. Have fun while strengthening language arts skills.

#### MATH INVADERS

32K Ext. - \$17.95 tape/\$22.95 disk A multi-level "Space Invaders" type game to reinforce the 4 basic math operations (addition, subtraction, multiplication and division). Problems become more difficult as your progress. Hi-res graphics. Joystick required.

Send for catalog with complete descriptions.

FIRST GAMES

32K Ext. - \$24.95 tape/\$29.95 disk First Games contains 6 menu driven programs to delight and teach your early learners (ages 3-6). These games enrich the learning of colors, numbers, lower case letters, shapes, memory, visual discrimination and counting.

#### **ARROW GAMES**

32K Ext. - \$21.95 tape/\$26.95 disk Six menu driven games for young children (ages 3-6) to teach directions. All games involve using the arrow keys ONLY. Games include: LADYBUG, BUTTERFLY, ARROW MATCH, KALEIDOSCOPE, RABBIT, and DOODLE. Colorful graphics.

# MasterCard VISA

FOREIGN LANGUAGE GAMES

32K Ext. - \$19.95 tape/\$24.95 disk (500 words)

#### French or Spanish Baseball

Score base hits or home runs for correct answers. You're out if wrong. Correct answers supplied. Fun way to learn and practice vocabulary. PLEASE SPECIFY LANGUAGE.



Please add \$1.00 per order for postage. N.Y. residents, please add proper tax.

"Let me show you a program I did in BASIC to help arrange the pieces. It takes advantage of the CoCo 3's splendid color capability. I'm really pleased that I was able to use the CoCo to piece together (no pun intended) some programs."

I spent the rest of the morning running the CoCo 3 program while the professor taught classes. However, I was never able to solve the 6-by-10 matrix. Neither could I solve the 5-by-12 matrix, the 4-by-15 matrix or the 3-by-20 matrix. Can you?

#### **The Pentomino Contest**

To spur your efforts in this regard, I thought it might be fun to offer the readers of this column a contest. The rules are as follows:

- Entry deadline is December 31, 1988.
- Only 12 pentominoes may be used.
- All answers must be drawn to clearly show the arrangement of the pentominoes.
- Matrices of 3-by-20, 4-by-15, 5-by-12, and 6-by-10 may be used.
- There must be no holes in the result (there cannot be, if all 12 pentominoes are used).
- Pentominoes can be rotated or flipped over and rotated.
- Answers to the 4-by-15, 5-by-12, and 6-by-10 matrices count 10 points.
- Answers to the 3-by-20 matrix count 100 points.

Hint: There are literally thousands of answers to the 6-by-10 matrix, but only two to the 3-by-20 matrix.

In the spirit of fairness, a grand prize of \$50 will go to the reader who first solves the puzzle (in case of a tie, the earliest postmarked entry wins) and has not seen this puzzle before. Two other prizes will go to runners-up, also readers who are unfamiliar with the problem. The next 50 readers with the highest scores will get mentioned in dispatches in my column. A special detailed mention will be given to readers who are pentomino experts, if any, and who can send significant results to me (such as all winning positions and the like).

Send all correspondence to:

William Barden P.O. Box 3568 Mission Viejo, CA 92692

#### Running the Pentomino Program

Running *Pentomino* is easy. If keying it in, skip all comment lines. The program is designed for a CoCo 3 with a color display of 320-by-192. If you have a composite monitor (and not the RGB CM-8), you may need to change the color codes in lines 570 to 590 to something more palatable. If you choose to do so, change the second parameter after each PALETTE statement, using any codes from 0 to 63. (For example, change the original PALETTE 3,54 (yellow) in the RGB version to PALETTE 3,36 for composite.)

The program first prints the title and then asks for the size:

#### PENTOMINDES 3=3×20;4=4×15;5=5×12;6=6×10:

Enter 3, 4, 5 or 6 to get the desired matrix. After entering the size, the message "Initializing" will appear on the screen, and there will be a short pause as the program initializes internal data.

Next, the screen will clear, and you will see a display similar to the one shown in Figure 3. On the screen, all 12 of the

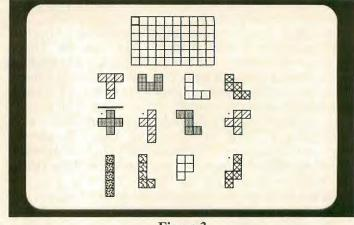
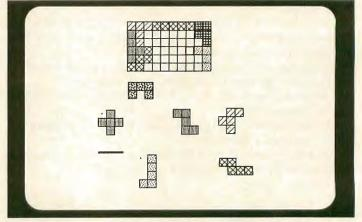


Figure 3





pentominoes are displayed in different colors, and the selected matrix is drawn above the pentominoes.

One of the 60 cells in the matrix is outlined in white. This outline marks the cell cursor position for placing the pentomino in the matrix. Some of the pentominoes have a small dot in the upper left corner. This dot corresponds to the left-hand corner of the matrix position. The pentominoes without a dot have a square in the upper left-hand corner. The cell cursor can be moved rapidly by using the up, down, left and right arrow keys.

The program allows you to select a pentomino by pressing the space bar. As you press the space bar, a white cursor under a pentomino moves to the right and down. You can select any of the 12 pentominoes in three seconds or less by pressing the space bar.

After selecting a pentomino, you can rotate it by pressing the ENTER key. Each time ENTER is pressed, the pentomino will rotate 90 degrees. Some pentominoes will flip over and you can then rotate them another four times. While a cross pentomino has only one position, the 'V' pentomino has four positions, and the 'F' pentomino has eight positions.

To move a pentomino onto the screen, move the white-cell cursor to the upper left-hand cell that corresponds to the selected pentomino and rotation. Then press I (Insert). The pentomino will be erased from its position and will be represented on the matrix in its original color. Move the cell cursor to a new position, and select a new pentomino and a rotation for that pentomino.

If you make a mistake, you can easily erase any pentomino in the matrix. Just move the cell cursor to any part of the pentomino you want to erase and press D (delete). The pentomino will be erased from the matrix and will reappear in its usual place.

By rotating, moving, and erasing pentominoes, you may find a combination of 12 pentominoes that fit on the screen. If you do, the screen will flash rapidly off and on and then display the message "Press any key to restart."

Be sure to record the position before you restart because the screen will be erased. Figure 4 shows a display after six pentominoes have been placed on the matrix.

#### How to Design a Pentomino Program

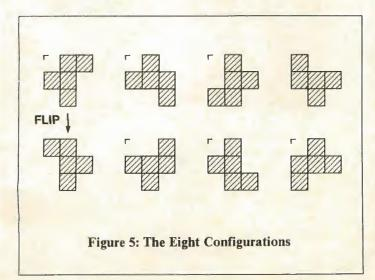
The first pentomino program I saw was done by James Garon in the early days of the Radio Shack TRS-80 Model I. As I recall, its operation was quite similar to Dr. Cursion's (no mean feat on the Model I). Dr. Cursion gave me a detailed explanation of his design efforts, and I'll reproduce them here — in my own words.

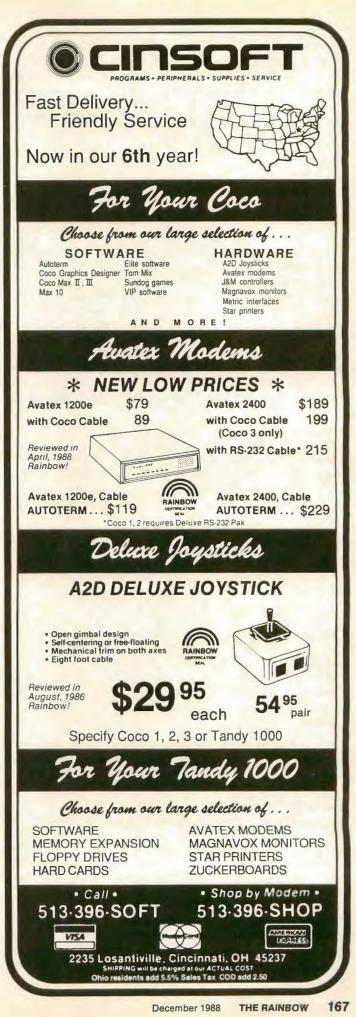
#### How Many Shapes Are There, Really?

The first key question is just how many shapes are involved? If you consider each pentomino separately, you can answer this by actually rotating and flipping each over. You can then count the number of different shapes. Since each pentomino is square, you need to rotate each 90 degrees at a time. Four rotations and you're back to square one. (Sorry, I couldn't resist that.) If you then flip the pentomino over, you may find another four shapes. Pentominoes have either one, two, four, or eight different shapes as shown below:

X = one shape I = two shapes T = four shapes U = four shapes V = four shapes W = four shapes Z = four shapes Y = eight shapes F = eight shapes P = eight shapes N = eight shapes

This means that there are  $63 [1 + 2 + (5 \times 4) + (5 \times 8) = 63]$  different shapes in all. Using the F pentomino as an example, Figure 5 lists the eight shapes obtained by four rotations, a flip, and then more rotations.





#### **Coding the Shapes**

Now that we know the number of shapes, how can we code them so the computer can understand them? There are many ways to do this. We could assume each pentomino consisted of a five-by-five matrix — 25 possible squares in all — and then code them up as a string. The first F position would then become the following five strings:

"-OO--" + "OOO--" + "-O---" + "-----" + "-----" or a combined string of: "-OO--OOO---O------

This seems a little messy, since we'd have to be working with MID\$ statements to get at the characters within the strings.

Another way to code the shapes would be as a twodimensional array such as F(5, 5). The square within each pentomino would then be referenced by row, column.

Dr. Cursion chose a method that was geared to efficient access to the data without a lot of computation. As you can see from Listing 1, a good deal of the program consists of data values. Each line of data represents one pentomino configuration. Let's take the following DATA line as an example:

750 DATA &H1C, &H08, &H08, &H00, &H00

Each data value is one row of data for the pentomino, in binary. The following is the equivalent binary data for line 750: &H1C 11100

&HIC	11100
&H08	01000
&H08	01000
&H00	00000
&H00	00000

You can see that the 1s in the data form a T-pentomino. The next DATA line is as follows:

800 DATA &H04, &H1C, &H04, &H00, &H00

When this arranged in binary, it looks like:

&H04	00100
&HIC	11100
&H04	00100
&H00	00000
&H00	00000

This is the 90-degree rotation of the T-shape. The other data values each use five data values to represent the 63 total shapes, for a total of 315 data values.

#### Storing the Data Values

Data values are notoriously hard to access, however. We don't want to have to *restore* (set the data pointer to the beginning of the first data) and then search sequentially through the list of data values for the proper pentomino data. Rather, we want to store the representations in some fastaccess form. The form used in this program is an array.

CP() is a 480-element numeric array. Why 480 elements with 315 data values? If the pentominoes are numbered 0 through 11, and each space is allocated for the maximum of eight rotations found in some of the pentominoes, then we can rapidly access data for any pentomino by completing the following equation:

#### index of CP() = (pentomino # x 40) + (rotation number x 5)

Suppose we wanted data for Pentomino Number 5, Rotation 4 (counting from 0 for both the pentomino number and rotation). The start of the data would be the location determined by this equation:

(pentomino # x 40) + (rotation number x 5) = (5 x 40) + (4 x 5) = 220


There will be some gaps in the array since some pentominoes don't have eight rotations, but that's all right. With 12 pentominoes and 40 bytes for each, the number of elements required is 12 times 40, or 480. The array starts at 0, however, so the last element is 479.

To initialize the CP() array, we'll read five values at a time and store them in five consecutive array locations. Between data values we'll use flag values of -N to mark the pentomino number. For example, the fifth pentomino values start with data -4, -4, -4, -4, -4, the negation of the pentomino number minus one. (Five 0 values aren't used as these are legitimate *data* values; a negative is easier to detect.) The CP() array is initialized as shown in Figure 6.

#### The Main Matrix

The matrix used to hold the pentominoes exists in two forms — as an array of values and on the screen as a grid of lines and filled-in squares. The MM() array is an array of 60 elements, MM( $\emptyset$ ) through MM(59). Although we could have made the array two-dimensional, it's probably easier to work with a linear array and convert a row and column to the proper element number.

The MM() array is initialized to -1, meaning that no cell holds any pentomino square. As pentominoes are filled into



the array, the MM() array elements will hold the number of pentomino and rotation. For example, if we store Pentomino Number 5, Rotation 4 in five squares (elements) of the MM() array, we'll put the number of elements defined by the following equation into each of the five elements:

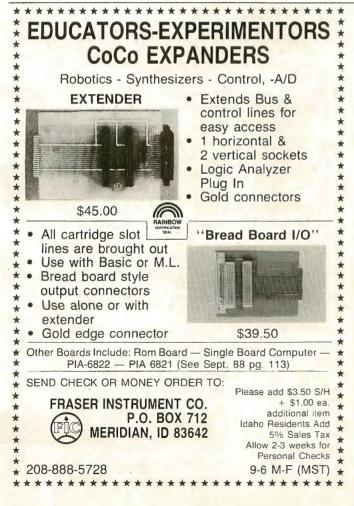
(pentomino # x 8) + rotation # = (5 x 8) + 4 = 44

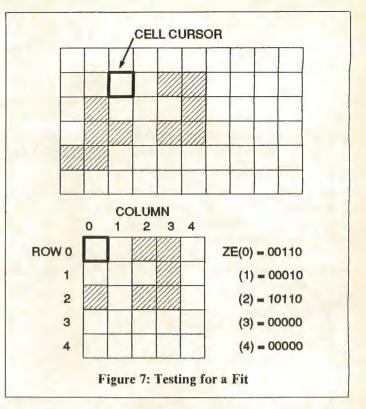
This simplifies deletion of a pentomino. All we have to do is find all elements of the MM() array that match a given pentomino code number and delete all occurrences.

#### **Testing Whether a Pentomino Fits**

The biggest problem in working with pentominoes and the display grid is determining whether a pentomino fits. The pentomino exists as a set of 25 bit values in five data values as shown above. To test any five rows in the MM() array, we'll convert the MM array data to an equivalent form. Suppose that we have the two pentominoes already in the MM() array (and on the screen) and the cell cursor is positioned as shown in Figure 7. The procedure for building up the equivalent values would look something like the following:

FOR ROW = 0 TO 4 MASK = 16 TOTAL = 0 FOR COL = 0 TO 4 IF MM( ROW \* 5 + COL ) -1 THEN TOTAL = TOTAL OR MASK MASK = MASK / 2 NEXT COL ZE( ROW ) = TOTAL NEXT ROW





At the end of this code,  $ZE(\emptyset)$  though ZE(4) hold five values corresponding to the data found in each row. The five values are actually binary values of XXXXX to match the CP() array data. If these five values are ANDed with the CP() data



AND	00110 01000 A	ND	00010 11100 00000	AND	10110 01000 	AND	00000 00000	AND	00000
				Fig	ure 8				

for a given pentomino and the result is 0, the pentomino will fit. Hard to believe? The ZE values for Figure 8 are as follows:

ZE(0) = &H06 = 00110 ZE(1) = &H02 = 00010 ZE(2) = &H16 = 10110 ZE(3) = &H00 = 00000ZE(4) = &H00 = 00000

The data values for the X pentomino and rotation 0 (the only X rotation) are as follows:

CP(XX) = &H08 = 01000 CP(XX) = &H1C = 11100 CP(XX) = &H08 = 01000 CP(XX) = &H00 = 00000 CP(XX) = &H00 = 00000

As the following shows, when these values are ANDed together, the result is 0. (ANDing is done on a bit-by-bit basis — two 0s produce a 0; one and zero produce 0; and one and one produce one.)

The method above needs some embellishments to check positions that are near the edges, but it's basically the one used in *Pentomino*.

#### **Inserting a Pentomino**

If a pentomino fits, then the 25 bits defining a pentomino (only five of which are ones) can be used to fill a matrix cell on the screen. Each of the five bytes defining a pentomino and its rotation are scanned from left to right. If the bit is

	270         28         1890         151           470         58         2050         131           650         156         2170         164           820         155         2350         87           1000         252         2480         223           1180         102         2660         171           1370         26         2800         223           1520         93         2920         2           1710         199         END         43
Listing 1: F	PENTPUZL
11ø BARDI 12ø	PENTOMINOES COPYRIGHT 1988 BY WILLIAM EN, JR.
14Ø 15Ø 16Ø	DATA DICTIONARY
17ø	A1 - A5 = WORKING VARIABLE

a one, the corresponding cell on the screen matrix is painted with the same color as used in the display below the matrix. In addition, the five active CP() cells are set as follows:

(pentomino # x 8) + pentomino rotation #

#### **Deleting a Pentomino**

If a pentomino is to be deleted, the current cell contents under the cursor are read [(pentomino  $\# \times 8$ ) + pentomino rotation #]. If this number is -1, the cell is currently empty (no pentomino present). If the cell is not a -1, all elements in the MM() array are scanned for the same number and a -1 is put into the five cells. In addition, the screen positions are painted with the background color. The pentomino is then rewritten in the area below the matrix so that it can be reused.

#### Postscript

As I left Dr. Cursion, he showed me a second Pentominoes program listing.

"I now have a program that will compute all possible combinations for the 3-by-20 matrix. However, I'm having some trouble with it."

"There must be quite a few combinations," I ventured.

"About 1,004,539,160,000,000. Unfortunately, the CoCo 3 has only gone through about 1,000,000 of them in one year. I'm thinking about buying a dozen more CoCos to gang up on the problem. I think if I increase the efficiency of my machine code and . . ."

I stole out the door as he muttered on.

See you next month with more CoCo topics.

```
S FOR READ OF DATA
180 ' BK = NORMAL BACKGROUND COL
OR
190 ' CC = COLOR CODE FOR DRAWIN
G PENTOMINOES IN MAIN MATRIX
2\emptyset\emptyset ' CP() = 12 PENTOMINOES X 8
POSITIONS X 5 ROWS OF DATA
21ø ' HL = HIGHLIGHT COLOR
22Ø ' I = CURRENT PENTOMINO HIGH
LIGHTED AND ACTIVE
23Ø ' J() = CURRENT ORIENTATION
FOR PENTOMINO I
24\emptyset ' MM() = MAIN MATRIX OF 6\emptyset C
ELLS ( 3 X 2Ø, ETC.)
25ø ' NO() = NUMBER OF UNIQUE OR
IENTATIONS FOR 12 PENTOMINOES
26Ø ' NP = NUMBER OF PENTOMINOES
UNUSED
27Ø ' PN = PENTOMINO COLOR
280 ' ST = START OF MAIN MATRIX
IN X PIXELS
29Ø ' SZ = HEIGHT OF MAIN MATRIX
300 ' SX = WIDTH OF MAIN MATRIX
```

```
310 ' US() = MARKS PENTOMINO AVA
ILABLE (1) OR NOT (Ø) FOR 12
 P'S
320 ' X = CURRENT COLUMN POSITIO
N IN MAIN MATRIX
33Ø ' Y = CURRENT ROW POSITION I
N MAIN MATRIX
34Ø ' ZE() = EVALUATION MATRIX -
HOLDS HASH FOR COMPARISON
35Ø ' ZA$ = WORKING STRING VARIA
BLE
36Ø ' ZA = WORKING VARIABLE
37Ø ' ZB = WORKING VARIABLE
380 ' ZI = WORKING INDEX
39Ø ' ZJ = WORKING INDEX
400 ' ZK = WORKING INDEX
41Ø ' ZP = WORKING INDEX
420 ' ZO = WORKING INDEX
43Ø ' ZS = WORKING VARIABLE
44Ø ' ZX = WORKING INDEX FOR X
45Ø ' ZY = WORKING INDEX FOR Y
460 1
47Ø
    1______
48Ø '
49Ø PALETTE RGB
500 WIDTH 32
51Ø CLS
520 PRINT "P E N T O M I N O E S
53Ø INPUT "3=3X2Ø;4=4X15;5=5X12;
6=6X1Ø:"; SZ
54Ø IF SZ < 3 OR SZ > 6 THEN GOT
0 53Ø
55\emptyset SX = 6\emptyset / SZ
56Ø '-----
57Ø PALETTE Ø,Ø:PALETTE 1,9:PALE
TTE 2,63:PALETTE 3,54:PALETTE 4,
36: PALETTE 5,27
58Ø PALETTE 6,45:PALETTE 7,38:PA
LETTE 8,18:PALETTE 9,2:PALETTE 1
Ø,6Ø:PALETTE
                     11,35
59Ø PALETTE 12,1Ø:PALETTE 13,59:
PALETTE 14,47
600 \text{ BK} = 0: \text{ PN} = 1: \text{ HL} = 2
61Ø HSCREEN 2
620 HCOLOR PN, BK
630 HPRINT ( 9, 15 ), "INITIALIZ
ING..."
64Ø DIM CP( 479 ), NO( 11 ), J(
11 ), MM( 59 ), ZE( 4 ), US( 11
65Ø 'SET NUMBER OF UNIQUE ORIENT
ATIONS FOR 12 PENTOMINOES
66\emptyset \text{ NO}(\emptyset) = 3: \text{ NO}(1) = 3: \text{ NO}
(2) = 3: NO(3) = 3: NO(4)
= Ø
67 \not 0 NO(5) = 7: NO(6) = 3: NO
 (7) = 7: NO(8) = 1: NO(9)
= 7
```



# Back Issue Availability

Convenience, order RAINBOW Back Isaues Hainbowgh the Isaues Services Argazine Our Delphi CoCo Sig.

#### BACK ISSUES STILL AVAILABLE

Have you explored the wealth of information in our past issues? From our very first, four-page issue to many with more than 300 pages of material, it's all just for CoCo users — a great way to expand your library!

#### A WORLD OF INFO AT A BARGAIN PRICE

All back issues sell for the single issue cover price. In addition, there is a \$3.50 charge for the first issue, plus 50 cents for each additional issue for postage and handling if sent by United Parcel Service. There is a \$5 charge for the first issue, plus a \$1 charge for each additional issue on orders sent by U.S. Mail. UPS *will not* deliver to a post office box or to another country.

#### MOST ISSUES STILL AVAILABLE

Issues July 1981 through June 1982 are available on white paper in a reprint form. All others are in regular magazine form. VISA, MasterCard and American Express accepted. Kentucky residents please add 5 percent state sales tax. In order to hold down costs, we do not bill, and no C.O.D. orders are accepted.

Due to heavy demand, we suggest you order the back issues you want now while supplies last.

To check availability and order, review and fill out the form on the next page and mail it with your payment to:

> THE RAINBOW The Falsoft Building P.O. Box 385 Prospect, KY 40059

#### BACK ISSUE ORDER FORM (See overleaf for instructions.)

Please send me the following back issues:

Please ser	nd me the follo	owing	g ba	ck issues:			
MONTH/YE	AR	PRICI	E	MONTH/YE	AR	PRICE	
	VOLUME 1		-	4110 105	VOLUME 5	#0.0E	-
JUL '81 AUG '81	Premier Issue	\$2.00 \$2.00		AUG '85 SEP '85	Games Education	\$3.95 \$3.95	
SEP '81	Education	\$2.00		OCT '85	Graphics	\$3.95	ŏ
OCT '81	Printer	\$2.00		NOV '85	Data Comm.		
NOV '81		\$2.00		JAN '86	Beginners	\$3.95	
DEC '81	Holiday	\$2.00		FEB '86	Utilities	\$3.95	
JAN '82 FEB '82		\$2.00 \$2.00		MAR '86 APR '86	Business Home Help	\$3.95 \$3.95	
MAR '82		\$2.50		MAY '86	Printer	\$3.95	
APR '82		\$2.50		JUN '86	Music	\$3.95	
JUN '82		\$2.50		JUL '86	Anniversary	\$3.95	
	VOLUME 2				VOLUME 6		
JUN '83	Printers	\$2.95		AUG '86	Games	\$3.95	
JUL '83	Anniversary	\$2.95		SEP '86	Education	\$3.95	
	VOLUME 3		-	OCT '86	Graphics	\$3.95	
AUG '83 SEP '83	Games Education	\$2.95 \$2.95		NOV '86 DEC '86	Data Comm. Holiday	\$3.95 \$3.95	
OCT '83	Graphics	\$3.95	õ	JAN '87	Beginners	\$3.95	
DEC '83	Holiday	\$3.95		FEB '87	Utilities	\$3.95	
MAR '84	Business	\$3.95		MAR '87	Business	\$3.95	
APR '84 MAY '84	Gaming Printer	\$3.95 \$3.95		APR '87 MAY '87	Home Help Printer	\$3.95 \$3.95	
JUN '84	Music	\$3.95	ö	JUN '87	Music	\$3.95	
JUL '84	Anniversary	\$3.95		JUL '87	Anniversary		
	VOLUMEA				VOLUME 7		
AUG '84	VOLUME 4 Games	\$3.95		AUG '87	VOLUME 7 Games	\$2.0F	
SEP '84	Education	\$3.95		SEP '87	Education	\$3.95 \$3.95	
OCT '84	Graphics	\$3.95		OCT '87	Graphics	\$3.95	
NOV '84	Data Comm.	\$3.95		NOV '87	Data Comm.	4	
DEC '84 JAN '85	Holiday Beginners	\$3.95 \$3.95		DEC '87 JAN '88	Holiday Beginners	\$3.95 \$3.95	
FEB '85	Utilities	\$3.95		FEB '88	Utilities	\$3.95	
MAR '85	Business	\$3.95		MAR '88	Business	\$3.95	
APR '85 MAY '85	Simulations Printer	\$3.95 \$3.95		APR '88	Home Help	\$3.95	
JUN '85	Music	\$3.95		MAY '88 JUN '88	Printer Music	\$3.95 \$3.95	
JUL '85	Anniversary	\$3.95		JUL '88	Anniversary	\$3.95	
					VOLUME 8		
				AUG '88	Games	\$3.95	
				SEP '88	Education	\$3.95	
				OCT '88	Graphics	\$3.95	
				NOV '88 DEC '88	Data Comm. Holiday	\$3.95 \$3.95	
						+0.00	-
				1			
1984, is print The Fourth in the July 1	NDEX A complete ed in the July 199 n, Fifth and Sixth 985, 1986 and 19 e July 1988 issue.	84 issu Year I 987 is	ue. Se ndexe	parate copies es including RA respectively.	are available for	r \$2.50 are pr ear Ind	inted ex is
			101				
			KY	RESIDENTS A	DD 5%	-	
					ARGE	_	_
			SH	PPING & HAND	ARGE		_
				TOTAL AM	OUNT		
Article Reprin	nts			ENCL	OSED		
In instance we do provid	es where a given is de photocopies o s S/H per article	of spec	cific a	rticles. The co	ost for this serv	ice is !	\$1.50
Name							-
Address							
City State ZIP							
Payment Enclosed, or     Charge to my: VISA MC AE							
CARD #							
	N DATE	-	HON				
SIGNATUR			HUN	IE ( )			
	TO ORDER BY PHONE (credit card orders only) call (800) 847-0309, 8 a.m. to 5						
p.m. EST. All other inquiries call (502) 228-4492.							

 $68\emptyset$  NO( $1\emptyset$ ) = 7: NO(11) = 7 690 ' INITIALIZE MAIN MATRIX TO UNUSED  $7 \not 0 \not 0$  FOR ZI =  $\not 0$  TO 59: MM(ZI) = -1: NEXT 710 ' INITIALIZE AVAILABLE PENTO MINOES 72Ø FOR ZI = Ø TO 11: US( ZI ) = 1: NEXT 73Ø . \_\_\_\_\_ 75Ø ' 760 ' DEFINE ORIENTATIONS 77Ø ' T=Ø 78Ø DATA -1,-1,-1,-1,-1 79ø DATA &HIC, &HØ8, &HØ8, &HØØ, &HØ 800 DATA &HØ4, &HIC, &HØ4, &HØØ, &HØ 81Ø DATA &HØ8, &HØ8, &H1C, &HØØ, &HØ 820 DATA &HIØ, &HIC, &HIØ, &HØØ, &HØ Ø 83Ø ' U = 1 84Ø DATA -2, -2, -2, -2, -2 85Ø DATA &H14, &H1C, &HØØ, &HØØ, &HØ 86Ø DATA &H18, &H1Ø, &H18, &HØØ, &HØ 87Ø DATA &HIC, &HI4, &HØØ, &HØØ, &HØ 880 DATA &H18, &H08, &H18, &H00, &H0 Ø 89Ø ' V = 2 900 DATA -3, -3, -3, -3, -3 91Ø DATA &HIØ, &HIØ, &HIC, &HØØ, &HØ 920 DATA &HIC, &HIØ, &HIØ, &HØØ, &HØ Ø 93Ø DATA &HIC, &HØ4, &HØ4, &HØØ, &HØ 94ø DATA &HØ4, &HØ4, &HIC, &HØØ, &HØ Ø  $950 \, W = 3$ 96Ø DATA -4, -4, -4, -4, -4 97ø DATA &HIØ, &HI8, &HØC, &HØØ, &HØ 98Ø DATA &HØC, &H18, &H1Ø, &HØØ, &HØ Ø 99Ø DATA &H18, &HØC, &HØ4, &HØØ, &HØ 1000 DATA &H04, &H0C, &H18, &H00, &H ØØ 1010 ' X = 41020 DATA -5, -5, -5, -5, -5 1030 DATA &H08, &H1C, &H08, &H00, &H ØØ 1040 ' Y = 51050 DATA -6,-6,-6,-6,-6 1060 DATA & H08, & H18, & H08, & H08, & H

øø			øø		
	DATA	&HØ4, &HIE, &HØØ, &HØØ, &H		DATA	&HØ8, &HØC, &H18, &HØØ, &H
1Ø8Ø ØØ	DATA	&H1Ø,&H1Ø,&H18,&H1Ø,&H	125Ø	DATA	&HIØ, &HIC, &HØ8, &HØØ, &H
1Ø9Ø ØØ	DATA	&Hle, &Hø8, &Høø, &Høø, &H		DATA	&н18, &нøс, &нøв, &нøø, &н
lløø	DATA	&H1Ø, &H18, &H1Ø, &H1Ø, &H		DATA	«нø4, «ніс, «нø8, «нøø, «н
ØØ 111Ø	DATA	&Hle, &Hø4, &Høø, &Høø, &H	ØØ 128Ø	DATA	«нøв, «нів, «нøс, «нøø, «н
ØØ 112Ø	DATA	&HØ8, &HØ8, &H18, &HØ8, &H		DATA	«нø8, «ніс, «ніø, «нøø, «н
ØØ 113Ø	DATA	&нø8,&ніе,&нøø,&нøø,&н	ØØ 13ØØ	' I =	-
	' Z =				-9,-9,-9,-9,-9 &H1Ø,&H1Ø,&H1Ø,&H1Ø,&H
116Ø		-7,-7,-7,-7,-7 &H18,&HØ8,&HØC,&HØØ,&H		DATA	«ніг, «нøø, «нøø, «нøø, «н
ØØ 117Ø	DATA	&HØ4,&H1C,&H1Ø,&HØØ,&H	ØØ 134Ø	' L =	-
ØØ 118Ø	DATA	&HØC, &HØ8, &H18, &HØØ, &H	136Ø		-1Ø,-1Ø,-1Ø,-1Ø,-1Ø &H1Ø,&H1Ø,&H1Ø,&H18,&H
ØØ 119Ø	DATA	&H1Ø, &H1C, &HØ4, &HØØ, &H	ØØ 137Ø	DATA	&HlE, &HlØ, &HØØ, &HØØ, &H
ØØ 12ØØ	' F =			DATA	&H18, &HØ8, &HØ8, &HØ8, &H
122Ø		-8, -8, -8, -8, -8 &HØC, &H18, &HØ8, &HØØ, &H	ØØ 139Ø	DATA	&HØ2, &HIE, &HØØ, &HØØ, &H
ØØ 123Ø	DATA	&HØ8, &H1C, &HØ4, &HØØ, &H	ØØ 14ØØ	DATA	&HØ8, &HØ8, &HØ8, &H18, &H

#### it would not be a complete machine." The RAINBOW, July 1987

You've moved up to a CoCo 3. A powerful new machine. Now, it's time to give BASIC a shot in the arm, with ADOS-3. Wouldn't it be nice to turn on your machine and be greeted by an 80-column display, in the colors of your choice, with your own custom startup message? To run routinely at 2 MHz (double speed) without having to slow down for disk and printer operations? This and much, much more is possible with ADOS-3, our CoCo 3 adaptation of the acclaimed original ADOS, which shares the original's virtual 100% compatibility with commercial software. After customizing ADOS-3 using the provided configuring utility, you can have it burned into an EPROM that plugs into the Disk BASIC ROM socket, or just use it in RAM as a disk utility. (EPROM + burning will cost \$15-20; we provide information concerning how you can have this done.) Supports double-sided drives (35, 40, or 80 tracks). FAST and SLOW commands, auto line number prompts, RUNM command, keystroke macros, arrow-key scroll through BASIC programs, auto-edit of error line, and many more valuable features.

"I cannot imagine the CoCo 3 without ADOS-3;

#### THE PEEPER

ML program tracer that multitasks with the target program. An excellent learning tool for the ML novice; an invaluable debugging aid for the expert, CoCo 1, 2, or 3 compatible. Disk...\$23.95 Assembler source listing...Add \$3.00

MONITOR CABLES for CoCo 3 Magnavox 8CM515/8CM505/8CM643 . . . \$19.95 Sony KV131

.95 Sony KV1311CR . . . \$29.95



Looking for "The Answer"?

Gain access to the vast warehouse of information stored in your "non-conscious" mind through your computer keyboard.

There are mini-programs or circuits in everyone's "nonconscious" mind which will enable them to accomplish remarkable things. In order to utilize these mini-programs, a bridge of communication must be established between the conscious and the "non-conscious" parts of the mind. Six years of research and development have resulted in a proven aid for establishing this bridge.

"The Answer" is a software package which aids you in communicating with your "non-conscious" mind to solve questions and difficult problems in a question/answer format. It utilizes graphics and optional user-programmable subliminal messages to strengthen the communication bridge.

Ask your questions...seek the answers...EXTERNALIZE THE RESULTS via automatic disk-stored record and optional print-out.

# Order now for only \$29.95 (+ s3.00 s/H) No coo's.

"Turn on your computer and turn on the power of your mind!"

Hand Card VISA"

CALL (317) 962-6644 TO ORDER Alpha - Biotechnologies, Inc. P.O. Box 2203 • Richmond, IN 47375



```
ØØ
1410 DATA &HIØ, &HIE, &HØØ, &HØØ, &H
ØØ
1420 DATA &H18, &H10, &H10, &H10, &H
ØØ
1430 DATA &HIE, &HØ2, &HØØ, &HØØ, &H
ØØ
1440' P = 10
1450 DATA -11,-11,-11,-11,-11
146Ø DATA &H18, &H18, &H1Ø, &HØØ, &H
ØØ
147Ø DATA &HIC, &HØC, &HØØ, &HØØ, &H
ØØ
1480 DATA &H08, &H18, &H18, &H00, &H
ØØ
149Ø DATA &H18, &H1C, &HØØ, &HØØ, &H
30
1500 DATA &H18, &H18, &H08, &H00, &H
3Ø
151Ø DATA &HØC, &HIC, &HØØ, &HØØ, &H
ØØ
1520 DATA &HIØ, &H18, &H18, &HØØ, &H
153Ø DATA &HIC, &HI8, &HØØ, &HØØ, &H
1540 ' N = 11
155Ø DATA -12, -12, -12, -12, -12
156Ø DATA &HØ8, &HØ8, &H18, &H1Ø, &H
ØØ
157Ø DATA &H18, &HØE, &HØØ, &HØØ, &H
øø
1580 DATA &HØ8, &H18, &H10, &H10, &H
ØØ
159Ø DATA &HIC, &HØ6, &HØØ, &HØØ, &H
ØØ
1600 DATA &HIØ, &HIØ, &HI8, &HØ8, &H
ØØ
161Ø DATA &HØE, &H18, &HØØ, &HØØ, &H
ØØ
1620 DATA &H10, &H18, &H08, &H08, &H
ØØ
163Ø DATA &HØ6, &HIC, &HØØ, &HØØ, &H
ØØ
1640 ' END = 12
165Ø DATA -13, -13, -13, -13, -13
166Ø '
167Ø '=========
168Ø '
169Ø ' FILL CP() WITH DATA
1700 FOR ZI = 0 TO 479: CP(ZI)
 = \emptyset: NEXT
171\emptyset ZI = \emptyset
172Ø RESTORE
173Ø READ A1, A2, A3, A4, A5
174\emptyset IF Al < \emptyset THEN ZI = ( - Al
- 1 ) * 4Ø: IF ZI <> 48Ø THEN GO
TO 173Ø ELSE
                        GOTO 181Ø
175 \emptyset CP(ZI) = A1: CP(ZI + 1)
= A2: CP(ZI + 2) = A3
176\emptyset CP(ZI + 3) = A4: CP(ZI +
```

4) = A51770 ZI = ZI + 5 178Ø GOTO 173Ø 1790 !----1800 ' NOW HAVE DATA STORED FOR FAST ACCESS - START PROGRAM 1810 NP = 12 182Ø HCLS 183Ø FOR ZI = Ø TO 11: ZJ = Ø: H COLOR ZI + 3, BK: GOSUB 225Ø: HC OLOR PN, BK: NEXT 184Ø ZI = Ø: HCOLOR HL, BK: GOSU B 3Ø2Ø: HCOLOR PN, BK 1850 I = 0 $186\emptyset$  FOR  $ZK = \emptyset$  TO 11: J(ZK) = Ø: NEXT 187Ø GOSUB 239Ø 1880  $X = \emptyset$ :  $Y = \emptyset$ : HCOLOR HL, BK : GOSUB 2460: HCOLOR PN, BK 1890 '-----1900 ' READ KEYBOARD AND TAKE AC TION 1910 ZA\$ = INKEY\$: IF ZA\$ = "" T HEN GOTO 1910 192Ø IF ZA\$ <> CHR\$(13) THEN G OTO 197Ø 1930 IF I = 4 THEN GOTO 2100 $194\emptyset J(I) = J(I) + 1: IF J($ I ) > NO(I) THEN  $J(I) = \emptyset$ 1950 HCOLOR I + 3, BK: ZI = I: ZJ = J(I): GOSUB 225Ø: HCOLOR P N, BK 196Ø GOTO 21ØØ 197Ø IF ZA\$ <> " " THEN GOTO 2Ø3 198Ø ZI = I: HCOLOR BK, BK: GOSU B 3020: HCOLOR PN, BK 1990 I = I + 1: IF I > 11 THEN I = Ø  $2\emptyset\emptyset\emptyset$  IF US(I) =  $\emptyset$  THEN GOTO 19 9Ø 2010 HCOLOR HL, BK: ZI = I: GOSU B 3Ø2Ø: HCOLOR PN, BK 2Ø2Ø GOTO 2Ø8Ø  $2\emptyset 3\emptyset$  IF ( ZA\$ = CHR\$( 8 ) OR ZA\$ = CHR\$(9) OR ZA\$ = CHR\$( $1\emptyset$ ) OR ZA\$ =CHR\$ ( 94 ) ) THEN GOSUB 2460 ELSE GOTO 2100  $2\emptyset 4\emptyset$  IF ZA\$ = CHR\$(8) THEN X = X - 1: IF  $X < \emptyset$  THEN  $X = (6\emptyset)$ SZ ) - 1: GOTO 2080 ELSE GOTO 2 Ø8Ø  $2\emptyset 5\emptyset$  IF ZA\$ = CHR\$(9) THEN X = X + 1: IF X > (60 / SZ) - 1 THEN  $X = \emptyset$ : GOTO 2080 ELSE G ОТО 2080  $2\emptyset6\emptyset$  IF ZA\$ = CHR\$(  $1\emptyset$  ) THEN Y = Y + 1: IF Y > SZ - 1 THEN Y = ELSE GOTO 2 Ø: GOTO 2Ø8Ø Ø8Ø  $2\emptyset 7\emptyset Y = Y - 1$ : IF  $Y < \emptyset$  THEN Y = SZ - 1: GOTO 2Ø8Ø ELSE GOTO 2Ø

8Ø 2Ø8Ø HCOLOR HL, BK: GOSUB 246Ø: HCOLOR PN, BK 2Ø9Ø GOTO 217Ø 2100 IF ZA\$ <> "I" THEN GOTO 216 Ø 211Ø GOSUB 264Ø 212Ø IF NP <> Ø THEN GOTO 217Ø 213Ø FOR ZI = 1 TO 1Ø: PALETTE Ø 9: PALETTE 1,Ø: PALETTE Ø,Ø: P NEXT ZI ALETTE 1,9: 214Ø HPRINT ( 8, 24 ), "PRESS AN Y KEY TO RESTART" 215Ø ZA\$ = INKEY\$: IF ZA\$ = "" T HEN GOTO 2150 ELSE GOTO 490 216Ø IF ZA\$ = "D" THEN GOSUB 285 Ø 217Ø GOTO 191Ø 218Ø '===== 219Ø ' SUBROUTINE TO CLEAR 5 BY 5 MATRIX 2200 ZX = (ZI - INT(ZI / 4) \*4) \* 56 + 64: ZY = INT((ZI)) \* 36 + 84 4) 221Ø HLINE ( ZX, ZY ) - ( ZX + 3 9, ZY + 29 ), PRESET, BF 222Ø RETURN 223Ø '== TAMATCH IN (THE SOFTWARE HOUSE HAS A NEW NAME) INC. DS/DD DISKS \$45/100 10/\$4.95 IPPY DISKS 10/\$7.95 FI (FACTORY PUNCHED - USE BOTH SIDES) 10/\$9.95 SENTINEL COLOR DISKS DS/DD (10 ASSORTED COLORS IN CLEAR PLASTIC GIFT BOX) ALL DISKS CERT. ERROR FREE. W/SLEEVES, LABELS, W.P. 3.5' DISKS DS/DD 10/\$15.95 \$15.95/5M \$5.00/M MAILING LABELS, PIN FEED FILE CARDS 3 X 5 '' \$9.95/1000 \$3.50/250 23 \$3.95/200 \$8.95/500 POST CARDS 4 X 6 PRINTER RIBBONS 12/\$22.00 \$2.00 EA. GEMINI 10/X/SG BLACK COLORS R-BR-BLU-GRN-PUR \$2.50 EA. 5/\$11.00 R.S. DMP 110 BLACK \$4.95 EA. \$6.95 EA. R.S. DMP 130 BLACK 3/\$22.00 \$7.95 EA. COLORS RED-BLU-GRN \$7.95 EA. STAR NL/NX10 BLACK \$5.95 EA. STAR NX1900 BLACK ALL ITEMS 100% GUARANTEED ADD \$2.50 S/H IN USA. CANADA ADD \$3.50 + \$1.00/LB. MICHIGAN RESIDENTS ADD 4% SALES TAX SEND CHECK-MONEY ORDER PAYABLE TO: DATAMATCH, INC 9020 HEMINGWAY, REDFORD, MI 49239 VISA (313) 937-1313 MIN. CHARGE ORDER \$20.09 SEND CARD # & EXP. DATE 

224Ø ' SUBROUTINE TO WRITE PENTO MINO TO LEGEND AREA 225Ø GOSUB 22ØØ  $226\emptyset ZK = ZI * 4\emptyset + ZJ * 5$  $227\emptyset$  FOR  $ZQ = \emptyset$  TO 4  $228\emptyset ZA = CP(ZK + ZQ)$  $229\emptyset$  ZM = 16  $23\emptyset\emptyset$  FOR  $ZP = \emptyset$  TO 4 231Ø IF ( ZA AND ZM ) <> Ø THEN HLINE (ZX + ZP \* 8, ZY + ZQ \* 6) - (ZX + ZP \*8 + 7, ZY + ZQ \* 6 + 5), PSET, BF  $232\emptyset ZM = ZM / 2$ 233Ø NEXT 234Ø NEXT 235Ø HSET ( ZX + 4, ZY + 3 ) 236Ø RETURN 237Ø '=== 2380 ' SUBROUTINE TO DRAW MAIN M ATRIX  $239\emptyset$  IF SZ = 3 THEN ST =  $8\emptyset$  ELSE IF SZ = 4 THEN ST = 100 ELSE IF ST = 5 THEN ST = 112 ELSE ST =  $12\emptyset$  $24\emptyset\emptyset$  ZI =  $6\emptyset$  / SZ  $241\emptyset$  FOR  $ZJ = \emptyset$  TO ZI: HLINE ( S



"EZWRITER" does professional-quality letters quickly and easily. "EZWRITER" will automatically set the margins & characters per line, indent paragraphs, put your heading/greeting/ closing in the right places, and even center the letter on the page! Just type your message and watch your DWP or DMP print a perfect letter!!! Handles 1 - 4 page letters, mailing lists, and labels. It will make it possible for you to send any number of copies with a salutation for each recipient !! Perfect for personal correspondence, for letters to club members, or for direct mail advertising. "EZWRITER" is by far our #1 Best Seller, and it's no wonder; it's the absolutely simplest letter writing system available for the CoCo! Still only \$19.95 plus \$1.50 S/H for either disk or cassette. GREAT on the CoCo 3 but will run on any CoCo with 32k ECB.

E.Z. FRIENDLY SOFTWARE 118 CORLIES AVE. • POUGHKEEPSIE, NY 12601 • (914) 485-8150 (Add \$1.50 s/h to all orders. NY residents add state sales tax.)

T + ZJ \* 8, 24) - (ST + ZJ \* 824 + SZ \* 6), PSET: NEXT 242Ø FOR ZJ = Ø TO SZ: HLINE ( S T, ZJ \* 6 + 24 ) - ( ST + ZI \* 8 ZJ \* 6 + 24), PSET: NEXT 243Ø RETURN 2450 ' SUBROUTINE TO HIGHLIGHT O R UNHIGHLIGHT CURRENT POSITION 246Ø HLINE ( ST + X \* 8, Y \* 6 + 24) - (ST + X \* 8 + 8, Y \* 6 + 24 + 6 ), PSET, B 247Ø RETURN 249Ø ' SUBROUTINE TO TEST FIT IN MAIN MATRIX - RETURNS Ø IF FIT, <> Ø IF NOT 2500 FOR ZY = Y TO Y + 4251Ø IF ZY > SZ - 1 THEN ZE ( ZY -Y) = &H1F: GOTO 256Ø  $252\emptyset$  ZE( ZY - Y ) =  $\emptyset$ : ZM = 16:  $ZA = \emptyset$  $253\emptyset$  FOR ZX = X TO X + 4: IF ZX>= SX THEN ZA = ZA + ZM ELSE IF MM( ZY \* SX + ZX ) <> -1 THEN ZA = ZA + ZM $254\emptyset$  ZM = ZM / 2: NEXT ZX  $255\emptyset ZE(ZY - Y) = ZA$ 256Ø NEXT ZY 257Ø ZS = Ø  $258\emptyset$  FOR ZI =  $\emptyset$  TO 4  $259\emptyset$  ZS = ZS + ( ZE( ZI ) AND CP  $(I * 4\emptyset + J(I) * 5 + ZI))$ 2600 NEXT ZI 261Ø RETURN 262Ø '=========== \_\_\_\_\_\_ \_\_\_\_\_ 263Ø ' SUBROUTINE TO INSERT PENT OMINO IN MAIN MATRIX, DELETE FRO M AVAILABLE 264Ø GOSUB 25ØØ: IF ZS <> Ø THEN GOTO 282Ø 265Ø ZI = I: GOSUB 22ØØ 266Ø US( I ) = Ø 267Ø HLINE ( X \* 8 + ST, Y \* 6 + 24) - (X \* 8 + ST + 8, Y \* 6 + 24 + 6), PSET, B  $268\emptyset$  FOR  $ZY = \emptyset$  TO 4  $269\emptyset$  ZM = 16 2700 ZA = CP (I \* 40 + J(I) \* 5 + ZY)  $271\emptyset$  FOR  $ZX = \emptyset$  TO 4 272Ø IF ( ZA AND ZM ) <> Ø THEN HPAINT((X + ZX) \* 8 + ST + 4,+ 24 + 3 ), (Y + ZY) \* 6I + 3, PN: MM((Y + ZY) \* SX

+ X + ZX ) = I \* 8 + J(I) $273\emptyset ZM = ZM / 2$ 274Ø NEXT ZX 275Ø NEXT ZY 276Ø ZI = I: HCOLOR BK, BK: GOSU B 3020: HCOLOR PN, BK  $277\emptyset$  NP = NP - 1: IF NP =  $\emptyset$  THEN GOTO 282Ø 2780 I = I + 1: IF I > 11 THEN I = Ø 279Ø IF US(I) = Ø THEN GOTO 27 3Ø 2800 HCOLOR HL, BK: ZI = I: GOSU 3 3020: HCOLOR PN, BK 281Ø HCOLOR HL, BK: HLINE ( X \* 3 + ST, Y \* 6 + 24) - (X \* 8 +ST + 8, Y \* 6 + 24 + 6 ), PSET, B: HCOLOR PN, BK 282Ø RETURN \_\_\_\_\_\_ \*\*\*\*\*\* 284Ø ' SUBROUTINE TO DELETE PENT OMINO FROM MAIN MATRIX, RESTORE IN AVAILABLE 2850 ZB = MM(Y \* SX + X)2860 IF ZB = -1 THEN GOTO 2990287Ø ZI = INT( ZB / 8 ): ZJ = ZB - ZI \* 8: HCOLOR ZI + 3, BK: GO SUB 225Ø: HCOLOR PN, B K 2880 US(ZI) = 1 2890 NP = NP + 1 29ØØ FOR ZK = Ø TO 59 291Ø IF MM( ZK ) <> ZB THEN GOTO 298Ø 2920 MM(ZK) = -1 $293\emptyset ZX = (ZK - INT(ZK / SX))$ \* SX ) \* 8 + ST + 1  $294\emptyset ZY = INT(ZK / SX) * 6 + 2$ 4 + 1295Ø HCOLOR BK, BK 296Ø HLINE ( ZX, ZY ) - ( ZX + 6 ZY + 4), PSET, BF 297Ø HCOLOR PN, BK 298Ø NEXT ZK 299Ø RETURN 3ØØØ '======== 3010 ' SUBROUTINE TO UNDERLINE A CTIVE PENTOMINO  $3\emptyset 2\emptyset ZX = (ZI - INT(ZI / 4) *$ 4) \* 56 + 56: ZY = INT(ZI / 4) \* 36 + 117 3Ø3Ø HLINE ( ZX, ZY ) - ( ZX + 3 9, ZY ), PSET 3Ø4Ø RETURN 6

# TOM "SANTA" DYKEMA'S SPECIAL FOR GOOD LITTLE BOYS & GIRLS!

Get 76 disks or tapes full of over 760 quality programs. Here's what you will receive:

Over 380 Utility/Home Application programs, including word processors, spreadsheets, disk utilities, business software, electronic and machine language series, education programs for kids, plus much more!

★ Over 300 exciting games including Battle Tank, Mrs. PAC, Star Trek, Flight Simulator, Wizard, Football, Moon Rover, Plus Much More! MANY Machine Language!

★ Over 50 adventures, including Dungeon Master, Genesis, Hostage, Rambo, Dracula, plus 32K graphic adventures!

> U.S.A. PHONE ORDERS: WE PAY NEXT DAY SHIPPING!

> > REG. \$60800

\$19900



Individual Issues Sell For \$800 Each or \$60800 For All 76. We Slashed the Price To Only \$199!



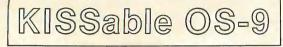
RAINBOW

- + Includes Documentation.
- \* Available For COCO 1, 2, and 3.
- ★ We Pay Shipping
- + Personal Checks Welcomed.
- ★ Please Specify Tape or Disk.

Holiday Bonus: Order This month and receive a **FREE 6 Month Subscription!** 

For Naughty Boys and Girls See Page 115.

T&D SUBSCRIPTION SOFTWARE • 2490 MILES STANDISH DR. • HOLLAND, MI 49424 • (616) 399-9648



OS-9 Level II

# evel II

# **Better Tools Are Here!**

#### By Dale L. Puckett Rainbow Contributing Editor

Things are really getting exciting as we approach the new year. In fact, I can't keep up with all the improvements and additions to OS-9. As we wrap up the year, let's look back at a few of the recent accomplishments of the hacker community — especially the fine OS-9 Level II improvements made by Ron Lammardo, Kent Meyers, Kevin Darling and other hard chargers in the OS-9 Users Group.

Lammardo released ShellPlus 2.0 in late August; his enhancements move us closer to UNIX. Additionally, Kent Meyers released an ipatch file that fixed a few unresolved bugs in GShell+. While I was busy installing the new system modules from the guys in the OS-9 Users Group, Bill Brady sent me the Beta version of WizPro. This program gets better every time I see it. Speaking of communications programs ... Merle Kemmerly has been working on a new package named TelStar. He's been posting updates several times a week on RAINBOW's Delphi OS-9 Online SIG.

I also heard from Brian Wright, who called to answer a challenge I issued nearly two years ago when I asked

Dale L: Puckett, a freelance writer and programmer, serves as director-at-large of the OS-9 Users Group and is a member of the Computer Press Association. His username on Delphi is DALEP: on packet-radio, K0HYD @ N4QQ; on GEnie, D.PUCKETT2; and on CIS, 71446,736. readers why OS-9 had no *Think Tank*. Wright sent me his version through Delphi Mail. If this trend keeps up, we'll all have the application and system software we need to put our CoCo 3, OS-9 Level II systems to work.

#### GShell+ News

You'll find the following three ipatch files in Kent Meyers' archive file:

- \* GShell24a.ipc
- \* SCfkd.wp.ipc for Kevin Darling's modified SCF

\* SCfstd.wp.ipc — for the standard version of SCF

To install these patches, run the ipatch utility, which is available on RAINBOW'S Delphi OS-9 Online SIG as well as the OS-9 SIGs on CompuServe and GEnie. Apply GShe1124a.ipc to GShell+ Version 1.24. While the patches clean up a few unresolved bugs, GShell+ will operate the same after it is patched.

Apply the files SCFkd.wp.ipc and SCFstd.wp.ipc to Kevin Darling's SCF and the standard SCF, respectively. They fix a disappearing-window problem that limits the usefulness of *Shell*+Version 2.0's no-block feature. As with *GShell*+ itself, you must make the SCF patches in the original GSHELL.AR package before you install these patches.

Kent Meyers also passed along a few optional modifications that can be added to *GShell*+ Version 1.24 or 1.24a. For example, you may want to return to the white (PRN #0) border on the *GShell*+ windows. Personally, I like the black borders Kent used in this version, but to each his own. The following are the patch locations:

Location	Now	New
\$016C	\$02	\$00
\$2939	\$02	\$00

If you would like to change *GShell*'s standard white-on-blue overlay window to blue-on-white, use the following patch:

Location	Now	New
218F	\$6E	\$6C
\$2192	\$6C	\$6E
\$218D	\$01	\$02 or \$03 (Fore-
		ground Palette
		Register)

If you would like *GShell*+ to start up in an 80-column window rather than the standard 40-column window, install this patch:

Location	Now	New
3547	\$06	\$07 for 80 col-
		umns \$08 for 16 colors

#### ShellPlus Version 2.0

Kent Meyers really started something when he released *Shell*+ Version 1.0 early this year. It wasn't long before Kevin Darling and Ron Lammardo jumped on the bandwagon and Release 1.1 was born. During the summer, Ron kept hacking; and just prior to my writing this, Version 2.0 was born. Lammardo's improvements read like the who's who in a UNIX shell:

• Current date/time is displayed when a shell starts

• Current date/time can be used in a shell prompt

• Memory scripts have been added

Shell now has variables (VAR.#, %#, %\*, VAR.?, V, -V)

• Path= and Pause commands have been added

• Shell now has If/ Then/ Else/ Endif/ Fi/ Clrif statements, Goto/ Onerr Goto and \*

• Wildcards may be used

• Path redirection (Z=, R=) has been added

• Security has been improved with removal except for User 0

- Logging (L/-L) has been added
- Shell Subs (%%#) have been added
- User start-up execution is possible
- Several bugs have been fixed

Some of the enhancements in Shell+ were inspired by other utilities, most notably, GoTo by Kevin Darling, GPere and NoBlock by Kent Meyers, Wildcards by S. Turner, and Logging by Carl Kreider. I don't have room to detail all the ShellPlus Version 2.0 enhancements here, but I'll try to spotlight many of the important features.

#### What is No-Block?

Do you remember trying to send a message to a partner working on another terminal? When you typed echo whats new /t2 from Term, your message would wait around until the other shell received keyboard input. While it was waiting, Term (and you) would be hung up. The other shell was doing a read call and this blocked out any other input.

ShellPlus Version 2.0 runs in noblock mode. It solves the hang-up problem by putting itself to sleep while waiting for keyboard input. This lets other input get through. However, if you don't like this mode, the no-block feature can be turned off by running a modpatch file named Noblock. off.scr and then saving the shell. Additionally, it can be turned back on by running another modpatch file.

Scripts in your current execution directory, a favorite *Shell*+ feature, remain in Version 2.0 and memory scripts have been added. The shell now searches your memory, current execution directory and current data directory in that order.

Here's a sample script called FSM that opens a VDG screen on Window  $\checkmark \omega G$ and runs *Flight Simulator*. When you exit FS, the script changes the VDG screen on Device  $\checkmark \omega G$  back to a window in the following manner:

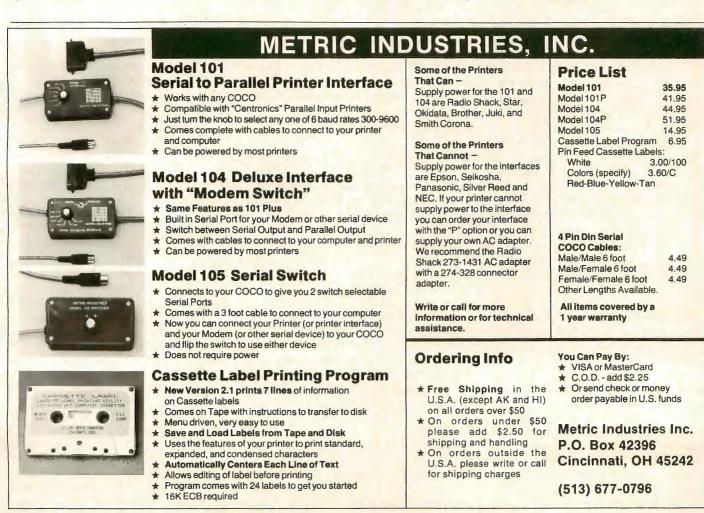
\* FSM - Procedure Command File stored in CMDS to start FS xmode /w6 type=1; display c>/w6 chd /dd/games/fs

fs <>>>/w6; xmode /w6 type=80&

In the Shell+ prompt, an open parenthesis, '(', will display the current date and a closed parenthesis, ')', will show the current time. For example, p=) [ $\mathbb{P}$ ]: will print a prompt like "18:30:14 [Term]:" on your screen.

Version 2.0 of *Shell*+ makes it easy to start up new shells with custom prompts. You just pass them as parameters. For example, to start a shell on Device  $\wedge \omega 4$  and alter the prompt, you could type the following:

shell p=059/@? i=/w4&



The prompt for the new shell running in Window Device  $\wedge \omega 4$  would look like "OS9/W4?"

#### **Redirecting Paths in Shell Scripts**

The statement z=path may now be used in a shell script when you want to change your current data directory or path, or change a variable that you want to live after the shell script ends. In addition, you can use r=[redirect chars]*path* to redirect a specified path to the standard input. A few examples follow:

Command line:	Description:
r=>/w	Redirects output
	path to next win- dow
r=<>>>/w	Redirects standard
	input, output and
	error path to next window
r= <td></td>	
script	Redirects standard input path from h0/shellscript

If the last line in the file <ho/ shellscript is i+/1, the shell script will end with all settings preserved.

#### What Can Memory Scripts Do for Me?

If you are running on a floppy diskbased system, the question — where did I put that shell script? — is probably too familiar. To make your life easier, Shell+ now allows a data module (either resident in memory or stored in an execution directory file) to be executed as if it were a text file containing a shell script. Therefore, you can convert all your favorite shell scripts to data modules, pack them into a single file and load them into memory at start-up. After you do this, you will have access to all those shell scripts without accessing your floppy disk drive. Since shell scripts are generally small, you will be able to merge plenty of them into an 8K block.

#### Logging and Variables

When you turn on the logging feature of Shell+ Version 2.0, every noncomment line is written to a log file named /dd/log/uxxx. The xxx represents the last three digits of your User ID, prefixed by the date and time you processed the line. You can turn logging on permanently with a modpatch script included with the Shell+ upgrade.

With Shell+, you can now use up to 10 shell variables. They live as long as the shell is running and can be used in command lines. To load variables, type var .1 or var="yourdata". The first code takes up to 80 characters from the standard input path. The second loads the data between two quote characters.

The following is a sample shell script that you could use to call the OS-9 assembler. You would then supply the input when you execute the shellscript.

```
* Comp - generic assembler call
file
prompt Program to ASM :
var.0
var.3="/dd/output"
t
asm #16k %0 L D=/dd/asm/obj/%0 >-
%3
errchk <%3
unload %0
load /dd/asm/obj/%0
```

When you run this script, you should see something like this:

Program to ASM ? testprog (User types this line) asm #16k testprog L D=/d/asm/ obj/testprog >/dd/output errchk </dd/output unload testprog load /dd/asm/obj/testprog

Shell+ maintains two sets of variables — user variables, which you can set and examine, and shell sub variables, which can only be set by a shell sub. The following example shows how you can use shell sub variables to display the current month:

echo The current month is %%0

Perhaps you would like to run a particular program in a specific month. To do so, enter the following:

If %%0=July	
Then	
(action line goes here)	
Endif	

Shell variables can also be incremented or decremented by one with the Inc.# / Dec.# statements. Additionally, a new Pause statement lets you display a message and then wait for a key press or mouse click (e.g., "pause 'Press any key when ready").

#### Wildcards

Shell+ expands wildcards after variables but before any other line checking. If you want to expand your wildcards, you must type a colon, ':', as the first character on your line. However, if you want *Shell*+ to expand wildcards permanently, you can run the modpatch script, Wild.on.scr, and save the shell. *Shell*+ recognizes the following wildcards:

Wildcard	Description
*	Match any string of
	characters
?	Match any single char-
	acter
[a-z]	Match a single charac-
	ter in the range within
	brackets

Now let's look at some examples that use wildcards with Fstat. (Note: At least one space must follow any wildcard. For this reason, Fstat \*! will not work while Fstat \*! will.)

Fstat *	Runs Fstat on every file in the current data
Dir Fstat	
[c-g]*	Runs Fstat on every file beginning with c through g
Fstat she*	Runs Fstat on every file starting with she
Fstat * .a	Runs Fstat on files ending with .a

#### **Condition Testing**

The If/ Then/ Else/ Endif/ Fi/ Clrif statements are now built into Shell+ Version 2.0. Therefore, you can check the following conditions in your shell scripts:

If-Y	Read one character
	from standard input
	(Y = true, N = false)
If -F < <i>file</i> >	True if file exists and is
	a file
If -R < <i>file</i> >	True if file exists and is
	readable
IF-W <file></file>	True if file exists and is
	writable
IF -E < <i>file</i> >	True if file exists in
	execution directory
If -D < <i>file</i> >	True if file exists and is
	a directory

The following operators may also be used:

=	True if left side is equal to right side
/	True if left side is less
-	
	than right side
>	True if left side is
	greater than right side
<= or =<	True if left side is less
	than or equal to right
	side

>= or =>

#### True if left side is greater than or equal to right side

You may use the plus symbol (+) to right-justify and zero-fill when you need accurate numeric checks:

if 09<010 false if 09>010 true if +09<010 true if +09>010 false

When a condition is true, the lines that follow it are processed until an optional Else statement is encountered. If statements can be nested up to 255 deep. The word Then is optional and is ignored when present.

By using the new Shell+ Path= command, you can tell the shell to search alternate directories when it cannot find a file in your current execution directory. If you have only floppy disk drives and your space is limited, you will find this command useful because it will let you spread your commands across two or more disks. These paths are retained when you fork a sub shell.

A useful shell script is probably the best way to demonstrate the power of Shell+ Version 2.0. OS-9 Level II window control is something we would all like to simplify, and the following sample script (shown in Figure 1) from Steve Clark may help. The script sets up several different window types. Some work in the current screen; others create new windows. It allows multiple results by nesting the If/Then statements and using only one Endif. It uses Fred Sawtelle's WMode utility. It works best — and faster — if you keep echo, display, and prompt modules in memory.

That's a look at the high points of Shell+ Version 2.0. Be sure to get a copy from your favorite online data library. You'll discover many additionally pleasant surprises when you do.

#### A Patch to Improve XED

I received an answer to an earlier challenge and several additional tidbits from Brian C. White of Esterhazy, Saskatchewan. White's answer to my two-year-old challenge for an OS-9 *Think Tank* came via Delphi Mail this month.

White not only has a *ThinkTank* for OS-9, he wrote it. White explained, "I have no knowledge of an outline proc-

essor in any way resembling what you described in that column. I have never seen *Think Tank*, nor have I met anyone else who has. My knowledge of what the program should do came from your article."

White calls his outliner program Think Pot. Written in assembly language, it can handle outlines up to six levels deep. It is about 5K long and makes extensive use of OS-9 Level II's overlay windows. White is definitely on the right track.

Presently, *Think Pot* has commands for cutting and placing headlines, changing the data directory, making a hardcopy to a printer and creating a disk file (the whole outline or only those items under the headline selected). You can also load outline files from your disk and call an OS-9 shell to use other tools while running *Think Pot*.

You can find out how to run *Think-Pot* by pressing the question mark key. Unfortunately, White does not let you know this in his opening screen. However, once you discover the trick, you can learn everything you need to know with a single keystroke.

# NEW FOR OS-9<sup>™</sup>: FORTH09 ™

#### from D. P. JOHNSON

**FORTH09** is a FORTH-83 Standard implementation specially taylored for OS-9. Includes the double number extension word set, system extension word set, complete forth 6809 assembler and more. Programs written in forth can instantly be saved as compact executable machine language modules. The FORTH09 system runs on any level I or level II OS-9 (6809) machine with at least 32k of available memory and one disk drive. Saved Forth09 application code is romable, reentrant and fully position independent, requiring as little as 3k for a small program. Where maximum speed is required the user can force small code words to be automatically compiled as in line code rather than subroutines. Supplied with complete printed documentation. **\$150.00** (+ \$3 S&H) Specify disk format if other than CoCo OS-9 format desired.

#### Other OS-9 SOFTWARE from D. P. JOHNSON

L1 UTILITY PAK - Contains 40 useful utilities that run under both level I and II OS-9. Included are a complete set of "wild card" file handling utilities, a disassembler, a disk sector editor, and the MacGen command language compiler. MacGen will allow you to generate many useful command macros in minutes, much more useful than procedure files. Macro source is included for a macro to implement an archival backup type function. \$49.95

L2 UTILITY PAK - Contains a Level II "printerr" function that also shows the pathname being searched for when "not found" or permission type errors occur. Also contains level II software ram disk driver. Ten other utilities included, some useful for level I also . \$39.95 L1+L2 COMBINATION PAK both of above together for \$75.00

SDISK - Standard disk driver module replacement allows full use of 40 or 80 track double sided drives with OS-9 Level I. Full compatibility with CoCo 35 track format and access all other OS-9 non-CoCo formats. Easy installation. **\$29.95** 

SDISK+BOOTFIX - As above plus boot directly from a double sided diskette. \$35.95

SDISK3 - Level II version of SDISK driver. Same features as level I (except bootfix not required to boot from double sided). \$29.95

PC-XFER UTILITIES - Programs to format and transfer files to/from MS-DOS<sup>tm</sup> diskettes on CoCo under OS-9. (Requires either SDISK or SDISK3 to run depending on which level of OS-9 you are using) **\$45.00** 

MSF - MS-DOS disk format file manager. More complete file transfer capabilities for level II only. (Requires SDISK3 to operate).

Now supports 720K 5-1/4" and 3-1/2" MS-DOS Formats. \$45.00 MSF+SDISK3 together \$65.00

All diskettes are in CoCo OS-9 format unless otherwise requested; other OS-9 formats can be supplied for \$2.00 additional charge. All orders must be prepaid or COD, VISA/MC accepted, add \$1.75 S&H for first software item, + .25 for each additional item, additional charge for COD.

D. P. Johnson, 7655 S.W. Cedarcrest St., Portland, OR 97223 (503) 244-8152 (For best service call between 9-11 AM Pacific Time, Mon.-Fri.)

OS-9 is a trademark of Microware and Motorola Inc., MS-DOS is a trademark of Microsoft, Inc., FORTH09 is a trademark of D. P. Johnson

White's metaphor for *Think Pot* is a series of file folders. The title of your outline appears in the "tab" of the large file folder. When you press the right arrow key to move to a subtopic under one of your headlines, the program opens another file folder a bit smaller than the original. It doesn't take long for the idea to grow on you.

I hope White will make use of the *WindInt* environment to add the standard menu techniques demonstrated during the last half-dozen columns. He also needs to add the ability to enter and link a complete text document to a headline. Once he does, he'll find himself hot on the heels of a hit program.

But first, White has a problem. He needs a publisher. Is anyone reading?

White had first planned to market his program through Tandy, but it has no current plan to market this type of program. If I were a software distributor, I would cut a deal with White. (Enough said?) In the meantime, White agreed to pass along some patches and assembly language source code that will help XEd users.

"I have patched the XEd screen editor by Eric Dokken to enhance its performance on the CoCo 3," White said. "First, I modified the XCodes module so that it automatically configures itself to any size window — not just 80-by-24. I also set it up to use the built-in OS-9 text commands and increase its speed."

Because some text commands will not work on a VDG device, White's version of XEd will not run on a VDG screen. White's modified version no longer scans the keyboard with GetStt calls. With this patch, XEd no longer uses system time while waiting for a key to be pressed; this change is a real plus in a multitasking environment. Unfortunately, with this modification, the cursor blink feature no longer works. Delete those codes from the XCodes module.

The following is the *XEd* modpatch listing:

```
l xed
c 1798 17 12
c 1799 07 12
c 179A F9 12
v
```

After you make this patch, change the cursor on/off codes in the XCodes source file as follows:

curon	fcb 0	cursor on
curoff	fcb Ø	cursor off

```
*wct1
echo Pick one of the following:
echo 1 Graphics 640x192 (black on white 4 color)
echo 2 Graphics 329x192 (16 color)
echo 3 Text Window
echo 4 Over and Under W4 W5
echo 5 Graphics 640x192 (white on black 4 color)
prompt Choose:
var.Ø
1f %Ø=1
    display 1b 24 1b 29 7 9 9 59 18 2 9 9 1b 3a c8 91
    display 1b 21 </1 >/1
else
1f %0=2
    display 1b 24 1b 29 8 9 9 28 18 9 1 9 1b 3a c8 92
    display 1b 21 </1 >/1
else
1f %Ø=3
    display 1b 24
    display 1b 29 2 9 9 59 18 9 2 3 1b 31 2 9 >/1
else
if %9=4
    wmode /w4 col=50 row=d wnd=4 val=1 sty=2 cpx=0 cpy=0 fgc=0 bgc=2 bdc=3
    wmode /w5 col=50 row=a wnd=5 val=1 sty=ff cpx=0 cpy=e fgc=0 bgc=2 bdc=3
    iniz /w4
    shell 1=/w4&
    echo Go to w4 and start a shell for w5
else
1f %9=5
    display 1b 24 1b 29 7 9 9 59 18 9 2 2 1b 3a c8 91
    display 1b 21 </1 >/1
endif
clrif
```

**Figure 1** 

```
* - a YModem Batch standard for OS-9
BLOCK Ø
BYTE 1
 -- SOH (Ø1) for 128 byte block
 -- or STX (Ø2) for 1Ø24 byte block
BYTE 2 - Ø
BYTE 3 - SFF
 BYTE 4 + n -- null terminated filename (no pathlist)
OPTIONAL FIELDS start here -- these fields should be set
   to NULL if not used.
 file size -- variable length decimal number terminated
   with $20.
 OS-9 Modification Date (five bytes) -- followed by $20.
    Byte 1 : YEAR
    Byte 2 : MONTH
    Byte 3 : DAY
    Byte 4 : HOUR
    Byte 5 : MINUTES -- followed by $20
  File attributes - FD.ATT -- followed by $20.
  Serial Number -- set to NULL followed by $20 reserve for
 Owner -- FD.OWN -- two bytes long
    Byte 1 : msb
    Byte 2 : 1sb followed by $20
  Creation date -- FD.DATE -- Five bytes long
    Byte 1 : YEAR
    Byte 2 : MONTH
    Byte 3 : DAY
    Byte 4 : HOUR
    Byte 5 : MINUTES -- followed by $20
  CoCoBin II specs begin here
  Offset to ICON data
  ICON Size
  Offset to AIF data
  AIF Size
  Offset to start of file data
  Compression Flag (five bytes)
  $99999 - uncompressed
  Unused bytes up to byte 131 (1927) must be filled with $C9
  BYTE 132 (1928) -- XModem CRC MSB
  BYTE 133 (1929) -- XModem CRC LSB
```



Listing I is the source for XCodes.CC3.

#### **Speaking of Competition**

Bill Brady, author of the WizPro terminal emulation, had better watch out — competition lurks on the horizon. During the past several months Merle Kemmerly (TOOK3 on RAINBOW'S Delphi OS-9 Online SIG) has been working on a communications program called *Telstar*.

Kemmerly's program is menu-driven and features hot keys, macros with translation characters, and a virtual buffer that writes to the disk when full. It can upload or download files using the Xmodem.CRC, Xmodem checksum, Ymodem.CRC, Ymodem checksum or ASCII text protocols. *Telstar* lets you make a hard copy while receiving and changes its configuration on the fly. It can serve as an OS-9 gateway that lets remote users perform OS-9 commands, and it features a useful repeating auto-dialer that can store up to 50 numbers.

To run *Telstar*, you need OS-9 Level II, an RS-232 Pak, an 80-column text screen and a 128K (512K recommended) CoCo 3. A RAM disk is also recommended.

#### **Good News For Downloaders**

CoCo users might be interested in a coalition that just may be forming between Brady and Kemmerly. The two are talking about a Ymodem batch standard for OS-9. The question now is whether or not CompuServe will support Ymodem and Ymodem batch. Both Delphi and GEnie do at this time.

Kemmerly says that while he has received many requests for a Ymodem batch file transfer facility in *Telstar*, there must first be a standard that all OS-9 Ymodem batch programs follow. Kemmerly explained that he has studied the protocol that OMEN Technology (creators of Ymodem) has proposed for UNIX systems and believes that it would be the best starting point for a CoCo standard Ymodem batch protocol.

We are publishing Kemmerly's proposed Ymodem batch protocol here (see Figure 2). You'll notice that the position of the fields after Byte 4 are not shown. Their location depends on the length of the file name. Notice also that the data size of Block 0 can be either 128 bytes or 1024 bytes. Kemmerly feels that 128 will be enough in most cases.

While we're on the subject of standards, Kemmerly also sees a need for a standard for programs that use configuration files. "As the number of people using hard drives increases, owners are becoming more conscious of the location of and the data in their files," Kemmerly states. "It would be much easier to set up these locations if some standard were available. I would be glad to change my programs to use these new standards if they are implemented and approved by the OS-9 Users Group. However, this is a decision the OS-9 community needs to make. Please send any comments or suggestions to the leaders of the OS-9 Users Group. Maybe they can set a standard that will provide a better environment for us all." (Amen!)

#### **Our Turn to Help**

Steve Goldberg has been helping readers in these pages for more than three years. Now it's our turn to help him. Goldberg has developed a fast and easy method to produce and maintain bootable double-sided 40-track system disks for OS-9 Level I Version 2.0. You can start with a previously patched CCDisk module in your system boot file. You will no longer need to DS9Gen a completely new boot file. Additionally, a special command named Dosfix lets users of Disk BASIC Version 1.0 boot OS-9 from one disk — either single or double sided.

Goldberg has put together an OS-9 Level I software package called *The Doubler*. It includes six utilities. Here's the good news: He'll sell you *The Doubler* for only \$15.

If you are still using OS-9 Level I, how about helping him out by ordering this package from Steve at 695 Plainview Rd., Bethpage, NY 11714. By the way, ask him if he's still selling his fantastic utility package. He was selling the set for \$2 per utility. I use the package all the time and don't believe you can find a better set of tools for three times the price.

Make Double patches CCDisk in OS-9 Level I so it can read parameters from your device descriptors and read, write or format single- or double-sided 40track bootable disks. It rearranges the DS9Boot file and system boot track on the double-sided disk so that it looks like a single-sided disk to Disk BASIC and the boot file. You can make the changes to your boot file permanent as long as the module length doesn't change — with Saveboot. This utility takes the place of Cobbler, which does not work with a disk created by Goldberg's package.

Have a happy holiday season and a prosperous New Year, and I'll see you next month.

Until December 31, you can purchase a disk filled with Christmas music for only \$9.95 (regularly \$14.95). The **Don't miss our annual Christmas Music Sale!** complete Lyra Lybrary, an extensive collection of music to use with your MIDI synthesizer, normally sells for \$179.40 for the 12 disks, now is only \$100.00. That's a savings of almost \$80! Or choose from a wide variety of music ranging from Bach to the Beatles. Each disk is packed with 5-8 part music, and takes 50 to 80 minutes to play. Each disk \$14.95.

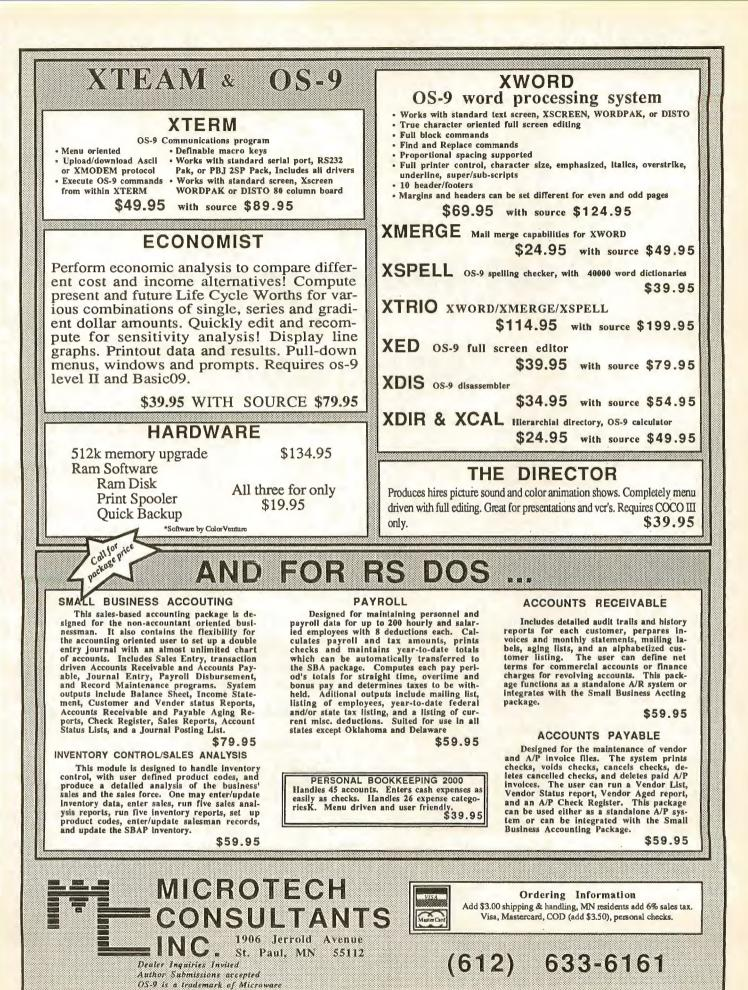
Lyra, a powerful yet easy-to-use MIDI music composition program, is now better than ever! Version 2.6 has almost all the features you might want, including on-screen transpose, programmable MIDI filter, and comprehensive support of the MIDI standard. Many professional musicians use Lyra as a part of their recording studio, and music teachers find it a great aid to teaching music theory in schools! Use Lyra to transcribe, arrange, or compose music and then play it back on your MIDI synthesizer. Until December 31, only \$49.95!

Other good stuff: FB-01 Calc is a program that creates event files for Lyra so you can set up custom configurations for your FB-01 from Lyra. Includes a manual packed with useful information about your FB-01. A must if you have an FB-01! \$19.95. Having fun with your

Rulaford Research P.O. Box 143 Imperial Beach, CA 92032 (619) 690-3648 (evenings 6-10 PT) synthesizer but frustrated by the poor editing capabilities of the MIDI recorders currently available for the CoCo? You'll love our new LyraRecorder packed with features and power! Inquire for price and availability.

Ordering information: send check or money order. Sorry, no credit cards. COD is ok. Shipping and handling included in price. CA residents add 6% tax.

```
The listing: XCodes.CC3
                                                                                    About
nam XCodes. CC3
ttl XCodes for CoCo 3 display modes
                                                                            The One-Liner
ifp1
use /dd/defs/os9defs link the system definitions
                                                                                  Contest ...
endc
* XCODES
* by Eric Dokken for the CoCo
* modified for CoCo3 and Windows by Brian C. White
                                                                             THE BAINBOW'S One-Liner
opt g
                                                                           Contest has now been ex-
org Ø
                                                                           panded to include programs
endmem equ . No data space
                                                                          of either one or two lines.
vers equ 4 Version number
mod endmod, name, $21, $82, entry, endmem
                                                                           This means a new dimen-
name fcs "xcodes"
                                                                          sion and new opportunity
fch Vers
                                                                          for those who have "really
                                                                           neat" programs that simply
entry bra goto
                branch to code to position cursor
                branch to code to return # of char/line and # of lines
bra getxy
                                                                          just won't fit in one line.
                                                                             Here are the guidelines:
* these codes must be at this offset from Entry
currit fcb 6 move cursor right character
                                                                           The program must work in
curup fcb 9
                move cursor up character
                                                                           Extended BASIC, have only
              printable carriage return character (degrees symbol)
crchar fcb $ae
                                                                           one or two line numbers and
                                                                           be entirely self-contained -
init fcb Ø
                initialization- size and characters
      fcb 1,12 home cursor and clear screen
cls
                                                                           no loading other programs,
      fcb 1,4
                clear to end of line
ceol
     fcb 1,11 clear to end of frame
                                                                           no calling ROM routines, no
ceof
                                                                           poked-in machine language
invon fcb 2, $1f, $20
                    inverse on
                                                                           code. The program has to
invoff fcb 2,$1f,$21
                     inverse off
                                                                           run when typed in directly
                     scroll down
scdown fcb 2,$1f,$30
                                                                           (since that's how our read-
curon fcb 2,$Ø5,$21
                      cursor on
                      cursor off
curoff fcb 2,$95,$29
                                                                           ers will use it). Make sure
                                                                           your line, or lines, aren't
* this routine returns the number of characters per line
                                                                           packed so tightly that the
* in A, and the number of lines in B.
                                                                           program won't list com-
getxy
                                                                           pletely. Finally, any instruc-
 pshs x,y
                                                                           tions needed should be very
 1da #1
 1db #SS.ScSiz
                                                                           short.
                      get # char/line, # lines
 os9 I$GetStt
 tfr x,d
                                                                             Send your entry (prefera-
 pshs b
 tfr y,d
                                                                          bly on cassette or disk) to:
 puls a,x,y,pc
                                                                                  THE RAINBOW
* On entry A contains X-coordinate
                                                                               One-Liner Contest
          B contains Y-coordinate
de.
                                                                                  P.O. Box 385
                      entry point of cursor positioning routine
goto equ *
                                                                               Prospect, KY 40059
pshs a, b, x, y
 1eas -8.s
 adda #32
 addb #32
 std ,s
 leas -1.s
 1da #2
 sta .s
 1da #1
 tfr s,x
 1dy #3
 os9 ISWrite
 leas 9.s
 puls a, b, x, y, pc
 emod
endmod equ *
                                                                0
 end
```



Accessible Applications

Create the perfect boot disk

# **Boot Modifications**

#### By Richard A. White Rainbow Contributing Editor

ast month we discussed the simplest ways to make a new boot disk (using BackUp and Cobbler). We probed the nature of the Kernel and OS9Boot files — the heart of a boot disk. We also discussed using Dsave to copy the rest of the files needed onto a new boot disk.

BackUp and Cobbler are limited because they do not allow you to configure your DS9Boot file to the exact hardware on your specific system. (While Cobbler lets you make a new boot with changes to certain descriptor files, it does not add or delete drivers and descriptors.)

The first tool available that could be used to make major changes was OS9Gen, which was supplied with the Level I Version 1.0 package. Version 2.0 added Config to simplify the process. Config was also provided with Level II. Config is a front-end program that uses OS9Gen to make OS98oot and to put both that file and the Kernel on the new disk. These utilities change only the OS9Boot file. The Kernel remains the same in all cases.

Config finds the modules that will go in your OS9Boot file in the MODULES directory. Figure 1 shows the directory from the Level II Config distribution disk.

Richard White lives in Fairfield, Ohio, has a long background with microcomputers and specializes in BASIC programming. With Don Dollberg, he is the co-author of the TIMS database management program.

dr st
dr
d.dd
d.dd
s.dd

All modules in the system disk's D59Boot and several others are in this directory. Any additional modules you make, pick up with software packages, or obtain in another manner should be copied into this directory. Since you *always* make a copy of the actual distribution disk from which to work, you can delete the modules you know you won't need from your working disk.

Note the specific extensions of the modules. These code the module type and are used by Config to present menus of each type of module from which to select. Modules without extensions are regarded as mandatory in a boot, but may be replaced with another module that performs the same functions. The module extension code .mn means that the module is a manager.

RBF.mn is the random-block-file manager that handles disk-drive input and output through the driver CC3Disk.dr. CC3Disk deals with only floppy disk drives. Therefore, if you have a hard drive, you will need to add a driver for that drive, which will be managed by RBF.

There are three types of device descriptors in the MODULES directory. They are coded dt (terminal descriptor), dw (window descriptor) and dd (drive descriptor). A descriptor is a data table whose entries describe the characteristics (number of sides or tracks, headstepping rate, etc.) of a particular device.

Level II provides descriptors for three types of drives: 35-track single-sided, 40-track double-sided and 80-track double-sided. The 35-track descriptor, 355.dd, matches the characteristics of the original CoCo drives and is coded for a 30-ms stepping rate. Recent CoCo drives, like the FD502, support 40track, double sided, 6-ms operation coded into 40d.dd. Descriptor B0d.dd supports 3½-inch drives.

Drive descriptors are also coded by the drive number to which they refer (e.g., /d0, /d1, /d2 and /dd). Level II supports a default drive, which is the /dd descriptor. Only descriptors for a /d0 default are provided. However, there is no reason the default could not be another drive if an appropriate descriptor for that drive were provided.

Someone just getting started with Level II should select descriptors that will work with their drives even if these descriptors do not fully use the capabilities of the drives. For example, if you have a 40-track, single-sided, 6-ms drive, use the 35-track descriptors to start up. Later, you can address the question of how to modify your boot to fully use the drives. One solution would be to replace your drives with 40-track, double-sided, 6-ms units. These are the only 5<sup>1</sup>/<sub>4</sub>-inch, double-density drives currently made, and 360K of storage per disk is nice to have. If you replace your drives, you then need to make a new boot using the 40d.dd descriptors.

Level II graphics are extremely powerful. In addition, they are confusing to new Level II users. The confusion starts when you make your first boot. To begin, the driver CC3IO must be in your

boot. Next, there are two types of display: VDG and Window. The VDG system provides compatibility with the older CoCo 2 screen and graphics modes and with some advanced CoCo 3 graphics capabilities. It also has the advantage of being the faster of the two systems and uses the least memory. For these reasons, most OS-9 games for the CoCo 3 use the VDG system.

Three modules are used for VDG graphics: the terminal descriptor term\_vdq.dt. vdaint.io and GrfDrv. Additional implementation code is contained in vdgint.io. This interface may be viewed as a necessary supplementary module to CC3IO because it provides VDG support. Finally, there is GrfDrv. This module does not go into your boot but must be in your default drive's CMDS directory. It is loaded automatically after OS9Boot. (I wish I had a dollar for every time someone forgot about GrfDrv.) If /d0 is your default drive and you have GrfDrv in the CMDS directory of your boot disk, you won't have any trouble.


Trouble generally comes when you try to work out some special boot strategy. (OS-9 almost invites one to strategize.) Before I got my hard disk,

I used a two-drive boot sequence. Because I had 512K. I loaded a bunch of applications into RAM with commands in my StartUp file. All of these applications were on an applications disk in /d1, which left plenty of room on my boot disk. Many files normally on a boot disk found their way onto my applications disk. To set up this disk, I copied and deleted a lot of files. In situations like this, mistakes come easily, and an obscure file like GrfDrv can be lost. A similar thing can happen to Shell since it, too, is loaded automatically and is generally invisible to the user.

Don't get me wrong. Working out new boot strategies can be as much fun as playing an Adventure game, and its benefits are longer lasting. However, you must preserve the boot disks you start with. (Write protect tabs are for more than resealing the potato chip bag.) If things go wrong, you will be able to start over. And don't get too upset when things do go wrong. After all, Murphy is still enforcing his laws.

Let's return to the VDG system. Your OS-9 distribution disk and most game disks come ready to boot into the VDG system. Unfortunately, VDG does not

SolidDrive SolidDrive" - a ramdisk that doesn't forget! Fully Static, battery backed CMos ram makes SolidDrive ready to use instantly. You can forget formatting and copying work files to ramdisk then copying back your changes to floppy. You can forget fear of power failures. The instant power loss occurs, SolidDrive write-protects itself and valuable work. your SolidDrive<sup>m</sup> gives you state-of-the-art surface mount technology. That's why we have the best guarantee in the industry -Two years limited repair or replacement| SolidDrive\*\* is compatible with Multi-Pak® and comes complete with OS9@ Level I or II



device driver, formatter and self-test software. Available in 512K and 1 Megabyte versions. Factory upgrades available for 512K version. RSDos Driver now available, treats SolidDrive" as 3 or 6 SSSD RS devices (4-6,4-9), Disk SolidDrive" by Vidicom Corp \$395.00 loaded version free on request! 512K (524,288 bytes) 27C64 EProm version \$19.00 1 Meg (1.048.576 bytes) \$695.00 Please add \$4.00 shipping Arizona Residients add 5.5% Sales tax SolidDrive" is the fastest, most reliable long-term storage available to the small computer user! Visa MasterCard orders welcome OS9 is the trademark of Microware Vidicom Corp 20 E. Main St. Suite 710

Mesa, 8Z 85201 (602) 827-0107 Hours M-F 9:00 am - 5:00 pm MST 

Systems Inc and Motorola Inc. Multi-pak is the trademark of Tandy Corp.

# **Color Computer** Software is now only a phone call away. 1-800-321-3133

Call for your free Express Order Software Buyer's Guide today and say hello to a broad range of word processing, personal productivity, educational and entertainment programs. Order from our toll-free number and your selections will be sent to you freight prepaid!



# Submitting Material To Rainbow

Contributions to THE RAINBOW are welcome from everyone. We like to run a variety of programs that are useful/helpful/fun for other CoCo owners.

WHAT TO WRITE: We are interested in what you may wish to tell our readers. We accept for consideration anything that is wellwritten and has a practical application for the Tandy Color Computer. If it interests you, it will probably interest lots of others. However, we vastly prefer articles with accompanying programs which can be entered and run. The more unique the idea, the more the appeal. We have a continuing need for short articles with short listings. These are especially appealing to our many beginners.

FORMAT: Program submissions must be on tape or disk, and it is best to make several saves, at least one of them in ASCII format. We're sorry, but we do not have time to key in programs and debug our typing errors. All programs should be supported by some editorial commentary explaining how the program works. We also prefer that editorial copy be included on the tape or disk using any of the word processors currently available for the Color Computer. Also, please include a double-spaced printout of your editorial material and program listing. Do not send text in all capital letters; use upper- and lowercase.

**COMPENSATION:** We do pay for submissions, based on a number of criteria. Those wishing remuneration should so state when making submissions.

For the benefit of those who wish more detailed information on making submissions, please send a self-addressed, stamped envelope (SASE) to: Submission Guidelines, THE RAINBOW, The Falsoft Building, P.O. Box 385, Prospect, KY 40059. We will send you comprehensive guidelines.

Please do not submit material currently submitted to another publication.

support windows, which are one of the big advantages of OS-9 Level II. To use windows in this situation, you must replace the VDG system with the Window system. This means substituting term\_win.dt for term\_vdg.dt and replacing vdqint.io with grfint.io. CC3IO must be in your boot and GrfDrv must be in your default CMDS directory. In addition, you must include w.dw in your boot and may include any or all of the other window descriptors, w1.dw through w7.dw. Descriptors w1 through  $\omega$ ? are predefined for various window sizes. You may want to include them all and experiment with them. Later, you can make another boot that includes just the ones you want. They don't take much memory space sitting in the boot.

If you have 512K, you can include both vdgint and grfint in your boot. For now, use term\_vdg for your terminal screen and live with its 32-character display on boot. You will be able to run software requiring VDG from this screen.

You will also need to include window descriptors in your boot. Config will not include window descriptors. Later, we will discuss making boots without using Config (which is necessary if you want to include both interfaces).

Thus, to make a boot using the VDG system, choose the term\_vdg descriptor. Config will then include term\_vdg and vdgint in the boot. If you do anything else that would let Config copy a full command set to the new boot disk, make sure GrfDrv and Shell are in the CMDS directory of that disk. If you want a boot with window capability, you need to choose term\_win. Then you may choose the window descriptors (/w1 through /w7) that you want in the boot. Make sure you include /w.

Next there are the sequential character file (SCF) modules. These include the driver Printer, its descriptor,  $\checkmark p$ , and the various serial port options. Let's discuss serial port options. First, the CoCo 3's serial port is useless for twoway (modem) communications under Level II. No terminal package uses the CoCo 3 serial port under Level II. Don't bother putting  $\checkmark t1$  into your boot.

If you want to use telecommunication, add either the  $\angle$ t2 or the  $\angle$ t3 descriptor. The  $\angle$ t2 descriptor is used by the ACIApak driver, which requires the RS-232 Pak to be in Slot 1 of your Multi-Pak Interface. The  $\angle$ t3 descriptor is used by the Modpak driver and requires the Modem Pak, which goes into Slot 2 of your Multi-Pak Interface. Config will choose the right drivers for the descriptors you choose, and you can have more than one driver/descriptor combination in your boot.

Finally, let's discuss the Pipeman manager, Piper driver, Pipe descriptor combination. This combination implements the pipe system — where one program's output can be routed to another process input for further work. I include these in my boot and use pipes with some frequency.

Now you should know everything necessary to make a new boot using Config. (Well, almost everything there are a few things even I forget.)

Begin by formatting a fresh disk. If you booted from a backup of the system disk that came with your Level II, you are using a 35-track, single-sided disk because that is the only drive descriptor in the distribution boot. Next, put the backup of the Config disk in Drive 0. (I hope you have two drives, or you'll go nuts swapping disks). Since you have changed disks in Drive 0, you now need to change both your data and execution directories. (In this instance, CMDS is your execution directory.) Just type chd /d0; chx /d0/cmds, and press ENTER. Now enter Config and follow the instructions in the program and in your manual.

Unfortunately, Config does not do a complete job. To receive information about your new system disk, use the commands Free and Dir. The information that you receive will be similar to the following:

For the Free command:

"os9 boot 35 track" created on: 88/09/05 Capacity: 630 sectors (1-sector

clusters)

142 Free sectors, largest block 142 sectors

For the Dir command:

Directory of . 17:50:56 OS9Boot CMDS startup

The entire SYS directory and its contents are missing. A number of other files on the root directory of the distribution disk are missing as well (though these are not all that important). You could manually make a SYS directory on your new boot disk and copy over all the files therein. However, it's probably easier to use DSave by typing the following:

OS9:dsave /d0 /d1 ! shell

Those who have used Level I may not have seen DSave used in this way since

this use is not shown in the Level I manual. However, that command line works for Level I or II as long as Pipeman, Piper and Pipe are in OS-9Boot. The command line tells Dsave that the source drive is /d0 and the target drive to which to copy is /d1. The line also tells DSave that its output will be piped to Shell, processed and acted on directly, rather than be sent to the standard output device and redirected to a file. DSave's output is a Shell procedure, or a script of commands that Shell understands like Tmode, Load MakDir, Copy and Unlink, The Dsave output could have been sent to a file and edited before being used to copy files.

When you use Dsave, it will try to make a CMDS directory and copy files into it. However, Config has already made this directory. Don't worry. The first thing DSave does is set the Shell to proceed to the next command in case of an error. Therefore, each time Shell finds the requested procedure has already been done, it prints an error message and goes to the next command.

At this point, you have a 35-track, single-sided boot disk; use the boot to make sure it is good. If you have doublesided drives, you should include the 40d descriptors so that you can read, write and format double-sided disks. Why not test your boot disk by formatting a few disks? After all, the next operation should be to make a double-sided boot disk.

If your new boot disk boots, make a boot on a double-sided disk if your  $\checkmark d0$ drive is double-sided. Additionally, since you are going to do this, you might as well tailor your printer and serial modules to match your system.

The default setting for /p is 600 baud. Most people run printers that support 1200 or 2400 baud, and if you have a serial-to-parallel interface, you can run at 9600 baud. Xmode changes the various SCF descriptors, like /p and /t2, in memory. If you then use Cobbler to make a new boot disk, the DS9Boot modules in memory are used to make the DS9Boot file on the new disk, and the present descriptor settings are saved with the descriptors. When typed at the DS9: prompt, the following lines will make the identified changes:

059:xmode /p baud=3	*For 1200
baud printer	
059:xmode /p baud=4	*For 2400
baud printer	
059:xmode /p baud=6	*For 9600
baud printer	

Similarly, you can change /t2 to the

appropriate baud rate to use with your modem:

059:xmode /t2	baud=3	*For
1200 baud modem		
059:xmode /t2	baud=4	*For
2400 baud modem		

(Remember that  $\tar{t1}$  and the serial port will not work with a modem under Level II.)

Shell treats everything after an asterisk as a comment. I have used \* to set off the comments that don't need to be typed when entering the Xmode commands.

To Cobbler a new boot disk, put a freshly formatted disk in one of your drives. I will use  $\dashdot d1$  for the example and type the following:

#### OS9:cobbler /d1

Cobbler works quickly. When it has finished, the computer will present a directory of  $\checkmark$ dl similar to the one below:

#### Directory of /d1 17:35:16

#### OS9Boot

That's a start, but a boot disk needs at least a CMDS directory and commands, a SYS directory and its files, and a StartUp file. DSave will copy all these from your old boot disk to the new one and make new directories as it goes. With the old boot disk in <d0 and the Cobblered disk in <d1, use the following command line once again:

#### OS9:dsave /d0 /d1 ! shell

Let's see what making a new 40-track, double-sided boot disk accomplished. When we type the commands Free and Dir, our *original* boot disk displays the following information:

#### For the Free command:

"os9 boot 35 track" created on: 88/09/05 Capacity: 630 sectors (1-sector clusters) 51 Free sectors, largest block 51 sectors

#### For the Dir command:

Directory of /dl 20:46:57

OS9Boot CMDS startup SYS window.t38s window.t80s window.glr4 If we use Free and Dir on our new 40-track, double-sided disk, we will see the following information on the screen:

For the Free command:

"os9 boot 40 track ds" created on: 88/09/05

Capacity: 1,440 sectors (1sector clusters) B61 Free sectors, largest block

663 sectors

For the Dir command:

Directory of /d0 20:49:20 DS9Boot SYS CMDS startup window.t38s window.t80s window.glr4

With 861 free sectors, it seems that we have a lot of storage, but there are only OS-9 system procedures on the disk. Once we start to put application modules and their files on the disk, those sectors will disappear in a hurry. Note that the largest block is only 663 sectors. The Kernel is still in Sector 35 of the top side of the disk, dividing the free sectors into two blocks. Don't worry, however; OS-9 can still use the inner sectors beyond the the Kernel.

Let's test the disk by rebooting with it. If it works, make a backup of the your new boot disk. Sometimes a new boot disk does not work. Generally, this occurs when OS9Gen is used to make substantial changes in the boot. (The procedure described in this article works — I just did it.) Some boot failures seem to have no cause. While there have been many reasons and fixes suggested for them, we simply do not know why some boots won't work and others do. One school of thought holds that the order of modules in the boot is important, but I have not seen definitive data that offers this correct order. Indeed, some people have reported some very odd sequences that worked while more normal orders did not. If you get a boot failure, first verify that GrfDrv and Shell are in your CMDS directory. If you used that option to choose which command modules were to be copied, you might have forgotten one or the other.

Unlike users with a double-sided drive, those of you running with a single-sided drive  $\checkmark d0$  have only 51 sectors left after completing our boot disk. Next month, I will ease this problem by discussing which files and commands can be deleted safely.

# **Racksellers**

## The retail stores listed below carry THE RAINBOW on a regular basis and may have other products of interest to Tandy Color Computer users. We suggest you patronize those in your area.

Bremen Electronics/Radio Shack Ellers News Center

Smokehouse Newsstand

Johnson News Agency

Software or Systems

Martin Music Radio Shack

Border's

Radio Shack

Book Shelf, Inc.

Bookmark

#### ALABAMA

Birmingham Brewton Florence Greenville Madison Montgomery Tuscaloosa

ALASKA Fairbanks ARIZONA

Cottonwood Lake Havasu City Phoenix Tempe

Tucson ARKANSAS

Fayetteville Ft. Smith Little Rock

#### CALIFORNIA Berkeley Citrus Heights

Hollywood La Jolla

Los Angeles Marysville Napa Oakland Rancho Murieta

Sacramento San Francisco

Santa Monica Sari Jose Santa Rosa Stocktor

Sunnyvale Топалсе COLORADO

Aurora Colorado Springs Denver Glenwood Springs

Grand Longmont

DELAWARE Middletown Newark Wilmington

DISTRICT OF COLUMBIA

Washington, DC

#### FLORIDA

Boca Raton Clearwater Cocoa Dania Davie Ft. Lauderdale

Gainesville Jacksonville North Miami Beach Panamo City Pensacola Pinellas Park South

Pasadena Starke Sunrise Tallahassee

Titusville

Jefferson News Co. McDowell Electronics Anderson News Co. M & B Electronics Madison Books Trade 'N' Books Iniun John's, Inc

Arrow Appliance/Radio Shack

A & W Graphics Co.

Book Nook TRI-TEK Computers Books, Etc. omputer Librar Anderson News Co.

Vaughn Electronics/Radio Shack Hot Off the Press Newsstand Anderson News Co.

Lyon Enterprises Software Plus Levity Distributors Stef-Jen, Inc. Butler & Mayes Booksellers Circus of Books (2 Locations) Bookland Bookends Bookstore DeLauer's News Agency

Software Plus Delbert's Readerama Tower Magazine Booksmith Bookworks Castro Kiosk Midnight Special Bookstore Computer Literacy Bookshops Sowyer's News, Inc. Harding Way News Paperbacks Unlimited Computer Literacy El Camino College Bookstore

Aurora Newsstand

Hathaway's News Gallery

Readmore Book & Magazine City Newsstand

Delmar Co. Newark Newsstand Normar, Inc. —The Smoke Shop

Chronichles News Room World News, Inc.

Great American Book Co. The Avid Reader The Open Door Dania News & Books Software Plus More Bob's News & Book-Store Clarks Out of Town News Mike's Electronics Distributor Paper Chase Book Co

Almar Bookstore Boyd-Ebert Corp. Anderson News Co. Wolf's Newsstand

Poling Place Bookstore Record Junction, Inc Radio Shack Dealer Sunny's at Sunset Anderson News Co. DuBey's News Center Computrac

December 1988

GEORGIA Atlanta Bremer Forest Park

Jesup Thomasville Toccoa **IDAHO** 

#### Moscow ILLINOIS

Belleville Champalan Chicago Decatur

East Moline Evanston Kewanee Lisle Lombard Newton Paris Peoria

Springfield Sunnyland West Frankfort

#### Wheeling INDIANA

Angola Berne Bloomington Columbus Crawfordsville Dyer Franklin Ft. Wayne Garrett Indianapolis

#### Lebanon Martinsville Richmond Wabash

IOWA Davenport Des Moines

#### Fairfield KANSAS

Hutchinson Topeka

Wellington Wichita

KENTUCKY Hazard Henderson Hopkinsville

Louisville Middletown Paducah LOUISIANA

#### **Baton Rouge** Lockport New Orleans

Monroe MAINE Bangor Brockton

Caribou Oxford

Sanford

**i**pswich

#### MARYLAND College Park

MASSACHUSETTS Boston Brockton Cambridge

8. Daiton Bookseliers Book Emporium K-Mart Plaza Northgate Mall Book Emporium Norris Center Bookstore Book Emporium Book Nook Empire Periodicals Bill's TV Radio Shack Book Emporium Book Emporium Sheridan Village Westlake Shopping Center Illinois News Service Book Emporium Sangamon Center North Town & Country Shopping Ctr. Book Emporium Paper Place North Shore Distributors D & D Electronics Radio Shack White Cottage Electronics Book Comer Micro Computer Systems, Inc. Koch's Books Miles Books Gallery Book Shop Michiana News Service Finn News Agency, Inc. Bookland, Inc. Borders Bookshop Indiana News Southside News Gallery Book Shop Radio Shack Voyles News Agency, Inc. Mitting's Electronics Interstate Book Store

Thackery's Books, Inc. Kramers Books & Gifts

Crossroads, Inc. Palmer News, Inc. Town Crier of Topeka, Inc. Dandy's/Radio Shack Dealer Lloyd's Radio

Daniel Boone Gulf Mart Matt's News & Gifts Hobby Shop Hawley-Cooke Booksellers (2 Locations) Software City Radio Shack

**City News Stand** TV Doctor/Radio Shack Sidney's News Stand Uptown The Book Rack

Magazines, inc. Voyager Bookstore Radio Shack Books-N-Things Radio Shack

University Bookstore Eastern Newsstand

Voyoger Bookstore Out Of Town News loswich News

#### MASSACHUSETTS (conf'd)

Littleton Lynn Swansea MICHIGAN Allen Park Birmingham Durand E. Detroit Hillsdale Holland Kalamazoo Lowe Muskegon

Riverview Roseville MINNESOTA

Niles

Perry

Burnsville Crystal dina Minneapolis Minnetonka Roseville St. Paul

Willmar MISSOURI Farmington Flat River

Florissant Jefferson City Kirksville St. Louis MONTANA

Butte NEBRASKA

Lincoln Omaha NEVADA

Carson City Las Vegas

NEW HAMPSHIRE Manchester West Lebanon

NEW JERSEY Atlantic City Cedar Knolls Clinton Pennsville Rockaway

NEW MEXICO Alamogordo Albuquerque Santa Fe

NEW YORK Amherst Brockport Brooklyn Elmira Heights Fredonia Hudson Falls Huntington Johnson City New York

Pawling

Rochester

Computer Plus North Shore News Co. Newsbreak, Inc.

Book Nook, Inc. Border's Book Shop **Robbins Electronics** Merit Book Center Electronics Express/Radio Shack Fris News Company The Book Raft Lowell Electronics The Eight Bit Corner Michiana News Service Perry Computers Riverview Book Store New Horizons Book Shop

Shinder's Burnsville Shinder's Crystal Gallery Shinder's Leisure Lane Shinder's (2 Locations) Shinder's Ridge Square Shinder's Roseville Shinder's Annex Shinder's Maplewood Shinder's St. Pauls The Photo Shop

Ray's TV & Radio Shack Ray's TV & Radio Shack Book Brokers Unlimited Cowley Distributing T&R Electronics Book Emporium

Plaza Books

Nebraska Bookstore Nelson News

Bookcellar Hurley Electronics Steve's Books & Magazines

Radio Shack Associate Store Bookwrights Verham News Corp.

Atlantic City News Agency Village Computer & Software Micro World II Dave's Elect, Radio Shack Software Station

New Horizons Computer Systems Page One Newsstand Downtown Subscription

Village Green-Buffalo Books Lift Bridge Book Shop, Inc. Cromland, Inc. Southern Tier News Co., Inc. On Line: Computer Access Center G.A. West & Co. Oscar's Bookshop Unicorn Electronics Barnes & Noble—Sales Annex Coliseum Books Coliseum Books Eastern Newsstand Grand Central Station, Track 37 200 Park Ave., (Pan Am #1) 55 Water Street World Trade Center #2 First Stop News Idle Hours Bookstore International Smoke Shop Jonil Smoke Penn Book Software City State News Walden Books World Wide Media Services Universal Computer Service Village Green World Wide News

190 THE RAINBOW

The Book Train

#### NORTH CAROLINA

Cary Chapel Hill Charlotte Hickory Jacksonville Kernersville Marion Winston-Salem

#### OHIO

Akron Canton Chardon Cincinnati Cleveland Columbiana Columbus

Dayton

Dublin Fairborn

Findley Kent Lakewood Lima Miamisburg Parma Toledo Warren Xenia Youngstown

OKLAHOMA Oklahoma

City Taklequah Tulsa

OREGON Eugene Portland

Salem

PENNSYLVANIA

Allentown

Altoona Bryn Mawr COTV Feasterville King of Prussia Malvern Reading Temple West Chester Wind Gop

RHODE ISLAND Newport

York

SOUTH CAROLINA

Florence Greenville Spartanburg

TENNESSEE Brentwood

Chattanooga Dickson Knoxville

Memphis Nashville

Smyrna TEXAS

Big Spring Desoto Elgin Ft. Worth Harlington

News Center in Cary Village University News & Sundry Newsstand Int'i C<sup>2</sup> Books & Comics Michele's, Inc. K & S Newsstand Boomers Rhythm Center K & S Newsstand (3 Locations) Rainbow News Ltd.

Churchill News & Tobacco Little Professor Book Center Thrasher Radio & TV Cinsoft Erleview News Fidelity Sound & Electronics 85 Software Micro Center The Newsstand Books & Co Huber Heights Book & Card Wilke News Wright News & Books

Book Barn News-Readers Wilke's University Shoppe Open Book The News Shop Lakewood International News Edu-Caterers Wilke News Bookmark Newscenter Leo's Book & Wine Shop Book Nook, Inc. Fine Print Books

Plaza Book & Smoke Shop

Merit Micro Software Thomas Sales, Inc. dba Radio Shack Steve's Book Store

Libra Books — Book Mark Fifth Avenue News Rich Cigar Store, Inc. Sixth & Washington News Capitol News Center Checkmate Rook Checkmate Book

**Owl Services** Newborn Enterprises Bryn Mawr News Corry Books & Cards Global Books Gene's Books Personal Software Smith's News & Card Center Software Corner Chester County Book Co. Micro World The Computer Center of York Tollgate Bookstore

Bellevue News

Charleston Hts. Clemson Software Haus, Inc

Clemson Newsstand Ray's #1 Palmetto News Co. Software City

> Bookworld #5 Anderson News Co. Guild Books & Periodicals Highland Electronics Anderson News Co. Davis-Kidd Bookseller Computer Center Davis-Kidd Booksellers

Mosko's Place R.M. Millis Bookstore **Delker Electronics** 

Poncho's News Maxwell Books The Homing Pigeon Trinity News Book Mark

#### UTAH Provo VIRGINIA

Danville Hampton Lynchburg Norfolk Richmond

WASHINGTON Port Angeles Seattle

Tacoma WEST VIRGINIA Huntington Logan Madison

Parkersburg South Charleston WISCONSIN

Appleton Cudahy Kenosha

Madison Milwaukee Waukesha

ARGENTINA AUSTRALIA

Information Telecommunicationes

Parls Radio Flectronics

# Kingsford

Biaxland

ALBERTA Banff Bannyville Brooks Calgary Claresholm Drayton Valley Edmonton Edson Fairview Fox Creek Ft. Saskatchewan Grande Cache Grande Centre Hinton Innisfail Lecombe Leduc Lethbridge Lioydminster Okotoks Peace River St. Paul Stettler Strathmore Taber Westlock Wetaskiwin

#### Burnaby

**Burns** Lake Campbell **TRS** Electronics River

Radio Shack, asd D.N.R. Furniture & TV Fox City Color & Sound A.S.C. Radio Shack Ft. Mall Radio Shack, ASC The Stereo Hut The Book Nook Jim Cooper L & S Stereo Brian's Electronics Datatron Lioyd Radio Shack Okotoks Radio Shack Tavener Softwore Walter's Electronics Stettler Radio Shack Wheatland Electronics Pynewood Sight & Sound Westlock Stereo

BRITISH COLUMBIA

VT. Video Works

Valley Book Center

K & S Newsstand Benders Self Serve Software I-O Computers Turn The Page Volume I Bookstore

Port Book & News Adams News Co., Inc. Buildog News B & I Magazines & Books Nybbles 'N Bytes

Nick's News Stan's Electronics & Radio Shack Communications, LTD Valley News Service

Spring Hill News

Badger Periodicals Cudahy News & Hobby R.K. News, Inc. Pic A Book University Bookstore Juneau Village Reader Holt Variety

Cordoba

Blaxland Computers

### CANADA:

Banff Radio Shack Paul Tercier Double "D" A.S.C. Radio Shack Billy's News Radio Shack Associated Stores Langard Electronics CMD Micro Radio Shack Associated Stores Radio Shack Associated Stores

## Radio Shack

Compulit

#### Lundar Morden The Pas Selkirk Virden Winnipeg NEW BRUNSWICK Moncton Sussex NEWFOUNDLAND Batwood Carbonear NOVA SCOTIA

Halifax ONTARIO Angus Aurora Concord Exceter Hanover Huntsville Kenora Kingston Listowel South River

> Toronto QUEBEC LaSalle Pont. Rouge

SASKATCHEWAN Assinibola Estevan Moose Jaw

Nipiwan

Regina Saskatoon Shellbrooke Tisdale Unity

YUKON Whitehorse

PUERTO RICO

San Juan

JAPAN

Tokyo

America Ada, Inc.

H& O Holdings

Software City

Also available at all B. Dalton Booksellers, and selected Coles and W.H. Smith in Canada, Waldenbooks, Pickwick Books, Encore Books, Barnes & Noble, Little Professors, Tower Book & Records, Kroch's & Brentano's, and Community Newscenters.

# BRITISH COLUMBIA (cont'd) Charles Parker Cody Books LTD Rick's Music & Stereo Bell Radio & TV

Chilliwack Coauitiam Coortenay Dawson Creek Golden Kelowna Langley Nelson New Westminster Parksville

Friendlyware Computers Granville Book Co. Siliconnections Books LTD 100 Mile House Tip Top Radio & TV

L.A. Wiebr Ltd. Goranson Elec Central Sound Jodi's Sight & Sound G.L. Enns Elec. Archer Enterprises J & J Electronics Ltd.

Taks Home Furnishings Telesoft Marketing

Langley Radio Shack Oliver's Books

Four Corner Grocery

Sidney Electronics Wall's Home Furniture

Active Components

Kotyk Electronics

Cody Books LTD

Parksville TV

D.J.'s

Jeffries Enterprises Dewitt Elec.

Seaport Elec. Slade Realties

Atlantic News

Micro Computer Services Compu Vision Ingram Software J. Macleane & Sons Modern Appliance Centre Huntsville Elec. Donny "B" T.M. Computers Modern Appliance Centre Max TV Dennis TV Gordon and Gotch

Messageries de Presse Benjamín Enr. Boutique Bruno Laroche

**Teistar News** Kotyk Electronics D&S Computer Place Cornerstone Sound Regina CoCa Club Software Supermarket Everybody's Software Library Gec. Laberge Radio Shack Poul's Service Grant's House of Sound

# Penticton

Sidney Smithers Sauamish Vancouver

MANITOBA

Altona

# **Advertisers Index**

We encourage you to patronize our advertisers — all of whom support the Tandy Color Computer. We will appreciate your mentioning THE RAINBOW when you contact these firms.

4-TECHS
Adventure Novel Software67
After-Five Software63
Alpha Software Technologies 49
Alpha-Biotechnologies Inc 173
Arizona Small Computer
Company
Ark Royal Games87
Baron Products111
Bob's Software161
Burke & Burke
Cer-Comp96, 97
Cinsoft
CompuServe65
CoCo Connection
CoCo Tech107
Codis Enterprises
Cognitec
Colorware
Computer Center101
Computer Island165
Computer Plus3
CRC/Disto
D.P. Johnson
DATAMATCH, INC 175
DATAMATCH, INC

Metric Industries
MichtronBC
Micro Works, The99
Microcom Software9, 11, 13,
14, 15, 17
Microtech Consultants
Inc
MicroWorld
Orion Technologies133
Owl-Ware
Performance Peripherals109
Perry Computers45
PXE Computing7
R. & C. Pierce Software31
Rainbow Adventures Book IV16
Rainbow Binder12
Rainbow Bookshelf
Rainbow Gift Subscription IBC
Rainbow on Tape & Disk44

Dulafand Dessent 100
Rulaford Research
Saint John Gallery145
SD Enterprises 25, 73, 75, 77, 79
Second City Software193
SpectroSystems173
SPORTSWARE121
Sugar Software83
Sundog Systems
T & D Software31, 115, 137, 177
Tandy/Radio Shack103, 187
Терсо62
Three C's Projects79
Tomela & Co67
True Data Products 156, 157
Try-O-Byte145
Vidicom Corporation187
Wasatchware153
Woodstown Electronics87
Zebra Systems

- Call:
   Belinda Kirby
   Advertising Representative
   The Falsoft Building
   9509 U.S. Highway 42
   P.O. Box 385
   Prospect, KY 40059
   (502) 228-4497
- Call: Kim Vincent Advertising Representative The Falsoft Building 9509 U.S. Highway 42 P.O. Box 385 Prospect, KY 40059 (502) 228-4492



## MasterCard VISA C.O.D. CHECKS ORDER

# Second City Software

CoCo CALENDER:

Organize all of your appointments with this 365 day CoCo Calender. 64k DISK......\$9.95

#### BLACKJACK ROYALE:

Even your casino odds with this BlackJack card simulation and tutor! Program can be edited for different house rules. 64k DISK.....\$16.95

#### BSE - BASIC SCREEN EDITOR:

Gives Basic a full-screen editor to supplement the regular EDIT commands. Works on the CoCo 1&2 and with the CoCo 3, WIDTH 32, 40 or 80 is supported! Complete screen cursor control with the arrow keys plus features to make EDITing Basic programs a snap! BSE, a must have CoCo utility. Our low price was the only corner that was cut on this quality program. 64k DISK ......\$19.95

#### CHECK-09MV - Version 2.0:

Finally, a program that interacts with MultiVue for FAST and EASY check balancing. CHECK-09MV and you can now take control of your bank checking account. No more waiting on your bank statement for an ending balance. CHECK-09MV will provide a check-by-check balance in an easy to use format that eliminates those monthly surprizes! Bring your money and you closer together and have the buck STOP HERE! Featuring an all new EDITING command. 512k DISK.....\$25.95

#### CoCoMAX II: By Colorware

The 'CLASSIC' CoCo graphic program. Draw great works of art with the program that set a standard for all others to follow. Supported by a Hi-Resinterface and numerous printer drivers for complete set-up. 64k DISK.....\$78.45

#### CoCoMAX III: By Colorware

All new program based off the 'CLASSIC' CoCo-Max II software. Allows for full animation, select 16 colors from a 64 color palette, fast & easy to use w/ pull down menus in a point-and-click environment. 128k or 512k DISK.....\$78.45

#### DISK UTILITY 2.1A PLUS:

A complete disk utility package for all CoCo's. Full Disk I/O for FORMAT, COPY, and BACKUP. Supports single or double sided 35 or 40 track drives. With DISK UTILITY 2.1A PLUS from SCS, you get TWO programs for ONE low price. DISK UTILITY for the CoCo 1 & 2 and DISK UTILITY for the CoCo 3. Find it anywhere in this magazine for less and we'll 64k DISK ..... \$23.95

HOLIDAY SPECIAL With every order you place keys & Second City Software during. 95

the months of November and December, you will receive a

This offer expires December 31, 1988. The average retail price of the offered

#### **TELEPATCH:**

Turn Telewriter 64 into the best Word Processorfor the CoCo 1&2! TELEPATCH is compatble with all CoCo's. Comes with complete documentations for easy upgrading and changes. 64k DISK.....\$24.95

#### SCHEMATIC DRAFTING PROCESSOR:

A 'FAST' and 'EASY TO USE' ELECTRONIC DRAFTING PROCESSOR. Create pro-looking diagrams using a 480x540 pixel screen with 6 viewing windows! Over '30' electronic symbols with 10 definable symbols. Even supports Logic gates & Multipin chips! Print hardcopy or save to disk for later editing. NOW CoCo 3 COM-PATIBLE 64k DISK.....\$22.95

#### **OS-9 SOLUTION:**

Tame the hostile environment of OS-9 with OS-SOLUTION! Replaces 20 of the command calls with single keystroke, menu driven commands. No more long and complex pathnames orsyntaxes to remember! Works with either OS-Level One or Two.....\$24.95

#### TAPE/DISK UTILITY:

A utility package that transfers TAPE to DISK or DISK to TAPE automatically. If you just got your first disk drive, TAPE/DISK is a MUST HAVE program. Will print tape & disk directories to any supported printer. 64k DISK .... \$19.95

DISCOUNT SOFTWARE By Colo	rVenture
RAMDISK LIGHTNING DISK	\$16.95
PRINTER LIGHTNING	\$16.95
BACKUP LIGHTNING	\$16.95
BUY ALL THREE FOR ONLY	\$42.95

HI-RES JOYSTICK DRIVER	\$19.95
MAX PATCH	\$19.95
BUY BOTHFOR ONLY	\$34.95

#### HGRXDUMP:

Produce hardcopy graphic files with your DMP and CGP (B&W) printer. CoCo 1,2 & 3 compatble.64k DISK.....\$19.95

#### MULTI-PAK CRACK:

Allows you to save your ROM-PAK programs over to disk ... WHERE THEY BELONG! Includes POKES for problem PAKs and the new 16k PAKs. 64k DISK.....\$24.95

#### MAX-10: By Colorware

The 'Dazzling Word Processor & Document Creator for the CoCo3'. You asked for it and now it is available at an SCS special price. 128k DISK.....\$78.45

#### SECOND CITY SOFTWARE Accepts MasterCard, Visa, C.O.D. and

Check orders. Please add \$2.50 for shipping(\$4.50 for Canada orders) & allow 1 to 3 weeks for delivery. C.O.D. orders, add n additional \$2.50.

P.O. Box 72956 Roselle, IL 60172 Voice: 312-653-5610 BBS: 312-307-1519

Add 24 new disk commands with 2 Hi-Res Screens! Supports 40 track & Double Sided drives, 6ms stepping, auto disk search, error trapping and 

#### MY DOS: By Chris Hawks

Supports accesses to double sided drives, able to use the J&M Controller with the CoCo 3, DIR commands simplified and a host of other special features. 64k DISK.....\$14.95

#### A-DOS 3:

SCS DOS:

The popular Disk Operating System from SpectroSystems for the CoCo 3. 128k DISK .......\$34.95

SCS can custom 'burn' your purchased DOS program for only \$15.00! This includes the price of the EPROM chip and the BURN charge. Call or write for details.

#### VIP LIBRARY:

This popular 'intergraded' package includes, VIP Writer, Terminal, Data Base, Calc and Disk Zap which can fix a diskette with I/O errors. SCS special price. 64k DISK.....\$125.00

#### VIP WRITER III w/SPELL CHECKER:

All new and completely up-graded with expanded memory and pull down menus. Settle for only the best 100% ML word processor. 128k DISK.. \$79.95

VIP DATABASE III......\$69.95

#### THE NEWSPAPER PLUS:

DeskTop Publishing for the CoCo 3? With the ALL NEW NEWSPAPER PLUS, you now can create complete and sophisticated Banners, Headlines along with Text Columns and Graphics. THE NEWSPAPER PLUS allows for importing different pictures, fonts and fill patterns from disk for that pro-look. Comes complete with 22 fonts and 50 clip art pictures. THE NEWSPAPER PLUS is an all new upgraded program based on the original NEWSPAPER program. SCS is the ONLY company authorized to handle THE NEWSPAPER PLUS program. Why buy the old, overpriced and outdated program when you can get the newest release for less! 128k DISK.....\$48.95

#### THE NEWSPAPER GRAPHICS DISK I:

The FIRST OFFICIAL supplementary program disk for THE NEWSPAPER. Contains '50' NEW PICTURE FILES, '10' NEW FILL PATTERNS and '3' ADDITIONAL FONT SETS! GRAPH-ICS DISK I is available only from Second City Software for \$19.95

#### NEW FROM SECOND CITY SOFIWARE


#### WARRIOR KING: By Sundog Systems

Battle monsters, gain magic & weapons, and travel through harsh wilderness and dark castle dungeons in this medieval realm. An outstanding arcade game for the CoCo 3! 128k DISK ......\$29.95

EP-HOWARD MEDICAL COMPUTERS 1690 N. Elston • Chicago, IL 60622 • ORDERS (800) 443-1444 • INQUIRIES AND ORDER STATUS (312) 278-1440 Showroom Hours 8-5 M-F. 10-3 SAT \* 5 STAR FINAL DECEMBER '88 SNOW 24 HOUR ORDER ORDER LINE

### **DC-5 CONTROLLER**

from Hard Drive Specialist gives great Radio Shack compatability and double sided access to DSDD Drives like Howard's DD-3. Two ROM sockets, one 24 pin and one 28 pin allows use of RS 1.1 ROM by jumper selection. Gold plated contacts reduce I/O Errors. **\$75** (\$2 Shipping)



## P.S. ROM

CTRL/ALT/RESET Displays your face or any picture you send us. P.S ROM Piggybanks on present ROM

#### **\*39.95** (shipping \$2)

**NEW FROM DISTO** <sup>\$</sup>**129** DC6 (\$2 Shipping) Super Controller II works with CoCo 1, 2 & 3. It buffers keyboard input so that no keystrokes

## "Guarantee" As good as Gold.

Howard Medical's 30-day guarantee is meant to eliminate the uncertainty of dealing with a company through the mail. Once you receive our hardware, try it out; test it for compatibility. If you're not happy with it for are lost when disk is reading or writing. Especially useful with OS-9, but also works with BASIC.

#### MONITOR Sony KV-1311CR \$499

Regular \$625 (\$15 shipping) • Vivid Color • Vertically flat 13" screen • Monitor/Trinitron TV with remote control • 640 × 240 resolution at 15MHZ .37 mm Dot pitch • RGB analog & digital; TTL; and composite inputs • VCR inputs • Cable to CoCo 3 \$36



HARD DRIVE ACCESSORIES 3' Hard Drive Cable \$20 Burke & Burke Interface 78.45 Clock Upgrade \$20 RSB \$39.95 TEAC 55B \$118 Hard Drive ROM Boot \$20

# arantee any reason, return it in 30 days and we'll give you your money back (less

any reason, return it in 30 days and we'll give you your money back (less shipping.) Shipping charges are for 48 states. APO, Canada and Puerto Rico orders are higher.



## Hard Drive-Ready to Run!

20,000,000 Bytes or the equivalent to a 125 R.S. 501's on line are packed into this hard drive, pre installed and ready to run. All you need to do is plug it in and go! This complete easy to use package includes a Seagate 20 Meg Hard Drive, a Western Digital WD 1002-WX 1 Controller and interface\* that plugs into slot #3 of multipack interface, plus the case & power supply. You even get a 1 year warranty. This 20 meg Hard Drive will work with IBM & clone. Basic driver, \$29.95, lets you access this hard drive without need for OS-9.


## HD-1 \*499

\* Burke & Burke

(\$9 Shipping)

Sale ends Jan. 15





# **HOW DO YOU GIVE A RAINBOW?**

THE DAINBOW FOR

#### It's simple — Give a RAINBOW gift certificate . . .

Let a gift subscription to THE RAINBOW carry the premier Color Computer magazine right to your friends' doorsteps. THE RAINBOW is *the* information source for the Tandy Color Computer.

Each month, your friends will enjoy the intelligent programs, reviews and articles written exclusively for their CoCo.

First, your gift will be announced in a handsome card. Then, all year 'round, they'll remember you and your thoughtfulness when they get each edition of THE RAINBOW — more than 200 pages loaded with as many as 24 programs, 15 regular columns and lots of helpful hints and tips.

Generosity benefits the giver, too. There'll be no more tracking down borrowed copies of THE RAINBOW. Your collection will be safe at home.

Give a RAINBOW gift certificate and let your friends in on the fun. THE RAINBOW is the perfect companion for the Color Computer!

Get your order to us by December 24 and we'll begin your friends' subscriptions with the February issue of RAINBOW.

THE AAINBOW IOI	•	
Name		
Address		
City	State	ZIP
From:		
Name		
Address		
City	State	ZIP
	□ MasterCard □	American Express Exp. date
Signature		
Mail to: Rainbow Gift Certifi KY 40059	cate, The Falsoft Buildi	ng, P.O. Box 385, Prospect,
	rs call (800) 847-0309, 8 r inquiries call (502) 22	
to other countries is U.S. S currency only, please. All s	68; the air rate, U.S. \$103. Ken	s; U.S. \$38 in Canada. The surface ra itucky residents add 5% sales tax. U. rent issue. Please allow 6 to 8 weeks f ot bill.

Please begin a one-year (12 issues) gift subscription to

# Speed Racer

As the checkered flag drops your pulse rises in this lively arcade game. The road twists to the horizon on the 3-D panorama that sets the stage for exciting racing. Vie for time as you glide through the curves at incredible speeds. Step through the gears to stay ahead of the pack, but be quick! Some will stop at nothing to see the end of the race, or the end of you! Four challenging raceways, complete with obstacles and colorful 3-D scenery test your skills in this Pole Position<sup>™</sup> type game.

32K Color Computer required...\$34.95





# **Pinball Factory**

Video games come full circle in this tribute to the original arcade game, *Pinball*. Classic pinball springs to life as never before, with fresh new angles that only a computer can offer. Crisp graphics, sound, and fast smooth action give this machine-language arcade game a realistic, responsive feel you'll hardly believe. There are even "tilt" buttons that let you "bump" the machine. In addition to playing a great game of pinball, you can enjoy hours of creative pleasure as you design, build, edit, and play your own screens.

3210 NNM

64K Color Computer required...\$34.95

# **Demon Seed**

The first waves of flying, diving, bloodthirsty bats are arriving. Move, fire, and move again. It's a never ending battle. If you are lucky enough to defeat the bats, be ready for a much greater challenge, The *Evil Demons* themselves. Destroy a wing and another takes its place. Only a direct hit can save you now. It will take great skill to triumph. If you do, then you better be ready for the *End*. The Demon Flag Ship descends to destroy your remaining ships. Your only hope is to penetrate the hull, break through the shield, and destroy the dreaded Gargoyle.

32K Color Computer required...\$19.95

MICHTRON is always looking for programmers and programs. If you are interested in working with one of the most respected company's in the computer software field please give us a call.

For more information on these or other fine products call our knowledgeable staff!



576 S. Telegraph Pontiac, MI 48053 (313) 334-5700

Dealer inquiries welcome. Visa and Mastercard accepted.