Your Tandy MS-DOS Computer!

the #1 magazine for Tandy users

TANDY 1000TX Faster, But Is It Better?

The Best Way To Back Up A Hard Drive

3/88

#98

See Pages Before You Print Them

Access Files With One Keystroke

Do-It-Yourself Program Menus

TANDY 1000 PERBONAL COMPUTER TX

TANDY

REVIEWED: Keynotes, Bookmark, Xywrite III Plus, Show Me!, EZ-Forms, Millionaire II, and American Investor.



Maximum Tandy Performance from Zuckerboard!

We're the #1 add-in board manufacturer because we have:

- the broadest product line.
- the only add-in board brand name carried in Canadian Radio Shack stores.
 - toll free technical support.the highest quality and
 - reliability.

 standard five-year
 - warranty.

We support you with quality service and a steady flow of new products to maximize your computer system potential.

> Whether you have yesterday's, today's or tomorrow's system, we have the boards you need. We'll

expand your memory, add disk drives and modems, or give you input/output and multifunctions. Maximize your Tandy's performance with a Zuckerboard.

Memory Expansion to Grow With

Expand your Tandy 1000 computer memory to 640K with inexpensive boards with either 64K or 256K DRAMs. The halfcard sizes allow you to efficiently fill any remaining slots. Options include a clock/calendar with a 20-year lithium battery.

Our NEW 2 Mbyte EMS expanded memory board supports the 4.0 LIM standard and allows you to maximize the upgrade potential of most Tandy computers. It includes RAM disk and print spooler software and is compatible with memory hungry programs such as Javelin, Microsoft Windows, and Framework II. The new EMS board is available in configurations of .5, 1 and 2 Mbytes.

Multifunction Board Flexibility

Our multifunction boards give your 1000 computers input/output and memory expansion to 640K. Features include an RS-232 serial port selectable for COM 1, 2, 3 or 4, a DMA controller chip, and clock/calendar. Plus RAM disk and print spooler software programs designed to give you more free time for your computing needs.

Hard Drive Plug-ins

Our 20 Mbyte internal hard disk drive for Tandy's 1000 and 3000 computers is preformatted with a controller card for easy installation. It eliminates the accumulation of floppy diskettes and dramatically TD-20 Clock Cattery

decreases loading time on larger files. The drive is completely assembled, requires no preventative maintenance, and has low power consumption.

Two NEW members of our hard disk family are a 20 Mbyte drive for Tandy's new 1400 portable computer and an RLL 30 Mbyte hard card for the 1000 and 3000 computers.

Input/Output Power

Our four-option I/O board enables you to add up to two RS-232 serial ports and a clock/calendar to your Tandy 1000, 1200, or 3000 personal computer. The parallel port and optional clock/calendar comes with a 20-year lithium battery.

Our NEW game I/O clock board allows you to add a serial, parallel, game port and clock/calendar to your 1000, 1200, or 3000 computer. It has a selectable serial port of COM 1, 2, 3 or 4; a selectable parallel port of LPT 1, 2 or 3; and a game port that supports dual joysticks on one connector.

Modem Compatibility

Our 1200 baud internal modem is Hayes compatible and works with all Tandy series computers except the EX and HX models. It has auto/switch capabilities allowing back and forth adjustment between 300 and 1200 frequencies. Also included are pulse/tone dialing, auto dialing and auto answer. It comes complete with PC Talk III software and is compatible with standard communications software packages.

Get the Facts

Find out how Zuckerboard can maximize the performance of your Tandy computer. Call tollfree today at 1-800-222-4920 (US) or 1-800-654-2212 (CA). Or, use the order form to bring out the full potential of your Tandy computer.

© 1987 Advanced Transducer Devices, Inc. ATD and Zuckerboard are registered trademarks of Advanced Transducer Devices, Inc. Tandy, Tandy 1000, Tandy 1000EX, Tandy 1000SX, Tandy 1000TX, Tandy 1200, Tandy 1400, and Tandy 3000 are registered trademarks of Radio Shack, a Division of Tandy Corporation.

TANDY 1000

2002	256K Memory Board	\$109
2003	512K Memory Board	149
2004	Clock Chip Option	49
2007	384K Memory Board	125
2009	512K Memory Serial	279
	Clock/Calendar	
2046	RLL 30 Mbyte	659
	Hard Disk Card	

TANDY 1000SX

2027	256K Multi I/O	\$199
2046	RLL 30 Mbyte	659
	Hard Disk Card	

TANDY 1000, SX, TX, 1200, 3000

2004	Clock Chip Option	\$49
2031	Clock Board	59
2029	I/O Serial Port	80
2030	2nd Serial Option	49
2045	1200 Baud Modem	129

TANDY 1000 EX

2026 384K Memory Board \$149

NEW

FOR 1000, SX, TX, 3000 HL

2046RLL 30 Mbyte\$659Hard Disk Card20472 Mbyte EMS BoardCall1102Game I/O Clock/Calendar99

Subtotal	\$
CA Residents add applicable sales tax	\$
Shipping \$6.00 per product in the U.S.	\$
Total	\$
Name	
Address	
City	L. N. C. L.
State	_ Zip
Phone	
🗆 Visa 🗖 Mast	terCard
Number	and and a second
Expiration Date	1.1.1.1.10
Signature	

Check or Money Order. Please allow 2-4 weeks for delivery.

*Prices subject to change without notice. It's another

ZUCKERBOARD

ATD/Zuckerboard 235 Santa Ana Court Sunnyvale, CA 94086 (408) 720-1942 Circle 378 on Reader Service card

SOFTWARE SALE! Cart Off the Savings You'll Bag

HARD DRIVES

(All kits come complete with drive, controller and cables) 21.4MB Seagate ST225 65ms fast stepper . . \$ 289 32.7MB Seagate ST238 65ms fast stepper . . . 315 42.8MB Seagate ST251 40ms fast stepper . . . 479 65.5MB Seagate ST277 40ms fast stepper . . . 649

PRINTERS & CABLES

NX-1000 144cps NI Q. tractor\$ 199 NX-15 120cps NLQ, 5K buffer, 132 column.. 329 ND-10 180cps, 12.6K buffer, NLQ, tractor .. \$ 299 ND-15 Same as above but 132 column 399 NR-15 240cps, 12.6K buffer, 132 col, NLQ ... 729 NB-2410 216cps, 5K buffer, 132 col, NLQ 729 NB-2410 216cps, 5K buffer, 24-wire LQ 479 NB-2415 Same as above but 132 column 589 Molded 10' parallel cable with thumbscrews ... 12

ADD-ONs & ACCESSORIES

Video extender cable, DB-9 each end\$ 9

RS-232 molded cable w/thumbscrews 10'...\$ 20 Centronics/Centronics molded cable 10'.... 20 DB-25 Gender changer, specify M/M or M/F ... 9 Printer Switch Box, 2-position, Centronics 39 Printer Switch Box, 4-position, Centronics 49 Printer Switch Box, 4-position, DB-25 39 Printer Switch Box, 4-position, DB-25 49 Flip-top disk storage box with lock 9 Vertical CPU stand (add \$9 for wheels)...... 25 All 8087 and 80287's in stock. Call for price!

from Montezuma's

Bare Bottom Prices!

FREE

On orders over \$100.

PPING





MS-DOS® BUSINESS SOFTWARE

(We stock the latest versions)
Ability
Borland Quattro (1-2-3 Clone) 124
Borland Reflex Workshop 45
Borland Reflex: The Analyst
Borland Turbo Lightning 62 BPI Entry 1 Accounting System 59
Cornerstone
DAC Easy Accounting Tutor
DAC Easy Accounting Tutor 19
DAG Easy Male 20
DAC Easy Payroll
DAC Easy Payroll Tutor
DAC Easy Report
dBase II
dBase III Plus 399
Desoview
Diagram Master 199
EGA Paint
Eight in One
Framework II 372
Framework II
Harvard Graphics 249
Inside Track II
IPrint
Lotus 1-2-3 2.01
Microsoft Project
Microsoft Word/Spell 239
Microsoft Project
Multiplan 119
Newsroom Professional
Paradox 2.0
Paradox 2.0
pts: First Publisher
pfs: Professional File 140
pfs: Professional Write 119
Printshop
Printshop Companion
Printshop Graphics Library #2
ProDesign II
Q&A
R:Base 5000
R:Base System V
Smart System
SuperCalc 4 320
Timeline 299 Twin Classic (Lotus 1-2-3 Clone) 57 Twin 2 (Lotus 1-2-3 2.01 Clone) 86 Ventura Publisher 4.1 479 VP Expect 57
Twin Classic (Lotus 1-2-3 Clone) 57
Twin 2 (Lotus 1-2-3 2.01 Clone)
Ventura Publisher 4.1 479
VP Expert 57 VP Info (dBase III Clone) 57 VP Planner (Lotus 1-2-3 Clone) 57 VP Planner Plus 99 WebSters New World Writer 59
VP Planner (Lotus 1-2-3 Clone) 57
VP Planner Plus
Websters New World Writer 59
WordPerfect 4.2 209
WordPerfect Executive
WordPerfect Network 4.2
WordStar 2000 Plus Release 3
WordPerfect Library63WordPerfect Network 4.2354WordStar 2000 Plus Release 3249WordStar Pro Release 4239
MS-DOS

MS-DOS LANGUAGES/UTILITIES

Borland	Eureka: The Solver	 \$ 99
Borland	Sidekick	 . 49
Borland	Superkey	 49
Borland	Traveling Sidekick	 . 56
Borland	Turbo BASIC	 . 59
Borland	Turbo C	 . 59

Borland Turbo PASCAL with 8087/BCD \$ 59 Borland Turbo PASCAL Graphics Toolbox 39
Borland Turbo PASCAL Graphics Toolbox 39 Borland Turbo Prolog 59 Borland Turbo Prolog Toolbox 59 Borland Turbo Prolog Toolbox 59 Borland Turbo Tutor 22 Borland Turbo BASIC Database Toolbox 59 Borland Turbo BASIC Editor Toolbox 59 Borland Turbo BASIC Telecom 59 Borland Turbo PASCAL Database Toolbox 39 Borland Turbo PASCAL MumMeth Toolbox 59 Borland Word Wizard 39 Carbon Copy + 125 Clipper 419 Copy II PC 23 Copy II PC Option Board 84 Crosstalk XVI 99
Borland Turbo Prolog Toolbox
Borland Turbo Tutor 22
Borland Turbo BASIC Database Toolbox 59
Borland Turbo BASIC Editor Toolbox 59
Borland Turbo BASIC Telecom 59
Borland Turbo PASCAL Database Toolbox 39
Borland Turbo PASCAL Editor Toolbox 39
Borland Turbo PASCAL Gameworks
Borland Word Wizard
Carbon Copy + 125
Clipper 419
Copy II PC
Copy II PC Option Board 84
Crosstalk XVI
Cruise Control
Fastback 5.14
Fontasy 2.0
11 6
Mace Utilities 59
Media Master 29
Microsoft C Compiler 5.0 289
Microsoft Macro Assembler 5.0
Home Base 52 Mace Utilities 59 Media Master 29 Microsoft C Compiler 5.0 289 Microsoft Macro Assembler 5.0 97 Microsoft Quick BASIC Compiler 59 Microsoft Windows 2.02 64 Mirror - Crosstalk Clone 39
Mirror - Crosstalk Clone
Norton Commander 39
Norton Utilities 4.0 55
Norton Utilities 4.0
Printmaster Plus
Sideways
SOZ 51
SQZ
SQZ 51 Wonder Plus by Bourbaki 59 X Tree 29
SQ2 51 Wonder Plus by Bourbaki 59 X Tree 29
SQ2 51 Wonder Plus by Bourbaki 59 X Tree 29 OTHER MS-DOS SOFTWARE 3-D Helicopter Simulation \$ 29
SQ2 51 Wonder Plus by Bourbaki 59 X Tree 29 OTHER MS-DOS SOFTWARE 3-D Helicopter Simulation \$ 29
SQ2 51 Wonder Plus by Bourbaki 59 X Tree 29 OTHER MS-DOS SOFTWARE 3-D Helicopter Simulation \$29 Alge Blaster 29 Bank Street Writer Plus
SQ2 51 Wonder Plus by Bourbaki 59 X Tree 29 OTHER MS-DOS SOFTWARE 3-D Helicopter Simulation \$29 Alge Blaster 29 Bank Street Writer Plus
SQ2 51 Wonder Plus by Bourbaki 59 X Tree 29 OTHER MS-DOS SOFTWARE 3-D Helicopter Simulation \$29 Alge Blaster 29 Bank Street Writer Plus
SQ2 51 Wonder Plus by Bourbaki 59 X Tree 29 OTHER MS-DOS SOFTWARE 3-D Helicopter Simulation \$29 Alge Blaster 29 Bank Street Writer Plus
SQ2 51 Wonder Plus by Bourbaki 59 X Tree 29 OTHER MS-DOS SOFTWARE 3-D Helicopter Simulation \$29 Alge Blaster 29 Bank Street Writer Plus
SQ2 51 Wonder Plus by Bourbaki 59 X Tree 29 OTHER MS-DOS SOFTWARE 3-D Helicopter Simulation \$ 29 Alge Blaster 29 Bank Street Writer Plus 59 Certificate Maker 24 Championship Golf 26 Dollars and \$ense 99 F-15 Strike Eagle 23 Gato 10
SQ2 51 Wonder Plus by Bourbaki 59 X Tree 29 OTHER MS-DOS SOFTWARE 3-D Helicopter Simulation \$ 29 Alge Blaster 29 Bank Street Writer Plus 59 Certificate Maker 24 Championship Golf 26 Dollars and \$ense 99 F-15 Strike Eagle 23 Gato 10
SQ2 51 Wonder Plus by Bourbaki 59 X Tree 29 OTHER MS-DOS SOFTWARE 3-D Helicopter Simulation \$ 29 Alge Blaster 29 Bank Street Writer Plus 59 Certificate Maker 24 Certificate Maker 24 Championship Golf 26 Dollars and \$ense 99 F-15 Strike Eagle 23 Gato 10 Gunship 32 Hitchhikers Guide to the Galaxy 19
SQ2 51 Wonder Plus by Bourbaki 59 X Tree 29 OTHER MS-DOS SOFTWARE 3-D Helicopter Simulation \$ 29 Alge Blaster 29 Bank Street Writer Plus 59 Certificate Maker 24 Certificate Maker 24 Championship Golf 26 Dollars and \$ense 99 F-15 Strike Eagle 23 Gato 10 Gunship 32 Hitchhikers Guide to the Galaxy 19
SQ2 51 Wonder Plus by Bourbaki 59 X Tree 29 OTHER MS-DOS SOFTWARE 3-D Helicopter Simulation \$ 29 Alge Blaster 29 Bank Street Writer Plus 59 Certificate Maker 24 Certificate Maker 24 Championship Golf 26 Dollars and \$ense 99 F-15 Strike Eagle 23 Gato 10 Gunship 32 Hitchhikers Guide to the Galaxy 19
SQ2 51 Wonder Plus by Bourbaki 59 X Tree 29 OTHER MS-DOS SOFTWARE 3-D Helicopter Simulation \$ 29 Alge Blaster 29 Bank Street Writer Plus 59 Certificate Maker 24 Certificate Maker 24 Championship Golf 26 Dollars and \$ense 99 F-15 Strike Eagle 23 Gato 10 Gunship 32 Hitchhikers Guide to the Galaxy 19
SQ2 51 Wonder Plus by Bourbaki 59 X Tree 29 OTHER MS-DOS SOFTWARE 3-D Helicopter Simulation \$ 29 Alge Blaster 29 Bank Street Writer Plus 59 Certificate Maker 24 Certificate Maker 24 Championship Golf 26 Dollars and \$ense 99 F-15 Strike Eagle 23 Gato 10 Gunship 32 Hitchhikers Guide to the Galaxy 19
SQ2 51 Wonder Plus by Bourbaki 59 X Tree 29 OTHER MS-DOS SOFTWARE 3-D Helicopter Simulation \$ 29 Alge Blaster 29 Bank Street Writer Plus 59 Certificate Maker 24 Certificate Maker 24 Championship Golf 26 Dollars and \$ense 99 F-15 Strike Eagle 23 Gato 10 Gunship 32 Hitchhikers Guide to the Galaxy 19
SQ2 51 Wonder Plus by Bourbaki 59 X Tree 29 OTHER MS-DOS SOFTWARE 3-D Helicopter Simulation \$ 29 Alge Blaster 29 Bank Street Writer Plus 59 Certificate Maker 24 Certificate Maker 24 Championship Golf 26 Dollars and \$ense 99 F-15 Strike Eagle 23 Gato 10 Gunship 32 Hitchhikers Guide to the Galaxy 19
SQ2 51 Wonder Plus by Bourbaki 59 X Tree 29 OTHER MS-DOS SOFTWARE 3-D Helicopter Simulation \$ 29 Alge Blaster 29 Bank Street Writer Plus 59 Certificate Maker 24 Certificate Maker 24 Championship Golf 26 Dollars and \$ense 99 F-15 Strike Eagle 23 Gato 10 Gunship 32 Hitchhikers Guide to the Galaxy 19
SQ2 51 Wonder Plus by Bourbaki 59 X Tree 29 OTHER MS-DOS SOFTWARE 3-D Helicopter Simulation \$ 29 Alge Blaster 29 Bank Street Writer Plus 59 Certificate Maker 24 Certificate Maker 24 Championship Golf 26 Dollars and \$ense 99 F-15 Strike Eagle 23 Gato 10 Gunship 32 Hitchhikers Guide to the Galaxy 19
SQ2 51 Wonder Plus by Bourbaki. 59 STree 29 OTHER MS-DOS SOFTWARE 3-D Helicopter Simulation 29 Alge Blaster 29 Bank Street Writer Plus 59 Certificate Maker 24 Championship Golf 26 Dollars and \$ense 99 F-15 Strike Eagle 23 Gato 10 Jet 32 Kings Quest I 32 Kings Quest II 32 Leather Goddess of Phoebos 25 Leisure Suit Larry. 26 Managing Your Money 115 Mastertype 26 Math Blaster Plus 29 Mean 18. Ultimate Golf 29
SQ2 51 Wonder Plus by Bourbaki. 59 STree 29 OTHER MS-DOS SOFTWARE 3-D Helicopter Simulation 29 Alge Blaster 29 Bank Street Writer Plus 59 Certificate Maker 24 Championship Golf 26 Dollars and \$ense 99 F-15 Strike Eagle 23 Gato 10 Jet 32 Kings Quest I 32 Kings Quest II 32 Leather Goddess of Phoebos 25 Leisure Suit Larry. 26 Managing Your Money 115 Mastertype 26 Math Blaster Plus 29 Mean 18. Ultimate Golf 29
SQ2 51 Wonder Plus by Bourbaki. 59 STree 29 OTHER MS-DOS SOFTWARE 3-D Helicopter Simulation 29 Alge Blaster 29 Bank Street Writer Plus 59 Certificate Maker 24 Certificate Maker 24 Certificate Maker 24 Championship Golf 26 Dollars and \$ense 99 F-15 Strike Eagle 23 Gato 10 Gunship 32 Hitchhikers Guide to the Galaxy 19 Jet 35 Kings Quest I 32 Kings Quest II 32 Kings Quest III 32 Leisure Suit Larry. 26 Managing Your Money 115 Master Plus. 29 Mean 18, Ultimate Golf 29 Microsoft Elipht Simulator 33
SQ2 51 Wonder Plus by Bourbaki. 59 STree 29 OTHER MS-DOS SOFTWARE 3-D Helicopter Simulation 29 Alge Blaster 29 Bank Street Writer Plus 59 Certificate Maker 24 Certificate Maker 24 Certificate Maker 24 Championship Golf 26 Dollars and \$ense 99 F-15 Strike Eagle 23 Gato 10 Gunship 32 Hitchhikers Guide to the Galaxy 19 Jet 35 Kings Quest I 32 Kings Quest II 32 Kings Quest III 32 Leisure Suit Larry. 26 Managing Your Money 115 Master Plus. 29 Mean 18, Ultimate Golf 29 Microsoft Elipht Simulator 33
SQ2 51 Wonder Plus by Bourbaki. 59 STree 29 OTHER MS-DOS SOFTWARE 3-D Helicopter Simulation 29 Alge Blaster 29 Bank Street Writer Plus 59 Certificate Maker 24 Certificate Maker 24 Certificate Maker 24 Championship Golf 26 Dollars and \$ense 99 F-15 Strike Eagle 23 Gato 10 Gunship 32 Hitchhikers Guide to the Galaxy 19 Jet 35 Kings Quest I 32 Kings Quest II 32 Kings Quest III 32 Leisure Suit Larry. 26 Managing Your Money 115 Master Plus. 29 Mean 18, Ultimate Golf 29 Microsoft Elipht Simulator 33
SQ2 51 Wonder Plus by Bourbaki. 59 STree 29 OTHER MS-DOS SOFTWARE 3-D Helicopter Simulation 29 Alge Blaster 29 Bank Street Writer Plus 59 Certificate Maker 24 Certificate Maker 24 Certificate Maker 24 Championship Golf 26 Dollars and \$ense 99 F-15 Strike Eagle 23 Gato 10 Gunship 32 Hitchhikers Guide to the Galaxy 19 Jet 35 Kings Quest I 32 Kings Quest II 32 Kings Quest III 32 Leisure Suit Larry. 26 Managing Your Money 115 Master Plus. 29 Mean 18, Ultimate Golf 29 Microsoft Elipht Simulator 33
SQ2 51 Wonder Plus by Bourbaki. 59 X Tree 29 OTHER MS-DOS SOFTWARE 3-D Helicopter Simulation 29 Alge Blaster 29 Bank Street Writer Plus 59 Certificate Maker 24 Certificate Maker Library #1 24 Championship Golf 26 Dollars and \$ense 99 F-15 Strike Eagle 23 Gato 10 Jet 32 Karateka 22 Kings Quest I 32 Kings Quest II 32 Leather Goddess of Phoebos 25 Leisure Suit Larry 26 Managing Your Money 115 Mastertype 26 Math Blaster Plus 29 Micro Cookbook 28 Micro Cookbook 29 Micro Cookbook 29 Silent Service 39 <tr< td=""></tr<>
SQ2 51 Wonder Plus by Bourbaki. 59 V Tree 29 OTHER MS-DOS SOFTWARE 3-D Helicopter Simulation \$ 29 Alge Blaster 29 Bank Street Writer Plus 59 Certificate Maker 24 Championship Golf 26 Dollars and \$ense 99 F-15 Strike Eagle 23 Gato 10 Gunship 32 Hitchhikers Guide to the Galaxy 19 Jet 35 Kings Quest I 32 Kings Quest II 32 Leisure Suit Larry 26 Managing Your Money 115 Master Plus 29 Mean 18, Ultimate Golf 29 Microsoft Flight Simulator 33 NFL Challenge 69 Reader Rabbit 26 Silent Service 23
SQ2 51 Wonder Plus by Bourbaki. 59 X Tree 29 OTHER MS-DOS SOFTWARE 3-D Helicopter Simulation 29 Alge Blaster 29 Bank Street Writer Plus 59 Certificate Maker 24 Certificate Maker Library #1 24 Championship Golf 26 Dollars and \$ense 99 F-15 Strike Eagle 23 Gato 10 Jet 32 Karateka 22 Kings Quest I 32 Kings Quest II 32 Leather Goddess of Phoebos 25 Leisure Suit Larry 26 Managing Your Money 115 Mastertype 26 Math Blaster Plus 29 Micro Cookbook 28 Micro Cookbook 29 Micro Cookbook 29 Silent Service 39 <tr< td=""></tr<>

Zork I 25 **MS-DOS BOOKS**

1-2-3 Business Formula Hbook\$15 1-2-3 Command Language15

Word Attack 29

1-2-3 for Business, 2nd Edition	.\$15
1-2-3 Macro Library Handbook	. 15
1-2-3 Tips, Tricks & Traps, 2nd Edition	15
Using 1-2-3, Special Edition	17
C Programmer's Library	19
C Self-Study Guide	14
dBASE III Plus Handbook	
IBM BASIC Handbook	
Inside the IBM-PC	16
Inside the IBM-PC with software	26
MS-DOS Advanced	17
MS-DOS Quick Reference Guide	4
MS-DOS Users Guide 2nd Edition	16
Nortons Programmers Guide	15
Running MS-DOS	17
Turbo PASCAL for BASIC Programmers	15
Using 1-2-3 with software	22
Using Dollars and \$ense	15
Using Managing Your Money	16
Using Paradox	17
Using Q & A	15
Using Reflex	15
Using Symphony	19
Using WordPerfect	15
WordPerfect Tips, Tricks & Traps	17

BUY FROM US RIGHT NOW (Please read the fine print first)

Our inventory is so large it can not be listed completely. Please call us if you do not see what you completely. Please call us it you do not see what you want. Chances are, we have it or can get it right away. Because of the time lag in magazine advertising, prices are subject to change without notice. Our prices are for mail order only. We are only human, so we decline responsibility for typographical errors. We welcome your company and/or personal checks. We use TeleCheck. Please follow these TeleCheck percent the decline. regulations. The check must be drawn on a U.S. or Canadian bank and be payable in U.S. Dollars. Your check must be bank printed and contain your street check must be bank printed and contain your street address (not P.O. Box or APO/FPO) and telephone number. The signature must exactly match the name printed on the check. If your check does not meet these requirements, allow three weeks check clearance time. We also accept American Express, MasterCard, Visa, Cashier's Checks, electronic funds transfer, and we ship COD. COD's and motor freight shipments may require a deposit. Some special items may require a deposit. Solid special items may require a deposit. All COD's require cash on delivery. Company and /or personal checks can **NOT** be accepted in payment of COD shipment. Your credit card is not charged until we ship your order. Ground shipping charges are included on all orders over \$100. Add shipping to all orders under \$100. We do not collect state sales tax on orders shipped outside of Texas. Orders placed by 5 PM will be shipped the next day if stock is on hand. Your order will leave before we go home. The responsibility of suitability of software rests with the purchaser. Due to the nature of the business and product, there are NO REFUNDS ON SOFTWARE. Please do not buy software from us if you are not sure it will work for you. SOFTWARE IS NOT RETURNABLE. Software support is provided by the manufacturer. We will PROVIDE REPLACEMENT ONLY if your disk is defective, if you notify us within 30 days after delivery of your merchandise. Please call us for help and instructions should you have a problem

GOOD AS GOLD WARRANTY

We want you to be happy with your purchase. All items we offer carry the manufacturer's warranty. and any problem you might have in service will be handled by his service organization. Please call us should you have any difficulty in obtaining service. Your satisfaction is our goal and we back it up with a 30 day money-back guarantee (except software). We will be happy to mail you a copy of the complete warranty details on request.

ORDER TOLL FREE! 1-800-527-0347

Attention TRS-80[™] Owners! End of year SUPER-SALE TRS-80 SOFTWARE · All new packages · Support not included.

"The King of Utilities" for TRS-80 and all popular operating systems Super Utility + Mod III & I - Disk repair plus 65 functions with manual. \$49.95 \$49.95 Super Utility + 4 (same as above for TRS-80 Model 4, 4P, 4D) Using Super Utility+ extra 175 pg. book. Free with purchase of SU+! \$FREE PowerMail+ (specify 4, III or I) Five Star mailing list-data system! \$59.95 FREE Text-Merge Form Letter Option with purchase of PowerMAILI \$FREE PowerSCRIPT - major enhancement for SCRIPSIT 4, III and I \$24.95 PowerDraw (animated screen graphics! Easy to use.) \$19.95 PowerDOT 2.0 (for printers. Mix text with graphics - no problem) \$19.95 ST-80 III Communications w/ FREE mini BBS! Specify Mod III or I \$39.95

PowerDriver Plus for SuperSCRIPSI1 *** & SCRIPSI1 PRO	Jim
allows PC and EPSON type printers to be used.	\$19.9
Neat Utilities for Hard disk and/or flopples:	
LDOS™ ToolBox (hard disk check, repair, modify, much	more!) \$29.9
Model 4 ToolBelt (same for Model 4 TRSDOS 6 use)	\$29.9
Back/Rest Super Fast Hard Disk Backup & Restore	\$39.9
Superior Drivers for Tandy hard disk systems (Auto-boot	on 4P!) \$49.9
Game Disk - Android Nim, Snake Eggs, Dancing Demons	. 3 more! \$ 7.9

Do you have a new MS-DOS[™] computer or PC compatible? And do you have a LOT of data from your TRS-80™ that you'd like to bring over and have access to? Like your word processing files, spreadsheet, database, etc.? Without retyping them, of course. How about BASIC programs you've written or had written that you'd like to keep using with MS-DOS? Or DeskMate™ or PFS™ files?

We can help you. It's easy. TRSCROSS[™] 2.0 is the answer.

TRSCROSS™ runs in your PC or compatible, yet directly reads your double-density TRS-80™ diskettes, so that you may simply copy them over to MS-DOS. Converts while copying. Everything is done in ONE STEP! Easy and fast. Allows you to transfer files both directions too!

SCRIPSIT™ and SuperSCRIPSIT™ files are NO problem!

Exclusive feature! Only TRSCROSS 2.0 converts SuperSCRIPSIT or SCRIPSIT files to ASCII, while copying! This is a tremendous time-saver to you, as other transfer programs will require you to go back to the TRS-80 and convert your files to ASCII first before transfer is even possible. What a waste of time! We do it all right there in one pass on your PC.

You may now obtain TRSCROSS from your local Tandy computer dealer by requesting Cat. No. 90-3212.

FOUR STAR review in the 2/87 80-MICRO! Glowing review in the 1/87 COMPUTER SHOPPER! Highly recommended in The Lawyer's PC™!

TRSCROSS now supports copying from high-capacity drives (1.2MB), even more improved BASIC conversion and LS-DOS 6.3 and LDOS 5.3 are fully supported. If you have any questions, please write or call.

We have thousands of letters/comments on-file complimenting us on the ease of use in transferring files with TRSCROSS. Save yourself time and trouble.

Only \$89.95

In Stock - Same day Shipping!

TRSCROSS cannot convert machine language programs (/CMD) - nor can any other conversion product.

Please add \$3 shipping/handling. For COD add \$2. Texas residents must add sales tax. Orders must be prepaid. Viss/MC OK • Orders shipped within 24 working hours. All products work as advertised.



Publisher Associate Publisher Editor-In-Chief Managing Editor Senior Editor **Review Editor** Copy Editor Technical Writer Technical Editors **Disk Series Technical Editor** Associate Editors Director of Sale Eastern Sales Manager Western Sales Manager West Coast Office Advertising Coordinator Marketing Director Staff Administrator Art Director **Ad/Graphics Production** Director of **Corporate Production** Manufacturing Manager Typesetting Manager Typographer President Vice President/ General Manager **Business Manager Director of Credit** Sales And Collection **Circulation Director Circulation Manager Direct Marketing Manager Direct Sales Manager** Newsstand Sales Audits and Statistics Manager Cecile Giguere **Special Products Director** Paul Finch Founder

5

5

95

95

15

95

Jim McBrian William J. Smith Michael E. Nadeau Paula Noonan Dorothy Rosa Mark Reynolds David I Andrews David S. Veale Mare-Anne Jarvela Beverly Woodbury Keith Johnson Hardin Brothers Harry Bee David Goben Thomas L. Quindry

Brenner K. Fuller 1-800-441-4403

Diane Fuller Suite #201 3350 W. Bayshore Road Palo Alto, CA 94303 415-328-3470 Whitney Karr Melinda J. Baker lanet Calhoun

Lou Ann Morin Holly Vance

Dennis Christensen Susan Gross Linda P. Canale Lisa Jaillet

Michael S. Perlis

Roger Murphy Renee Dynan

William M. Boyer Frank S. Smith Bonnie Welsh Paul Ruess Elizabeth R. Kehn Linda Ruth 1-800-343-0728

Wayne Green



Article submissions from our readers are welcomed and encouraged. Inquiries should be addressed to: Submissions Editor, 80 Elm Street, Peterborough, NH 03458. Include an SASE for a copy of "How to Write for 80 Micro." Payment for accepted articles is made at a rate of approximately \$50 per printed page; all rights are purchased.

Contents **MARCH 1988**

Features

30	The	1000	TX:
	Vive		
	Diffe	erenc	e
	TT 1	T	1.1

How does Tandy's top 1000 model compare with the rest of the PC-compatible world? by David A. Williams

36 Menus à la Carte

Design your menus for reuse. by William McMullan

41 Files by Number Call up data files with just one keystroke. by David Leithauser

46 Page Previewer

See how your document will appear on paper before you print it. by Dale Rogerson

51 The Big Backup An orderly approach is best when backing up a hard drive's files. by David A. Williams



On Our Cover The new Tandy 1000 TX offers 80286 speed at an 8088 price. See David Williams' evaluation of this computer on page 30. Photography by Larry Dunn

The program listings included with 80 Micro run on all Tandy MS-DOS computers unless otherwise noted. The Model 2000 and Tandy 600 are not true MS-DOS compatibles, and we do not cover either computer.

Departments

- 6 The 80 Micro **Disk Series Index**
- 8 Side Tracks by Michael E. Nadeau

13 Feedback Loop

16 Pulse Train

by Ron White

20 Info Line

compiled by Mark E. Reynolds

26 Reviews

Keynotes Xywrite III Plus Show Me! American Investor and Millionaire II EZ-Forms Executive 1.2 Bookmark 1.2

65 Advertiser Index

66 Reader Forum

- **68 Fine Lines** by Harry Bee
- 70 How to Use 80 Micro **Program Listings**

71 The Next Step by Hardin Brothers

80 Input

80 Micro (ISSN-0744-7868) is published monthly by IDG Communications/Peterborough Inc., 80 Elm St., Peterborough, NH 03458. Phone: 603-924-9471. Second class postage paid at Peterborough, NH and additional mailing offices. (Canadian second class mail registration number 9563.) Subscription rates in U.S. are \$24.97 for one year, \$38 for two years, and \$53 for three years. In Canada, \$45.97—one year only, Canadian funds. In Mexico, \$29.97—one year only, U.S. funds drawn on a U.S. bank. Nationally distributed by International Circulation Distributors. Foreign subscriptions (surface mail), \$44.97—one year only, U.S. funds drawn on a U.S. bank. Foreign subscriptions (surface mail), please inquire. In South Africa contact 80 Micro, P.O. Box 782815, Sandton, South Africa 2146. All subscription correspondence should be addressed to 80 Micro, Subscription Department, P.O. Box 981, Farmingdale, NY 11737. Please include your address table with any correspondence. Postmaster. Send address changes to 80 Micro, Subscription Bervices, P.O. Box 981, Farmingdale, NY 11737. Send Canadian changes of address to 80 Micro, P.O. Box 1051, Fort Erie, Ontario L2A 5N8, Canada. Return postage guaranteed. Entire contents ©copyright 1988 by IDG Communications/Peterborough Inc. No part of this publication may be reprinted, or reproduced by any means, without prior written permission from the publisher. All programs are published for personal use only. All rights reserved.

TANDY MS-DOS & TRS 80[™] SOFTWARE

SMALL BUSINESS ACCOUNTING with PAYROLL \$99.95

Based on the Dome Bookkeeping Record #612, this program handles bookkeeping and payroll for a small business. Bookkeeper provides single entry ledgers with categories for income and expenses, computes monthly and yearly summaries. Fiscal year can start with any month. Payroll handles up to 99 employees with automatic computation of F.I.C.A. and federal income tax. State tax and three optional deductions also included. Prints payroll and expense checks. Computes monthly, quarterly, and yearly summaries as well as Form 941 reports and W-2 forms. Simple and easy to learnideal for first-time computer users.

MAILING LIST \$99.95

Build and maintain mailing lists of up to 32,767 names. Up to five-line labels including title, first and last names, optional second line, address, city, state, zip code, optional fifth line, and telephone number. Sort or search for names by any field. Print labels in 1, 2, 3, or 4 adjustable columns or on envelopes. Print form letters with any substitutions. Includes 14 user-defined key groups for combining different lists into one file.

HOME BUDGET and CHECKBOOK ANALYST \$59.95

A complete checkbook program together with budgeting, income and expense analysis, comparisons, and projections. Computes current checking balance. Also handles non-check expenses, bank debits, and income. Monthly and year-to-date summaries, yearly projections based on data through a known month. Monthly expenses compared to pre-established budget.

TRS-80[™] SOFTWARE

TYPITALL Word Processor \$69.95 \$99.95 TYPITALL with Spelling Checker

Word Processor upwardly compatible with SCRIPSIT-it reads your old SCRIPSIT files and uses the same formatting and cursor movement commands - but it is a completely different word processor with many advanced features.

SYSTEM DIAGNOSTIC \$69.95

Complete tests for every component of your TRS-80 Model 1, 3, or 4 (separate versions necessary for each model).

SMART TERMINAL \$39.95

The intelligent communications program for TRS-80 1, 3, or 4.

HOWE SOFTWARE

64 Windmill Road Armonk, New York 10504 (914) 273 - 3998

24-Hour TOLL-FREE Order Number: Outside California call:

(800) 428 - 7825, ext. 169 Inside California call:

(800) 428 - 7824, ext. 169

Terms: checks, Visa, Master Card, or C.O.D. Shipping and handling: \$3.00. Canada, Mexico, Hawaii: \$6.00 Air mail overseas: \$17.00. New York residents add sales tax.

30-day Money Back Guarantee! *TRS-80 is a trademark of Tandy Corp.

The 80 Micro Disk Series: 1000/1200/3000

80 Micro comes to the rescue of Tandy 1000, 1200, and 3000 owners. Now you don't have to type in the MS-DOS programs that appear in 80 Micro. They are available on a quarterly basis. You will need the appropriate issues as documentation to use the programs. Listed below are the directories for the quarterly disks by issue, article title, and page number

To order, call toll-free 1-800-258-5473, 24 hours a day, seven days a week, or mail your request to us with payment enclosed. The price for each disk is \$17.95, including postage and handling. The disk for the January-March 1988 programs will be available in mid-January 1988.

OUARTERLY DIRECTORY

July-September 1987

July

Tally and Track, p. 44; Taking Stock of Your Stock, p. 50; The No-Nonsense Disk Editor, p. 63; Easy Labels, p. 76; John's MS-DOS Column, p. 84; Fixes and Updates, p. 87

August

Data to Order, p. 69; Communal Data Entry, p. 75; Test Tester, p. 78 September

Calendars to Go, p. 73

October-December 1987

October

Life Above 640K (Turbo Pascal), p. 44; Land of the Bulging Files, p. 56 November

Make It Snappy, p. 44; No More Pencils, No More Rulers, p. 57 December

Add Pizzazz to Your Characters, p. 46; Label Your Disks ... Automatically, p. 69

January-March 1988

January

Special Delivery, p. 28; Testing All Keys, p. 42; Same Old Routines, p. 49; The Next Step, p.82

February

Help Yourselfl, p. 41; The Amazing Shrinking Program, p. 47; Ready, Aim, Fire!, p. 61; The Next Step, p. 91

March Menus à la Carte, p. 36; Files by Number, p. 41; Page Previewer, p. 46;

The Next Step, p. 71 80 Micro is a publication of IDG Communications, the world's largest publisher of computer-related information. IDG Communications publishes over 90 computer publications in 33 countries. Fourteen million people read one or more IDG Communications publications each month. IDG Communica-tions contribute to the IDG News Service offering the latest domestic and international computer news. IDG Communications publications include: ARGENTINA'S Computerworld Malaysia, Computer world Hong Kong, Computerworld SE Asia; AUSTRALIA'S Computerworld Malaysia, Computer-world Hong Kong, Computerworld SE Asia; AUSTRALIA'S Computerworld Australia, Communica-tions World, Australian PC World, Australian Maeworld; AUSTRIA'S Computerworld Settreich; BRAZIL'S DataNews, PC Mundo, Micro Mundo; CANADA'S Computer Data; CHILE'S Informatica, Computacion Personal; DENMARK'S Computerworld Danmark, PC World Danmark, CHILE'S Informatica, Gruptacion Personal; DENMARK'S Computerworld Danmark, PC World Danmark, THLAND'S Tie-vorliko, Mikro; FRANCE'S Telecom's International, Distributique, InfoPC, Le Mondo Des Telecoms; GREECE'S Micro and Computer Age; HUNGARY'S Computerworld/MsZI, PC Mikrovilag; INDIA'S Data-guest; ISRAEL'S People & Computers Weekly, People & Computerworld Mexico; THA ND'S Computerworld Mosteriands, PC World Benelux; NEW ZEALAND'S Computerworld Netherlands, PC World Benelux; NEW ZEALAND'S Computerworld Netherlands, PC World More; PEOPLE'S REPUBLIC OF CHINA'S China Com-puterworld, China Computer World Korea; PAN'S CIMWORLD, Computerworld Schweiz, OMRWAY'S Computerworld More, PC World More; SMIYS CIMWORLD, Computerworld Schweiz, UNITED KINGDOM'S Computer Week, BC Today, ICL Today, PC Business World, LOTUS; UNITED STATES' AmingaWorld, CD-ROM Review, CIO, Computer World, PC Business World, Mac-intosh Today, MacWorld, Computer & Software, Micro Marketworld/Lebhar-Friedman, Network World, PC World, Portabile Computer & Software, Micro Marketworld/Lebhar-Friedman, Network World, PC World, Portabile Computer & Software, Micro Ma 80 Micro is a publication of IDG Communications, the world's largest publisher of computer-related

PC Woone. Problems with Subscriptions: Send a description of the problem and your current and/or most recent address to: 80 Micro, Subscription Department, P.O. Box 881, Farmingdale, NY 11737. Problems with Disk Series Circulation: Address correspondence to Disk Series, 80 Elm St., Peterbor-ough, NH 03458. Problems with Advertisers: Send a description of the problem and your current address to: 80 Micro, Rt. 101 & Elm Street, Peterborough, NH 03458. If urgent, call 1-800-441-4403. Change of Address: Send oid label or copy of old address and new address to: 80 Micro, P.O. Box 981, Farmingdale, NY 11737. Please give eight weeks advance notice. Microfilm: This publication is available in microform from University Microfilms International. United States address: 300 North Zeeb Road, Dept. P.R., Ann Arbor, MI 48106. Foreign address: 18 Bedford Row, Dept. PR., London, WC1FAEJ, England. Deslers: Contact Elizabeth R. Kehn, Retail Sales Manager, 80 Micro, Elm St., Peterborough, NH 03458. (800) 343-0728.

03458. (800) 343-0728.

Complete and Easy... and only \$16!

Farsons Fectimology

Complete Money Management Accounting System ... CPA-designed for home &

- business Manages cash, checking, savings &
 - credit cards Smart checkbook balancer – makes short
 - work of the toughest bank Handles up to 999 accounts & 24000 transactions per year

Prepares & Prints a Wealth of Reports . . Financial statements (4 types

- including net worth) Inquiry reports (3 types) General ledger & accountant's
 - trial balance

Now Including ...

IONE

- Automatic transactions Financial calculator computes interest rates,
 - loan payments, prints
 - amortization schedules

VERSION 4.0

- Journal entries
 - And more

Plus These Important Additional Features

Budgeting

- Fast financial data base with 3-way look-up
- · Pop-up calculator
- Works great with monochrome Graphics
- & color monitors Not copy-protected

VISA, MasterCard & COD orders call:

1-800-223-6925 (In Iowa 319/373-0224)

Here it is. You won't find software that's easier to use:

- Requires no accounting knowledge
- Completely menu-driven with on-line help
- 93-page fully indexed tutorial manual (on disk)

A Proven Track Record. Hard to believe the \$16 price? Don't worry. MoneyCounts® has been marketed for three years and is continually receiving rave reviews. There's no catch. This is a fully functional system that compares with products selling for \$99 and more.

Same-Day Shipping. Order today and own MoneyCounts® for only \$16! Add \$3 shipping and handling (outside North America add \$7). Iowa residents please add 4% sales tax. Send check or money order payable to Parsons Technology. VISA and MasterCard orders welcome.



MoneyCounts" requires IBM or compatible computer with two disk drives (or a hard disk drive), 192k or more memory, DOS 2.0 or later and printer.

Name:	
Address:	
City/State/Zip:	
Phone:	
Check Money Order VISA	_MasterCard
Card #	Exp. Date

SIDE TRACKS



Know Thy Reader

by Michael Nadeau

FFK now thy reader" is one of an editor's Ten Commandments. "Don't trust surveys" is another. Having stated this, I'd like to tell you about the results of a recent 80 Micro reader survey.

Last fall, we mailed 1,000 questionnaires to a random sampling of our subscribers. Nearly 500 responded. The survey was designed to reveal three things about our readership: what computers you use, your interests, and your level of computer expertise. Much of what we learned was expected, but you did surprise us in a few instances.

Before I get into specifics, keep in mind that this survey was mailed when 80 Micro covered both TRSDOS and MS-DOS computers. Unless otherwise noted, the totals and percentages I cite here represent only the MS-DOS respondents. Of the 492 questionnaires returned, 278 came from Tandy MS-DOS users.

Tandys of Choice

As anticipated, Tandy 1000 users (255) greatly outnumbered users of other Tandy MS-DOS models (49). Tandy 3000 ownership was next highest with 25. The 1200, 2000, and 4000 accounted for 24 responses. (Multiple model ownership explains these figures adding up to more than 278.)

The most popular 1000 was the original model, with 118 responses. The SX was next with 98, then the EX with 36. The HX and TX claimed a total of three responses each. I expect the EX and the newer HX to remain less popular than both the SX and TX. While the lower-end 1000s appeal to entry-level buyers, they offer less expandability for small-business owners and computer-using professionals, who represent larger markets for Tandy.

I also expect to see more 3000 owners reading 80 Micro in the near future. The price is dropping to within reach of many traditional 1000 buyers; some mail-order franchises have discounted the price of the 3000 HL to about the retail price of a 1000 TX. The 1400 LT should come on strong, too. It's a solid unit priced (\$1,200 discount) to seize a good chunk of the MS-DOS portable market.

Your Likes and Dislikes

We asked three questions to determine your computing interests: One concerned feature articles, and the others concerned software and hardware reviews, respectively.

Of the 16 topics listed on the questionnaire, 10 drew a 20 percent or higher response. (Readers were asked to choose three items.) Those topics, in order, were software reviews (45 percent), MS-DOS tutorials (44 percent), type-in utilities (36 percent), business-related programs (33 percent), batch file tutorials (30 percent), hardware reviews and telecommunications (24 percent each), graphics and Basic tutorials (23 percent each), and games (22 percent).

This is the first 80 Micro survey I can recall where utilities did not rank first in interest. Also, the urge to program seems not to be as strong as it once was. My interpretation is that computer users, or more specifically, MS-DOS computer users, are more application-oriented now.

Productivity—which I take to mean getting the job done in the most efficient manner possible is the primary pursuit of our readers. Technical knowledge and recreation are still important, but only secondarily.

The top software review items were utilities (27 percent), word processors and personal finance software (26 percent each), desktop publishing products (24 percent), data base managers (23 percent), communications and educational software (21 percent each), and games and programming languages (20 percent each).

Notable here are the items with the lowest response: networking products (9 percent), business graphics (10 percent), general ledger/accounting software (13 percent), and spreadsheets (18 percent). I can understand interest in networking being so low; few home users or small businesses need it. I did expect a more enthusiastic response to the business-related topics.

I suspect that readers tended to choose items that piqued their interest rather than those of immediate use to them. For instance, I doubt that 24 percent of our readers are actually using desktop publishing. The topic is "hot," however, and that promotes interest that otherwise might not exist among computer users.

You were clear on your choices of hardware items to review: Hard drives (42 percent), multifunction boards (35 percent), printers (31 percent), memory (24 percent), and modems (23 percent) outpaced the rest of the field. Surprisingly low were keyboards (4 percent), monitors (8 percent), and EGA/VGA adapters (15 percent).

Apparently, a lot of you are looking to buy hardware, especially hard drives, multifunction boards, and printers. Look for advice on these items in upcoming issues. I attribute the low ratings for keyboards, monitors, and video adapters to a lack of awareness of alternatives.

Tandy would have its customers believe that they must stick with its hardware, but several companies are developing better keyboards and video adapters specifically for the Tandy 1000. Many inexpensive, high-quality, third-party monitors are available for your Tandy. We plan to review these items despite their low ratings on the survey.

Level of Coverage

The survey wasn't successful in telling us if we were hitting our readers at the right level. I can only make guesses by reading between the lines.

First, the facts: You've owned your computer for an average of 3.66 years—a relatively long time. You use your computer mostly at home for personal tasks (89 percent) and at home for business (64 percent). Only 30 percent of you use them at work.

You rate yourselves as beginning to intermediate Basic programmers with little interest in other programming languages. You generally agree that the magazine is easy to read and disagree with the statements that the magazine is too technical and that the magazine isn't technical enough. The other computer magazines you read tend not to be very technical.

I have no solid conclusion on your average level of expertise. My guess is that the level of 80 *Micro's* content is close to what you need. In the next survey, I hope to reword the questions so they'll provide more definitive answers.

The Trouble with Surveys

While surveys are an important tool for gauging reader interests, they have their faults. First, you never know if the person filling out a questionnaire interprets the questions the way you intended them to be understood. Second, there's no guarantee that the respondents represent the readership at large.

For example, I suspect that the number of TRSDOS users responding to the survey was out of proportion to the actual number of TRSDOSusing readers. Surveys based on reader service card responses contradict the numbers in this survey.

Finally, it's too easy to rationalize when the results aren't what was expected, dismissing them because you don't want to accept what they say. Consequently, we don't use surveys alone to determine the editorial direction of the magazine. They offer valuable information about your needs, but we also need interaction with individual readers, knowledge of the market, and good instincts to serve you well.



Your Need

Your writing is important to you, and it should be. It is an expression of who you are. And how your documents look when they are read is as important as what you have to say.

When you need a word processor that can help you achieve the professional and sophisticated look that you want in your writing, two things are most important: 1.) The ability to present your ideas on paper in a sharp, crisp, and attractive manner, and 2.) The ability to accomplish this quickly.

The #1 Solution

Advanced Features

80 MICRO Review, November 1985

The Professional Look Is Easy

Unlike other advanced software packages, LeScript is one of the easiest you'll ever use. One reason is, LeScript displays your text on the screen the way it is going to look printed - with headers, footers, indents, columns, footnotes, page numbers, line spacing, the works. LeScript even has the incredible ability to show you right on the screen the words that are italic. boldface, underlined,

Learning Is Easy

Ordering Is Easy

Call (305) 259-9397, if you are ready to make the move to the #1 rated word processor. We will be happy to answer your technical questions and assist you in placing your order. We take VISA, MasterCard, and C.O.D. orders right over the phone, and ship most orders the same day. Personal and company check orders are shipped after check clears.

Inportant: 1.7 The ability to present your ideas on paper in a sharp, crisp, and attractive manner, and 2.) The ability to accomplish this quickly. Interest Complex writing assignments with the ease and simplicity you never dreamed possible in an advanced word processing product. Advanced Features LeScript's features include Automatic Page Makeup, Automatic Multiple Columns, Automatic Form-Letter Mail-Merge, Automatic Footnotes, Automatic Outline Indenting, Auto- matic Key-Word Search Disk File Directories, Programmable Macro Keys, Proportional Printing, ability to change Font Styles and Sizes, Foreign Language Character support, over 250 Printers supported, Tandy 1000/2000 Keyboard support, and	thinks. There is no faster, more efficient way to generate text files. Learning Is Easy The LeScript users manual is written in plain English to help you acquire advanced word process- ing skills quickly. With LeScript's on-line help screens, self-paced tutor- ial, quick reference cards, and the many sample files you will have no trouble	ne computer DEASE RUSH ME: Script Demo Disk and Training Guide(\$199.95) Script IBM-PC/XT/AT compatible(\$199.95) ncludes Tandy 1000 and 2000 Script TRS-80 Model 1/3/4/4P/4D(\$199.95) Script TRS-80 Model 1/3/4/4P/4D(\$199.05) Script TRS-80 Model 1/3/4/4P/4D(\$199.05) Script TRS-80 Model 1/3/4/4P/4D(\$199.05) Script RAM Expansion Board Models 1, 3(\$139.00) Script RAM Expansion Board Models 1, 3(\$159.00) Meg RAM Expansion Board Models 4, 4P(\$159.00) Meg RAM Expansion Board Models 4, 4P(\$159.00) Script or Demo; or \$4 for Air Mail LeScript or Demo; or \$4 for Air Mail Total Enclosed Signature Signature Date D
		P.O. Box 361136 • Melbourne, FL 3204 (305) 259-9397
"LeScript is exceptional, may Find out why LeScry	P	

System requirements - IBM-PC Compatible: One disk drive, 128K memory, color or monochrome monitor, and DOS 2.0 or higher. TRS-80 Model 1/3/4/4D/4P: One disk drive and 48K memory.



Tandy Computers: Because <u>there is</u> <u>no better value.</u>™

The Tandy[®] 1400 LT

A price breakthrough in MS-DOS[®] portable computers. Introducing a portable computer that is a true IBM[®] PC compatible. With a removable rechargeable battery pack built in, the Tandy 1400 LT is perfect for people on the go like busy executives, sales personnel and journalists. And you can evenuse it in your office as a

full-fledged desktop computer.

Easy on the eyes! While many laptops have a standard liquid crystal display, the 1400 LT's 80-character by 25-line display utilizes the latest "supertwist" LCD technology. "Supertwist" alone is a big improvement in readablility. But since the 1400 LT is also *backlit*, it's one of the best LCD displays available.

The power of a

desktop computer. The Tandy 1400 LT's 8088equivalent microprocessor has a clock speed of 7.16 MHz (vs. 4.77 MHz for most other PCcompatible portable computers). The 768K RAM puts a tremendous amount of computing power into your hands. With 640K addressed by MS-DOS, and 128K for a RAM-based disk drive, you'll have plenty of memory for large spreadsheet and database applications. And you

Price applies at Radio Shack Computer Centers and participating stores and dealers. Monitor, applications software and enhanced keyboard sold separately. MS-DOS/Reg. TM Microsoft Corp. IBM/Reg. TM IBM Corp.

tor and an enhanced keyboard for the perfect office desktop system. The 1400 LT could be the solution to all your computing needs. **The convenience of 3**¹/₂" disks. Standard equipment includes two 720K 3¹/₂" built-in disk drives. The new standard in storage, pocket-sized

can even connect the 1400 LT to a color moni-

3¹/2" disks hold more programs and data and are more durable than 5¹/4" diskettes. What's more, the smaller size makes transporting disks easier—perfect for portables.

The "extras" are included. The Tandy 1400 LT comes with many standard features the competition considers extra-cost: a parallel printer adapter, RGBI and composite monitor outputs, an RS-232C serial adapter,

external keyboard adapter and a real-time clock. We even include the MS-DOS 3.2 operating system, as well as GW-BASIC software.

Come in today! Want the best in both worlds of computing for a terrific low price? The Tandy 1400 LT combines the best features of a desktop computer with the ultimate in portability. Don't leave the office without it—only \$1599. (25-3500)



A DIVISION OF TANDY CORPORATION Circle 75 on Reader Service card.





BIG SAVINGS ON A FULL COMPLEMENT OF RADIO SHACK COMPUTER PRODUCTS

159.00

199.00

619.00

459.00

110.00

199.00

199.00

99.00

78.00

69.00

99.00

165.00

85.00

119.00

99.00

345.00

249.00

119.00

559.00

259.00

169.00

 Tandy 1000 EX 1 Drive 256K
 429.00*

 Tandy 1000 SX 1 Drive 384K
 649.00

 Tandy 3000 HL 1 Drive 512K
 899.00*

 Tandy 3000 1 Drive 512K
 1199.00*

 Tandy 4000 1 Drive 1 Meg. Ram
 1959.00

 Tandy 1400 LT 2 Drive 768K
 1239.00

 Model IVD 64K with Deskmate
 510.00*

PRINTERS

Radio Shack DMP-106 80 CPS 169.00 Radio Shack DMP-130A 120 CPS 279.00 Radio Shack DMP-430 180 CPS 559.00 339.00 Radio Shack DWP-230 Daisy Wheel Tandy LP-1000 Laser Printer 1699.00 Star Micronics NP-10 100 CPS 169.00 Star Micronics NX-10 120 CPS 199.00 359.00 Star Micronics NX-15 120 CPS Panasonic P-1080i 120 CPS 189.00 Panasonic P-1091i 160 CPS 210.00 Panasonic P-1092i 240 CPS 349.00 Okidata 292 240 CPS 479.00 Okidata 192 + 200 CPS 329.00 Okidata 182 120 CPS 229.00

TANDY 1000 ACCESSORIES Tandy 1000 Disk Drive Kit Tandy 1000 EX 5¼" Ext. Drive Tandy 1000 20 Meg. Hard Card Osicard 20 Meg. Hard Card 128K Memory Plus Expansion Adp. PBJ Multi-Function Board (512K) PBJ X-Ram EMS Board (512K) PBJ X-Ram EMS Board (512K) PBJ Mini I/O (RS-232, Clock, Par.) 128K Ram Upgrade Kit 256K Ram Upgrade (for 1000SX) Logitech RS-232 Serial Mouse Plus 1200 Baud Modem Board Plus 300 Baud Modem Board CPI 1200 Baud Modem Board

TANDY MONITORS

Tandy VM-4 Green Monitor Tandy CM-11 RGB Color Monitor Tandy CM-5 RGB Color Monitor Tandy VM-5 TTL Green Monitor Tandy EGM-1 Enhanced Monitor Tandy Enhanced Graphics Adapt. Tandy Dual Display Adapt.

Sale prices thru 2-29-88

P.O. Box 1094

480 King Street

Littleton, MA 01460

IN MASSACHUSETTS CALL (617) 486-3193

The PJB XRAM Expanded Memory Board with 256K Ram, Upgradable to 2 Megabytes of Additional Memory, EMS Compatible, with Ram Disk Software 199.00

SOFTWARE BONUS

Order the PBJ MFB-1000 with 512K or the PBJ XRAM Board and receive the Leading Edge Word Processor with the Spell Checker a \$199.00 Value for only \$30.00!!

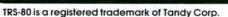
Prices are subject to change without notice. Please call for shipping charges. Prices in our retail store may be higher. Send for complete catalog.

SINCE 1973



- LOWEST POSSIBLE PRICES
- BEST POSSIBLE WARRANTY
- KNOWLEDGEABLE SALES STAFF
- TIMELY DELIVERY
- SHOPPING CONVENIENCE







edited by Beverly Woodbury

Accessing DOS from Basic

CAN A NEW 1000 TOP THE OLD MODEL 4?

Q. I've owned four Tandy computers—a Color Computer, a Model III, a Model 4, and a 1000 SX. Though each has offered clear advantages over the previous one, each has also had its disadvantages.

One of the advantages of the Model 4 is being able to access DOS commands from Basic. For example, I can copy a file from one drive to another without losing the Basic program. How can I do this with the 1000?

Model 4 Basic has a search-and-replace function. It also allows the use of words to designate specific program lines so that in programming it isn't necessary to remember the line numbers you want to refer back to. Furthermore, it enables you to scroll up and down in the listing. I haven't been able to find such a program for the 1000.—Arnold H. Eichert, Fort Lauderdale, FL

A. The Shell command in Basic allows access to DOS commands. To copy from one drive to another in Basic, use the command:

SHELL "COPY A:filename B:filename"

Take a look at a compiled Basic such as Microsoft's Quick Basic or Borland's Turbo Basic. Both have a search-and-replace function, use labels instead of line numbers, and scroll up and down in the listing. They also add several other features, particularly a significant increase in speed. They are more than worth their \$99 price.

WHAT'S IT FOR?

G. I have a 1000 SX, and I want to be able to boot an application program disk without having to install my start-up disk. In the quick reference guide that came with the computer, it says that at the A> prompt, I should type COPYDOS P, but I keep getting "Bad command" or "Bad file name" messages. I've tried it in lower- and uppercase. I've tried it with my MS-DOS/ GW-Basic 3.2 and the MS-DOS Supplemental Programs disk, but no luck. And that's another thing—what is the Supplemental Disk for? The manual doesn't mention it, and I've never used it.—Harry Spoerl, New Castle, DE

A. Copydos is an MS-DOS 2.11 command. It is not available in 3.2 (note the 2.11 on



the disk picture next to the Copydos command in Tandy's 1000 SX Quick Reference Guide). Use the SYS command to transfer the system files to your application program disk. You must then use the Copy command to copy the Command.COM file to your application disk. Assuming your DOS disk is in drive A and your application disk is in drive B, at the A> prompt, type in the following, pressing enter after each line:

SYS B:

COPY COMMAND.COM B:

Be aware that the system files plus the Command.COM file require 70,656 bytes of disk space. You must have at least that much space available on your application disk.

The Supplemental Disk contains several utilities, most of which are briefly explained in the quick reference guide. Backup.COM, FDisk.COM, HSECT.COM, MLFormat.COM, MLPart.COM, MLPart.SYS, Restore.COM, and Shiptrak.COM are all used for hard drives. EXE2BIN.EXE, LIB.EXE, and Link.EXE are used with assembly language files. Share.EXE is used in networking.

Append.COM sets a data file path. De-

Send your problems and solutions to Feedback Loop, 80 Micro, 80 Elm St., Peterborough, NH 03458. Where applicable, include the proper program name and version, the computer you're using (including any non-standard system configuration), the DOS version you're using, your phone number (not for publication unless you request it), and a selfaddressed, stamped envelope. bug.COM is used to create and assemble small assembly language files, follow the processing of a program to "debug" (find error and correct it), and look at areas of memory or disk. Edlin.COM is a limited word processor. KEYCNVRT.SYS changes some keyboard generated codes to make them compatible with some application programs. The keys affected are the backslash (\), vertical line (|), tilde (~), single left quote ('), minus (-) (delete number lock), and plus (+)(insert number lock). KEYCNVRT.SYS must be in the Config.SYS file as DE-VICE = KEYCNVRT.SYS. LPSetup.COM is a printer filter that allows pagination. Patch.COM allows you to modify a disk file (using hexadecimal values). Recover.COM recovers files with bad sectors. And finally, Spooler.COM sends commands to and gets the status of the print spooler. Spooler.SYS must be installed in the Config.SYS file as DEVICE = SPOOLER.SYS. (A spooler is a buffer that contains data on its way to the printer. It feeds the printer while allowing the computer to continue its processing.)

BOOTING FROM HARD DISK

G. I have a Tandy 1000 SX. I recently reorganized the files on my hard disk according to John Harrell's recommendations (see "Beating the Hard-Disk Hodgepodge," September 1987, p. 92). Now I have only one problem: I don't know how to get it to boot up from the hard disk again. What do I do?—Debra Heiss Hall, Green Lane, PA **A.** I suspect that when you reformatted

your hard drive, you didn't use the /s option to transfer the hidden system files (IO.SYS and MSDOS.SYS) from your master DOS disk to your hard drive. You can now transfer the files to your disk with the SYS command. Place your master DOS disk in drive A and type SYS C:. Then press the enter key. Also be sure to put the Command.COM file in your root directory.

UPDATING DOS

Q. I have an early Tandy 1000: BIOS (basic input/output system) 01.01.00, MS-DOS 2.11.24, with a 10-megabyte (MB) external hard disk. Can I change the DOS to 3.2? I have the 3.2 on a floppy, but copying it to my hard disk still leaves me in 2.11. If I try to run a command peculiar to 3.2, I get an "Incorrect DOS version" message.

FEEDBACK LOOP

Is there anything I can do?—Robert Hogg, Anacortes, WA

A. You also need to use the SYS command to transfer the 3.2 hidden system files to update your DOS. The Copy command does not transfer the hidden system files.

THIRD-PARTY PERIPHERALS

Q. Most of the early MS-DOS Tandys would not accept third-party peripheral cards—controller or EGA cards—in their slots. If I buy a 3000 HL or a 4000, will I be able to buy stock AT cards now readily available at reasonable prices and install them as I would in any other clone or compatible?—Al Perkins, Palm Coast, FL

A. Yes, you should be able to use any stock AT cards now available. I don't believe that there's any such thing as 100 percent compatibility among computers, even those manufactured by the same company.

It's always wise to establish before purchase either that the board has been proven compatible with your system or that you have the option of a refund if the board proves to be incompatible.

MOVE QUBIE TO A TX?

Q. I have an original Tandy 1000 and a

20MB hard disk supplied by Qubie. The controller card for this disk is specially designed for the Tandy 1000's unique interrupt structure. However, I now need a faster system. Will this disk drive work with a Tandy 1000 TX?

At what speed does the coprocessor run? Will I need an 80287-8 for the 1000 TX?

Can I use one of my two 5¼-inch floppy drives from my old 1000 in the 1000 TX?— Anthony Q. Martin, Clemson, SC

A. Yes, you should be able to transfer your hard drive and controller card and 5¼-inch floppy drive over to your new 1000 TX. And yes, you should get a 80287-8 coprocessor for the TX. The number after the hyphen indicates the speed to which the coprocessor is quality tested. This should be equal to or higher than the speed of the computer.

ADDING A SECOND HARD DRIVE

Q. Is there a 20- or 30MB hard drive I could use to replace the 10MB drive in my 1200? What would be involved in adding a second external hard drive? -W.L. Garrott, Gainesville, FL

A. Hard Drive Specialist, 16208 Hickory Knoll, Houston, TX 77059, 800-231-6671, and Bi-Tech (BT Enterprises), 10 Carlough Road, Bohemia, NY 11716-2996, 800-645-1165, both supply hard drives for the 1200. The drives come with controller boards, most of which allow you to attach a second hard drive such as an external drive. The external drive would have to have a casing, a power supply, and cables to connect to the controller board.

The installation is not difficult. After you remove the outer case, unscrew the floppy drive and slide it forward so you can access the screws of the hard drive. Remove the old hard drive and controller board and insert the new hard drive and controller board according to the instructions included with the unit. Replace the floppy drive and cover, and you are ready to go.

PRINT QUEUE

G. I am using a 1000 SX with 640K, operating under MS-DOS 3.2. I have a question concerning the print queue program (Print.COM) that comes with MS-DOS. The quick reference guide says that the program accepts commands to change the number of files in the print queue, but every time I've tried to use the /Q: option, the program gives me an "Invalid param-



FEEDBACK LOOP

eter" error message.

I called the local Radio Shack store and they gave me a number for Radio Shack's MS-DOS support group, but every time I try to call the number I get a busy signal. Any ideas on what I can try or what I am doing wrong?—Scott A. Michels, Sanford, FL **A.** The /D: option to specify the print device, the /B: option to specify the buffer size, and the /Q: option to specify the number of files allowed in the print queue must be in the first Print statement used after you boot. If they are introduced after a Print statement has been used, they will result in an "Invalid" parameter error message.

The Tandy support number is 817-338-239n, where n is zero for spreadsheets and word processing; 1 for accounting; 2 for languages and operating systems; 4 for hardware; 5 for Color Computers, laptops, and games; and 6 for education. Please note that the call is on your nickel, and you may have a long wait on line.

KEY QUERY

Q. I purchased a 1000 EX several months ago. Because it was sold as "IBM compatible," I assumed this meant I could use any IBM-compatible software.

The 1000 EX keyboard, however, has 90 keys, and the IBM keyboard has 101. This was immediately apparent when I bought some IBM-compatible software that required a number of keystrokes for which there were no keys on my 1000 EX—for example, the scroll lock key.

The software manufacturer told me to ask Tandy. Tandy told me to ask the manufacturer. Can you help me? It seems that if the 1000 EX is compatible, there must be combinations of keys that will produce the required scan codes. Otherwise the computers wouldn't be "compatible." —F.C. Le Rocker, San Jose, CA

A. Use the alternate-break key combination to emulate the scroll lock key. Add KEYCONVRT.SYS (included with DOS) to the Config.SYS file by adding the line: DEVICE = KEYCNVRT.SYS

Be sure to place KEYCONVRT.SYS in your root directory. This will eliminate most compatibility problems.

Some programs look for a key's position on the keyboard so you can use the "2," "4," "6," and "8" keys on the numeric pad as the arrows and the left arrow key as the backslash.

I strongly suggest the same for software

as I did for hardware (see "Third-Party Peripherals," above). Be sure to establish that a program has been proven to run on your system; if you can't do that, make sure you have the option of returning the program if you can't use it.

GONE FISHING

Q. James McLean's letter (see "Fishing For Chips," November 1987, p. 10) gave me the idea that I too could upgrade my 1000A. I have the same upgrade board mentioned in the article, with 128K and room for another 128K. I ordered and installed two sets of 64K chips but cannot access the memory addresses. Does this upgrade require more than just putting in the memory chips? Do I need another chip or a special jumper?— *Alan M. Pess, Bellmore, NY*

A. A jumper should have been enclosed with your board, if not already installed on it. The absence of the jumper on pins E1 and E2 tells the computer that the board has 128K installed. When the second 128K is installed, the jumper must be installed on pins E1 and E2 to inform the computer there is 256K. If you've lost the jumper, you can buy one at an electronic parts or Radio Shack store. ■



PULSE TRAIN

by Ron White

Spawning a Computer "Virus"

The hunter moves quickly and silently through the battlefield, searching for an enemy that lurks unseen. The hunter must be wary because it, too, is hunted. The enemy could attack at any moment, hacking the hunter in two and wiping it out of existence. Almost too small to be noticed but deadly just the same, the enemy springs. The hunter never knows what's happening. One moment it is on the attack, but the next moment it is obliterated. The only witnesses to its death are a group of people gathered around a computer screen.

The computer is the only window to this particular war, which is being fought entirely within the memory of a personal computer at the Computer Museum in Boston. The people are members of the International Core Wars Society. They may be strange poets in their own fashion because they write programs that are violent imitations of life and death.

Their creations are not video games—at least not the familiar kind in which images of soldiers, space ships, and monsters are manipulated with joysticks and buttons. "Core wars" are battles between rival programs for control of a theoretical computer's operating system. The only video images created by the battles are seemingly random clumps of differently colored pixels on the computer screen.

Each pixel represents a location in the computer's core memory that is occupied by part of one of the opposing programs. The display changes as the programs move through the memory, sometimes spawning clones of themselves that take up the hunt. When one program spots a portion of the enemy's code, it wipes it out. The winner is declared when not enough of the enemy code is sufficiently intact to function.

"It's kind of an aesthetic thing. It really is," said William R. Buckley, editor of *Core Wars Newsletter* and the new director of the society. Twenty-four of these hackers submitted 30 programs for the society's second annual tournament last fall at the museum. The winner was Robert Reed, a 39-year-old programmer from Windsor Locks, CT. His program, Ferret, had only 12 instructions. As its name implies, Ferret's strategy was to make itself as incon-



Robert Reed (left), the 1987 Core Wars champion, is congratulated by Chip Wendell (right), the 1986 winner.

spicuous as possible. While opposing programs roamed the 8K area of the computer's memory that served as the battlefield looking for Ferret, Reed's program stayed in one spot as it sent small probes that made delicate but deadly incisions in the enemy code.

In contrast to Ferret's guerilla tactics, the second-place program, Plague, written by Rod Paludan of Tucson, AZ, used the equivalent of mass bombing raids. Plague actually consisted of two programs. One tried to cause uncontrolled growth in the opponent, and the second one moved in to wipe out the opponent while the bloated code was immobilized under its own weight.

Versions of Core Wars work on MS-DOS, Apple, Amiga, and Atari personal computers, and some have even been designed for mainframes. The game actually consists of two parts. One is MARS (Memory Array Red Code Simulator), which creates a hypothetical computer within the real computer that MARS is running on. This MARS "computer" is the arena for the programs written with the second part of Core Wars, Red Code, an assembly language with its own compiler that the programmers use to create their code warriors. The language has only 10 instructions, and a program that uses more than 24 instructions is considered large among the society's buffs. But according to Buckley, with the various parameters that the instructions can use, it's possible to create different

programs equal to 1 billion raised to the 8,000th power.

While the opposing programs fight it out, their creators can't do much except watch pixels change colors on the screen until MARS declares the winner. With practice, Buckley said, you can learn to recognize signature patterns created by different programs—but Galaxian, it's not.

Without the shoot'em-up appeal of many computer games, Core Wars is obviously entertainment for an elite group of sophisticated aficionados whose numbers are growing quickly. The society had only about 30 members when it began a couple of years ago, but that quickly shot up to 200, with branches in West Germany, Japan, and Australia.

The game "is designed for programmers to test their abilities against one another," Buckley said. "It's like chess, but the pieces do all their own moving.

"It's the ultimate hacker game because it satisfies the primal urge of the programmer to get around other systems," added Buckley, who in his youth cracked a defense contractor's mainframe half a continent away. "You can be a hacker and be it legally. No one is going to put you in jail. You're just writing something to use against someone who's also a hacker and who's writing something to breach your security."

Buckley sees in the hacker aspect of Core Wars some possible practical applications—if your idea of applications software is industrial and international sabotage. The principles behind Core War programs are similar to those in computer "viruses," which are insidious programs used by unethical hackers to destroy data stored on others' disks.

"A virus program could enter another piece of code and act like an AIDS virus, attaching itself to and riding the code to other disks," Buckley said. "The program could figure out how to turn on a computer's modem and download itself. It could spread from computer to computer without anyone knowing until it was too late.

"The most obvious application would be to infiltrate the IBM plant where their hard disks come from. Or you could infect the computers that control Soviet missiles, and

80 Micro SAVINGS VOUCHER

SAVE UP TO 63%	OFF T	HE COVER PRICE			80 MICI
Name					PRI
Address					но
City	1.5	- Contractor		State Zip	
Mail this Savings Voucher too 63% off the \$4.00 cover price			little as \$1.	47 an issue saving	up to
3 YEARS at \$1.47 an issue save 63%* (36 issues for \$53)		2 YEARS at \$1.58 an issue I save 60%* (24 issues for \$38)		1 YEAR at \$2.08 an issue I save 48%" (12 issues for \$24	97) EVE
Choose one: Payment	enclosed	□ Bill me later			ISS

For even faster service call this toll-free number: 1-800-227-5782 (in NH call 1-603-924-9471)

* Off the \$4.00 cover price. Basic 2 year rate is \$38. Basic 3 year rate is \$53. U.S. funds on U.S. banks only. Please allow 6-8 weeks for delivery.

383B8L

DATE

PLEASE SAVE THIS RECEIPT FOR YOUR RECORDS

RECEIPT

RETAIN FOR YOUR RECORDS

NOTE: Your 80 Micro subscription may be taxdeductible if you're ordering 80 Micro for business or investment purposes

Frank & Smith.

Frank S. Smith Circulation Director

BUSINESS REPLY MAIL

NO POSTAGE NECESSARY IF MAILED

> IN THE UNITED STATES

First Class Permit No. 73 Peterborough NH 03458

POSTAGE WILL BE PAID BY ADDRESSEE

CW Communications 80 Micro P.O. Box 981 Farmingdale, NY 11737

հովիակիսիվուհիսիվորովիին

FINISH FINANCIAL WORK FIVE TIMES FASTER.

Quicken

ntroducing Quicken* Version 2absolutely the fastest, easiest way to write checks, keep financial records, track income and expenses, budget, and manage your cash flow. It's ideal for business and personal use.

1.431.64

4.8.85

Now, Finish Financial

Chores in Seconds.

Quicken completes your financial work 5 to 8 times faster than ever before:

- Analyze budget vs. actual expenses by month for 12 months: 4 seconds
- Look up a check you wrote 1000 checks ago: 1 second
- Write and print 20 checks and update all records: 3 minutes
- Compile an itemized list of tax deductions for the year: 3 seconds

How can it be so fast? Quicken uses indexed files and speed-optimized C and assembler code - the very latest in high-speed technology

So Automatic, It Eliminates Work. Quicken's fully automatic "macros" eliminate repetitious clerical work. Macros



Quicken remembers the bills you forget.

remember your bills, print your checks, and update all records automatically. All you do is sign the checks.

In fact, Quicken is so automatic it reminds you to pay your bills even if you forget to use it! Simply turn on your hard disk PC, and Quicken's pop-up Billminder" appears when you need to pay bills.

No Need to Alter

Your Bookkeeping Procedures. Quicken is easy to use because it works just like your checkbook. There's no need to change your bookkeeping format or learn anything new – no accounting jargon, no "debits," no "credits." Quicken also comes with comprehensive on-line help, a complete manual, and free technical support.

Here's what the critics say:

"I've never seen such an easy-to-use manual or software that's so simple to use." Martin Blumenthal, inCider Magazine

"Extremely simple and fast."

Esther Dyson, Industry Analyst

"Absolutely the best small accounting program made." Bob Schwabach. Universal Press Syndicate

New Features for Business.

Quicken provides special sections for businesses covering payables, receivables, cash flow forecasting, payroll, petty cash control and job, client, and property bookkeeping.

If you're a doctor, property manager, accountant, consultant, or manage any type of small business, and you write checks, Quicken will save you time and money starting today.

Free 30-Day Trial.

inte : just

BROWN

Try Quicken. If you're not 100% satisfied, return it within 30 days and pay nothing. Specifications

Rational Office Durysly 317 Paulinge Delve Columbers Delve

Quicken finishes all this in under 5 minutes!

1.577.52

85.4

1455

Specifications Software Compatibility: Exports data and reports in ASCII. Also exports in Lotus[®] format with optional Transfer Utility. Hardware Compatibility: All IBM[®] PC, AT,[®] PS/2[®] and compatibles with 256K RAM and DOS 2.0 or higher. All printers. All monitors. Also available for Apple[®] He, IIc and GS with most of the same features. Capacity: Number of bank accounts: unlimited. Number of transactions: unlimited. Maximum amounts: \$9,999,999.99. Number of income/expense categories: 250 with 256K, thousands with 512K RAM. Other: Not copy-protected. Checks are approved for all financial institutions in the U.S. and Canada.



Try Quicken for 30 Days Free! If not completely satisfied, return Quicken within 30 days for a full refund (including \$3.00 shipping and handling charge).

Call 800 624-8742 (in California call 800 468-8481)

Or send coupon with payment to: Intuit, 540 University Ave., Palo Alto, CA 94301 Check enclosed (No purchase orders) □ Visa □ MasterCard Amex Card No. Exp.

Name	the lines	ill gardent	
Address_	Second Second	in an all	5 2 m
City	E TO INSO	State	
Zip	Phon	ie	
handlin	ig. CA resi	plus \$3.00 sl idents add sa	les tax.
LIBM ve	rsion	Apple II	version

□ 3½" disk □ 5¼" disk Transfer to Lotus Utility (optional), \$19.95 Current Quicken owners-Call our 800



PULSE TRAIN

when they're fired off, they would malfunction."

Is this science fiction, or does Buckley think that some super-secret government agency might be working on just that kind of computer espionage? "I don't know," he said. "But if anyone's interested, they can contact me. I'll be glad to do it for a million bucks."

The Core Wars concepts may also have application in the less antagonistic area of artificial life, he added. Last year, as a guest at Los Alamos National Laboratories in New Mexico, he discussed with scientists the similarities between living creatures and a Core Wars program's ability to carry out functions—including reproducing itself without any outside control.

"Core wars may be a pre-cut of what life was all about before there was life," Buckley said.

If you feel the call to battle, there are several ways you can get started creating your own lean, mean Core Wars fighting machine. One is with a pair of programs written and sold by Buckley. The Core War Colosseum includes a MARS simulator and a Red Code assembler for MS-DOS computers. It costs \$24.95 and is available through AMRAN Software, 5712 Kern Drive, Huntington Beach, CA 92659-4535. Membership in the International Core Wars Society costs \$25 a year and includes the quarterly newsletter, which, by itself, is \$20 annually. For membership or subscription information, write Michael de la Maza, ICWS Secretary, 10 Tumbleweed Drive, Irvine, CA 92715.

TANDYLAND

The salesman was desperate. "Do you have a Color Computer?" he asked. The answer was no. "Here. It doesn't matter. Take this. It's free. If you run into anyone with a Color Computer, give it to them." He thrust an educational game for a Tandy Color Computer III into our hands and turned back to brave the ocean of customers packed into a little retail outlet that had once been a Tandy training center in San Antonio, TX.

For the next hour, nobody left the store empty-handed. If they didn't buy anything, someone gave them a copy of the educational game from a pile near the door.

For three days, Tandy owners packed the store to grab bargain hardware and software that was gathering dust on shelves in Radio Shack stores throughout south Texas. Like a computer nerd's dream of a garage sale, the event occurs in cities throughout the country whenever unsold stock has accumulated too long.

At the San Antonio sale, copies of Dbase III, Lotus's 1-2-3, and Symphony were selling for under \$50. A copy of PFS:Write cost a mere \$19. Games sold for pocket change. Odd assortments of hardware—old 8-inch floppy drives, joysticks, and several Tandy 1000 and 2000 computers—could be bought at bargain prices. It was hard to determine exactly what some of the hardware was (or had been at one time), but it was snatched up by people who either knew or thought that at those prices, it was worth a chance to figure out how to use it.

In addition to the sales that pop up on an irregular basis, a Tandy warehouse on Terminal Road in Fort Worth, TX, hosts a permanent bargain basement. The store is ostensibly a regular Radio Shack store, and most of the items for sale are priced the same as at any other Tandy store. But off to one side on rows of metal shelves is a hodgepodge of surplus stock. What's on the shelves changes continually. Sometimes it's computers that were used by reviewers or Tandy's staff. Other times it's equipment that got separated from its boxes, test samples, or merchandise that didn't sell. The store has found there's even a market for mock-ups of real equipment, such as cardboard and photo imitations of stereo equipment.

Basically, the bargain shelves are potluck, which makes it all the more exciting when you discover an odd-looking piece of equipment at the back of a shelf without an identifying label, and others have passed it up because they didn't know what it was.

A trip to the Fort Worth store is only convenient for those who live in the area, but considering the time one normally spends between planes at the Dallas-Fort Worth airport, it might be a good way to kill a few hours the next time you pass through Texas.

The 1400 LT has been so successful, you'd think Tandy would be falling all over itself to get at least an 80286, harddisk version of the 1400 on the market—better yet an 80386, which no one has done as of this writing.

Tandy's marketeers didn't anticipate the heavy demand for the 1400, and if they run true to form, they probably don't think there's that much desire for a small computer that runs so fast it wants to leap out of your lap. They might be surprised here, too.

MICRO TRENDS

Yo, ho, ho, and a bottle of RAM. Pirates, beware. American software manufacturers are on the attack, raiding the most notorious overseas black markets specializing in counterfeit programs.

Areas like the Golden Computer Arcade in Hong Kong are infamous for harboring shops that sell bootleg software complete with manuals. A new organization, the Business Software Association (BSA), conducted its first sting at the Golden Arcade and rounded up \$260,000 worth of illegal software. The raid cost about \$25,000 and six months of investigation for BSA, and the sting operation only scratched the surface, *PC Week* quoted Thomas Chan, an attorney for Ashton-Tate, which organized the association.

But BSA intends to conduct more raids, which have a dramatic appeal lacking in anti-piracy campaigns supported by the Association of Data Processing Service Organizations (ADAPSO) or by the Software Publisher Association (SPA). Their efforts have consisted mostly of magazines ads reminding computer users that unauthorized copying is a crime. Ads are OK, but BSA's Hong Kong raid has the satisfying ring of a Miami Vice episode.

ADAPSO is mainly an organization of companies associated with mainframes, and SPA is largely oriented toward games. BSA's members—still being organized at this writing—are likely to include microcomputer business software vendors such as Word Perfect Corp., Lotus Development, Microsoft, and Apple.

BSA has its work cut out for it. In the Golden Arcade alone there are more than 30 software bootleggers, Chan said. The most BSA can do is try to shake them up occasionally. Other sting operations will probably be conducted in Taiwan, Italy, Spain, Mexico, and Singapore.

The emphasis on foreign countries is because software companies feel that the readily available bootleg software overseas prevents them from expanding into those markets. After all, sooner or later, everybody and his dog will have a personal computer and all the software he can shove onto a hard disk. The market is greener on the other side of the sea.

There's a new bully on the block. ADAPSO attacks on IBM are reminiscent of a decade ago when IBM was the industry's heavy and constantly under attack on antitrust charges. But the way Microsoft Corp. has been acting lately, it may replace IBM as the industry's Mr. Mean.

Relations have never been smooth between Microsoft and Borland International, the manufacturer of several high-quality, low-cost software programs. But when Borland recently hired one of Microsoft's top executives, Microsoft threatened to sue on the basis that the exec had an exclusive contract with Microsoft and might give away trade secrets to Borland. Then Microsoft threatened to sue a small, virtually unknown company because its name includes the words "Micro Software Development." (Micro Software . . . Microsoft Ware, get it?) The company's owner agreed to change his name because he couldn't afford to fight Big M.

HARDCARD For TANDY 1000

20 Meg, 65 ms 30 Meg, 65 ms

\$489⁰⁰ \$68900

HARDCARD FOR TANDY 3000 & OTHER XT/AT COMPATIBLES

20 Meg, 65 ms 30 Meg, 65 ms

\$449⁹⁹ \$649°°

INTERNAL HARD DISK w/Controller & Cables For XT/AT Compatibles

20 Meg, 65 ms \$35099 30 Meg, 65 ms 40 Meg, 61 ms

\$395²² (except Tandy 1000) \$59500

INTERNAL HARD DISK

For AT, AT Compatibles, & Tandy 3000 & 4000

20	Meg,	65	ms	
40	Meg,	61	ms	
40	Meg,	40	ms	

\$29500 \$49500 \$54500

ZEUS COMPUTER

181 W. Gonzales Road

Hard Disk/Floppy Controller for AT, Tandy 3000 & Tandy 4000 (Includes Cables, Will Handle 1.2 Meg, 5 1/4 * Floppy Drive)

\$170<u>°</u>⁰

ALL DISKS ARE FORMATTED DISK ORGANIZER PROGRAM FREE w/your Hard Disk, Hard Card Order.

Direc-Tree by Micro-Z Co. (\$4922 Value) Run Your Favorite Programs w/2 Key Strokes.

To Order Call: 1-800-541-0900

or Send Check or Money Order to:

FREE SHIPPING IN THE CONTINENTAL U.S.

Internal 1200/300 **BAUD Modem Fully Hayes Compatible** w/Software



VISA

MasterCard

ZEUS Oxnard, CA 93030 (805) 485-4451 COMPUTER

CA Residents Add 6% Sales Tax. Personal checks please allow 2 weeks to clear. All merchandise is warranteed for 1 year.



compiled by Mark Reynolds

UTILITIES

A Better Squeeze

SQZ! Plus's data-compression technology automatically compresses Lotus's 1-2-3 and Symphony files up to 95 percent. The program also includes backup and restore features, a file-history function, and a keystroke recorder.

Symanec Corp., 10201 Torre Ave., Cupertino, CA 95014, 408-253-9600, \$99.95. Circle 575 on Reader Service card.

Lap-Link Plus and Desk-Link

The software and six-foot serial cable that come with Lap-Link Plus (\$139.95) let you connect an MS-DOS laptop to any other MS-DOS machine so they can share disk drives and printers. Desk-Link (\$169.95) lets you transfer data between any two MS-DOS machines, including laptops, PS/2s, and networked computers. Both setups can transfer over 115.000 bits per second.

Traveling Software Inc., North Creek Corporate Center, 19310 North Creek Parkway, Bothell, WA 98011, 206-483-8088, \$139.95. Circle 576 on Reader Service card.

Better PC Tools

PC Tools Deluxe, an update to PC Tools, is a DOS utility package that includes a DOS shell; fast hard-disk backup and restore; undelete and unformat; and disk optimization, caching, verification, and safe formatting.

Central Point Software, 9700 S.W. Capitol Highway, Portland, OR 97219, 503-244-5782, \$79.

Circle 577 on Reader Service card.



Text Collector

The Text Collector can search any file (word processing, source code, e-mail, data base) on hard or floppy disks for anything (words, parts of words, phrases, punctuation, non-ASCII characters).

O'Neill Software, P.O. Box 26111, San Francisco, CA 94126, 415-398-2255, \$69. Circle 578 on Reader Service card.

Disk Full

The memory-resident Disk Watcher automatically tells you when the disk you're working on is full so you won't lose your current work. The software also prevents you or a runaway program from formatting your hard disk.

RG Software Systems Inc., 2300 Computer Ave., Suite I-51, Willow Grove, PA 19090, 215-659-5300, \$79.95. Circle 579 on Reader Service card.

Graph-in-the-Box

The instant graph generator, Graph-inthe-Box 2.0, includes VGA and MCGA compatibility, faster performance, Ventura Publisher and Pagemaker compatibility, and batch printing.

New England Software, Greenwich Office Park 3, Greenwich, CT 06831, 203-625-0062 or 800-633-2252, \$99.95. Circle 580 on Reader Service card.

For the 386

386-to-the-Max is a memory manager for 80386-based systems. It clears implicit processing delays, freeing applications to run faster, lets your DOS applications access more and faster base RAM, remaps slow ROM to fast RAM, lets some memory-resident programs live outside the usual 640K base area, and supports the advanced pagemapping features of new LIM/EMS 4.0.

Qualitas Inc., 8314 Thoreau Drive, Beth-esda, MD 20817, 301-469-8848, \$74.95. Circle 581 on Reader Service card.

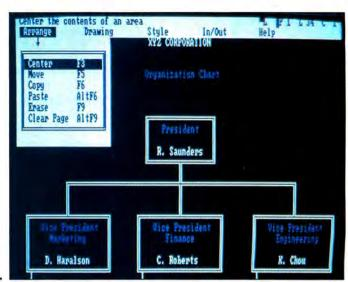
FOR THE PROFESSIONAL

Business Decision-Maker

Stop/Go helps you weigh 70 factors under 13 categories to make an objective forecast on the chances for success or failure of a product, project, or other undertaking. The program can identify strong and weak areas within a project.

Suntex National Corp., P.O. Box 772868, Houston, TX 77215, 713-783-9059, \$195. Circle 568 on Reader Service card.

business decisions.



Conversion Tables

Memory-resident Quickinfo contains hundreds of conversion equivalencies that let vou translate measurements such as kilowatts to horsepower or gallons to cubic feet

Plies Development Corp., 2110 Crystal Hills, Houston, TX 77077, 713-493-3679, \$49. Circle 569 on Reader Service card.

Landlord's Helper

Rental Record Keeper manages information such as rental revenues and deposits, operating expenses and depreciation, mortgage interest and payments, year-end reports, and profit reports for any number of apartments in up to 24 rental properties.

Microease, 7110 44th Ave. S.W., Seattle, WA 98136, 206-447-2925 or 800-426-3401, \$295.

Circle 561 on Reader Service card.

Asksam with Hypertext

Asksam 4.0, a free-form data base, is one of the first MS-DOS products to include hypertext capability. You can move a light bar to select a key word or phrase from a screen and retrieve all information (even across file boundaries) associated with it.

Seaside Software, P.O. Box 1428, Perry, FL 32347, 904-584-6590 or 800-372-5726, \$295. Circle 562 on Reader Service card.

Radio Shack Carries Excel

Microsoft's Excel is now available from Radio Shack. The powerful spreadsheet runs under Microsoft Windows on the Tandy 1000 TX/3000/4000 and offers twoway compatibility with Lotus's 1-2-3 files, so you can load and save Lotus spreadsheets directly. Excel's Macro Translation Assistant translates 1-2-3 macros into Excel macros.

Microsoft Corp., 16011 N.E. 36th Way, Box 97017, Redmond, WA 98073-9717, 800-426-9400 (in WA or AK, 206-882-8088), \$495 (or from your Radio Shack dealer-catalog no. 25-1185).

Circle 563 on Reader Service card.

Cheaper Word Processing, Better Data Management

Data Access Corp. has reduced the price of their Dataflex Word Processing Option from \$195 to \$69.95 and announced revision 2.3 of their relational data-base development system, Dataflex (\$695), which is faster, has graphics capabilities, and supports floating-point arithmetic as well as

Instant Pages lets you combine text and graphics but doesn't require a graphics card.

binary coded decimal (BCD).

Data Access Corp., 14000 S.W. 119th Ave., Miami, FL 33186, 305-238-0012. Circle 566 on Reader Service card.

Point of Sale

Salespoint is a point-of-sale system that prints invoices and purchase orders, manages inventory, and generates quotes, layaways, back orders, and work orders.

SSR Corp., 1600 Lyell Ave., Rochester, NY 14606, 800-521-0142 or 716-254-3200, \$19.95. Circle 565 on Reader Service card.

Gimme a Light

Dac-Easy Light provides multi-level, double-entry accounting for the non-accountant at home or at the office. The package can write checks, prepare invoices and statements, print financial statements, provide budgets, and track expenses.

Dac Software Inc., 4801 Spring Valley Road, Building 110B, Dallas, TX 75244, 214-458-0038 or 800-992-7779, \$69.95. Circle 564 on Reader Service card.


Project Manager

The Actiontracker project management system handles deadlines, priorities, budget, and time considerations for people who handle many projects simultaneously. It can produce over 1,000 combinations of reports on projects, actions, budgets, and resources.

Information Research Corp., 2421 Ivy Road, P.O. Box 6668, Charlottesville, VA 22906, 800-952-8660 (in VA, 804-977-2680), \$198; with project query language, \$298; network with PQL, \$1,495. Circle 567 on Reader Service card.

WORD PROCESSING **Desktop** Publisher

Instant Pages lets you combine text and graphics to create forms, newsletters, charts, and correspondence. The menubased program works with a color or monochrome monitor and doesn't require a graphics card.



Webster's New World Combo combines the New World Spelling Checker and New World Thesaurus.

Electronic Arts, 1820 Gateway Drive, San Mateo, CA 94404, 415-571-7171, \$49.95. Circle 573 on Reader Service card.

New World Help

Webster's New World Outliner + (\$69.95) can help you outline your ideas, transfer ideas from word processor to spreadsheet, and organize personal tasks.

Webster's New World Combo (\$89.95) combines the 114,000-word New World Spelling Checker and the 20,000-entry New World Thesaurus.

Compatible with over 40 popular word processors, the Speller proofreads documents as you work. The Thesaurus contains 330,000 synonym references and offers access to over one million replacement words.

Simon and Schuster Software, 1 Gulf + Western Plaza, New York, NY 10023, 800-624-0023 (in NJ, 800-624-0024). Circle 574 on Reader Service card.

INFO LINE

First Word

The GEM First Word Plus includes GEM Paint 2.0 and the latest release of the GEM system software, GEM/3. The word processor includes such features as pull-down menus with keyboard shortcuts, the ability to open four windows simultaneously and integrate text and graphics, a 40,000-word spelling checker, footnote management, and leading control.

Digital Research Inc., Box DRI, Monterey, CA 93942, 800-443-4200, \$295. Circle 572 on Reader Service card.

Varsity Scripsit

Varsity Scripsit, Tandy's new addition to the Scripsit family, includes such features as pop-up menus, an append-file function, on-line help, split screens, spell checking, foot- and endnoting, and keywords file generation.

Tandy/Radio Shack, One Tandy Center, Fort Worth, TX 76102, \$99.95 (catalog no. 25-1174). Circle 571 on Reeder Service card.

Major Credit Cards Accepted!

Circle 133 on Reader Service card.

with a 1-year warranty and Bitcom com- munications software. 1200 Baud Evercom \$129 2400 Baud Evercom \$129 200 Baud Evercom 239 CRDER TOLL FREE 800-526-531	Tandy 1000, 1 stall, requires ranty! (1000, 1 Mega Card 24 Mega Card 31 Hard Driv Seagate Hard ital Controlle formatted, 1 removal of dr Hard Drive K Hard Drive K Hard Drive K Tandy 3000, 3 a Western Di and Segate H 30-Megabyte 40-Megabyte 40-Megabyte 80-Megabyte 80-Megabyte 80-Megabyte 10-Megabyte 80-Megabyte 10-Megabyte 80-Megabyte 10-Megabyte 10-Megabyte 80-Megabyte 10-Meg	Hard Drive Kits feature I Drive with a Western Di r. Easy to install, comes pr Year Warranty! (Requires th ive B-1000, 1000SX, 1000TX it 20 \$30 it 40 66 0000HL and 4000 Kits feature gital Floppy/Hard Controlling gh Speed Drives. Full Height Kit (40ms) 77 Full Height Kit (40ms) 77 Full Height Kit (40ms) 129 on Boards SX/1000TX \$4 ock \$5 ock \$5	Zucker Memory Expansion—512K of mer ory with DMA. An optional clock calendi can be added. 9 Zucker Multifunction Card—512K of mer ory with DMA, clock/calender with batter backup, serial RS-232 port and Ramdis software. \$13 5 for 1000 SX e SX Chip Set—upgrade your 1000SX fro 384 to 640K. Easy to install with instru tions. \$3 for 1000TX/3000HL e 128K RAM Kit—Upgrade your 1000T for 1000TX/3000HL e 512K to 640K. 512K to 640K. \$3 60 1000EX/1000HX 9 for 4000 1 Megabyte SIMM Kit—Upgrade your 400 from 1 Megabyte to 2! Includes four 2! 9 SIMMS. \$10 5 for 1000/1000SX/1000TX 6 for 1000/1000SX/1000TX 5 for 1000/1000SX/1000TX 6
ORDER TOLL FREE 800-526-531	munications s 1200 Baud Ev 2400 Baud Ev	oftware. ercom \$12	9 Radio Shack/Tandy is an authorized
NO-RISK 30-DAY SATISFACTION GUARANTEE If you're not 100% satisfied with any Hardware or Access purchased from CDA Computer Sales, we will refund your purchase price 100% no questions asked! FREE TECHNICAL SUPPORT HOTLINE We support our customers with knowledgeable technicians on all prives on the support of the support of the support our customers. ORDER VIA MAIL - Write: CDA Computer Sales, 31 Marshall Hill Road, West Milford, New Jersey 07480. Include full name, address, and phone number. ORDER VIA TELEPHONE - 1-800-526-5313 ORDER VIA TELEPHONE - 1-800-526-5313 ORDER VIA COMPUSERVE'S LECETRONIC MALL - 24 hours a day! GO WOC FREIGHT - UPS GROUND SHIPPING - Add 2% (\$3.50 minimum). UPS BLUE LABEL SHIPPING - Add 5% (tv delivery, 55.50 minimum), APO/FPO SHIPPING - Add 4% (\$4.50 minimum). ALASKA, HAWAII, PUERTO RICC 6% (\$6.50 minimum), FOREIGN ORDERS - Please call. MAJOR CREDIT CARDS ACCEPTED - No additional charge! Cashiers Checks, Money Orders, Persona Company checks accepted. NO COD's please! In N.J. 201-728-8080	NO-RISK 30-DAY purchased from FREE TECHNICAL we sell. A Techni	th Clock \$ 10 tems by Everex—comple warranty and Bitcom cor oftware. ercom \$12 ercom 22 ERTOLLFF SATISFACTION GUARANTEE If you'r DA Computer Sales, we will refur SUPPORT HOTLINE We support our SUPPORT HOTLINE we support do for all Support Hotline is provided to	 EMS Memory Board—includes EMS ware, RAM disk, Print Spooler. Meets I standards set by Lotus and Intel. I Megabyte (upgradable to 2) 2 Megabytes Radio Shack/Tandy is an authorized trademark of Tandy Inc. EE 800-526-531: not 100% satisfied with any Hardware or Access y your purchase price 100% no questions asked! ustomers with knowledgeable technicians on all pro all our customers.

HARDWARE

Compatible Keyboard

The Tandy 1000 Turbo-101 keyboard plugs directly into the 1000. Its Selectricstyle key layout includes 12 function keys; extra wide shift, return, and control keys; a separate cursor pad; a numeric keypad; and a page-contol cluster. Turbo-101 is bundled with a variety of software packages, including Borland's Turbo Lightning and Superkey, Living Videotext's Think Tank, or some of Turner Hall's Lotus addons.

Datadesk International, 7650 Haskell Ave., Van Nuys, CA 91406, 818-780-1673 or 800-826-5398 (in CA, 800-595-9602), \$169.95. Circle 550 on Reader Service card.

Data Translator

The Data Receiver half card and software lets you send data via a parallel-printer cable from a TRS-80, Apple, Kaypro, most CP/M systems, and others into your MS-DOS machine.

Image Technology Inc., 8150 S. Akron St., Suite 405, Englewood, CO 80112, 303-799-6433, \$119.

Circle 551 on Reader Service Card.

Super Graphics

The Vega VGA switches between compatibility modes automatically. With a variable frequency digital monitor, it produces resolution of 640 by 480 or 800 by 600 pixels, each with 16 on-screen colors selected from a palette of 64.

With an analog monitor, the board can put 256 colors on screen from a palette of 262,144 at 320 by 200 pixels or 16 simultaneous colors at 640 by 480 pixels.

Video Seven, 46335 Landing Parkway, Fremont, CA 94538, 415-656-7800, \$499. Circle 552 on Reader Service card.

More Super Graphics

The VIP VGA graphics adapter offers a resolution of 800 by 560 pixels on multisync monitors and can display 256 colors from a palette of 256,000 in analog mode. The VIP includes 9- and 15-pin cables to use with digital or analog monitors. The card automatically senses and switches to the appropriate mode.

ATI Technologies Inc., 3761 Victoria Park Ave., Scarborough, Ontario, M1W 3S2, 416-756-0711, \$449.

Circle 553 on Reader Service card.

Printer Interface Expansion

The Printer Performance Card makes it possible for up to three computers to share as many as seven printer devices. The card has an internal 256K (expandable) print buffer and a microprocessor, is configured with six print devices, and is equipped with six parallel and two serial ports and a highspeed synchronous port.

Dresselhaus Computer Products, 8560 Vineyard Ave., Suite 405, Rancho Cucamonga, CA 91730, 800-368-7737, \$399. Circle 557 on Reader Service card.

Low-Priced Laser Printer

The F-1000A Compact Laser Printer can produce 10 pages per minute, sharp text, graphics, and 39 bar code styles at 300 dpi (dots per inch) resolution. It has 79 resident fonts (including eight foreign-language character sets), three Dynamic fonts that you can modify, two IC-card slots, seven builtin emulation modes, 512K RAM, and both parallel and serial ports.

Kyocera Unison Inc., 3165 Adeline St., P.O. Box 3056, Berkeley, CA 94703, 415-848-6680, \$2,895.

Circle 554 on Reader Service card.

Voice Kit

Heathkit's half-size HV-2000 computer voice card includes a circuit board-based speech synthesizer and audio amplifier as well as the software-based punctuation rules necessary for translating ASCII data or high- or low-level languages into intelligible speech.

Heath Co., Department 350-020, Benton Harbor, MI 49022, 616-982-3200, \$89.95 Circle 556 on Reeder Service card.

Small and Wide

The 2.87 by 9.17 by 19-inch Diconix 300W ink-jet printer prints up to 310 cps and accommodates paper up to 14.8 inches wide.

Diconix Inc., 3100 Research Blvd., Dayton, OH 45420, 1-800-342-6649, \$749. Circle 555 on Reeder Service card.

FOR THE PROGRAMMER

C-Like Assembler

RisC is a portable, object-oriented, highlevel assembly language with C-like syntax. IMSI, 1299 Fourth St., San Rafael, CA 94901, 415-454-7101, \$79.95.

Circle 560 on Reader Service card.

Quick Basic Graphics

Xgraf is an assembly-language extendedgraphics kernel for Quick Basic that adds full-featured calls that perform Basic's graphics functions in all graphics modes. Xgraf also offers screen packing, zooming (fatbits), file saving and loading, and importing of graphics screens.

Komputerwerk, 851 Parkview Blvd., Pittsburgh, PA 15215, 412-782-0384, \$99. Circle 558 on Reader Service card.

C Compiler and Debugger

Release 4.0 of the Eco-C88 C compiler supports four different memory models, incorporates proposed ANSI language enhancements, and has an expanded library that includes the new ANSI functions.

Release 4.0 of C-more, the C source-code debugger, can trace program execution, single-step it, monitor variable values with full attributes and indexing, set simple and conditional breakpoints, evaluate complex expressions, and examine CPU registers.

Ecosoft Inc., 6413 N. College Ave., Indianapolis, IN 46220, 317-255-6476, \$99.95 for Eco-C88. C-more (usually \$49.95) is offered free through the first quarter of 1988 when you buy Eco-C88. Circle 559 on Reader Service card.

ADD-ONS

... To Dbase

Applications Plus includes three of Fox and Geller's Dbase enhancements: Quickcode Plus, Quickreport, and Dgraph, for bug-free applications and presentation-quality reports and graphs.

Fox and Geller Inc., 604 Market St., Elmwood Park, NJ 07407, 201-794-8883, \$499. Circle 582 on Reader Service card.

... To Word Processors

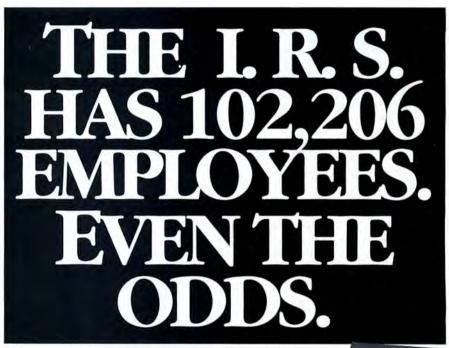
Lettermaster works with most word processors to create customized mailing lists, labels, and Rolodex cards from existing data bases or Lettermaster data bases.



Research Development Systems, P.O. Box 110216, Arlington, TX 76007, 817-860-0155 or 800-338-9181, \$99. Circle 585 on Reader Service Card.

...To 1-2-3

When you provide low and high accuracies for the independent variables (e.g. sales, expenses, investments) in your spreadsheet, Monte Carlo Plus estimates



This year, make your tax preparation fast and simple. Just type in your figures and Tax Advantage[™] will do the rest. Adding here, deducting there. Planning, calculating and printing out your tax forms so perfectly that the I.R.S. will accept them right out of your printer. And Tax Advantage sells for under \$50.

No wonder it's been the number one tax program four straight years. Now, it's brought to you by Monogram, publishers of Dollars and Sense®, the world's best-selling personal financial management program.

You can buy Tax Advantage wherever software is sold.


This year, file tax forms so meticulous that not one of those 102,206 people can find anything to pick at.



CompuServe: 76701,113 ©1987 Monogram Software, Inc.

Circle 46 on Reader Service card.

MONGERAM



1MG. MOD 4000 *1799.00 512K MOD 3000 HL *1039.00 640K MOD 30001 DR *1419.00 640K MOD 3000 20 MG *2139.00 640K MOD 3000 40 MG *2729.00 640K MOD 1000 TX1 DR *729.00 384K MOD 1000 SX1 DR *589.00 256K MOD 1000 HX1 DR *509.00 512K MOD 6000 15MG 1 DR 1959.00 768K MOD 1400 LT PORTABLE *1129.00 24K MOD 200 PORTABLE 619.00 VM-5 MONO MONITOR 109.00 CM-5 COLOR MONITOR 189.00 EGM-1 COLOR MONITOR..... 499.00 EGA ADPT. CARD 219.00 LP 1000 LASER PRINTER *1529.00

DMP106 PRINTER 149.00
DMP130 PRINTER 249.00
DMP 440 PRINTER *479.00
DMP 2120 PRINTER *1129.00
DWP 230 PRINTER 315.00
DWP 520 PRINTER 709.00
20 MG. HARD DISK CARD 549.00
3.5" DRIVE MOD 102 159.00
360K DRIVE MOD 3000 135.00
1.2 MG DRIVE MOD 3000 209.00
128K COCO 3 129.00
PRINTER SWITCH
PRINTER CONTROLLER 179.00
250 WT. S/B POWER UNIT *299.00
1200 BPS PC MODEM 159.00
64K MOD 4-D 509.00
DT-100 TERMINAL 499.00
CELLULAR PHONE *639.00
300 BPS DCM 7 MODEM *75.00

20% TO 60% OFF CATALOG PRICES. FULL WARRANTY 100% RADIO SHACK COMPONENTS.. UPS DELIVERY VISA...MASTERCARD..AMERICAN EXPRESS..FRIENDLY SERVICE

***NEW ITEMS**

(817) 825-4027 NOCONA ELECTRONICS . BOX 593 . NOCONA, TX 76255 PRICES SUBJECT TO CHANGE WITHOUT NOTICE

the statistical probability of falling short or exceeding the results of your model predictions. The program produces tables and graphs of its risk and sensitivity analyses.

Suntex National Corp., P.O. Box 772868, Houston, TX 77215, 713-783-9059, \$89. Circle 583 on Reader Service card.

... To Zyindex

Zyfeatures works with the text-search program, Zyindex, to let you define records and fields in a free-form search. You can define a field as existing from one word or character to another as it already exists in your data.

Zylab Corp., 3105-T N. Frontage Road, Arlington Heights, IL 60004, 312-632-1100, \$95. Circle 584 on Reader Service card.

LITERATURE

C Library

Eric Bloom's The C Trilogy: A Complete Library for C Programmers provides information on such topics as C language rules, syntax, and standard functions; C and MS-DOS; screen and printer control; and structured programming, data manipulation, financial calculating, and array-manipulation techniques.

Tab Books Inc., P.O. Box 40, Blue Ridge Summit, PA 17214, 717-794-2191, \$32.95 (hardbound), \$22.60 (paperback). Circle 588 on Reader Service card.

ON LINE

Bank On It

Weatherbank sifts through mounds of weather data from various agencies and displays it in graphic form. They'll send you their software for free, and for 20¢ per minute, you can access color displays of radar scans, cloud maps, interstate weather reports, temperatures, forecasts and worldwide data.

Weatherbank, 2185 S. 3600 West, Salt Lake City, UT 84119, 801-973-3132. Circle 589 on Reader Service card.

E-Mail Order

Hudson Data is now offering hardware, computer supplies, household goods, and other merchandise via their on-line system. No subscription fee or on-line charge is required.

Hudson Data Inc., 18831 W. 12 Mile Road, Lathrup Village, MI 48076, 313-557-1613 (300/1,200/2,400 baud, 8-bit words, 1 stop bit, no parity) or 313-557-4504 (voice). Circle 590 on Reader Service card.

USER GROUPS

Toledo Area Tandy Special Interest Group

TATSIG is dedicated to improving the serious user's abilities and to assisting the newcomer in discovering the machine's potential. Though the group is Tandy-specific, membership is not limited to Tandy owners. It supports all Tandy machines except Pocket and Color Computers. Dues are \$20 per year. Now 4 years old, the group has 179 members, publishes a newsletter, and operates a BBS (313-856-8183 or 313-856-8184, 300/1,200/2,400 baud, 8-bit words, 1 stop bit, no parity).

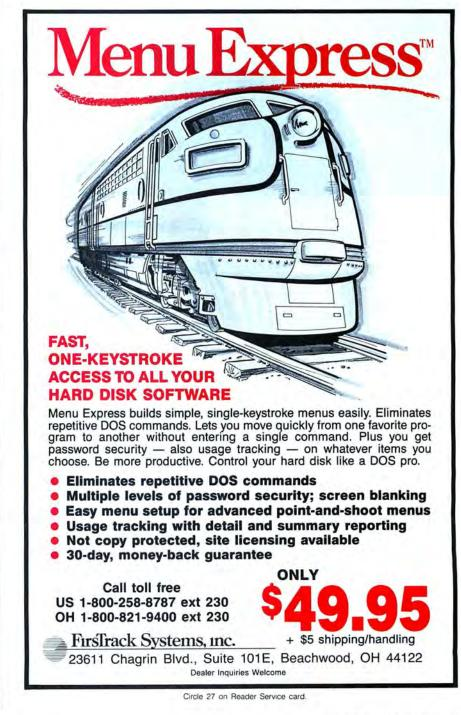
1632 S. Wheeling St., Oregon, OH 43616. Contact A. F. Morel, 419-693-0951.

Milwaukee Area Tandy Users Group

MATUG disseminates information about software and hardware applications and helps new users get acquainted with Tandy computers. Tandy-specific, it supports the 1000, 2000, 3000, and TRS-80 machines. The club is 9 years old, has 50 members, and publishes a newsletter. Dues are \$12 per year.

INFO LINE

3822 N. 75th St., Milwaukee, WI 53216. Contact Ray Ratke, 414-463-5953. ■



Keynotes: A Better Help Screen

Jan Mar Cla Reg Fra Gen Mar	BASIC Pro DOS Refer Spreadshe	ert KeyNotes grammer's R ence Guide et Macros	Manual	ems, Inc.	tal 77 212 283 29 689 34 88 659 689 34 659 689 34 659 689 34 659 689 34 659 689 34 659 689 34 659 689 34 659 689 34 659 689 34 659 689 34 659 689 34 659 689 34 659 689 34 659 659 659 659 659 659 659 659 659 659	
Pau Mic Har Lor Esc=e		onal Teleph	one Dialing (Enter to sel		88 66 58 68	10 C
Sta Donna Damien	2826.63 2911.43	2900.12 2987.12	2975.52 3064.79	3052.89 3144.47	03 11755.16 12107.81	Keynotes popped up over
TOTAL	55371.83	56811.49	58288.59	59804.10	230276.01	a Words & Figures worksheet.

REVIEWS

by Eric Grevstad

f you've ever thought you could write a better help screen than the programmers who wrote the software you use, or wished for a customized on-line list of commands or addresses, Keynotes offers a simple, ingenious alternative. This memory-resident (35K) reference program works like a cross between a help system and a data base, popping up to show a series of notes or text windows over your application.

Press alternate-F1 (or alternate and another key of your choice), and Keynotes shows a scrolling menu of up to 100 items. Move the cursor to one and press enter, and the window shows either some explanatory text (up to 2,048 characters) or another menu, moving through up to five levels.

You'll never reach the theoretical limit of 10 billion items—Keynotes files, even though stored in a compressed format, can't be that big, and scrolling through more than 20 or 30 menu lines grows tiresome, despite the flexibility of using the up and down arrows or page up/page down, home, and end keys. But there's plenty of room to build as big a pyramid as you like.

A limited search function can find a word on the current level; whether it finds "Toronto" will depend on whether the displayed item, "Cities in Canada," is text (part of the currently loaded file) or a command to load another file. The sample files, which range from a popup Keynotes manual to lists of Basic and DOS commands and international telephone codes, are just the beginning. Keynotes' easy-to-use editor lets you create and rearrange your own menus and specify a pop-up key, a path for menu files, and the name of the top file in your stack. If you need more editing power than backspacing or deleting characters, the editor can import and export ASCII files suitable for most word processors.

Except for its frequent disk access (I'd recommend a hard disk), Keynotes worked smoothly on my Tandy 1000, whether popping up over Xywrite III Plus or interrupting a 1-2-3 recalculation. It had no trouble blanking and then redrawing screens of graphics programs, though my Pac-Man game turned Keynotes' mildly annoying end-of-text beep (when you move to the end of an item with the page down key) into a continuous screech that lasted until I quit Keynotes and resumed play.

The program also coexisted with Sidekick, though I managed to fulfill the manual's warning and crash my system by using both at once (calling Keynotes while Sidekick was still on screen).

Memory-Resident Writing 101

For a sample of what Keynotes can do, or for those too lazy to make their own files, there's Writer's Handbook. This is a slightly different, bigger version of Keynotes (37K or 49K, depending on graphics support); it omits the editor that lets you change or create files, but adds the ability to set colors or remove Keynotes from memory without rebooting, features that a company spokesperson told me would appear in later versions of the parent program.

More important, Writer's Handbook uses Keynotes' layered topics to give a good popup rundown of writing rules and hints. A Letters section covers business, memo, and envelope styles and proper forms of address for every job title imaginable. An Info Bank holds copious lists of abbreviations, holidays, symbols, and foreign phrases, along with slightly thin definitions of computer terms.

The Rules selections range from capitalization and punctuation guides to help with Nyms (acronyms, homonyms, synonyms) and a first-class section on diction, redundant phrases, avoidable cliches, and nonsexist writing. I could quibble with the Handbook's organization—abbreviations and spelling are each split across different sections—and wish for more examples, along with definitions of commonly misused words (great on *beside* and *besides*, okay on *affect* and *effect*, but disappointing with a wimpy copout on that and which).

But while Writer's Handbook can't compete with books like *The Elements of Style*, it can certainly help you avoid writing mistakes, without having to leave your word processor. For more serious writers, Digital Learning Systems has announced a Keynotes version of the Associated Press Stylebook (\$49.95), which I'm tempted to endorse sight unseen.

That shows the kind of potential Keynotes has—the potential Borland used to claim for Turbo Lightning, a sort of smaller, homemade version of CD-ROM. The base program is somewhat expensive next to the bargain-priced Writer's Handbook, but it's fun to play with on your own and terrific if you teach or supervise computer users.

Keynotes (\$99.95) and Keynotes Writer's Handbook (\$29.95) are not copy-protected. Digital Learning Systems Inc., 4 Century Drive, Parsippany, NJ 07054, 201-538-6640.

Word Processing for the Power-Hungry

Word Processing for the Power-Hungryt by Eric Grevstadt Xydrite III Plus 3.52 requires one 720K or two 360K disk drives and 256K RAM (384K for spelling checker). XyQuest Inc., P.O. Box 372, Bedford, MA 01730, 677-275-4439. Price \$445.4

There are several good programs for serious word processing, but XyWrite III Plus is designed for fanatical word processing. Compared to WordPerfect (the corporate champion) or Microsoft Word (the desktop publisher's darling), XyWrite is for the user who writes a lot and demands a lot when writing-the kind of person who used to have a souped-up, hand-patched copy of WordStan, though XyWrite III Plus is a much more elegant and powerful package. It's very fast, packed with advanced features, and more customizable than anything short of writing your own program. (Indeed, the manual practically tells you how to rewrite XyWrite.) Such power has its price. While not guite the monster it's made out to be, YWhite is no nich for hegingments to page.

XyWrite is no cinch for beginners to learn. Its sophisticated spelling, thesaurus, and help functions are happier on a hard disk than floppies. Som

by Eric Grevstad

There are several good programs for serious word processing, but Xywrite III Plus is designed for fanatical word processing. Compared to Wordperfect (the corporate champion) or Microsoft Word (the desktop publisher's darling), Xywrite is for the user who writes a lot and demands a lot when writing—the kind of person who used to have a souped-up, hand-patched copy of Wordstar, though Xywrite III Plus is a much more elegant and powerful package.

It's very fast, packed with advanced features, and more customizable than anything short of writing your own program. (Indeed, the manual practically tells you how to rewrite Xywrite.)

But such power has its price. While not quite the monster it's made out to be, Xywrite is no cinch for beginners to learn. Its sophisticated spelling, thesaurus, and help functions are happier on a hard disk than on floppies. Some everyday functions are incompatible with the Tandy 1000 keyboard. The supplied Tandy keyboard driver offers only a partial solution.

Nevertheless, as you spend time with the

program you progress from being daunted to impressed to amazed. Imagine a timesaving or formatting feature; Xywrite probably goes beyond what you've imagined. For example, a good word processor can indent the first line of each paragraph to spare you the effort of using the tab key; Xywrite can capitalize the first letter in each sentence so you don't need to press the shift key.

screen.

At Your Command

If you're used to many of today's programs, where F1 is the help key and the escape key pulls down a menu, you'll have to roll up your sleeves to learn Xywrite. There are no menus; some default functionkey assignments seem almost random; and you give commands by literally giving commands, moving the cursor between the text area and a command line where you type abbreviated instructions such as LM 10 (set left margin) or TYPE (print).

What you see on screen isn't wholly what you'll get in terms of justification, spacing, and so on, but control-F9 helpfully toggles between displaying embedded formatting commands as little triangles (putting the cursor on one shows its meaning) and spelling them out between brackets.

You won't master Xywrite in an hour, but you'll soon learn the basics: F10 moves between the text and command areas, F5 or F6 clears the command line for a new entry, and F9 executes the most recently entered command, useful for a repeated search or periodic save.

Then, studying the two good tutorial manuals and the excellent detailed reference guide, you can spend a lifetime learning more expert commands—advancing from Type to Types,3-10,E (print a screen preview of even-numbered pages from 3 to 10), or from Change to the six different search-and-replace commands for on- or off-screen, global or individual, and casesensitive or case-insensitive changes. The help menu gives you half a dozen ways to look something up, whether from a command index or by typing a key word like DOS or FOOTNOTE.

Xywrite is renowned as the world's fastest full-featured word processor. But a lowpriced cult favorite, Ann Arbor Software's Textra, proved fractionally quicker at deleting lines or words. In my search-andreplace test, Textra performed over 2,300 replacements in 2.5 seconds, compared with Xywrite's 4.5; Wordstar Professional Release 4, on the other hand, took 40 seconds.

But make no mistake: Xywrite on an 8088 system beats other programs on an 80286, with amazingly fast file handling, scrolling, and on-the-fly formatting, not only wrapping words but optionally hyphenating them as fast as you can type. Even printing one file while editing another in one of Xywrite's nine document windows won't slow you down.

Speaking of printing, since Xywrite produces pure ASCII files, it's ideal for applications requiring importing files from or exporting files to other word processors. Xywrite can also produce a printer-ready file with proper control codes for printing from DOS. If your spreadsheet or graphics program can do the same, you can include the file in a Xywrite document.

Formats and Features

There's more to Xywrite's formatting than word wrap and hyphenation. The program offers default or dynamic control of everything from headers and footers to automatically numbered and positioned footnotes. You can not only specify flush left, right, or centered lines, but also flush tabs to mix such alignments on a single line.

You have a choice of two ways to print columns: a spreadsheet-like table on screen (the shift and arrow keys move the cursor among up to 10 independently formatted column areas) or one skinny column that "snakes" into two to six columns when printed.

As for vertical formatting, III Plus goes beyond manual or conditional page breaks to give you control of widow or orphan (continued on page 56)



TM Clone enol



IBM[®] QUALITY AT A **FFORDABLE PRIC**

CLONE 286

The Finest AT Clone Yet

Add \$45 shipping for ground, \$90 for air.



STANDARD FEATURES

- Intel 80286 @ 10mHz 0 Wait States
 - 6mHz 0 Wait States
- 1024K 120ns RAM on Mainboard.
- 80287 Socket.
- 1.2MB Floppy Drive.
- 1.44MB 3.5" Floppy Capability.
- 42.8 megabyte Seagate ST251.
- Combined Hard/Floppy Controller.
- 200 Watt Power Supply.
- Hercules[®] Compatible
- Monochrome Card.
- HiResolution TTL Monitor (Green or Amber).
- LED's for Power, Turbo and Hard Disk Access.
- Keyboard Lock.

CGA. With CGA card and RGB

With

& GWBASIC

\$69 Extra

\$1783 monitor EGA. With EGA card and EGA

monitor \$1978

- Clock/Calendar with AA Battery Backup.
- Enhanced 5339 Keyboard.
- 2-Parallel Printer Ports.
- 2-Serial Ports (1 Optional §29).
- Game-Joystick Port.
- System Hardware Reset Switch on Front Panel.
- 8 Slots
- FCC Class B Certified.
- Fully Expandable.
- Setup in ROM
- Novell Compatible.
- PC-Write QModem Express Calc HomeBase - MoneyMaster - Findex **Clone Utilities.**
- One Year Parts and Labor Warranty

VGA. With VGA card and MultiFrequency monitor \$2221

TURBO CLONE

AT Style Keyboard

ind, \$70 for air.

- STANDARD FEATURES
- 4.77 8mHz Turbo-speed
- Mainboard.
- 640K RAM.
- 8087 Socket.
- 150 Watt Power Supply.
- 360K Floppy Drive with Disk Controller.
- Hercules[®] Compatible Video Card
- HiResolution TTL Monitor (Green or Amber - your choice).
- 2-Parallel Printer Ports.
- 2-Serial Ports (1 Optional \$29).

COLOR CLONE. Turbo Clone with CGA card and RGB monitor \$833

HARD CLONE. Turbo Clone with 21.4MB Seagate ST-225

installed \$928

OUR GUARANTEE

Simply, if anything is wrong with your Clone, we'll fix it free for up to one year after you receive it. Our Warranty is so simple and straightforward you may be skeptical, so here is the fine print.

so here is the fine print. You can void your warranty by failing to exercise normal care when hooking up or operating your Clone. Or trashing its guts with a hammer. Or running it over with something. Or burning it up. You have 30 days after receipt of your Clone to see if you and it are going to be compatible. If you are not satisfied with your Clone for any reason within that time, you may return it to us for a full refund, less shipping charges. Just don't write in the manuals and damage or lose anything that was in the original container, which lose anything that was in the original container, which also must be returned. Complete warranty details are vailable on request.

ORDER TOLL FREE

IBM is a registered trademark of International Business Machines

- Game Joystick Port. Clock/Calendar with Battery
- Backup.
- AT Style Keyboard.
- 8 Slots.
- Fully Expandable.
- Mom's ROM BIOS
- PC-Write QModem
- ExpressCalc HomeBase MoneyMaster - Findex - Clone Utilities.
- FCC Class B Certified.
- One Year Parts and Labor Warranty

EGA CLONE. Turbo Clone with EGA card and EGA monitor ... \$1028

VGA card and MultiFrequency

monitor \$1271



NO ORPHANED CUSTOMERS!

We have been supplying our customers with high quality hardware, software since 1980. Sound engineering, high performance, quality construction, outstanding warranties and a reputation for doing the right thing have been our way of doing business since Day One. As the manufacturer of Clone computers, we stand behind each computer sold with a 100% commitment to our each computer sold with a 100% commitment to our customer's satisfaction. Price, Performance, Value...Clone is the clear choice for serious computer users. To order, call us today toll-free. REMEMBER...YOUR BEST FRIEND MAY BE A CLONE.



BUY A COMPUTER WITHOUT LEAVING YOUR CHAIR!

LEAVING YOUR CHAIR! Just pick up the phone and call us toll-free. Your American Express, MasterCard and Visa are welcome at no extra charge, as well as your check, money order or COD order. UPS will deliver right to your door. We sell Clones exclusively by mail. And there is a good reason why. Your are buying the Clone computer at wholesale prices, direct from the manufacturer. We know more about your Clone than anyone, and it comes with an iron-clad guarantee that exceeds most other manufacturers' and we have been around long enough to enforce it. Our guarantee is backed by a reputation earned during years of experience in the mail order and manufacturing business. Think about it. Repeat orders come from satisfied customers. This makes us work very hard to get it right the first time.

-800-527-0347

Circle 404 on Reader Service card

VGA CLONE. Turbo Clone with



CLONE COMPUTERS • 2544 W. Commerce St. • Box 223957 Dallas, Texas 75222-3957 • Telex: 882761 • Fax: 214-634-8303

9 1987 by Clone Computers. All rights reserved. Prices and specifications subject to change without notice. All prices are in U.S. Dollars. Payments must be in U.S. funds drawn on a U.S. bank.

Circle 421 on Reader Service card



The 1000 TX: Vive la Difference!

Newest 1000-series is faster—but how much?

by David A. Williams

The Tandy 1000 TX, the latest and most powerful computer in the 1000 series, differs only slightly from the earlier 1000 SX. But vive la difference!

Replacing the aging 8088 microprocessor with an 80286 running at 8MHz boosts processing speed by a factor of seven, according to a popular speed index, when compared with a standard PC. Other differences include a 3¹/₂-inch disk drive instead of the older 5¹/₄-inch size, 640K of memory (up from 384K), the addition of a volume control, and a nine-pin serial port instead of a light-pen port.

Options include a battery-powered clock, a 128K memory expansion, and an 80287 math coprocessor. Five 10-inch, 8-bit expansion slots will accept most of the shorter PC-compatible accessory cards. Unlike most other 80286 computers, the 1000 TX has no 16-bit expansion slots. The second drive slot takes either size floppy drive.

Adding a hard disk presents some difficult choices. Tandy offers only a 20MB hard-disk card (\$799) and a 20MB external drive (\$699). The external drive requires a controller card (\$299.95). While a thirdparty, half-height drive might fit in the second drive slot, the puny 67-watt power supply limits your choices.

The $3\frac{1}{2}$ -inch floppy drive exacerbates this problem. Although the $3\frac{1}{2}$ -inch drive may soon become the industry standard, a $5\frac{1}{4}$ inch drive will be an essential accessory for TX owners with an inventory of software. This leaves you with nowhere to put an internal hard drive unless you remove the $3\frac{1}{2}$ -inch drive. On the other hand, if you don't have a hard drive, the higher capacity of the $3\frac{1}{2}$ -inch disks greatly reduces the disk swapping you have to do. Physical appearance is nearly identical to that of the SX. A red reset button, keyboard socket, joystick ports, volume control, and a phone jack are arrayed across the bottom of the front panel. The rear panel contains Tandy's usual non-standard, card-edge printer connector, the serial port, monitor connector, and jacks for video and audio outputs.

Software and Documentation

The 1000 TX comes with MS-DOS 3.2, GW-Basic, and Personal Deskmate 2. Documentation consists of an owner's guide, a command reference, and the Deskmate manual. The first half of the owner's guide tells you how to set up the computer and install options, and describes the keyboard. The second half introduces MS-DOS. Both are clearly written and amply illustrated.

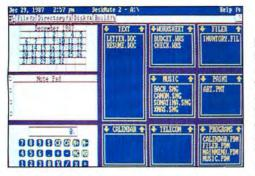
The DOS documentation is the bare minimum you'll need to get started. For example, there's no mention of batch files, Config.SYS, or ANSI.SYS—a serious omission. A spreadsheet program refused to run until I installed a Config.SYS file to increase the files' and buffers' parameters.

The Quick Reference includes brief descriptions of DOS and Basic commands too brief to impart adequate understanding of what they do. Plan on buying the separate DOS/Basic Reference Manual (\$29.95).

You'll find several commands and utilities that don't appear in other versions of DOS 3.2. The Mode command has several options unique to the TX. The Spooler com-

The Tandy 1000 TX comes with 640K, one 720K 3¹/₂-inch disk drive, five 10-inch expansion slots, MS-DOS 3.2, GW-Basic, and Personal Deskmate 2. Tandy Corp., Fort Worth, TX 76102. Catalog no. 25-1600, \$1199.

1000 TX



mand controls and gets the status of the print spooler, a device driver also included. The utilities include a disk cache, a filecompression program, backup and restore utilities said to be faster than the DOS commands, and a file-encryption utility.

Personal Deskmate 2 is an integrated program that includes seven main programs Photo 1. The Tandy Personal Deskmate 2 main menu shows all the available applications plus the files available under each. Applications are accessible from the keyboard or by using a mouse.



Photo 2. Filer is a computerized indexcard filing system that simulates real file cards.

and several accessories (see Photo 1). In the former category are an appointment calendar, a filing system (Photo 2), a music program (Photo 3), a paint program (Photo 4), a communications program, a word processor, and a spreadsheet.

The five accessories you can call up from within the Deskmate applications (but not

other applications) include a notepad, a monthly calendar, a calculator, a phone directory, a clipboard, and utilities to change certain program parameters. The program almost fills a 720K disk.

A 450-page reference manual tells you everything you need to know about Deskmate. Pages containing operating instruc-

Upgrade Kit Expands TX Memory

by David S. Veale

ne of the features of the Tandy 1000 series is its enhanced CGA (colorgraphic adapter) display modes. While the 1000 maintains the IBM standard CGA resolution (640 by 200 or 320 by 200 pixels), it provides twice as many colors as IBM (four instead of two in high-resolution mode and 16 instead of eight in medium-resolution mode). But these enhancements come at a price: Boot up a 1000, run CHKDSK, and you'll find that you've lost 16K of your total memory. Because of its enhanced CGA capabilities, the computer will grab between 16K and 128K of user RAM for video use.

This means that if you have a program that requires 512K to run on an IBM PC and you have 512K in your Tandy 1000, the program may not work because your machine really has only 496K—or less—available for programs.

But in the new 1000 TX, Tandy has provided a way to deliver the promised 640K. Four sockets on the system board accommodate additional memory; by installing the 128K RAM Upgrade Kit (catalog no. 25-4082, \$49.95) it's possible to dedicate the extra 128K to the video circuitry and leave the main 640K memory intact.

The real beauty of this additional memory, however, is the effect it has on the speed of graphics operations. With the extra memory installed, the video circuitry has more room to run, without having to swap in and out of the user's RAM.

To test the effect of the additional memory, we ran several graphics demonstration programs included in Microsoft's Quick Basic 4.0. After compiling the programs to stand-alone EXE files, we ran them on a 1000 TX without the graphics memory installed and then ran them again with the memory installed. We measured an overall speed increase of between 311 and 430 percent on the programs we ran—a dramatic difference that makes the 128K upgrade a worthwhile option.

To install the additional RAM, remove the cover of the system unit and the metal RFI shield so you can get to the system board. Plug the RAM chips into the four empty sockets and remove the jumper connecting pins E9 and E10 on the system board. That's all there is to it.

Because performing this upgrade changes the entry address of the video memory, you may come across a few ill-behaved programs that fail to function properly. If this happens, replace the jumper on E9 and E10 to disable the additional video RAM. But then you'll just have to hope the program doesn't require a full 640K to run!

David S. Veale is a technical writer for 80 Micro. Write to him at 80 Micro, 80 Elm St., Peterborough, NH 03458.

	BALLPSET.EXE	BALLXOR.EXE	SINEWAVE.EXE	MANDEL.EXE	TORUS.EXE
Tandy 1000A (640K)	01:46	02:36	00:16	14:02	01:40
Tandy 1000 TX (640K)	01:27	02:09	00:13	08:24	01:23
Tandy 1000 TX (768K)	00:28	00:39	00:03	02:48	00:21
Speed Increase 1000 TX with 768K vs. 640K	311%	331%	430%	300%	395%

Make Any Computer Do Exactly What You Want With McGraw-Hill's Contemporary Programming & Software Design Series

My Jamily De

Household Inventory Budget Plan

Declining Interest

loon

From Writing Your Own Programs to Modifying Existing Software, Here's the New, Easy, and Low Cost Way to Unlock the Secrets of Your Computer

Whether you use computers for business, for personal applications, or for fun, off-the-shelf programs will never do everything you want them to do for you. That's because they were written by programmers to satisfy what they perceived as the needs of the greatest number of potential users—often missing some or many of your specific needs.

That's why McGraw-Hill's new Contemporary Programming and Software Design Series teaches you how to create your own software ...either from scratch or by making key modifications to existing programs.

There is nothing magical about it. You learn the process of building a computer program step-by-step with McGraw-Hill *Concept Modules* sent to you one at a time, once a month. Each of the ten modules in the Series takes you through an important step in the development of the structure and detailed logic of a program, including testing, debugging, and documentation.

Unique Interactive Hands-On Instruction

Each module includes an easy-to-understand guide PLUS a 5¹/₄" floppy disk containing typical programs and interactive instruction that you can run on IBM PCs, PC compatibles and Commodore 64 and 128 computers for hands-on experience.

In the first Module, for example, when your sample program (Declining Interest Loans) appears on your screen, you'll find errors on certain program lines. You'll also see that the program is only three-quarters completed.



Now comes the fun part. You'll discover how this program is built, and in the process you'll learn how to identify and correct errors. And by the end of Module 1, you'll actually have completed this program yourself.

But there's more. Special graphics on your screen work in conjunction with the accompanying guide to amplify, illustrate, and deepen your understanding of software design principles.

The Crucial 95%—Learn the Foundation of Computer Programming

While the Series includes interactive disks that run on specific computers, everything you learn you can apply to any language or machine. Why is this possible? Because McGraw-Hill knows programming is far more than coding a program into the computer using a specific language. In the real world of computers, 95% of the programming process is carried out using design techniques that are independent of specific language or machine. It is this crucial 95% that you thoroughly understand and master in the Series.

Make no mistake. Almost all books and courses on "programming" teach you only the final 5% of the total programming process namely, how to code in a specific language...information of little value if you don't know how to reach the point in the programming process when you are ready to code.

With the Series, however, you'll learn to create your own programs from scratch, even modify off-the-shelf programs. You'll learn enough BASIC and machine language to get you started on the remaining 5% of the programming process.

Build Your Own Personal Software Library

The sample programs you work with throughout the Series are excellent learning tools. But they're more than that. By combining the sample programs onto one master disk, you'll have the start of your own personal software library. In addition to the programs you've written and modified throughout the Series, you'll also receive dozens of the most popular public domain and user-supported

programs, such as data base manager, word processor, calendar generator, appointments reminder and much, much more.

15-Day No-Risk Trial

To order your first module without risk, send the attached card today. Examine the first module for 15 days and see how the Series will



If someone has beaten you to the card, write to us for ordering information about the Contemporary Programming and Software Design Series.



McGraw-Hill Continuing Education Center 3939 Wisconsin Avenue Washington, DC 20016

1000 TX

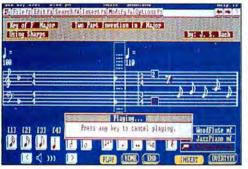


Photo 3. Personal Deskmate 2's music program produces melodies in three voices.



Photo 4. A sample picture produced using Personal Deskmate 2's 16color paint program.

tions are divided into two columns, one for keyboard use and one for the mouse. The reference section's encyclopedia format makes it easy to find what you're looking for.

Many first-time users will find Deskmate adequate for their needs, but most will soon want more powerful, stand-alone programs, and pop-up accessories they can use within any application. Experienced computer users can skip it entirely.

The Inside Story

The 1000 TX is sturdy and well built. The innards are neatly laid out and readily accessible once the covers are off. The overall effect is one of quality and attention to detail. The RFI shielding appears sufficient; my Walkman picked up no interference when I placed it beside the computer. I did have to turn the volume up, though, to drown out the louder-than-average fan noise.

The built-in video controller supports the color-graphics adapter (CGA) standard and can drive either a composite monochrome monitor or a color graphics monitor. You can install a separate video adapter, but some enhanced graphics adapters (EGAs) might not work.

It is unfortunate that Tandy elected to ignore the newer video standards. The CGA was mediocre from the beginning; the EGA, multi-color graphics array (MCGA), and video graphics array (VGA) standards have rendered it obsolete. Unlike the standard CGA, Tandy's requires no special snow-prevention programming.

As in other 1000-family computers, video memory is taken from the 640K system RAM. The 128K memory expansion gives this memory back to your programs and provides additional paging capability for programs written to take advantage of it (see "Upgrade Kit Expands TX Memory" on page 34).

I ran several benchmarks and application programs to check the TX's performance. It is slightly slower than an 8MHz AT clone, probably because of the TX's 8-bit memory bus. Compared with a standard PC, its true performance improvement is probably more like a factor of three rather than six, as stated in Tandy's ads. Since some software might not load or run at 8MHz, you can use the Mode command or hold down the F4 key during startup to change the clock speed to 4MHz.

I noticed an anomaly when running some compiled Basic programs. When running stand-alone programs, the TX performed normally, but its performance fell by a factor of four when it ran the same programs compiled to use the run-time module. The 1000 SX shares this fault to a lesser degree, but four other computers executed both program types at the same speed. I doubt this phenomenon would occur in an application, but it's possible.

The keyboard is the standard 1000-style, still an oddball even though IBM has adopted the 12-function-keys-across-the-top layout. Tandy has recognized that some

> he overall effect is one of quality and attention to detail.

users may not be happy with this keyboard and has provided an optional adapter (\$99) that will let you connect an IBM-compatible keyboard.

The Bottom Line

Keep in mind that the 1000 TX is a compatible, not a clone. If you're upgrading from an earlier 1000, you've already learned to live with its idiosyncrasies. If you're moving up from a Tandy 1200 HD or another clone, the strange keyboard, the short expansion slots, and the possibility of compatibility surprises might bother you though you probably don't need to worry about the latter.

Tandy has solved many of the compatibility problems present in the earlier 1000s. Every program I tried, including several memory-resident programs, worked perfectly.

It should be stressed that the TX is not an AT or Tandy 3000 compatible. With its 8-bit bus, it is not intended to run Xenix, OS/2, or other 80286-type operating systems. The only 80286 advantage you get with the machine is speed. Tandy could have economized by using an 8MHz 8086 instead of the 80286, without significantly compromising performance.

To compare value, though, you have to add the cost of the accessories you'll need to the TX's \$1,199 price tag. Start with a 5¼-inch floppy drive from Tandy at \$169.95. Since an 80286 computer without a hard drive just doesn't make sense, add \$799 for the Tandy hard card. (You can save several hundred dollars—and improve performance—if you opt for a third-party hard drive instead of the Tandy hard card.)

Now add \$399.95 for Tandy's better quality color monitor, \$39.95 for the batterypowered clock, and \$49.95 for the video expansion memory. The total, if you don't have your calculator handy, is \$2657.80.

Although slightly more pricey than the clones, the TX is still \$500 less than a comparably equipped IBM PS/2 Model 30, which would be considered the TX's closest competition. Compare that, however, with the price of a typical AT clone with 1MB of RAM, a 20MB hard drive, an EGA monitor, 16-bit, full-size expansion slots, a battery-powered clock, two serial and two parallel ports, and a 190-watt power supply for \$2299.

Of course, you might have to order the clone by mail, and you won't have your friendly Tandy computer store to go to if you have trouble. You make the choice.

David A Williams is a staff engineer with a major aerospace firm and has 25 years of experience with computers. Write to him at 2452 Chase Circle, Clearwater, FL 33546.

Two for your Tandy

This year, give your Tandy *Power* and *Performance*



Slot Addition Card

With this completely internal card you can add three expansion slots to your 1000 or 1000A. Includes fiveyear warranty.

30 Megabyte Hard Card

1

10

Standard features include: autoparking, low power consumption, Tandy - IBM switchable, preformatted with two-year warranty.

LHD'SC BYTE

5.00

Discount Computer Supplies specializing in Tandy upgrades & enhancements.
 89 Columbus Rd., Athens, OH 45701 National: 1-800-537-3539 Ohio 1-614-594-4180
 We accept Visa, Mastercard, and C.O.D.'s. Dealer and foreign orders welcome.

Manna Manna

Menus à la Carte

Order up this menu-module program and get complete menus to go.



by William McMullan

www.riting menus can be a tedious though vital—part of the programming process. Whether your program is long or short, its menu will be surprisingly similar to the last one you wrote. Producing the same code over and over, therefore, is a tiring waste of time. To solve this problem, I've written Menu.MOD, a flexible, bug-free, menu-module program.

Just a Taste

Menudemo.BAS is a short, powerful program that will give you a taste of this menu module. To see how it works, type and run the program (see Program Listing 1).

You can use both upper- and lowercase, and don't worry about typing a wrong response; nothing will happen if you do. Lines 1010, 1020, 1030, and End in line 1040 represent routines in a normal Basic program. I used DOS commands for demonstration purposes. Save the program as Menudemo.BAS.

To use the menu module, delete lines 10–60 and lines 1000–11010. Then save a copy in ASCII by typing:

SAVE "MENU.MOD",A

This lets you merge it with the next program you write. You will need to add a Data statement containing the menu elements to the end of your program (see line 11010 in the demonstration program).

The first data is the menu title. Load the menu title into MT\$ and use it in lines 110, 120, and 130. The second data is a number, in this case, the number 4, which tells the program that the menu will have four elements. It is used in lines 110, 120, and 140 as the variable MN. The rest of the data are the prompts that will appear in the menu.

Next, change the letters "ADSQ" in line 150 of the MID\$ statement to the new menu's letters of choice that you will use in your program. Change the letters in line 210 of the INSTR() statement using the same sequence. Be sure to include the upper- and lowercase of each choice. You will notice a blank space before the letters. This permits you to type in a wrong response without anything appearing to happen; the Goto 200 in this same line actually takes you back for another try. Note that in line 210 you must change the numbers after the second 200 to match the locations to which you will branch in your program.

The calculations in line 120 let you center the menu vertically on the screen. The portions containing the variable MT center the menu header horizontally. The variable MR is used in the Locate statements. The "25" represents the 25 screen lines, and "5" is the overhead, which includes the top bar and bottom bar plus the spaces. The variable MN is the number of menu choices. If you need to add more rows, you can remove the spaces.

All the variables in Menu.MOD start with the letter M. This eliminates most conflicts with the program with which you will merge the menu. This also makes using the DEFINT statement easier. If possible, avoid using variables starting with "M" in the rest of your program. Be sure to include a DEFINT M in the beginning of your program; it is good programming practice to define integers whenever possible.

You can use the menu in a program as many times as you like. In fact, you can include different elements each time by adding Data statements that will be read

System Requirements: Basic. Available on the January-March 1988 Disk Series.

Circle 167 on Reader Service card





Program Listing 1. Menudemo.BAS demonstrates how the menu module works. 1385 619 253Ø 44Ø9 130 LOCATE MR, 15: PRINT STRING\$(MT, CHRS(205)) " "MTS" "STRING\$(MT, CHRS(205)) 148 FOR MY=1 TO MN:MR=MR+1 159 LTRS=MTD5("ADSO", MY,1) 158 ML=LEN(MAS(MY)) 169 LOCATE MR+1,23: PRINT MAS(MY); " ;;STRING\$(27-ML, "-");" <"LTRS">"; 179 NEXT MR+1,23: PRINT STRING\$(40, CHRS(205)); 180 LOCATE MR+1,23: PRINT STRING\$(40, CHRS(205)); 180 LOCATE MR+2,26: PRINT "PRESS LETTER OF YOUR CHOICE" 200 MCs=":WHILE MCS=":MCS=INKEYS: WEND 210 ON 1+INSTR(" ADDSSQQ", MCS) GOTO 200,200,1010,1010,1020,1020,1030,10 30,1040,1040; 1070 LINSTR(" ADDSSQQ", MCS) GOTO 200,200,1010,1010,1020,1020,1030,10 30,1040,1040; 1070 LINSTR(" ADDSSQQ", MCS) GOTO 200,200,1010,1010,1020,1020,1030,10 30,1040,1040; 30,1040; 30,1040,1040; 30,1040,1040; 30,1040; 30,1040; 3 1524 113Ø 3915 7Ø1 2827 3515 2342 4616 3799 25Ø7 2642 4268 3376 3264 5Ø32

Program Listing 2. Menu.BAS provides a complete, ready-to-use menu module.

	10' << Listing No. 2 >>
1385	50 CLS:CLEAR:DEFINT M
2752	100 M1=1:REM *********** START MENU ************************************
1398	105 IF M1 THEN RESTORE
2269	150 IF M1 THEN LTRS=MIDS("ADSOM", MY, 1)
2127	152 IF M2 THEN LTRS=MIDS("TDM", MY, 1)
595Ø	210 IF MI THEN ON 1+INSTR(" AaDdSs0amm", MCS) GOTO 200,200,1010,1010,1020
	,1020,1030,1030,1040,1040,4000,4000
4642	215 IF M2 THEN ON 1+INSTR(" TtDdMm", MC\$) GOTO 200,200,2000,2000,3000,300
	0.5000.5000
3349	2000 CLS:PRINT "THE TIME IS "TIMES:GOSUB 7000:GOTO 120
3559	3000 CLS:PRINT "TODAYS DATE IS "DATES:GOSUB 7000:GOTO 120
1595	4000 CLS:M1=0:M2=1:GOTO 105
1596	5000 CLS:M1=1:M2=0:GOTO 105
5464	9010 DATA "MENU A", 5, "SOUND THE ALARM", "LONG DIR", "SHORT DIR", "QUIT TO B
	ASIC", "GOTO MENU 'B'"
2664	1 9020 DATA "MENU B".3. "TIME". "DATE". "GOTO MENU 'A'"

into the array MA\$() and by using Boolean operators to direct program flow.

The Full Course

Now merge the Menu.MOD program with Menu.BAS (see Program Listing 2) and run the new version. By studying the new program, you will see how simply it works.

The Restore statement in line 105 ensures that the data is available when you want the first menu. To make sure that the first menu that comes up is the right one, make the Boolean operator not equal to zero in line 50 by setting the variable M1 = 1. To get to the second menu, make the variable M1 = 0 and M2 = 1 in line 4000. (In this case, you arrived at line 4000 through the first menu.) To return to the first menu, reverse the process in line 5000.

Only six more lines are required for the additional menu. The number of menu combinations you can devise using this technique is up to you. If you are using a number of menus and the reading and restoring of the Data statements give you a problem, you could delete line 105 and change line 110 so that MA\$(n) = "element" for the number of elements you want. Include MT\$="menu title" and MN = n ("n" being the number of menu choices), and add additional lines as needed. For example:

110 IF M1 THEN MT\$="MENU A":MN=

4:MA\$(1) = "FREE":MA\$(2) = "LONG DIR.". . .etc. 112 IF M2 THEN MT\$ = "MENU B":MN = 3:MA\$(1) = "TIME":MA\$(2) =

For those who don't understand how the

If. . .(variable). . . Then statement works,

"DATE". . .etc.

here is a simple explanation: If the variable-in this case, M1 or M2-is less than or greater than zero, then the rest of the


line is used. If the variable is zero, then the program skips to the next line. Some programmers consider Gotos outside a subroutine bad practice, and in some cases, I agree. You can get around this problem in line 210 if you use Goto statements to go to line numbers inside the menu routine, which, if necessary, can branch with Gosub statements to other parts of the program. Of course, you could change the Goto to a Gosub, but this would create a problem getting back to line 200 when you make a wrong entry.

Finally, renumber the Menu.MOD file so that it fits nicely into your program. This menu module should make your programming a little faster, more enjoyable, and give you more time to be creative.

William McMullan is a self-employed electronics technician and software consultant who enjoys ham radio and computing. Write to him at Route 6, Box 1, Bastrop, LA 71220.

MENUS

Circle 282 on Reader Service card.



13000112	
T3000	E
T30001456.00	C
T4000	0
T6000HD	0
Model 4D (1070)	C
T102	C
T200	L
T1400LT	C
COCO 3	F
VM-4 Monitor	
CM-5 Monitor (1023)	
CM-11 Monitor	
EGM-1 Monitor (4035)	
PRICES SUBJECT TO CHANGE WITHOUT NOTICE	Т

Model	Catalog #	Cash	
20 Meg HD Card	(1029)	.614.00	
	(4061)		
20 Meg HD Kit	(4062)	.481.00	
HD Control Board	(4060)	.265.00	
DMP 106	(2802)	.163.00	
DMP 130A	(1280)	.262.00	
DMP 440	(2808)	.499.00	
DMP 2110	(2810)	.951.00	
DMP 2120	(2811)	1110.00	
DWP 230	(2812)	.329.00	
DWP 520	(2800)	.725.00	
LP 1000 Laser	(2804)	1536.00	
DT-100	(6052)	.517.00	
Port Disk Drive	(3814)	.165.00	

* ALL

UPGRADES & INSTALLATION AVAILABLE*

TEXAS RESIDENTS ADD 6% SALES TAX

"World's CLOSEST* independent authorized computer dealer." * Closest to the Tandy warehouse-means faster, cheaper, safer delivery. CHECK OUR

DFW COMPUTER CENTER, 1200 HWY 377, Granbury, TX 76048

TRANSFER ANY MOD I/III/4 FILE CONVERT BASIC PROGRAMS for use on the IBM PC, XT, AT and TANDY PC's

Conv3toPC V2.0 "Convert Mod I/III to PC package." \$139.95 Includes Hypercross Mod I/III to <u>TRANSFER</u> any Mod I/III file or BASIC program to a PC/MS-DOS Diskette, and Cnv3toPC.BAS to <u>CONVERT</u>95%* or more of each transferred BASIC program to PC BASIC syntax. Mod I's need a "disk doubler" to run Hypercross.

Conv4toPC V1.0 "Convert Mod 4 to PC package." \$139.95 Includes Hypercross Mod 4 to TRANSFER any Mod 4 file or BASIC program to a PC/MS-DOS Diskette, and Cnv4toPC.BAS to <u>CONVERT</u> 95%* or more of each transferred BASIC program to PC BASIC syntax. *Basic programs containing machine language routines & ROM calls are very difficult to convert.

"...Conv3toPC has saved me months of work!" "...Conv4toPC is the best conversion package I ever used."

AVAILABLE WORLDWIDE through Radio Shack's Express Order Software Conv3toPC V2.0 Catalog #90-0345 Conv4toPC V1.0 Catalog #90-3100

INDIVIDUAL PROGRAMS

Hypercross	Read/Write/Format 5 1/4 PC diskettes in your TRS-80. Mod I's need disk doubler.	
	Specify Mod TRS-80, type & number of drives.	\$49.95
PCXZap	Read/Write/Format TRS-80 diskettes in your PC. All DD TRS-80 formats.	\$79.95
Cnv3toPC.BAS	4 1/2 Stars, 80 MICRO. Automatically perform 95% or more of the required syntax changes*,	
Cnv4toPC.BAS	flag conditions that need manual attention and explain what needs to be done.	
	They run on a PC and translate ASCII versions of BASIC programs transferred to the PC via	
	HYPERCROSS, PCXZap or our transfer service. Specify 5 1/4 or 3 1/2 PC disk format.	\$99.95
PC BASIC RTNS	Includes: HRGF_TIS.COM a machine language terminate and stay resident program that loads	
	a custom TRS-80 graphics set (ASCII codes 128-255), the standard PC graphics set and reserves	
	a 1000 byte scratch pad for use with BASIC/A and QuickBASIC programs. Plus: BASIC	
	and machine language routines to replace TRS-80's CHR\$(30) & CHR\$(31) commands -	
	instantly clear to end line/screen; add video scroll protect and simulate TRS-80 Mod I/III	
	SET, RESET and POINT graphics, etc. FREE with packages below, or	\$24.95
FASTSORT	Machine language SORT for the PC, callable from BASIC/A and QB. Excellent	
	replacement for TRS-80's CMD "O" command in converted programs or with new	
	PC programs. Sorts any single dimension array and includes a tag along feature.	\$24.95

PACKAGE DISCOUNTS

Package 1 - Cnv3toPC.BAS + Hypercross	\$139.95
Package 2 - Cnv3toPC.BAS + PCXZap	
Package 3 - Cnv4toPC.BAS + Hypercross	\$139.95
Package 4 - Cnv4toPC.BAS + PCXZap	\$159.95

NEW! FILE TRANSFER SERVICE!

If you'd rather "leave the driving to us," EMSI will transfer ANY TRS-80 Mod III/4 data file to the PC for use with ANY PC data base. For example, we can transfer a PROFILE file to the PC; unblock the KEY segment and consolidate the DAT, DA2 and DA3 segments as necessary; eliminate records flagged for deletion; expand, delete or rearrange fields; provide a printed record/field analysis to facilitate defining your new PC record layout; and create a custom tailored sequential fixed length or quote/comma delimited file for importing into dBase III, dBXL, etc., etc.

Call today for further details and a free estimate.



FREADER FOR YOUR PC.

VICE BELOW





EMSI direct order terms: VISA, Mastercard, MO check or COD. Add \$3.00 shipping/handling, Add \$1.90 for COD. Foreign or first class, add first class postage (package wt. 2 1/4 lbs.) NJ residents add 6% sales tax.

Files by Number

Select your data files without typing their names.



by David Leithauser

Many programs—most obviously, word processing and data-base programs—allow you to save files. Though others do not, it's possible to modify these programs to allow you to save data. For example, you can use a "Save Game" feature in games that run a long time (such as adventure games or complex simulations) to stop the game before it's finished. Any program that runs a long time can benefit from a save function; if you're writing a program, this is a feature you may want to include.

The usual procedure for saving a file is to enter a file name. Later, when you want to retrieve it, you type in the same file name. This requires that you remember the name you used to save the data.

You can use the Files command to call up a list of files to help you remember which files are on the disk, but this can create a few problems. First, the Files command will display all the files on disk, such as Command.COM, the program itself, and the data files. The Files command will also show any extension the program has added to the file name. For example, you may have the program add the extension DAT to the eight-letter name you give a data file. But seeing these extensions on the names can be confusing. Finally, you have to find the name of the file and type it in exactly to load the file. This introduces the possibility of error.

To give your programs a more professional look, you can have them list only the data files on that disk. You can have the program remove the extensions before it displays the names and even sort the names of the files alphabetically. Best of all, you can have the file names numbered in the list (see the Photo) so you can select a file by typing the number of the file instead of typing the whole name.

Program Listing 1 is a subroutine to let you

do this. Type Listing 1 and save it in ASCII with the command SAVE "file name", A. The subroutine stores each file name in one element of the F\$ array. Only files with specific extensions (such as DAT or BAS) are stored in the array; the extension is not stored. For example, if you were searching for all files with the DAT extension, and the files on the disk with this extension were Tom.DAT and Sue.DAT, then F\$(1) would contain Tom and F\$(2) would contain Sue when the computer returned from this subroutine. The variable F would contain the number of files found, which would be two in this case.


How It Works

The subroutine works by using the Files command to display the files on the screen, then actually reading the file names off the screen. To avoid messing up your screen, the subroutine performs this operation on screen 1 while allowing you to continue seeing screen zero. This makes the entire operation invisible. Unfortunately, this works only on computers with the CGA card, and only in the text mode. If you want the program to operate on computers without CGA, or if your program is operating in a graphics mode, you must omit the part of line 60000 before the CLS command and the part of line 60130 before the On Error command.

Line 10, which is not actually part of the subroutine, dimensions the F\$ array to hold the file names. This subroutine can obtain a maximum of 79 names if the computer has a screen width of 80 and 39 names if the screen width is 40. Fortunately, this is usually enough.

Line 60000 stores the x and y positions of the cursor in CX and CY, respectively, so that the subroutine can return the cur-

System Requirements: GW-Basic. Available on the January-March 1988 Disk Series.



sor to its original position when the computer goes back to screen zero. Then the Screen command diverts all input and output to screen 1, while displaying screen zero. It then clears screen 1 and prints 45 spaces. After it has done this, the X position of the cursor tells the computer whether you have a screen width of 40 or 80. Depending on the screen width, the variable LW will have a value of 19 or 55. This variable tells the computer where to look for the file names on the screen.

Line 60010 clears screen 1 again. It then activates error trapping, which is designed to return the computer from the subroutine immediately if an error occurs while the computer is executing the subroutine. The only likely one would be a "File not found" error caused by the absence of files with the desired extension on the disk.

After setting the error trapping, line 60010 sets F = 0 and executes a Files command. If there are no files with the desired extension on the disk, the error trapping sends the computer to line 60140, which sends the computer to line 60130. This line returns the computer from the subroutine.

The command FILE "*." + EX\$ causes the computer to display any files with the extension stored in EX\$. I wrote the command this way for the sake of generality. You could store any extension you like in EX\$. If you always use the same extension in your program, you could modify the Files command to contain a string constant instead of a variable. For example, if your program always looks for files with the extension DAT, you could change FILES "*." + EX\$ to FILES "*.DAT".

Once the Files command has displayed the names of the files on the hidden screen (the one you cannot see), lines 60020-60120read the names from the screen, picking letters off the screen one at a time. Lines 60060-60100 put these letters together into a name for each file. After these lines finish collecting the letters in one file name, line 60050 increases F by one and starts on the next name. As soon as line 60040 finds a space where a file name should start (which indicates the end of the list of files), it sends the computer to line 60130 to return from the subroutine.

The Locate statement in line 60130 returns the cursor to the position it had before the computer went to screen 1. The Screen statement returns to screen zero as the active screen (the one to which Print statements write).

The ON ERROR GOTO 0 statement turns off the error trapping that was activated in line 60010. If your program originally had error trapping before going to this subroutine, this error trapping should reactivate the original error trapping rather than turning off all error trapping. For example, if your program has an ON ER-ROR GOTO 50000 statement at the beginning, then the On Error statement in line 60130 should read ON ERROR GOTO 50000, not ON ERROR GOTO 0.

You can easily add this subroutine to your programs. I've already mentioned a few small changes you may want to make, such as deleting the parts of lines 60000 and 60130 that switch screens, changing the Files command, and changing the On Error Goto 0 command. You may also need to change some of the variable names (CX, CY, LW, F, EX\$, F\$(), SC\$, X, Y, and Z) if these variables are actively in use by your program when it goes to this subroutine. This is unlikely, because most programs are generally not performing other functions when they're loading or storing files, but you should be aware of the possibility. You'll also need to renumber the subroutine if your program already includes lines with the numbers 60000-60140.

Using the Subroutine

As I explained earlier, when the computer returns from this subroutine, the number of files has been stored in F and each file name has been stored in one element of the F $\$ array, from F $\$ (1) to F(F). You can do anything with this list of names that you can do with any other string array. For example, you can sort the array alphabetically or output the list of names to the screen.

You can also use the F\$ array variables as file names in file commands, such as Open or Run. For example, you could use the command OPEN "I",1,F(N)+"." + EX\$ in your program. This would allow the program to input data from the file with the name stored in F(N) and the extension stored in EX\$. If the file names are Basic programs with the BAS extension, you could give the command RUN F(N)in your program. You wouldn't need to add the BAS extension in the Run command, because the computer will add this automatically.

Program Listing 2 demonstrates a typical use of the subroutine. Type in Listing 2, then merge Listing 1 with Listing 2 with the command MERGE "LISTING 1". This listing is a simple data-base program that lets you create and store data files that are just lists of strings. It also allows you to load these files later and display them on the screen.

Line 10 dimensions the array that will hold the file names. Line 90 turns off the key list at the bottom of the screen and dimensions the array that will hold the data in the data files. It also stores DAT in EX\$, because this program will add that extension to all the data files it saves. Lines 100–130 are a menu routine that lists your three choices: create and save a file, load a file and display its contents, and end the program.

Lines 200–220 input the data for a file from the keyboard. When you've finished entering data into the file (which you indicate by pressing Return with no data), the computer goes on to line 230. This line clears the screen and prints "Files already on disk are:" at the top of the screen. It then executes a Gosub to line 60000 to get the list of files on the disk.

The program then executes a Gosub to a subroutine that starts at line 30000. If the subroutine doesn't find a file at line 60000, this subroutine prints the message "No files found." If files are found, the subroutine prints all the elements of the F\$ array on the screen between screen lines 2 and 22. If there are more names to be printed when the computer reaches screen line 22, the subroutine goes back to screen line 2, moves over 15 spaces on the screen, and resumes printing.

This process repeats until all the file names have been printed. As each file name is printed, the number of that file is printed beside the file name. For example, if F(2) equals "SAMPLE", it would be Circle 250 on Reader Service card.

100,000

SATISFIED

MARYMAC INDUSTRIES INC. A Shack of a compared to the second s

*** COMPUTERS *** * PRINTERS * SOFTWARE * * MODEMS * *** CELLULAR PHONES * * AND MORE ***

We Always Offer:

27 MILLION

DOLLARS IN SALES

- Our 10 years of experience as an authorized sales center. McManus family owned and operated References in your area 100% pure Tandy products Best possible warranty Lowest discounted prices-call:We will MEET OR BEAT Mastercard, Visa, American Express
- We always pay freight and insurance
- Most items shipped Same Day UPS

"World's largest independent authorized computer dealer." NOW ON COMPUSERVE-ELECTRONIC MALL-24 HOURS A DAY-GO MM 22511 Katy Fwy., Katy (Houston), Texas 77450 (713) 392-0747 Telex 774132

OPEN MON .- FRI 8-6 CST 6 phone lines to serve you better!

CALL TOLL FREE 800-231-3680

FILES

LOWEST PRICES **EVER!**

MODELS I, III, IV:

Electric Webster Speller 55% of	f\$	39.99
w/Correcting Feature		
"The Cadillac" of Spelling Checkers-80 !	Mic	ro, 3/82
EI. Web. Hyphenation 35% off	\$	32.49
E.W. Grammer & Style 35% off	\$	32.49
"A fantastic Grammer Checker"-80 M	Aic	ro, 4/85
The Works! (All E. W. features)	\$1	149.99
LeScript 1.7		
50% off (reg 129.99)	\$	64.99
Allwrite (w/o support) 67% off	\$	64.99
W/P Combo (EW & Word Proc.)		
55% off	\$1	49.99
WHOLE WORKS!		
(All EW & W/P)	\$	199.99

Order Now, Toll-Free: 1-800-343-2432 in Calif. 415-528-7000

MS/DOS:

The Works! (All E.W. features)	\$129.99
Whoops Instant Speller/	
Thesaurus	\$ 49.99
"delivers its full potential superbly."-80 M	ficro, 6/87
LeScript 1.7 50% off(reg 199.99) W/P Combo	\$ 99.99
(Whoops & Lescript 1.7)	\$139.99
Visa, MasterCard, checks O.K. A C.O.D. Add \$5 for shipping & hand sales tax in Calif. Specify W/P wher	dling. Add ordering.
Prices good until 4/10/88 while last!	supplies
Cornucopia Software	e, Inc.
1625 Beverly Place, Berkeley, C	A 94707
Circle 29 on Reader Service card.	1

displayed as "2) SAMPLE".

The purpose of displaying all the existing file names at this point is to help you avoid giving the newly created file the same name as an existing file, which would result in overwriting the old file. After the subroutine at line 30000 lists all the files on disk with the extension DAT, line 240 positions the cursor at line 24 and inputs the name under which you want to save the data. Line 250 then opens a file with that name, plus the extension DAT. Lines 260-270 then save the data to disk, close the file. and send the program back to the menu.

Lines 300-380 load a file from disk and display it on the screen. Line 300 clears the screen and prints "Files on disk are:". It then executes a Gosub to line 60000 to get the list of files and to line 30000 to display this list. If F=0, the If...Then statement at the end of line 300 bypasses the entire operation of loading a file, since there are none to load.

With the list of files now displayed in front of you, line 310 asks you to select a file. Notice that it's asking for a number, not a file name. You type in the number; if it's less than 1 or larger than the number of files, line 310 displays an error message for a few seconds and then asks you to enter the number of your chosen file again.

Line 320 then opens a file with the name you select. For example, if you enter the number 5 in line 310 and F\$(5) = "RECORDS", the file opened would be RECORDS.DAT. In this program, I replaced FILES F\$(N) + "." + EX\$ with FILES F\$(N) + ".DAT", since the only extension used in this program is DAT.

Lines 330-360 read the data from the file and display it on the screen, then close the file. Lines 370-380 send the program back to the main menu after you press Return. Line 400 ends the program.

David Leithauser is a free-lance writer with a bachelor's degree in electrical engineering. You can write him at 4649 Van Kleeck Drive. New Smyrna Beach, FL 32069.

Program Listing 1. A subroutine that lists only data files, without extensions, and lets you select them by number. See page 70 for information on using checksums.

and lets	you select them by humber. See page 70 for information on using checks
67Ø 5771	10 DIM F\$(80) 60000 CX=POS(0):CY=CSRLIN:SCREEN ,,1,0:CLS:PRINT SPC(45);:IF POS(0)=46 T HEN LW=55 ELSE LW=19
2864	60010 CLS:ON ERROR GOTO 60140:F=0:FILES "*."+EX\$
1Ø72 1617	60020 FOR Y=2 TO 24 60030 FOR X=1 TO LW STEP 18
1986	60040 IF SCREEN(Y,X)=32 THEN 60130
1Ø2Ø 1Ø28	6ØØ5Ø F=F+1:F\$(f)=""" 6ØØ6Ø FOR Z=Ø TO 7
1753	60070 SC\$=CHR\$(SCREEN(Y,X+Z)) 60080 IF SC\$=" " THEN 60110
1Ø91	6ØØ9Ø F\$(F)=F\$(F)+SC\$
72Ø 719	60100 NEXT Z 60110 NEXT X
721 3479	60120 NEXT Y 60130 LOCATE CY,CX:SCREEN ,,0,0:ON ERROR GOTO 0:RETURN
1030	60140 RESUME 60130
	Program Listing 2. A simple data-base program that lets you create and store data files.
1055	
1856 5514	
2341	"3) End" 110 PRINT:INPUT "Your choice";C
1341 671	12Ø ON C GOTO 2ØØ,3ØØ,4ØØ 13Ø GOTO 11Ø
64Ø	200 CLS:D=1
4599 2004	21Ø PRINT "Data item # ";D;" (press RETURN to stop)";:INPUT D\$(D) 22Ø IF D\$(D)<>"" THEN D=D+1:GOTO 21Ø
4782 332Ø	230 CLS:PRINT "Files already on disk are:":GOSUB 60000:GOSUB 30000
1293	24Ø LOCATE 24,1:INPUT;"Name to save under ";N\$ 25Ø OPEN "0",1,N\$+".DAT"
2262 11Ø7	260 FOR C=1 TO D:PRINT #1,D\$(C):NEXT C 270 CLOSE:GOTO 100
4943	300 CLS:PRINT "Files on disk are:":GOSUB 60000:GOSUB 30000:IF F=0 THEN 3
1157Ø	310 LÖCATE 24,1:INPUT;"File number to get ";N:IF N<1 OR N>F THEN LOCATE 24,1:PRINT "Invalid file number!";:BEEP:FOR C=0 TO 500:NEXT C:LOCATE 24,1:PRINT TA6(39)::GOT 310
1436	32Ø OPEN "I", 1, F\$(N)+", DAT"
644 1736	33Ø D=1:CLS 34Ø INPUT #1,D\$(D):PRINT D\$(D)
219Ø 559	35Ø IF NOT EOF(1) THEN D=D+1:6OTO 34Ø 36Ø CLOSE
3222	370 INPUT;"Press RETURN for main menu.", AS

- 400 END 30000 IF F=0 THEN PRINT "No files found.":RETURN 30010 R=2:C=1 30020 FOR X=1 TO F 30030 LOCATE R.C 30040 PRINT X") "F\$(X); 30050 IF CSRLIN=22 THEN R=2:C=C+15 ELSE R=R+1 30060 NET Y 3401 704 1035 943 1271 2711
- 720 30060

End



You've Got TOTAL ACCESS (specializing in TRS0 *)

TO YOUR COMPUTER HARDWARE & SOFTWARE NEEDS. CALL ROSE TODAY!



Tandy 1000/A Memory Expansion Board

Expand the memory of your Tandy 1000/1000A from the standard 128K to its total capacity of 640K. Uses 256K DRAMS. Includes the DMA controller chip. Order the optional clock/calendar and plug it right onto the board without taking an additional slot. This board has low power consumption and a five year warranty directfrom the manufacturer. Half-size card and easy installation. OK.552 256K.576 512K.5104 Clock/Cal.528



1000/A Multifunction Board

Expand the capabilities of your Tandy 1000/1000A with maximum RAM, a DMA controller chip, a serial port and a clock/calendar. Comes with ZSPOOL and ZDISK, high level programs indeed. The manufacturer's five year warranty is included at no extra cost. Don't suffer any longer...get yours today! Order toll-free.

OK..\$99 256K..\$123 512K..\$154




20 Megabyte Hard Disk Drive

This unit comes completely assembled and formatted. Easy installation, and it is ready to gobble up all those pesky floppy diskettes you have laying around the place. No preventive maintenance required. Low power use, so expansion capabilities are not limited. One year manufacturer's warranty comes with this little beauty. One model fits the Tandy 1000/1000A and 1000SX and another for the Tandy 3000.

Model 1000..\$395 Model 3000..\$395

CONTACT ROSE TODAY!

Call your order in toll-free or write to me. I just love to get mail. If you need technical information or service just call in my support troops at (214) 634-336 between 9am and 6pm, except during their lunch which is from 11:30 to 1:30. The prices listed are subject to change and are for mail orders only. I take **AMERICAN EXPRESS**, **MASTERCARD** and **VISA** and I will not charge your card until 1 ship your goodies. I have to pay a fee when you use a credit card, so add 1.5% cause that is what I have to pay the bank. You can send a check or money order but it must be in US\$ drawn on a US bank and include your address and telephone number. If the check is good it will not delay your order at all. COD orders are welcome and require cash or a Cashier's Check on delivery. Shipping charges guoted are for the lower 48 states only. No tax collected on shipments outside of Texas. Texans add that good old state sales tax of 7.25%. Everything I sell has the manufacturer's guarantee and he is the guy that makes it good if anything goes wrong. I have spoken with each of my suppliers and they assure



Forget about power failures when you use our standby power supply. Simply plug your computer into the outlets provided. When power interruptions occur, the unit switches to its own internal power source, allowing uninterrupted use of your computer during the power outage. The length of time depends on the actual load. Plenty of time to choose between continuing to work or going through an orderly shutdown, thereby preserving the work performed prior to the loss of line power. Operation is completely automatic with both audible

and visual power failure alarms

This unit is compact, maintenance free and ruggedly constructed to give you years of unattended service. A one year warranty includes both parts and labor. Finally enjoy freedom from worry while inputing your data.Our low price lets you give your data (and wallet) the protection they deserve. Call us toll-free and we will send yours today. Please add \$23 for shipping and handling in the lower 48 states.



Add 1 or 2 RS-232 serial ports to your Tandy 1000, SX or 3000. One serial port is standard. Add optional port and clock/cal as you need them.

Model 1000/A/SX\$52	2nd serial port\$26
Model 3000\$74	2nd serial port\$43
Clock/Cale	endar\$29
Add \$4 shipping and	handling for boards.

1

Add \$4 shipping and handling for boards. Add \$10 shipping and handling for drives.

me that they will not let you down if you need service. My own guys are pretty sharp so call me first at (214) 634-3336 if you have a problem of any kind. I bet we can get it resolved. However, there is one thing we can'thelp you with. Be sure you know what software you are buying. SOFTWARE IS SOLD ON A REPLACEMENT BASIS ONLY — NO REFUNDS. Unless otherwise noted. If the software media is defective or you accidentally format the disk and destroy all the data I can help. Just call me for instructions. Please order from me now...I need the money and I promise not to jack you around. do reserve the right to charge up to a 10% fee if you jack me around.

Your satisfaction is guaranteed. I have been doing this for almost eight years and if I can't make you happy within 30 days, I will cheerfully refund your purchase price in full, less the shipping charges. You can order from me without a worry. Trust me.

NEXT DAY SHIPMENT of goods in stock. STAY ON TOP WITH ROSE.

Circle 81 on Reader Service card.



Now everyone can have their own modem. Rose has cut profit to the bare minimum on this American-made internal modem for your IBM. Clone or Tandy MS-DOS computer. Software is included. You can start communicating as soon as you install it. Everything included except the phone line. Zucker guarantees this little jewel for five years. Simple to install with complete instructions included. Call me today and let's get started.

Zucker's 300/1200 modem with software...\$77



Prices and specifications subject to change without notice. Not responsible for typographical errors.

©1987 by Total Access. All rights reserved.

Page Previewer

See how your document will print-before you print it.



by Dale Rogerson

ow many times have you tried to print the documentation from public domain disks, only to have it print incorrectly? Too many times?

That's why I wrote Page Previewer, which allows you to see—before you print—how your document will look after it's printed.

Page Previewer is a Turbo Pascal program that uses the standard Input facilities of MS-DOS. This means that input comes from redirection or piping, which I'll explain later.

Page Previewer (see the Program Listing) uses the color graphics adapter (CGA) high resolution mode of 640 by 200 pixels and displays reduced-size graphics representations of two pages (see Figures 1, 2, and 3) of your text or other output. Two pixels represent each letter that would be printed on the printer.

Page Previewer assumes the following:

•The page is 80 columns wide and 66 lines long.

•Automatic perforation skip is off.

•The program will respond only to carriage returns, line feeds, form feeds, and horizontal tabs; all other control characters will be ignored.

The program is designed to preview only those text files that are claimed to print correctly on your printer. It will not recognize special printer commands for boldface or italics, for example, since most public domain software documentation doesn't use these special faces. It will preview documentation of programs, such as Fansi Console, that use the four control characters named above to produce underlined and boldface type. Page Previewer is not a text formatter; the only formatting it does simulates a carriage return and line feed after every 80 characters.

What Page Previewer Will Do

Page Previewer can tell you much about the file you're about to print. For example, you can see if the program provides for a left margin. Have you ever printed out freeware documentation that had no left margin in which to punch holes? (This happens to me all the time.) By previewing the document before you print, you can adjust the paper to give you the margin you want.

Sometimes there's an extra message, one you don't want to print, at the beginning of shareware documentation. With Page Previewer, you can spot trouble before you print; just delete the unwanted text and run the file through Page Previewer again.

Page breaks are frequently the most troublesome problem with printing these files. If you need automatic perforation skip or want to start printing a few lines further down the page than usual, Page Previewer can help you do both jobs.

Page Previewer prints an asterisk next to the word "page" if the document tries to print on the 66th line. If your document doesn't skip the 66th line, the program assumes that it would print on the perforation. If the asterisk appears, two things can happen: Large spaces in the simulated pages indicate that your document is formatted for the page breaks, but the first page may include extra text or may not be set for the correct top margin. If you don't see large spaces, it means your document isn't formatted for page breaks and needs to be printed either with the perforation skip turned on or printed from your word processor.

System Requirements: Turbo Pascal 3.01 or later. Available on the January-March 1988 Disk Series. Page Previewer

LF

LF HT CR

4

*Page

----_____

-----____

_____ _____

----_____

CR

_____ _____ _____

_____ _____

____ ____

CR





Figure 1. Preview of a Basic listing.

Page 3	Press Any Key for Next Page
	Press :
	(Q) to Quit or (X) to Exit or (E) to End.

Fig



The program can also tell you much more about the file you're trying to print. In the upper right corner of the display is the controls section, which displays each control character found: FF for form feed, and LF, CR, and HT for line feed, carriage return, and horizontal tab, respectively. If the document includes form feeds, make sure your printer's top of form is set correctly. If it has none of the control characters, print your document from a word processor.

How to Use Page Previewer

To use the program, you'll first have to compile it to a COM file. You do this by pressing "O" for option in the Turbo Pascal Menu. Then press "C" and "Q." I suggest naming it something like "PP." Also make sure that the Turbo Pascal Graph.P program is on your disk. My program includes it when compiling.

Page Previewer uses redirection to get its input. To process a file, enter the command: PP<Filename.EXT

Because the program uses redirection for its input, you can pipe information to it. For example:

TYPE Filename.EXT| PP.

This sends Filename.EXT to the Page Previewer. Though this method is essentially equivalent to the first method, it is slower.

After Page Previewer displays the two simulated pages, you can press a key and examine the next two pages or press the Q, X, or E keys to end the program.

Anyone for Updates?

Though I originally wanted Page Previewer to remain a relatively simple program, I did have visions of a program that would allow some formatting-page margins, for example-or a shift feature that would permit adding space along the left margin for notebook holes or one that would permit text to be moved about the page with a mouse.

I decided I needed user feedback before continuing, however. How would you like to see this program improved? Which would be better-to have the program page directly from the disk or work only with files that fit into memory?

Page Previewer is a useful, powerful program. Send in your ideas and let's see how we can improve it!

Dale Rogerson is an electrical engineering student at Georgia Institute of Technology. You can reach him at 473 Mill Stream Road, Lexington, SC 29072.

PREVIEWER

Program Listing. A Turbo Pascal program to display reduced-sized representations of your text. (* ==> Page Previewer <== St := 'LF'; end: By Dale Rogerson begin Col := 70; St := 'FF'; FF · (* Form Feed Found *) Uses CGA 640 x 200 graphic mode to simulate the printed page. St := 'FF ; end; end; (* Case *) GotoXY(Col,1); Write(St); CtrlFound := CtrlFound - [Ch]; (* Remove character found from set so we don't print it again. *) (\$G2Ø48,D-) (* Standard Input to allow piping and redirection *) PROGRAM PagePrt(input,ouput); CONST = #09; (* Control Characters simulated. *)
= #10: HT end: LF = #12; = #13; (*..... CR CharPerLineMax = 80: LinePerPageMax = 66; PROCEDURE NextSpace; (* Print a space for move to next print position. *) TYPE Begin IF x = Xmax - 2 then begin x:= Ø; (* If so then simulate a CR/LF *) x = Xmax
x := Ø;
Y := Y+2;
end
ELSE Crt1 = SET OF CHAR; GenStr = String[8Ø]; VAR Cmds, CtrlFound : Crtl; (* Otherwise just move to next char location *) Quit, PageFlag : Boolean; x := x+2; end: Key, Ch : Char; (*-----PageNum, X,Y,Xmax,Ymax,Xstart,Ystart (\$I graph.p) BEGIN CtrlFound := [CR,LF,FF,HT]; (* Control Chars we look for. *) Cmds := ['X', 'X', 'Q', 'G', 'E', 'e']; (* Exit/Quit/End Commands. *) Xmax := CharPerLineMax*2; (* Max x and y position + 2 *) Ymax := LinePerPageMax*2; (*-----SetScreen; (* Set up screen. *) PROCEDURE NumberPage; (* Number the Pages. *) REGIN PageFlag := False; (* False := Page 1 *) Quit := False; N GotoXY(12,4); Write(PageNum:4); GotoXY(71,4); PageNum := PageNum + 1; Write(PageNum:4); PageNum := PageNum + 1; WHILE NOT Quit DO begin (* Do it until it is time to QUIT. *) (* Start at top of page. *) y := Ø; x := Ø; end: REPEAT PEAT Read(Ch); (* Read a character from standard Input. *) IF CH IN CtrlFound Then DispStatus; (* Find Control character?*) CASE Ch OF (* Act correctly depending on Character *) '!'..#255; begin (* Normal Character *) IF (y = Ymax - 2) (* On Line 66? *) THEN begin (* If so then print "*" *) IF PageFlag Then GotoXY(64,4) else (*-----PROCEDURE SetScreen; (* Set the screen up. *) begin HiRes; HiResColor(Blue); (* I like it blue. *) GotoXY(64,4) else GotoXY(5,4); Write('*'); END; (* If Then *) Draw(x,y,x+1,y,1); (* Each character is two dots*) NextSpace; end; (* End of Char case *) draw(Ø,34,171,34,1); draw(Ø,169,171,169,1); draw(Ø,34,Ø,169,1); draw(171,34,171,169,1); (* Draw Left Page *) draw(468,34,639,34,1); draw(468,169,639,169,1); draw(468,34,468,169,1); draw(639,34,639,169,1); (* Draw Right Page *) ' ' : NextSpace; GotoXY(6,4); Write('Page '); GotoXY(65,4); Write('Page '); CR : x := Ø; (* Back to beginning of line. *) GotoXY(33.2); Write('Page Previewer'); (* Put Title on Screen *) draw(248,5,380,5,1); draw(380,5,380,21,1); (* Box in Title *) draw(380,21,248,21,1); draw(248,21,248,5,1); y := y + 2; (* Next Line. *) x := Ø; 1.F : begin end: GotoXY(1,25); Write('Dale Rogerson'); GotoXY(70,25); Write('Aug 1987'); (* Put on credits *) FF : Y := Ymax; (* Next Page. *) (*--- Write the instructions for use on the screen, ---*) GotoXY(27,7); Write('Press Any Key for Next Page.'); GotoXY(27,10); Write('Press :'); GotoXY(27,12); Write(' (0) to Quit'); GotoXY(27,13); Write(' or (X) to Exit'); GotoXY(27,14); Write(' or (E) to End.'); HT : X := ((X+2) DIV 16)*16 + 14; (* Next tab position. *) end; (* Case *) UNTIL (y >= Ymax) OR (EOF); (* Finished with this page. *) IF (y >= Ymax) AND NOT(PageFlag) Then begin (* Setup For First Page *)
GraphWindow(474,36,533,167); (* Change window for right page. *)
PageFlag := True; (* Now do right page. *)
re_end *--- Write Page numbers on screen and set up window. ---*) PageNum := 1; NumberPage; GraphWindow(6,36,166,166); rageriag := frue; (* Now do right page. *)
end
ELSE begin
Read(kbd.Key); (* Done right page now wait for key. *)
IF Key IN Ends Then (* Time to exit? *)
Uit := True; (* Yes let's quit. *)
IF EOF Then Quit := 'True; (* If No more file then quit. *)
ClearScreen; (* Clear out right page. *)
GraphWindow(6,36,165,167); (* Set window to left page. *)
ClearScreen; (* Clear left page. *)
PageFiag := False; (* Time to do left page. *)
NumberPage; (* Number the pages. *)
GotoXY(64,4); Write(' ');
end; (* ELSE *) end; (*--PROCEDURE DispStatus; (* Display control characters received. *)
VAR col : integer;
St : String[2];
received. BEGIN CASE Ch OF : begin Col := 79; St := 'CR'; (* Carriage Return Received *) end; (* While *) xtMode; (* Let's go back to text mode. *) end: begin Col := 76; St := 'HT'; HT . (* Horizontal Tab Found *) TextMo GotoXY(1,1); end; begin Col := 73; LE : (* Line Feed Found *)

End

Train with NRI for a high paying career servicing computers.

DIGITAL MULTIMETER— Professional test instrument for quick and easy measurements.

LESSONS—Clear, well illustrated texts build your understanding of computers step-by-step.

DISK SOFTWARE including MS-DOS, GW BASIC, WordStar, and CalcStar. SANYO COMPUTER— 8088 CPU double-sided disk drive, 256K RAM, 4.77 MHz and 8 MHz turbo speed.

MONITOR—High resolution, green screen displays, crisp text and graphics.

> TECHNICAL MANUALS -with complete specs on Sanyo computer and professional programs.

DISCOVERY LAB—Using it, you construct and test circuits like those used with computers.

> DIGITAL LOGIC PROBE— Simplifies analyzing digital circuit operation.

Get started now by building this fully PC compatible computer

Now you get it all...training for America's fastest growing career opportunity... training to service all computers... training on the newest total computer system, the Sanyo 880. Only NRI can give you the well-rounded training you need, because only NRI gives you a complete computer system...computer, monitor, disk drive, software, even test instruments like a digital multimeter and logic probe to work with and keep. It all adds up to training that builds the knowledge, competence, and ability you need to succeed as a computer service specialist.

Get inside the newest Sanyo Computer —fully compatible with the IBM PC*

As an NRI student, you'll get total hands-on training as you actually build your own latest model Sanyo 880 Series computer from the keyboard up. It's fully compatible with the IBM PC and, best of all, it runs programs almost twice as fast as the PC. As you assemble the Sanyo 880, you'll perform demonstrations and experiments that will give you a total mastery of computer operation and servicing techniques. You'll do programming in BASIC language—even run and interpret essential diagnostic software.

Understanding you get only through experience

You need no previous knowledge to succeed with NRI. You start with the basics, rapidly building on the fundamentals of electronics with bite-size lessons. You perform hands-on experiments with your NRI Discovery Lab and then move on to master advanced concepts like digital logic, microprocessors, and computer memories.

Learn at home in your spare time

You train in your own home at your own convenience, backed at all times by your own NRI instructor and the entire NRI staff of educators and student service support people. They're always ready to give you guidance, follow your progress, and help you over the rough spots to keep you moving toward your goal.

100 page free catalog tells more . . . send today

Send the postage-paid reply card today for NRI's 100 page catalog that gives all the facts about computer training plus career training in robotics, data communications, TV/audio/ video servicing, and many other fields. If the card is missing, write to NRI at the address below.

trademark of International Business Machines Corp.



McGraw-Hill Continuing Education Center 3939 Wisconsin Avenue Washington, DC 20016



We'll give you tomorrow

SAVE BIG BUCKS NOW ON PERIPHERALS!

NEW LOW PRICES!

MODEL 3/4 HARD DISK DRIVES As Low As

Start enjoying the added speed and power of your Model 3/44D/4P with an Aerocomp hard drive. Your external hard drive arrives complete and ready to work with a cable, and a LOS, TRSDOS or CPM driver (your choice) supplied at no additional cost. These units are not something out of some defunct manufacturer's boneyard but brand new, quality devices designed and built by us right here in Dallas. We provide the little things that are so important for a long, rouble-free lite. Things like continuous duty switching power supplies; buffered seek drives; plated media; filtered forced-air ventilation; EMI filtration; solid steel construction; front panel LED indicators; built-in diagnostics; automatic error correction; gold plated connectors; plus your satisfaction is assured by our 30 day money back guarantee. If, for any reason, you don't like the drive, we'll refund the entire purchase price, less shipping. Order yours today!

5 Meg \$379 20 Meg \$589

40 Meg \$799

Add \$20 shipping. White case standard. Add \$30 for stainless. One year parts and labor warranty.



Convert your cassette Model 3 or 4 to fast disk operation with one of our easy-to-install kits. Complete instructions are provided. All you need is a screwdriver and a pair of pliers. Our own advanced controller, 100% compatible with the original, plated steel mounting towers with RFI shield and all cables and hardware are included. Select your drives from the other column and call us, toll-free, to place your order. If, for any reason, you don't like the kit, we'll refund the entire purchase price, less shipping. Order yours today!

Complete system less drives, DOS \$159

Disk Controller only \$110

RS-232 Board complete \$69

Add \$5 shipping. One year parts and labor warranty.

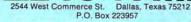




DOUBLE

80% more disk capacity is what you get when you add our DDC to your TRS-80 Model 1. This controller has withstood the test of time. All the others are gone, yet the Aerocomp DDC endures. Why? Because it has proven itself as the only way to achieve reliable floppy disk operation on the Model 1. Requires the Radio Shack Expansion Interface and software driver. All DOS' (except TRSDOS) have the necessary double density driver. If, for any reason, you don't like the DDC, we'll refund the entire purchase price, less shipping. Order yours today! One year parts and labor warranty today! One year parts and labor warranty





TELEX: 882761 SERVICE: 214-638-8886 88 by A

FAX: 214-634-8303 INFORMATION: 214-637-5400





LOW COST HARD DRIVES 42.8 Meg kit \$469 21.4 Meg kit \$299 32.7 Meg kit \$329 65.5 Meg kit \$579

32.7 Meg kit \$323 65.5 Meg kit \$373 Don't spend more than necessary to add an internal hard drive to your Tandy 1000/A/SX/3000. Aerocomp provides the best low-cost, high quality, tast access hard drives for your Tandy 1000 or other IBM compatible. These kits come complete with the drive, controller, cables and installation instructions. Our systems allow you to boot directly from the hard drive. We use brand new genuine Seagate drives, not some obscure reject off-brand, so you can be assured of long, trouble-free, drive life. Our 20 and 30 megabyte drives have an average access time of 65ms and the 40 megabyte drives have an average access time of 65ms and the 40 megabyte drives have software to park the heads formaximum protection (automatic on 40MB model). All connectors and card edges are gold plated to insure flawless service. SX owners can save hundreds by simply removing one floppy and installing our low-power (0, 30 or 40MB hard drive in its place. The sizes listed are after formatting. DOS 2.1 or later is required (40MB requires 2.2 or later). Tandy 1000 requires DMA and FOM 1.01.00 or later. Not for Tandy 1000 rex/HX. 30 day satisfaction guarantee. If, for any reason, you don't like your hard drive, we'll refund the entire purchase price, less shipping. Order yours today! Dne year parts & labor warranty. Add \$10 shipping.

One year parts & labor warranty. Add \$10 shipping.



LOW COST FLOPPYS TOO!

Aerocomp has been supplying quality disk drives at low prices since 1980. All drives are half-height and are new —not factory blems, seconds, close-outs or a defunct manufacturer's surplus (MPI, Qume, Tandon, etc.) We offer just about every combination of internal and external floppy configuration plus the proper cables to connect everything together. We appreciate your business and will do our very best to support you. If, for any reason, you aren't happy with your hardware selection, we'll cheerfully refund the entire purchase price, less shipping. Order yours today! All items (except software) have a one year parts and labor warranty.

BARE DRIVES

360K 5%" TEAC 55B bare drive 40tk \$	99
720K 5%" TEAC 55F bare drive 80tk	
1.2M 5%" TEAC 55G bare drive 80tk	
360K 31/2" TEAC 35B bare drive 40tk	
720K 3%" TEAC 35F bare drive 80tk	
1.4M 3%" TEAC 35H bare drive 80tk	139
For 5%" bracket for 3%" drive, add \$10.	

DRIVE - POWER SUPPLY COMBINATIONS

(Includes gold plated extender)

1-TEAC	35B 360K in a dual enclosure \$ 13	39
	35F 720K in a dual enclosure	
1-TEAC	35H 1.44M in a dual enclosure 18	39
2-TEAC	35B's in a dual enclosure 22	28
	35F's in a dual enclosure 29	
2-TEAC	35H's in a dual enclosure 32	28
	55B 360K in a dual enclosure 13	
1-TEAC	55F 720K in a dual enclosure 14	46
2-TEAC	55B's in a dual enclosure 23	39
2-TEAC	55F's in a dual enclosure 25	51
	Add \$10 for brushed stainless steel cover.	

CARLES - CASES - DOS

BM external floppy cable (drives C/D)\$	40
rRS-80 2-drive floppy cable	24
RS-80 4-drive floppy cable	34
" floppy extender cable, gold contacts	
%" case and power supply w/o extender	
%" case and power supply w/o extender	
RS-80 Model 1 TRSDOS 2.3 with manual	
FRS-80 Model 3 TRSDOS 1.3 disk only	
RS-80 Model 4 TRSDOS 6.x with manual	
rRS-80 Model 4 CP/M (Montezuma version)	
Add \$10 for brushed stainless steel cover. Add \$4 shipping for singles, \$6 for duals.	
Add \$4 shipping for singles, \$6 for duals.	

TT 635TTTT



UNINTERRUPTABLE

Forget about power failures when you use our 300-watt standby power supply. The unit automatically switches to its own internal batteries during the power outage allowing uninterrupted use of your computer. The actual length of time is approximately 20 minutes at a 300W load. Longer at lesser loads. The unit is compact, maintenance free and ruggedly constructed to give you years of unattended service. Our one year warranty covers both parts and labor. Our tow price gives your data (and wallet) the proticion they deserve. There sno risk with our 30 day money back guarantee. If, for any reason, you aren't happy, we'll cheerfully refund the entire purchase price, less shipping. Order yours today!





Tandy 1000/A Memory Expansion Board. Includes the DMA chip. Clock/calendar optional. Five year warranty plusour 30 day satisfaction guarantee.

ØK \$42	512K \$104
256K \$76	Clk/Cal \$28

Tandy 1000/A Multi-Function board. Includes DMA chip, serial port and clock/calendar. Five year warranty plus our 30 day satisfaction guarantee.

øк \$99	255K \$123	512K \$154

Tandy 1000/A/SX/3000 Serial Port Board. Add one or two serial ports and a clock/calendar to your machine. Five year warranty plus our 30 day satisfaction guarantee.

Model 1000/A/SX \$44	2nd Serial Port \$26
Model 3000 \$74	2nd Serial Port \$43
Optional Clock/Calend	dar for either, \$29

300/1200 Internal Modem for all Tandy and IBM Compatibles. Start communicating with this board as it has everything you need except the phone line itself. Five year warranty plus our 30 day satisfaction guarantee

Zucker 300/1200 baud modem

w/software \$69

Add \$4 for shipping.


ORDER TOLL FREE! 1-800-527-0347

Have your American Express, MasterCard or Visa ready. We will not charge your card until the day we ship your order. Mail orders are welcome. Money orders are accepted as well as your company and personal checks as long as they are bank printed and have your address and telephone number. We will ship surface COD with no deposition most items, but all COD's requirecash or a Cashier's Check on delivery. Texas residents add State Sales Tax. No tax collected on out of state shipments. There is a one year warranty (unless otherwise stated) on all hardware items against defects in materials or

workmanship. Your satisfaction is guaranteed on hardware products. If you are not satisfied, for any reason, call us within 30 days of receipt and we will cheerfully refund your money (lass shipping). All orginal materials must be intact and undamaged, as well as the orginal shipping container. This offer does not apply to software. Defective software will be replaced. No other software warranty applies. Prices and specilications are subject to change without notice. Any returns must have our RMA number on the labelto be accented.

The Big Backup

A little organization makes hard-drive backups painless.



by David A. Williams

Most hard-disk users eventually bemoan the lack of a backup system that is fast, reasonably priced, and, most important, easy to use. Both hardware and software commercial systems have their drawbacks in at least one of these categories. The DOS Backup command, while inexpensive, is time-consuming and cumbersome.

The ideal backup system should also be automatic, since backups are usually ne-

glected until it is too late. Individual files should be readily available without having to restore the entire disk. Cockpit errors account for more lost files than do hardware failures.

Major Concerns

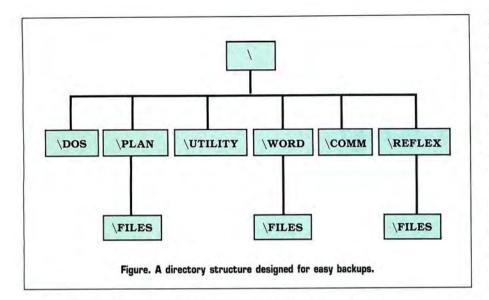
You probably have considered the problem without realizing the extent of your exposure. Your work is at greater risk on a hard-disk system than it is on floppy disks. The hardware is fairly reliable, but if anything goes wrong with your hard disk, your files, while perhaps safe in the long run, are inaccessible until the machine is fixed. If your files are on floppy disks and your work is urgent, you can get a replacement machine.

Until someone invents an automatic backup system, you can do the following to ease the problem. First, decide what files you need to back up and when. Then organize your drive's directory structure to make the backup process as easy as possible.

Selective backup is the key to the solution. You don't need to back up your programs repeatedly when they reside safely on their original disks. Your data files are your first concern, but you should back them up only when they change. For example, you do not need to back up your spreadsheets every day if you haven't worked on them in a week. If you access some data-base files often, but rarely update them, then they, too, need backup only when changed.

You are also concerned about backing up your configuration files, batch files, and similar items that are unique to your system and change on occasion. Most programs generate a configuration file at the time of installation. You can repeat the installation process, but you save time if you have a backup copy of the files. When you add words to your dictionary, you create a file that you won't want to lose, especially if

BACKUP



you have been adding to it for a long time. Still, you don't have to save this file every day.

The following system is not a panacea. It requires discipline and an understanding of the directory structure you use on your computer. It makes the job as easy as possible considering the tools you have at your disposal.

Disk Inventory

First, you need to know what is on your disk. This is not a trivial matter. A hard disk is like a storage closet—things tend to accumulate. Usually, you only use a few of many printer drivers and configuration files for a program. If you have a list of the contents of each directory on your hard disk, reconstruction is much easier.

You can inventory your hard disk with three DOS commands. Build your batch file, named List.BAT, with the following lines:

DIR > LIST TREE /F >> LIST CHKDSK >> LIST

This program, which you must execute from the root directory, creates a file named List that lists the subdirectories and the names of the files in them. DIR copies the contents of the root directory into the file. TREE /F lists the subdirectories and the files in them. CHKDSK primarily records the space taken by system and other invisible files.

The double arrow (>>) tells DOS to append the output of a command to the file rather than to overwrite it. You can make a hard copy of this file and get a backup when you back up the root directory. Run List only when you add a new program or change the configuration.

Interleave for a Faster Hard Disk

by Alan L. Zeichick

coording to Sysinfo, a utility packaged with the Norton Utilities 4.0, the factory-installed 10-megabyte (MB) hard drive in my 1000 HD rates a 1.2—which means it's 20 percent faster than the drives sold with the original IBM PC/XT. Not bad. But could it do better?

Yes-and by a factor of 8-25 percent, depending on the test you used.

When my computer wants information from the hard drive, it reads one full sector at a time. If DOS is trying to load a program file that occupies three sectors, for example, it reads one sector, digests it, reads the next, digests it, and finally reads and digests the third.

Bear in mind that the hard-disk surfaces are spinning at about 3,600 rpm. So while the hard drive controller is busy digesting sector 1, sector 2 has spun right past the head. To read sector 2, the machine has to wait for the disk to spin all the way around again. That's a lot of wasted time.

The above assumes that the sectors are contiguous on the disk. In actuality, they're not; they're interleaved, or separated by other sectors, to compensate for disk movement during data digestion.

Like many computers, the 1000 HD is set for an interleave level of three. This means that each sector is three sectors away from its predecessor, giving the computer slack time to digest the information. How much time? At 3,600 rpm, it takes about 1 millisecond (ms) per sector. At an interleave of three, that's about 2 ms to handle 512 bytes of information.

What if a hypothetical computer needs only 1.5 ms to decipher the sector? The one-half millisecond wasted isn't much to worry about. But if the computer requires 2.5 ms, the read head will miss its mark, causing a delay of about 19 ms between the reading of each sector.

System Requirements: Tandy 1000 HD. Caution: these procedures will not work and should not be tried on non-8088 machines such as the 1000 TX, 2000, 3000, or 4000.

However, with an interleave of four, our hypothetical 2.5-ms computer wouldn't have this problem.

Low-Level Formatting

There's no easy way to determine a computer's best interleave setting save trial and error. Realizing this, I decided to experiment with several different interleave values on my 1000 HD. The first step was to back up all information on the hard drive, since formatting would destroy all the data on it. For safety's sake, I created two backups and verified each backup floppy's integrity with Norton's Disk Test utility. I don't take chances with my data!

A hard drive's interleave level is set during a process known as lowlevel formatting, which is different from the DOS-level formatting performed by the Format and HFormat commands. Many hard drives are low-level formatted, and therefore interleaved, at the factory before it's known what type of computer they'll go into. Even though the usual default interleave level of three is reasonably efficient, the interleaving level isn't optimized for the computer's CPU speed or for hard-drive controller efficiency.

The Western Digital hard-drive controller included with the 1000 HD has its low-level format program in ROM, which is easily accessible from DOS. To redo the low-level format, insert your MS-DOS boot disk in drive A and reboot the computer. When the system's ready, type DEBUG. You'll see a minus sign. Type the letters R AX and press enter; that tells Debug that we want to store a value in one of the 8088's registers. It responds with the following:

AX 0000

This tells you that the AX register currently contains the value zero and then prompts you for a new value. After the colon, type the desired interleave level, preceded by three zeros; for example, if you want an interleave of four, type 0004 and press enter.

You'll see the minus sign again. This time, type:

G = C800:5

Press enter. This tells Debug to branch to a certain memory address-the

Organizing Your Directories

You might need to reorganize your directory structure before developing a satisfactory backup technique. If you mix everything in one huge directory you might as well forget streamlining your backup procedure. The Figure shows the directory structure I use. Tailor yours to fit your own requirements, but this should serve as a guide. The idea is to separate files that change often from those that do not.

The root directory contains Command.COM, Config.SYS, ANSI.SYS, and the BAT files I use to change directories and call programs. The DOS subdirectory contains all the other DOS programs that I use. I don't waste space on a copy of Edlin, and I don't keep a copy of the command that reformats the hard disk.

The Utility subdirectory is a collection of short utility programs that I find useful on occasion. The rest of the subdirectories are associated with particular programs. Plan, where I keep Multiplan, is typical. Under it is a subdirectory called \Plan \Files that contains the data files.

My Autoexec.BAT file contains the following path command:

it begins running, you'll see the following:

(C) Copyright Western Digital Corp. 1984
 (AH) = Relative drive number (0 - 7)
 (AL) = Interleave factor (3 is standard)
 Press "y" to begin formatting drive C with

process should take about 10 minutes.

WX2 Format Revision 3.0

interleave 04

PATH\;\DOS;\UTILITY;\PLAN;\ WORD;\REFLEX

The first backslash (\) designates the root directory, which allows me to execute my BAT files from any subdirectory. With \DOS and \Utility you can execute any of the DOS commands and the utility programs from any subdirectory. The other three are the directories that have \Files subdirectories. They are included in the Path statement so that DOS can find the main program. For example, my BAT file to execute Multiplan, M.BAT, looks like this:

ECHO OFF CLS CD\PLAN\FILES MP %1 CLS

If you want to run Multiplan, type M and press the return key regardless of the subdirectory you are in. DOS finds the BAT file in the root directory and executes it while changing to the \Plan\Files subdirectory. DOS finds MP in the \Plan subdirectory. Because it maintains \Plan\Files as the current directory, Multiplan looks there for the data files.

Using the System

After you organize your directory structure, you can back up the disk with minimal effort. Starting at the top, keep a backup of the root directory. Update this backup when you change an existing file or add a new one. I don't worry about the DOS subdirectory because I have several copies of DOS and the List file reminds me which programs I keep there. I have copies of the programs in \Utility on several disks, but I back up this directory for convenience. My communications program uses several configuration files, one for each system that I access. I back up the \COMM directory to record these files.

Other miscellaneous configuration files are not covered elsewhere. You can copy all of these on one disk, so you won't have to re-create them if there is a problem. It's best to do this when you add a new program and the purpose of the various files is fresh in your mind. You need to make a backup only when you change the basic configuration of your system.

Data files change more often, but you won't need to back up files that haven't changed. If you are working on a docu-

Interleave		Coretest's	12
Level Index	Norton's Disk Index	Data Transfer Rate	Coretest's Performance
2	0.5	27.0 KB/sec	0.724
3	1.2	100.2 KB/sec	1.159
4	1.3	124.9 KB/sec	1.305
5	1.2	100.2 KB/sec	1.159

program that came with the card to adjust the interleave. Use an interleave level of 5. The syntax is LLFormat C:X, where X is the desired interleave factor. If you have another brand of hard disk, see if the software that came with it allows you to set the interleave.

When you're done, insert your hard disk utilities program and execute the hard-drive partitioning program (it's called Part on my system). Tell the partitioner to create an MS-DOS partition, use the entire drive, and make that partition the active one. When you're done, reinsert your DOS floppy and reboot.

address of the low-level formatting program-and begin execution. When

The last number should be your chosen interleave level. If it isn't, or if you're having second thoughts about the integrity of your data backup, press control-break or the reset button to cancel the low-level formatting. When you're ready to proceed, type "Y." The low-level formatting

If you have a Tandy 20MB hard card, you can use the LLFormat.COM

When the computer's ready, reinsert the hard disk utilities disk and format the hard drive at the DOS level. In my system, the command HFormat /S formats and installs the operating system on the hard drive. When HFormat is complete, you should be able to boot from your hard drive, restore your backup (if you're finished experimenting), and resume business as usual.

I ran through the above procedure three times, comparing interleave levels 2, 4, and 5 against the system's default 3, using Norton Utility 4.0's Sysinfo and Core International's Disk Performance Test 2.7. If you want to perform similar tests on your system, you can create and time any disk-intensive operation. A good test would be to first copy your entire DOS floppy to a directory named DOS, and then time the execution of a Timer.BAT batch file such as the following:

MKDIR\DOS1 MKDIR\DOS2 MKDIR\DOS3

COPY\DOS*.*\DOS1 COPY\DOS*.*\DOS2 COPY\DOS*.*\DOS3

Keep testing higher interleave levels until the execution time increases, which will mean that you've passed the optimal interleave level.

My test results demonstrated that an interleave of four is a substantial improvement over the computer's original interleave of three (see Table). My results should be consistent with those of other Tandy 1000 HDs, for which an interleave of four should also be optimal.

If you have a different 8088-based computer, such as a Tandy 1200, you should perform your own series of tests at different interleave levels to determine your drive's best performance level. Do not try these procedures on non-8088 machines such as the 1000 TX, 2000, 3000, or 4000. And if your computer's response to G = C800:5 is substantially different from what I've described, follow the directions in your hard-drive controller's manual instead.

If you find a better interleave value for your hard drive, you will have improved your computer's speed without buying additional hardware and software, without consuming precious RAM, and without introducing any potential compatibility problems.

Alan L. Zeichick is a technical editor for CD-ROM Review. You can write to him at IDG Communications/Peterborough, 80 Elm St., Peterborough, NH 03458.

BACKUP

ment, back it up whenever you accumulate more than you are willing to do over again.

If you're working on several projects, it may not be easy to remember to back them up. You can copy the entire \Files subdirectory to your backup disk, but this takes time if you have long files. I have a secret weapon that makes this job a snap. A simple utility program, Kopynew (or Knew), copies only those files in the current directory that have a more recent time and date than the corresponding files on the backup disk.

Public Domain

This program, copyrighted by Glen C. Siegel, is in the public domain. I downloaded it from a bulletin board in my area. You can find it on some of the national bulletin boards. It is also available on the 80 Micro BBS (603-924-6985, 300/1,200 baud, 8-bit words, 1 stop bit, no parity).

Use Knew with a file name and wildcard characters to selectively back up a certain class of files. My word-processing directory contains documents with the extension DOC and style sheets with the extension STY. I can back up only the

documents by using Knew *.DOC. You can automate the backup by changing the BAT file to the following:

ECHO OFF CLS **CD\PLAN\FILES** MP %1 CLS KNEW

When you exit Multiplan, Knew executes automatically. Knew prompts you to insert

> ith . . . a little luck you should not have to restore your hard disk.

the backup disk in drive A and then copies anything from the present session to the backup disk.

One more problem to consider is when

you have a data-base file larger than the capacity of a single floppy disk. Here I must rescind what I said earlier: You should use the Backup command to back up single files of any size. The following command:

BACKUP C:\PATH\File name.EXT A:

only backs up the named file. If it extends to more than one disk, Backup prompts you to insert another one. Both disks must be formatted and empty. A file backed up this way can only be read by the Restore command. Restore the file with this command:


RESTORE A:*.* C:\PATH

Shareware

Shareware programs that copy long files to multiple disks are also available. With care on your part and a little luck you should not have to restore your hard disk. But if the worst should happen, these procedures will reduce a catastrophe to a mere inconvenience.

David A. Williams is a staff engineer with a major aerospace firm and has 25 years of experience with computers. Write to him at 2452 Chase Circle, Clearwater, FL 33546.

Center, Texas 75935





Hypersoft bridges the TRS-80 - PC Gap.

Programs for PCs and Compatibles.

PC-Four - A TRS-80 Emulator.

Now you can run your favorite TRS-80 Model 4 programs on your PC with PC-Four. Not just BASIC but machine language programs as well. This is another Hypersoft FIRST!. PC-Four is a program that makes your PC or Compatible behave like a TRS-80 Model 4 complete with operating system, Z80 microprocessor and 128K of memory so you can run many of your favorite Model 4 programs such as ALCOR C, MULTI-BASIC & PASCAL, ALLWRITE, BASCOM, ELECTRIC WEBSTER, PFS FILE, PROFILE, SUPERSCRIPSIT, VISICALC, Model 4 BASIC, and many more. Recommended by Prosoft for running Allwrite on your PC.

PC-Four even works with assemblers such as ALDS, EDAS and MZAL and debugger/monitors such as TASMON so you can write, assemble, debug and run Z80 machine code programs on your PC. To use it you must transfer your old files to MSDOS disks first. For this we recommend PCXZ or Hypercross - see below for details.

Runs on PCs or compatibles with at least 384K of memory. Put it on your lap-top, now you can carry your TRS-80 in your briefcase, wherever you gol. Also runs on IBM PS/2s.

Prices: Order #PC4 \$79.95 alone, #PC4H \$104.95 with Hypercross SX3PCM4, #PC4Z \$119.95 with PCXZ. Send \$3 for PC4/PCXZ demo disk - refundable on order. PC-Four is also available on 3.5" disk format for lap-top machines, Tandy 1000TX, IBM PS/2s etc.

PCXZ reads TRS80 disks on your PC

PC Cross-Zap (PCXZ) is a utility that runs on your PC or PCcompatible. With it you can copy files to or from TRS-80 disks at will. Suitable for all types of files, BASIC, ASCII and Binary. Converts BASIC and text files automatically as you copy. You can also format a disk, copy disks, explore, read and write sector data, repair bad directories and much more. Long after your TRS-80 is gone you will still be able to read your old disks. Formats Supported: Model I mixed density: DOS+ 3.4, DoubleDOS, LDOS (SOLE), MultiDOS, NEWDOS 80 V2, TRSDOS 2.7/8; Model I/III Double Density: DOS+ 3.5, LDOS 5.x. Model III: DOS+ 3.4, MultiDOS, NewDOS 80, TRSDOS 1.3; Model 4/4P: MultiDOS, DOS+ 4, TRSDOS 6., LSDOS 6.3; Max-80: LDOS 5.1. PCXZ supports single or double sided, 35, 40 and 80 track formats.

Also may we recommend for your PC:

XenoCopy 11 runs on your PC and lets you read, write and format approx. 300 different CP/M, CoCo, P-System and other formats. Order # Xeno\$81.95

Matchpoint-PC reads Apple-II Disks on your PC. Includes a half-size card that plugs in your PC plus software. Reads Apple DOS, PRODOS, SOS, CP/M, and over 200 CP/M formats including hard sectored types like NorthStar. Includes Uniform-PC. Order # MPPC\$195.00 COMPATICARD disk controller card lets you attach 3.5" (720K or 1.44 Meg), 5.25" (360K, 720K or 1.2 Meg), and 8" disk drives to your PC, XT or AT. Control up to 16 drives with 4 Compaticards. May require Uniform-PC. Order # CCRD\$175.00

UniDOS Z-80 CP/M card installs in your PC and lets you run CP/M programs on its built in 8 MHz Z80. Includes a free copy of Uniform-PC to transfer your old CP/M programs. Order # UZ80\$175.00

TRS-80 Corner.

HyperCross reads CP/M and PC-DOS on TRS-80s

Using HYPERCROSS 3.0 you can COPY files between TRS-80 disks and those from many CP/M and IBM-PC type computers on your own TRS-80 Model I, III, 4/4P or Max-80. If you have access to more than one kind of computer, or you are changing to a new machine then you need HYPERCROSS to transfer your files. You can FORMAT alien disks, read their directories, copy files to and from them, even copy directly from one alien disk to another.

Formats supported: IBM-PC and MS-DOS including DOS 1.1, 2.0-3.2 Tandy 2000, single and double sided, 3.5 and 5 inch. CP/M from Aardvark to Zorba, including all popular TRS80 CP/M formats such as Holmes, Montezuma, and Omikron. Also supports CoCo format.

HyperCross converts Basic files! HyperCross will automatically convert tokenized Basic file to MSDOS or CP/M as it copies them.

Tried and Tested in 1000s of installations world wide, by Industry, Universities, Government Institutions and nice TRS-80 owners everywhere. Prices include disk and 40 page manual.

 HyperCross 2.0 CoCo reads CoCo format (No Basic convert) Order

 SX2CCM1, SX2CCM3 or SX2CCM4
 \$49.95

 HyperCross 3.0 PC reads popular MSDOS 1.1-3.2 formats Order
 \$39CM1, SX3PCM3 or SX3PCM4

 SX3PCM1, SX3PCM3 or SX3PCM4
 \$49.95

 HyperCross XT/3.0 reads 90 different CP/M and PC formats Order
 \$3X3XTM1, SX3XTM3 or SX3XTM4

 SX3XTM1, SX3XTM3 or SX3XTM4
 \$89.95

 HyperCross XT/3.0-Plus. Reads over 220 formats inc CoCo Order
 \$3X3XTM1+, SX3XTM3+ or SX3XTM4+

 Specify TRS-80 Model 1 (needs doubler), 111, 4/4P or MAX-80. Dual model versions e.g. Mod 3/4 on one disk add \$10 extra.

Amazing HYPERZAP 3.2G Disk Magic!

Do you want to back up your precious copy of Copycat 3, or SU. Do you want to fix or modify a disk - if so then you need HYPERZAP!. More than just another disk copying program - it is the program for analyzing, copying, repairing, creating floppy disks of all kinds. It works with TRS-80 formats as well as many others such as CP/M, PC, CoCo etc. Designed to handle mixed density sectors on any track in any sequence. Many features for reading, writing, editing track and sector data. Hyperzap is the tool that lets you be in charge. Make your own self booling disks. Take your own CMD file and turn it into a dual booting Mod 1/111/1V disk. Autopilot mode learns, saves and repeats procedures. Disk comes with fascinating examples. Use Hyperzap as a learning tool, find out how things are done!.

HYPERZAP 3.2G - nothing else even comes close! Order # HZ32 - one version runs on all Model I/III/4/4Ps\$49.95



HYPERSOFT PO Box 51155, Raleigh, NC 27609



Orders: 919 847-4779 8am-6pm, Orders/Tech Support: 919-846-1637 6-11pm EST. We Accept: MasterCard, Visa, COD, Checks, POs. Shipping: S2, \$5 2nd day. Many of the product names mentioned above are Registered or Copyrighted by Alcor, IBM, Misosys, Prosoft, Tandy and others too numerous to mention.

REVIEWS

(continued from page 27)

lines. You also get unbreakable blocks, detailed commands for page length (nominal, minimum, and maximum), top and bottom margins, headers, footers, page numbers, single- or multi-page footnotes, and footnote and text separators.

Indeed, page layout was almost overwhelming: It took careful reading and plenty of trial-and-error experiments to sort out all the choices available. So was Xywrite's generation of up to nine customformatted indexes or tables of contents. In this area, Xywrite III Plus makes Wordstar 4 seem simple. Setting up a mail-merge data file and document, however, is easier in Xywrite than in Wordstar, though I missed the latter's ability to sum or calculate numeric merge fields.

Earlier versions of Xywrite were known for seizing control of the keyboard and causing trouble with memory-resident programs. Xywrite III Plus proved well-behaved when I tried it with Sidekick and Pop-Up Deskset, but its built-in utilities make most accessory programs unnecessary.

Need a calculator? Xywrite lets you type an equation on the command line or sum the numbers in a defined block. Want a macro program? You can record any string of text or layout commands as one of 36 Save/Gets-macros summoned with a keystroke such as alternate-Z-and save and load different sets of these macros.

Intrigued by memory-resident shorthand programs? The same Auto Replace feature that corrects mistakes from your personal spelling dictionary—changing "alright" to "all right" as soon as you type the former and press the space bar—can instantly change "vtl" to "Very truly yours" or "atpt" to "at this point in time".

The spelling checker requires that you create and load your own personal dictionary file; it doesn't make one for you. But this lets you have more than one dictionary (such as lists of legal and medical words) in addition to the main one.

The checker is also fast and easy to use, and has the ability to work unattended to check one file or a disk full of files, present you with a list of unrecognized words, then go back and implement your corrections. The thesaurus is Microlytics' popular Word Finder, as efficient and flexible in Xywrite as in Wordstar or Word.

Corporate users or fussy authors will like III Plus's redlining feature, which vividly shows changes to a file (with additions in bold and deletions in reverse video). You can print a marked-up version of the file showing the changes, or remove or install them one at a time or globally.

A similar embedded command lets you

insert a non-printing note or label. You can use this not only as a reminder of changes or questions but also for references such as "See Madison's opinion on page 6"; the proper page number will be inserted when you print out, no matter where you move Madison's opinion.

Problems and Possibilities

I've always liked the feel of the Tandy 1000 keyboard, but its layout is the Tandy 2000's revenge from beyond the grave—and Xywrite is one of those programs that see the 1000 keyboard as if it were an IBM keyboard.

Instead of using the arrow keys, you must move the cursor with the even numbers on the numeric keypad (the Tandy's right and down arrows serve, respectively, as the keypad plus and minus). Keypad zero becomes the insert key, and while the page up, page down, and end keys work normally, home is keypad 7 instead of the home key.

Tandy's KEYCNVRT.SYS driver doesn't help, but, if you can afford it, Xywrite works fine on a 1000 with Tandy's Universal Keyboard Adapter and an IBM-style keyboard.

Since my other computer has such a keyboard, I found it almost easier to adapt to this than to use the supplied remedy. You can modify the word processor's Startup.INT file (similar to Autoexec.BAT, it sets various defaults and loads your spelling dictionaries and printer driver) to load a special Tandy.KBD file.

This isn't difficult—the startup file, like the printer and keyboard drivers, is a Xywrite document you can edit like any other—but it does only a partial job. The conversion enables the home key, but disables end and makes you use the shift key to get page up and page down. The arrow keys work within text, but you still need the keypad numbers to steer through Xywrite's help screens. Oddly, with or without Tandy.KBD, you must press numbers lock twice to unlock the numbers mode.

On the positive side, Xywrite's reliance on typed commands instead of keyboard shortcuts means that the incompatibility affects only a few functions. Better yet, some study of Xywrite's extensively documented codes and function calls will let you customize Tandy.KBD yourself, reassigning function keys or implementing your favorite features. (Under the section headed Table = , for example, the changes 73 = PU, 81 = PD, and 79 = BS will give you a shiftless page up and page down and activate the end key.)

You alter Xywrite by editing Xywrite files; consequently, it's the easiest program to modify that I've ever seen. And since it's not copy-protected, you'll always have a backup if you hopelessly scramble something.

End of File

You'll hit a few moguls skiing the expert slope, and you'll never mistake Xywrite III Plus for Personal Deskmate. But for a famously Spartan, command-driven program, Xywrite's documentation, spelling checker, and certain other features are almost luxurious. If you have some money, some patience, a lust for power, and a passion for word processing, Xywrite is a spectacular piece of software.

Xywrite III Plus 3.52 requires one 720K or two 360K disk drives and 256K RAM (384K for spelling checker). Xyquest Inc., P.O. Box 372, Bedford, MA 01730, 617-275-4439. \$445.

The Show-Me State

by David Williams

OS has only limited capability for displaying ASCII files and throws up its hands if you want to display a binary file. But Show Me!—one of several utilities available for improving its pathetic performance in this area—can help.

How many times have you wanted to read a documentation file while running a new program? Show Me!, in its memoryresident mode, can do just that. You can also cut material from a file and paste it into the current program. There's no limit to the file size that Show Me! can handle, and you can open up to four files at one time.

Show Me! is anything but small; the program requires 36K plus a nominal 16K for the file buffers. If you have limited

memory space and Show Me! is the last memory-resident program you've loaded, you can use the Unload command to free up the space it occupies without rebooting. You can also operate Show Me! in a nonresident mode, but much of its usefulness stems from memory-resident operation.

Options you can specify on the command line let you customize many of the program's characteristics. Screen colors, the buffer size, the maximum number of open files, and the default display mode—hexadecimal (hex) or ASCII—are all under your control. You can also change the activation key and the paste key combinations.

The selected buffer size is divided by the maximum number of open files (from one to four) to create separate buffers for each file. You can reduce disk activity when viewing large files if you specify larger buffers. If you expect to view only one or two

R	ΞV	I E V	B

F1-OPEN			ELP		-DII			SEAR			-60		F6-8	SMI	гсн	Es	c-EXIT U2.81
883C8			86				82		89	07	20	20	99	D3	EØ	3B	
88308			83				52		DA	8E	C2	83	ZE	EA	ZA	48	.rW.R*9
883E8			75		88	88	75	10	F7	86	97	88	88	88	75	23	······································
003F0	1E	88	59	BA	8E	D 8	8D	16	DC	01	B4	89	CD	21	1F	E8	Y
88488	D1	86	E8	51	86	8D	36	40	30	80	3E	DC	11	88	8E	4F	Q6L(.)0
88418	10	F3	A4	83	3E	62	13	81	77	ØB	80	3E	61	32	B9	89	>bw>a2
88428	88	BØ	28	F3	AA	80	36	3E	34	89	36	3E	13	88	88	FØ	
88438	8E	CØ	26	88	3E	EF	FF	51	75	18	C6	86	FC	ZA	81	26	
88448	81	3E	2F	EØ	38	33	75	ØA	81	ØE	75	10	88	10	FE	86	.>/.83uu
88458	FC	ZA	C7	86	EE	2A	88	BØ	C6	86	FA	2A	88	CD	11	25	.***
88468	30	88	30	38	88	74	4F	30	88	88	74	46	C6	86	FA	2A	8.=8.t0=tJ*
88478	81	C7	86	EE	ZA	88	88	C6	86	FB	ZA	88	B4	12	B 3	10	
88488	CD	10	80	FB	10	74	85	C6	86	FB	ZA	81	F7	86	75	10	tu.
00490	88	10	75	18	80	3E	43	10	81	74	18	C6	86	47	10	82	
884A8	C6	86	44	18	ØF	88	ØE	44	10	10	EB	ØA	C6	86	47	10	
88488	87	C6	86	44	10	BF	F7	86	75	10	88	88	74	85	EB	8F	Dt
884C8	88	5A	CB	FA	B4	34	CD	21	ZE	80	86	20	88	ZE	89	1E	.Z4.1
88408	22	88	B4	35	BØ	88	CD	21	2E	89	1E	88	88	ZE	80	86	"
884E8	82	88	BØ	89	CD	21	ZE	89	1E	84	88	2E	80	86	86	88	
884F8	BØ	13	CD	21	ZE	89	1E	88	88	2E	80	86	8A	88	BØ	16	
88588	CD	21	2E	89	1E	BC	88	2E	80	86	8E	88	BØ	25	CD	21	.1
88518	2E	89	1E	14	88	2E	80	86	16	88	BØ	26	CD	21	ZE	89	

files simultaneously, you can make more efficient use of memory if you specify this on the command line.

You can select a file for display in either of two ways: You can press F1 to display a file-selection menu, type the file name (including a path, if necessary), and select the hex or ASCII display mode, or you can press F3 to display the current directory. Use the arrow keys to move the highlight bar to the desired file and press return to select a file. You can also view and select files from other directories.

A help menu across the top of the screen

Show Me! works best as a memory-resident utility.

displays the function key assignments. A status line across the bottom of the screen displays the file name and the line number of the first line displayed. Once you have a file displayed, you can page through it with the cursor keys. Normally you'll use the full screen for file display, but you can change to a smaller window if you prefer.

You can jump to a specific line number in the case of an ASCII file or to a hex offset if the file is displayed in the hex mode. A special mode translates Wordstar files to a readable format. Press the escape key (ESC) to exit back to the interrupted program. The next time you invoke Show Me!, the same file will be displayed without having to be reselected.

A search function lets you find specific entries in a file. If the display is in ASCII, press F4 and enter a search string. If the display is in hex, enter hexadecimal values. The search speed isn't the fastest I've seen, but it is adequate for the job.

Once you load Show Me! in the memoryresident mode, another program can call it. The distribution disk includes demo programs in C, Basic, and Pascal to illustrate the calling procedure. Once called, the program performs in the usual manner.

Show Me! is reasonably priced considering the performance it delivers. The 50-page manual is clearly written, but you won't have to refer to it often; the program is easy to use. If you can afford the memory, you'll want to load it every time you boot up. ■

Show Me! requires 52K. Serengeti Software, P.O. Box 27254, Austin, TX 78755, 512-345-2211, \$39.

Circle 37 on Reader Service card.

BUSINESS SOFTWARE FROM MICROTECH For the IBM PC and Compatibles

SMALL BUSINESS ACCOUTING-PC

This sales-based accounting package is designed for the non-accountant oriented businessman. It also contains the flexibility for the accounting oriented user to set up a double entry journal with an almost unlimited chart of accounts. Includes Sales Entry, transaction driven Accounts Receivable and Accounts Payable, Journal Entry, Payroll Disbursement, and Record Maintenance programs. System outputs include Balance Sheet, Income Statement, Customer and Vender status Reports, Accounts Receivable and Payable Aging Reports, Check Register, Sales Reports, Account Status Lists, and a Journal Posting List.

\$79.95

INVENTORY CONTROL/SALES ANALYSIS-PC

This module is designed to handle inventory control, with user defined product codes, and produce a detailed analysis of the business' sales and the sales force. One may enter/update inventory data, enter sales, run five sales analysis reports, run five inventory reports, set up product codes, enter/update salesman records, and update the SBAP inventory.

\$59.95



Designed for maintaining personnel and payroll data for up to 200 hourly and salaried employees with 8 deductions each. Calculates payroll and tax amounts, prints checks and maintains year-to-date totals which can be automatically transferred to the SBA package. Computes each pay period's totals for straight time, overtime and bonus pay and determines taxes to be withheld. Aditional outputs include mailing list, listing of employees, year-to-date federal and/or state tax listing, and a listing of current misc. deductions. Suited for use In all states except Oklahoma and Delaware

\$59.95

These programs are user friendly and menu driven. Sample transactions are included. MS-Dos 2.0 or above required. One or two disk drives. Can be installed on Hard Disk. Supports all printers.

ACCOUNTS RECEIVABLE-PC

Includes detailed audit trails and history reports for each customer, perpares invoices and monthly statements, mailing labels, aging lists, and an alphabetized customer listing. The user can define net terms for commercial accounts or finance charges for revolving accounts. This package functions as a standalone A/R system or integrates with the Small Business Accting package.

\$59.95

ACCOUNTS PAYABLE-PC

Designed for the maintenance of vendor and A/P invoice files. The system prints checks, voids checks, cancels checks, deletes cancelled checks, and deletes paid A/P invoices. The user can run a Vendor List, Vendor Status report, Vendor Aged report, and an A/P Check Register. This package can be used either as a standalone A/P system or can be integrated with the Small Business Accounting Package.

\$59.95



Circle 55 on Reader Service card.

RI	bbon	Price	Each	
Colors	Ribbons	Price Each	Black	Color
	Radio Shack-	DMP 100	5.50	-
		DMP 110	4.15	4.75
Red		DMP 120	6.75	8.50
		DMP 130	5.25	6.50
		DMP 200	6.75	8.50
Blue	(m/s)	DMP 230	3.75	5.75
		DMP 430	Call Fo	r Price
	1.1	P 2100	5.75	-
Green	Apple Imagew	vriter I/II	3.75	4.75
	Brother HR 15	5/25/35 m/s	6.00	8.00
	Citizen 120D		5.00	-
Brown	Epson LX 80/	90	3.60	4.25
	Epson MX/FX	/RX 80/85	3.75	4.25
	Epson MX/FX	/RX 100/185	5.50	7.60
Purple	IBM Proprinte	r 4201	5.25	7.20
	Okidata 80/8	2/92/93	1.75	2.25
Vellaur	Okidata 182/1	92/193	6.00	8.00
Yellow	Panasonic KX	P 1090/1091	6.50	8.75
	Seikosha SP 8	800/1000	5.25	6.50

Call For Price & Availability.

For ribbons not listed above, call for price and availability. Price and specification are subject to

change without notice. Minimum order is \$25.00. Shipping & handling is \$3.50, UPS Ground, Add \$2.00, C.O.D. additional. Illinois residents add 6.25% tax. Master Card and Visa accepted.

RENCO COMPUTER PRINTER SUPPLIES P.O. Box 475, Manteno, IL 60950 U.S.A.

1-800-522-6922 • 815-468-8081



REVIEWS

Vapor Wealth

ANGE	AMEX MAJOR MARKET IND	EX (XHI)
231.75	The XMI closed at:	261.12
	Net change:	-8.62
253	High:	263.62
268	Low:	268.62
252	Call volume:	9,243
26	Put volume:	7,716
11	Call open interest:	71,651
5,957		64,957
232.75	Session high:	263.62
288.37	Session low:	227.58
VERAGE	SAP 500 INDEX	5
1334.88	The S&P 500 closed at:	192.88
-3.12	Net change:	-8.37
88,632	Session high:	193.25
1353.58	Session low:	168.88
	231.75 253 268 252 26 11 5,957 232.75 288.37 AVERAGE 1334.88 -3.12	231.75 The XMI closed at: Met change: High: Low: 268 253 High: Low: Call opume: Call opume: Call open interest: Call open interest: 7232.75 256 Put volume: Call open interest: Session high: Session low: 370 Session high: Session low: 1334.86 The S&P 500 closed at: Het change:

The American Investor reveals market information at the close of the trading day.

by Harry Green

hese two programs give new meaning to the term "paper profits." With the American Investor, you don't invest cash; the program simulates stock transactions on the American Stock Exchange to help you learn how to make investment decisions. You get feedback almost instantaneously, and you can compress months of investments and observations into a few hours at the keyboard. Millionaire II is a game in which one or two players try to parlay a modest investment into one million dollars, all on paper.

The American Investor

Each American Investor session represents a 190-day period. You begin by establishing an initial investment, which the program keeps in a money-market fund until you decide how to invest it. From the main menu, you can advance to a new day or get information about the market.

As each trading day ends, the program displays four market indexes, news headlines, dividend notices, and trends in key interest indicators (see the Photo). You can also choose a complete table of price quotations for the 47 stocks used in the simulation. The stocks are real companies and the investment information is from actual market history.

Another main menu selection is fundamental research, which provides data on companies, industry groups, or one of the four indexes. You can also do a technical analysis, which many investors rely on to predict major shifts in the market.

You can start a simulation with any amount of money up to \$999,999. The program charges brokerage commissions and purchases stock at some value between the high and low price on the trading day. When you decide to open a position in a stock, you can opt to buy it, sell it short, purchase put and call options and spreads, or open a straddle. If you're unfamiliar with any of the terms, a 77-page supplementary manual explains their meanings.

You can also place orders to buy or sell stocks at a specified price, or you can write a stop-loss order to sell a stock automatically if its price drops below a specified level. Most of the transactions you would execute or strategies you would employ on the market are available with American Investor.

As the simulation progresses, you can take long or short positions in any of the stocks and deal in options if they are actually available on the exchange. The program pays dividends automatically, issues margin calls if you don't have enough cash to meet federal requirements, and purchases or sells stocks according to your orders. It takes several minutes to page through all the screens and interpret them, so the program provides a fast-advance feature for skipping through daily sessions without reviewing the data.

The program calculates your net worth daily. You can stop at any time to inspect your portfolio; the program reports how much of each stock you own, what it cost, its current value, and the percentage of unrealized gain or loss. You can get a complete report on any stock, including an indicator of the effects on profitability if you sell today.

At the end of each trading month, the program issues a detailed financial report. Graphs display your net worth and compare it to the performance of the Standard and Poor's 500. Another graph displays your annualized return on investment.

Electronic Bulletin Boards

You too can be a sysop. Run your own BBS and open up your computer to the outside world. . . Imagine a real time electronic message center in your own home.

COMPLETE SYSTEMS INFOEX-80 I or III (will run on hard disk) 99.95 FAST-80 for the Model 4/P/D 74.95 . . 250.00 BBS-PC IBM or Compatibles . Call for additional details

Speed Reading. . .

Read faster, understand more and have more free time. ... Use your computer to double or triple your reading speed without skipping words. Power Reading trains you to read groups of words at a glance-in clusters. No skipping words as in Speed Reading. Learn to instantly switch from pleasure reading to study reading; always at increased speeds. Automatically adjusts to individual abilities. With Power Reading techniques, you read every word to increase comprehension and make reading easier and more enjoyable. Better than expensive classes. Power Reading Mod III/4 \$34.95.

MSDOS Software

Alge Blaster
BPI General Accounting 249.9
Certificate Maker 49.91
Computer S.A.T. (H.B.J.) 79.98
Сору II РС
Cornerstone (Infocom)
DAC Easy Accounting 54.90
DosTamer
F-15 Strike Eagle
Fast Back 5.1
Flight Simulator
GATO
Home Accountant Plus, The 79.9
LeScript
Managing the Market
Managing Your Money 149.9
Microsoft C Compiler
Microsoft Learning DOS
Microsoft Macro Assembler 129.9
Microsoft Quick Basic Comp 79.9
Microsoft Windows
Microsoft Word
Multiplan
NewsRoom Pro (New)
Norton Utilities 4.0
1 Dir
PC Tools (Great Utilities) 49.9
PFS 1st choice (Includes File,
Write, Plan and Access) 129.9
Printworks
Prodesign II
Sargon III
Sideways
Superkey
The Print Shop 40.0

TRS-80 · MS-DOS INGS SOFTWARE SAVINGS THE GRAFYX SOLUTION by Micro Labs Run THE GRAFTA SOLD HOW BY MICH LAUS NUM the best Hi-Res board on your Mod III or 4/ 4P. Far superior to Radio Shack's board, this AF, Par superior to nauto snack s board, tuis gem will open up a new world of graphics sem war open up a new world of graphics applications, Graphics basic is included applications, oraphics ousic is included along with 39 other Hi-Res demos & applialong with os other firmes terms & appu-cations and a detailed user manual. All major operating systems are supported and the Hioperating systems are supported and the Hi-Res screen can be printed on 20 popular Res screen can be printed on 20 popular printers. Installation is simple with a clip-on printers, instantation is sumple with a cupon internal board. Hi-Res, text & Low-Res Internai ooaru, mi-kes, text & Low-kes graphics can all be displayed simultaneously, graphics can all be displayed simultaneously. This board is the finest Hi-Res modification on the market and additional Hi-Res softon the market and automonal mines solu-ware is available. Call for further details. Specify Mod III, Mod 4, 4p or 4D when ordering. Originally priced at \$299.95. WAS \$199.95 NOW \$144.95

Brand New! Hi-Res!!

Pro-Draw. . . The final word in hi-res graphics editing for the TRS-80, its many features make it ideal for any type of graphics creation or designing whether you are interested in making pretty pictures or complicated schematic drawings. Works with your high res graphics board. Works with all major Mod III and 4 DOSes including LSDOS 6.3. Bargain priced at \$57.95

TRSCROSS

TRSDOS to MSDOS conversion utilities \$89.95 A must for converting TRSDOS type files to the PC/ST/AT & compatibles. TRSCROSS does the conversion on the IBM & compati-

Includes Basic Utilities

The Print Shop Graphics Library .	. 29.95
The Twin (1-2-3 Clone)	
Typing Tutor III (Simon &	
Schuster)	. 34.95
Websters New World Spelling	
Checker	. 54.95
Websters New World Thesaurus	. 59.95
Word Perfect 4.2	
Hi-Res TRS-80 Software	
Backgammon	. 29.95
Biorythym & USA Map	. 19.95
Bizgraph	
Dogcatcher Mod IV Only	. 19.95
Draw	
Pro-Draw brand new	. 57.95
Fractals	. 19.95
G Basic 3.0 for R/S board	
Life & Spirograph	
Mathplot	
Slideshow	. 19.95
Surface Plot	
Tournament Chess	
Iournament Reversi	
TCAD just reduced	
3D Plot	
3-D Tic Tac Toe	. 19.95

Send for Our New Catalog TRS-80 & MS-DOS Software



2701-C.W. 15th • SUITE 612 • PLANO, TX 75075 • (214)680-8268

InfoScan \$24.95

InfoScan is an information utility that is used to organize, store, and retrieve any type of useful information in any format. It combines the features of a word processor, database manager, and information

retrieval and display utility. You compose information records on the screen using the word processing feature in any format you like. Each record is described by 1-17 character key phrases that you specify. Once created, the information file's keyphrases can be scanned as a list on the screen, using an impressive key scan bracket. You scroll the keyphrases thru the brackets with the arrow keys on your keyboard. When the desired keyphrase is found, you press a single key and the corresponding information record is retrieved from disk and displayed on the screen. The record displays in exactly the same format as you used to create it. You can even design your own forms to

MOD I/III Minimum 48K 1 Drive

Alcor

ALCOR C LANGUAGE complete program development system. . . everything necessary to edit, compile, and execute C \$64.95 programs ALCOR MULTI BASIC complete program development system for creating, compiling, ficient Pascal system for small computers \$64.95

TRS-80 Software

Le Script I/III/4 109.95
Power Drivers for Superscripsit and Epsons
C.Itoh Prowriter, Starwriter and Okidata
92 for I/III/4. Specify printer 24.95
Multidos version 2 Mod I/III
Specify
Multidos 80/64 ver. 2 Mod 4 89.95
Fast/CMD run TRSDOS 1.3 in 4 at
4MHz
J&M Memory Minder Model I 84.95
J&M Memory Minder Model III/4 74.95
The Toolbox for LDOS Model I/III 44.95
The Toolbelt for TRSDOS 6 44.95
Pascal-80 I/III
Zuess Editor/Assembler I/III/4 74.95
System Diagnostic I/III/4. Specify 69.95
Accel 3/4 Basic Compiler I/III 44.95
Dostamer Model 4 (or MS/DOS) 49.94
Z-Basic Compiler 3.1 L/III/4
Specify
Monitor 5 I/III/4. Specify 19.95
Test Question Data Bank III/MS 49.95
Test Generator/Drill III
Football Scouting III 49.95
Basketball Statistics III
Baseball Statistics III
Student Schedule Data Base III 49.95
Teacher Evaluation III
Powerdraw I/III

Datagraph Printer Graphics

Transform your Visicalc or Multiplan files into high resolution custom graphs on your TRS-80 computer and graphics printer. High resolution-60×72 data points/inch. Large data capacity-1000 input data points/ graph. Selectable graph sizes—from 1" sq. to 7" x 24". Standard Data 2 " × 24". Standard Data Source-plots data from Visicalc or Multiplan spreadsheets using the DIF" or SYLK formats. Graph Feature Selection-fill out pre-formatted worksheet form with Visicalc or Multiplan program. Minimal Entry Requirementster only name of datafile and location therein of data to be plotted. Multiple Function Graphs-plots set per graph. Specify model #, printer, & Visicalc or Multiplan. \$74.95 Datagraph . . Datagraph w/Pie Chart Option . . \$109.95

Super Directory

Index all of your diskettes and disk files with SUPERDIRECTORY. This unique program will read all of your disk files, generate a master library sorted by file name or extension along with the appropriate disk number. Your master index can be sent to the printer or brought to the screen. We even include an editor so you can add one line of comments to each file in the library. While SUPERDIRECTORY runs on the Model I or III (4/4P/4D in the MOD III mode), it will read and index Model 4 diskettes while in the Model III mode. When ordering, Model I or Model III must be specified. Also, please inform us if you are going to run it on the Model 4P as an additional file is needed. Retail 49.95 SALE \$29.95

Powerdot II Mod I/III. Specify

printer
Meltdown (Nuclear Power Plant) 19.95
FBN General Ledger Model III 150.00
Powermail Plus I/III/4. Specify 69.95
Powermail Plus w/Text Merge 89.95
The Basic Checkbook I/III 39.95
Loan Ammortization Mod III 29.95
Inventory Control ICS Pro Mod I/III
SPS Statistical Analysis (Call) 150.00
The Home Accountant Model III 69.95
ENBASE (Data Base) I/III 79.95
ST-80 III Terminal/Host I/III 69.95
Ultraterm I/III
Ultraterm 2.0 w/Auto log-on 59.95
Modem 80 Mod I/III
Modem 80 Mod 4
Books & Misc.
Diskettes DSDD 10 in Plastic Bx 9.95

Diskettes DSDD 10 in Plastic Bx	. 9.90
Green Screens I/II/III/4/4P	16.95
Rom Routines Documented I/III/4	19.95
Sentinel Color Disks in Plastic Box	
	14.95
SuperUtility Tech Manual	13.95
Using SuperUtility	15.00

Mail your order in today, or for immediate shipment, CALL 214-680-8268/OPEN MON.-FRI. 10-7 CST

Mail orders, send cash, check, or money order. Please add \$3.00 for UPS Shipping or \$5.00 for US Postage & Insurance. COD's send an additional \$3.00 COD fee. All COD's will require cash or cashier's check upon delivery. Foreign orders are welcome. All shipping charges assumed by purchaser. When ordering by mail, please specify computer and model number.



Accepted.

Cheerfully

Introducing CheckMaster II. The Powerful, Flexible, COMPLETE Checking System, for Only \$39.95.

With CheckMaster II, all the tools are included: payee and payer files for recurring transactions; check processing for computer printed checks, handwritten checks, ATM transactions, and fully automatic check runs; deposit processing to manually or automatically record deposits; and register processing for various reports, inquiries, and reconciliation. Edit any transaction, reprint checks; balance is automatically updated. There's even a Mail Label Generator, plus a utility that enables you to define special items, such as your check format, label format, and printer control table. Accommodates any size check.

CheckMaster II comes complete with a 200-page User's Guide, but

you'll rarely need it. That's because the system will communicate with you in plain English.

To order CheckMaster II.

Send \$42.35 (includes shipping and handling charges) to INFO-NAPSE Micro Services, or for C.O.D. orders, call toll free 1-800-323-5669.



System Requirements: PC or compatible, MS-DOS 2.0 and above, 512 RAM and a printer. Tandy¹⁰ 2000 version available.



REVIEWS

Millionaire II

Millionaire II incorporates similar features into a game. Each player begins by selecting from five status levels, ranging from Novice, with a net worth of \$10,000, to Broker, with a net worth of \$100,000. The objective is to make a million dollars.

Windows at either side of the main menu show the players' net worth, interest paid and earned, and the net change from the previous week. Players can research the corporate history of any stock they are considering or see how the stock tracks with its industry.

After completing research, you can buy or sell short the stock or purchase options (if your status permits). The program lets you view your portfolio and graph your net worth at any time. At the end of the game, which covers 77 weeks, the computer reports your net worth and investment success—or lack of it.

Conclusion

Both programs teach you something about the market. The American Investor is particularly effective with its impressive graphics and detailed information. The simulation is about as exciting as stud poker played for matchsticks, but it lets you play the market without risking more than the price of the package.

The American Investor (\$149.95) requires 512K, MS-DOS 2.x, two floppy drives or one floppy and a hard disk, and a color graphics adapter (CGA) or Hercules graphics card.

Millionaire II (\$59.95) requires 256K and MS-DOS 2.x.

Britannica Software, 185 Berry St., San Francisco, CA 94107, 415-546-1866.

Forms Generator by Wynne Keller

form generator lets you design a form, save it to disk, and then either print it out as is or return to the template, fill it in, and print it out in finished form.

Except for drawing grids, EZ-Forms does a fine job of creating forms. It also performs a variety of math functions within a form. The program comes with more than 100 ready-made forms on a disk; additional disks can be purchased at \$39 each. A special font disk for the Hewlett-Packard Laserjet printer is also available.

Like most form generators, EZ-Forms has one limitation you should be aware of: It won't put lines and text in the same space, because a line counts as a character. Thus, you can't type text onto a line unless you use two rows, type the line on the bottom row, and float the text on the row above it. I found it useful to keep two versions of some forms: a lined version I could fill out by hand or on a typewriter and an unlined version I could fill out on the computer.

To design a form, you start by giving it a name and selecting a size-the minimum is 23 rows, and the maximum is 126 rows by 255 columns.

Although you can create borders easily, there's no direct command to create a grid. To make a line, you mark its beginning and end points, then press a function key to draw it. In the graphics mode, you can even create simple drawings with the cursor keys. This feature is a pleasure to use; it's as easy to erase what you don't want as it is to create what you do. Diagonal lines, however, are not supported. If your linear artwork looks a bit ragged, the Patch function straightens it up by erasing extra nubs and connecting intersections that don't quite work.

It's possible to design forms so that users can use the tab key to jump from entry to entry when filling them out. To do so, it's necessary to replace all blank spaces (such as spaces between words) that aren't meant to receive input with tilde marks (\sim) . The tildes are not printed. Though this sounds cumbersome, it works easily: Just fill the entire page with tildes, then type your form over them.

EZ-Forms supports ASCII file import or export. An option converts any special characters to blank spaces, preventing some word-processor codes from wrecking your form.

The most obvious use for EZ-Forms' math feature is customer invoicing. You can arrange a form to work with a formula that will total entries each time you fill it out. The formulas look like hieroglyphics and using them takes some effort, but this is a potentially important feature.

EZ-Forms has a number of block functions. It's annoying, though, that block markers don't appear on screen; you can't tell if you've marked the area you intended. The program supports wordwrap (from one line to the next) only within a marked block.

You can mark a master form for automatic date, time, and form counting. Each time such a form is filled out, the computer displays the correct date and time and the number of times the form has been completed.

If you have pre-printed forms, such as invoices, you can use your computer to fill them out. Design an EZ-Form to match them, fill it out on the computer, feed the pre-printed forms through your printer, and print only the data you entered. The EZ-Form will not be printed over the preprinted forms. The program's limited ASCII data-base file-merge function might be useful in combination with this feature.

EZ-Forms offers a number of print options. You can specify the number of copies, draft or final mode, and whether you want six or eight lines per inch, compressed or normal print, and extra dark or normal graphics. You can print several forms as a batch. You can also number forms incrementally as they print. A quick-print function lets you see your work on paper before you leave the edit mode.

EZ-Forms has much to recommend it. Any problems I encountered were only minor annovances. Designing forms isn't difficult, but the program comes with so many ready-made forms that you might not even need to devise your own. Your results will be near print-shop quality on a laser printer and quite satisfactory on a good dot-matrix machine.

REVIEWS

EZ-Forms Executive 1.2 requires 384K. EZX Corp., 403 Nasa Road 1E, Webster, TX 77598, 713-338-2238, \$89,



For your Tandy 1000, 1000A,
1000SX, 1000TX, 1000HL, and IBM
PC/XT compatible.
21 Meg Formatted \$379.
32 Meg Formatted \$479.
48 Meg Formatted
64 Neg Formatted\$749.
For the Tandy 3000, 4000, and IBM
AT compatible.
00 Mar Franked 6000

32	weg	Formatted	•	÷	÷	÷		÷	٠	.2033.
48	Meg	Formatted				,	+			.\$849.
64	Meg	Formatted						•		.\$999.

EXTERNAL HARD DRIVES

For the Tandy 1000EX, 1000HX. 21 Meg Formatted \$549.

32	Meg	Formatted					.\$649.
48	Meg	Formatted					.\$749.
64	Meg	Formatted					.\$849.

INTERNAL HARD DRIVES

For your Tandy 1000, 1000A, 1000SX, 1000TX, 1000HL, and IBM PC/XT compatible. 21 Meg Formatted \$299. 32 Meg Formatted \$369. 48 Meg Formatted \$459. 64 Meg Formatted \$559. For the Tandy 3000, 4000, and IBM AT compatible. 21 Meg Formatted \$479. 22 Mag Formattad

95	wey	ronnatteu	٠	٠		•	•	٠	QU10.
48	Meg	Formatted		i.	i				.\$679.
64	Meg	Formatted					•		.\$779.

MegaHaus 1-800-426-0560

Order information: Call us to place your order via VISA, MASTERCARD, DISCOVER, AMERICAN EXPRESS, WIRE TRANSFER, or C.O.D. Purchase orders are accepted from government agencies. Orders placed with personal checks are held for check clearance. All packages are shipped via UPS. Tandy/RadioShack are trademarks of Tandy Corporation, IBM is a trademark of International Business Machines Corporation. Please send all mail to MegaHaus, P.O. Box 517, Kemah, Texas 77565-0517. Warranty: One year minimum warranty on all products sold, ask for details.

Refund policy: If you're not happy with our products for any reason, return it to us insured within 30 days from our ship date for a 100% refund less shipping cost. Circle 19 on Reader Service card.

The Electronic Placeholder

by Alan L. Zeichick

t can happen to anyone. Someone trips over your computer's power cord, or there's a sudden blackout. The annual budget, the Great American Novel, the data base you slaved over is gone.

Bookmark is a utility designed to prevent such catastrophes. At periodic intervals, Bookmark makes a copy of working memory—system and video RAM—and stores it on your hard disk. If the system collapses suddenly, Bookmark can reload the stored work session and resume execution at the point where it was saved.

Setting Up

The Bookmark package contains one 5¼inch, non-copy-protected system disk, a good 16-page user's manual, and, appropriately enough, a little bookmark (which doubles as a quick-reference card). A $3\frac{1}{2}$

Circle 464 on Reader Service card.

inch disk is optionally available from Intellisoft.

Bookmark has one of the easiest installation procedures I've seen. While logged onto the hard disk, place the Bookmark disk in drive A and type A:LOADMARK. Unlike other products that ask you what type of monitor and disk you have, Bookmark finds out for itself; its device summary menu correctly listed my 640K RAM, MS-DOS 3.1, color graphics adapter, hard disk, and single serial and parallel ports.

Bookmark doesn't use, or protect, memory described by the Lotus-Intel-Microsoft Extended Memory Specification (LIM/ EMS). If you rely on LIM/EMS, then Bookmark's not for you.

You'll need to decide which hard disk to use (the default is C), which directory to store the backup file in (the default is the root), and whether you want a single or double backup. Double backups use the two-tape backup theory; if there's calamity during the actual backup process, and the current backup is destroyed, there's always an earlier one available. It's a practical theory, but in practice, it consumes twice the hard-disk space.


You're also given the opportunity to install a device driver that extends the computer's type-ahead buffer from 15 to 127 characters, and to select password protection. The password protection is *only* for restoring a stored work session and doesn't provide any protection against general access to the computer.

The Bookmark software, once installed, consumes over 750K of hard-disk space. The Bookmark program is about 29.5K, a small hidden configuration is a mere 17 bytes, and the hidden read-only backup file, named BM1.CKP, occupies 721,920 bytes on my 640K system.

Taking Off

You insert a command invoking Bookmark at the end of your hard disk's Autoexec.BAT file; whenever the computer boots, you're asked, "Resume, y/n?" If the response is "yes," Bookmark restores the previous work session; this took about 16

Grafyx Solution[™] Save \$150.00 Hi-Resolution Graphics for Mod 4/4D/4P/III



Superior Hardware. The Grafyx Solution provides 153,600 pixel elements which are arranged in a 640×240 or on the Model III a 512×192 matrix. Hundreds of new business, personal, engineering, and educational applications are now possible. The hi-res display can be shown on top of the standard display containing text, special characters, and block graphics. This simplifies program debugging, text labeling, and upgrading current programs to use graphics. The Grafyx Solution fits completely within any tape or disk based Model 4, 4D, 4P, or III. Installation is easy with the plug-in, clip-on Grafyx Solution board.

Superior Basic. Over 20 commands are added to the Basic language. These commands will set, clear or complement points, lines, boxes, circles, ellipses, or arcs. The hi-res screen can be printed on any of 30 popular printers or saved or loaded to disk without leaving Basic. Areas may be filled in with any of 256 patterns. Sections of the screen may be saved and then put back using any of five logical functions. Labels can be printed in any direction. The viewing area can be changed. The entire screen can be complemented or cleared. Graphics Basic provides dot densities of $640 \times 240, 320$ \times 240, 160 \times 240, and 160 \times 120, all of which can be used in the same display.



Superior Software. The board comes with over 40 programs and files which make it easier to use, serve as practical applications, demonstrate its capabilities, and serve as programming examples. The software works with TRSDOS 1.3, 6.1.2, 6.2, 6.3; Dosplus 3.4, 3.5, 4; LDOS; and Newdos80. The Grafyx Solution is also supported by 30 optional applications programs: Draw, Bizgraph, xT.CAD, 3D-Plot, Slideshow, Mathplot, Surface Plot, Chess, etc.

The Grafyx Solution package is shipped complete for \$149.95 (reduced from \$299.95). The manual only is \$12. Payment may be by check, Visa/MC, or COD. Domestic shipping is free on pre-paid orders. Texas residents add 7% sales tax.

MICRO-LABS, INC. 214-235-0915 902 Pinecrest, Richardson, Texas 75080 seconds on my Tandy 1000. If you answer "no," the Autoexec batch file continues or you're returned to MS-DOS.

By default, Bookmark saves your work every five minutes or every 2,000 keystrokes, whichever comes first. On my system, each save took about 10 seconds. You can change the backup schedule in three ways: by manually initiating a backup with a hot key, by selecting different values in the Loadmark installation program, or by command-line options you've added to your Autoexec.BAT file. Backups can be at any time interval, after any number of keystrokes. I found the default values satisfactory.

Command-line options include Auto, which causes an automatic restoration of the work session after a reboot; Console, which invokes a backup immediately after the conclusion of disk I/O; Delete, which deletes passwords and removes the BM1.CKP file; and Off, which disables the automatic backup process. Bookmark suggests you use the Auto option when you run your computer unattended, as in a remote bulletinboard system; if there's a power failure, the system can resume wherever it left off.

The Bookmark owner's manual is well written and describes the installation and program options clearly. The manual includes an index, a two-page description of Bookmark's error messages, and two pages of technical advice. These notes offer suggestions about using Bookmark with modems, RAM disks (Bookmark saves the contents of RAM disks located in regular memory), streaming tape drives, and memory-resident utilities.

A note warns you to remove the CPK files before optimizing or unfragmenting the hard disk. This is accomplished painlessly by typing BOOKMARK DELETE from MS-DOS; the CPK files will be automatically re-created the next time you boot your computer.

Potential Problems

Bookmark worked effortlessly on my Tandy 1000 and didn't conflict with any of my RAM-resident software. However, I'm more concerned about unusual situations in which data may be lost or corrupted.

Imagine you're entering data into an accounting system. You've typed in transaction 3000, and the automatic backup takes place. After the backup, you type in the next few transactions, up to number 3010, and the power goes out. A few minutes later the power comes back, and your system reboots.

If you didn't have Bookmark, you'd reload your accounting software and check on the status of transactions 3009 and 3010. If the software saves each transaction to disk, you may only have lost one or two. But with Bookmark, you're restored to transaction 3000—the last backup. Who knows if the accounting software in RAM accurately knows what's stored on the disk, and what effect reentering data will have on the contents of the hard disk? The results might be disastrous.

Bookmark's RAM-snapshot backup approach may not be appropriate for all software or workstation situations. Bookmark's not at fault here and in fact recognizes the pitfalls by letting you turn the program off or on in batch files.

Summary

If you're conscientious about saving your work, you probably don't need Bookmark. The product meets its manufacturer's claims, but I recommend it only if you



have a specific application that's well suited to Bookmark's automatic execution restart, or if people are constantly tripping over your power cord. Otherwise, just train yourself to save your work often.

Bookmark 1.2 requires 256K, MS-DOS 2.1 or higher, and a hard disk. Intellisoft International, 70 Digital Drive, P.O. Box 5055, Novato, CA 94948, 415-883-1188. \$99.95.



BIG D COMPUTERS

North Dallas / Fort Worth • Hwy 114, Roanoke, TX 76262 Only 15 miles to TANDY warehouse for best discount/delivery Call 1-800-FOR BIG D 1(800) 367-2443

Attention: Tandy1000 Fans!


80 Micro's Starter Pack 1000

A computer as powerful and versatile as the Tandy 1000 calls for software to match. That's why you and your computer need 80 Micro's Starter Pack 1000. Designed exclusively for Tandy 1000 users, the Starter Pack disk contains 13 essential, educational, and entertaining programs, selected for you by the editors of 80 Micro.

You Want It . . . You Got It!

Whether you want to tame your finances, plan a schedule, perform a calculation, or write a letter, the Starter Pack 1000 can help you do it better. Check the lineup! Here's the entire list of 13 Starter Pack programs you can use and enjoy right away:

- Letter Perfect -- spelling checker program for ASCII files that works with Deskmate.
- In the Marketplace -- commodities futures trading simulator.
- Time Keeper -- manages several projects simultaneously, and calculates time spent on each project.
- Clear-Cut Trends -- draws, displays, and prints hi-res line and bar graphs.
- Don't be Late -- critical path scheduling brings your projects in on time.
- Made-to-Order Sorts -- creates custom sorts by answering 10 prompts.
- Next Generation Software -- recreates the agricultural experiments of Gregor Mendel.
- Savings and Loan -- compares payment schedules calculated by simple interest and by the Rule of 78's.
- Putting Things Precisely -- makes Basic programs more accurate with routines that calculate values with up to 16 digits.
- Finding Your Roots -- solves linear or non-linear equations for their roots.
- To Each His Own -- lets you set up your own data base manager.
- Screen Save -- memory-resident program that blanks out your screen to avoid unnecessary wear and tear.
- MicroTab -- tabulates the results of opinion polls.



Docs on Disk

The Starter Pack is an easy and cost-effective way to build your library of Tandy 1000 software. Documentation? No problem! Full instructions for running the programs are contained on each Starter Pack disk. Read the docs right on the screen or print them out for reference.

Value -- in the 80 Micro Tradition

It's a terrific value. You get all 13 programs for your Tandy 1000, complete documentation, plus the confidence of ordering from 80 Micro, the #1 magazine for Tandy users. All for just \$26.50 postpaid.

Place your order today. Simply return the coupon or the attached order card, or call toll-free 1-800-258-5473. (In NH, please dial 1-924-9471.)

YES! Send me the h disk at \$26.50 ea. (Price i	ncludes postag	e and handling	j.)
Payment Enclosed	□ мс	□ AE	U VISA
Card #	15-2	E	xp. Date
Signature			
Name			
Address			200
City	St	ate	Zip
ail To: THE 80 MICRO 80 ELM STRE			SP387

Tandy 1000 is a registered trademark of Tandy Corporation

READER SERVICE

This card valid until April 30, 1988

A.	Which language do you use to 1. Basic 2. Pascal	program?	3. C 4. Assembly	
В.	Which of the following types of that apply. 1. Programming utilities 2. Language compilers 3. Application programs			ness software ards
C.	Excluding yourself, how many p 1. One 2. Two		copy of 80 Micro	
D.	Which MS-DOS computer do yo 1. Model 1000 2. Model 1000 EX 3. Model 1000 HX 4. Model 1000 SX 5. Model 1000 TX 6. Model 1000	ou use? Check a	II that apply. 7. Model 14 8. Model 20 9. Model 30 10. Model 30 11. Model 40 12. Other MS	00 00 HD 00 HL 00
E.	Do you own a non-MS-DOS Tar 1. Model I 2. Model III 3. Model 4/4D/4P		so, check all tha 4.	/200
F.	Do you subscribe to an informa etc.?	tion utility, such	as Compuserve,	Dow Jones News Retrieval,
	1. 🗆 Yes	2. 🗆 No		3. Not now, but intend to within 12 months.
G.	Do you plan to purchase anothe 1.	2. INO	S computer durin	g the next 12 months? 3. Don't know
H,	Where do you plan to use your 1. At home 2. At home office 3. At work		4. At school	apply. cience applications in any lo-
l.	The articles in 80 Micro are: 1.	2. Too compl	ex	3. D Just right
J.	How many purchases have you 1.		an ad you saw	
K.	Which of the following columns to 5 (always read). 1 Side Tracks 2 Feedback Loop 3Pulse Train 4 The Next Step	do you read? Pl		

M. If you would like a one year subscription to 80 Micro, please circle 501 on the Reader Service Card. Each subscription costs \$24.97. (Canada & Mexico \$27.97, Foreign Surface \$44.97, one year only.) Please allow 10-12 weeks for delivery.

Reader Service: To receive more information from any of the advertisers in this issue, circle the number of the Reader Service Card that corresponds with the Reader Service number on the ad in which you are interested. You will find numbers. Complete the entire card, stamp and drop into a mailbox. In 4-6 weeks you will hear from the advertiser directly.

1	E	1	1	3 21	151	156	161	166	171	301	308	311	316	321	451	450	404	466	
2	1	1	2 17	7 22					172				317					467	
3	E	1 13	3 18	3 23					173				318					468	
4	5	1 14	1 19	24					174				319					469	
5	10	18	5 20	25					175					325				409	
26	31	36	5 41	46	176	181	186	191	196	326	331	336	241	346	476	401	400	101	404
27	32	37	42	47					197				342					491	
28	33	38	43	48					198				343					492	
29	34								199				344					493	
30	35	40	45						200				345					494	
51	56	61	66	71	201	206	211	216	221	351	356	361	366	371	501	506	511	516	521
52	57	62	67	72	202	207	212	217	222				367					517	
53	58	63	68	73					223				368					518	
54	59	64	69	74	204	209	214	219	224				369					519	
55	60	65	70	75	205	210	215	220	225				370					520	
76	81	88	91	96	226	231	236	241	246	376	381	386	391	396	526	531	536	541	546
77	82	87		97	227	232	237	242	247	377	382	387	392	397	527	532	537	542	547
78	83	88	93	98	228	233	238	243	248	378	383	388	393	398				543	
79	84	89	94	99	229	234	239	244	249	379	384	389	394	399	529				
80	85	90	95	100	230	235	240	245	250	380	385	390	395	400	530				
				121		256				401	406	411	416	421	551	556	561	566	571
				122	252	257	262	267	272	402	407	412	417	422	552				
				123	253	258	263	268	273	403	408	413	418	423	553	558	563	568	573
				124		259				404	409	414	419	424	554	559	564	569	574
105	110	115	120	125	255	260	265	270	275	405	410	415	420	425	555	560	565	570	575
				146		281				426					576	581	586	591	596
				147		282				427					577				
			143			283				428					578				
				149		284				429					579				
130	135	140	145	150	280	285	290	295	300	430	435	440	445	450	580	585	590	595	600

City	_
Tele	-

Telephone (

Occupation

H nicro **MARCH 1988**

State _

3

Zip

READER SERVICE

This card valid until April 30, 1988

L. If you are not a subscriber, please circle 500.

A.	Which language do you use to p 1. Basic 2. Pascal		3. C 4. Assembly		
Β.	Which of the following types of that apply.	MS-DOS product	s would you like		
	 Programming utilities Language compilers Application programs Excluding vourself, how many point 		4. Small-bus 5. Add-on bo 6. Peripheral	bards	
C.	1. 🗆 One	eople read your 3. Three 4. Four	copy of 80 Micr	5. D Five or more	
D.	Which MS-DOS computer do yo 1. Model 1000 2. Model 1000 EX 3. Model 1000 HX 4. Model 1000 SX 5. Model 1000 TX 6. Model 1200		I that apply. 7. Model 14 8. Model 20 9. Model 30 10. Model 30 11. Model 40 12. Other M	000 000 HD 000 HL 000 HL	
E.	Do you own a non-MS-DOS Tan 1. Model I 2. Model III 3. Model 4/4D/4P		so, check all th 4. Model 100 5. Color Cor	0/200	
F.	Do you subscribe to an informatec.?	ion utility, such a	as Compuserve,	Dow Jones News Retrieval,	
		2. 🗆 No		 Not now, but intend to within 12 months. 	C
G.	Do you plan to purchase anothe 1.	r Tandy MS-DOS 2. D No	computer duri	ng the next 12 months? 3. Don't know	
	Where do you plan to use your 1. At home 2. At home office 3. At work	10 12 11 12 1 14	 At school 	t apply. science applications in any I	0
E.	The articles in 80 Micro are: 1.	2. D Too compl	ex	3. 🗆 Just right	
J.	How many purchases have you	made based on 2. 1-3	an ad you saw	in 80 Micro? 3. 4 or more	
K.	Which of the following columns to 5 (always read). 1Side Tracks 2Feedback Loop 3Pulse Train 4The Next Step	do you read? Pl	ease rate them 5 Fine Line 6 Reader F 7 Reviews 8 Info Line	es Forum	d
	If you are not a subscriber, plea			rale 501 on the Booder Per	

If you would like a one year subscription to 80 Micro, please circle 501 on the Header Service Card, Each subscription costs \$24.97. (Canada & Mexico \$27.97, Foreign Surface \$44.97, one year only.) Please allow 10-12 weeks for delivery.

Reader Service: To receive more information from any of the advertisers in this issue, circle the number of the Reader Service Card that corresponds with the Reader Service number on the ad in which you are interested. You will find numbers. Complete the entire card, stamp and drop into a mailbox. In 4-6 weeks you will hear from the advertiser directly.

)

1	6	11	16	21	151	156	161	166	171	301	306	311	316	321	451	456	461	466	471
2	7	12	17	22	152	157	162	167	172	302	307	312	317	322	452	457	462	467	472
3	8	13	18	23	153	158	163	168	173	303	308	313	318	323	453	458	463	468	473
4	9	14	19	24	154	159	164	169	174	304	309	314	319	324	454	459	464	469	474
5	10	15	20	25	155	160	165	170	175	305	310	315	320	325	455	460	465	470	475
26	31	36	41	46	176	181	186	191	196	326	331	336	341	346	476	481	486	491	496
27	32	37	42	47	177	182	187	192	197	327	332	337	342	347	477	482	487	492	497
28	33	38	43	48	178	183	188	193	198	328	333	338	343	348	478	483	488	493	498
29	34	39	44	49	179	184	189	194	199	329	334	339	344	349	479	484	489	494	499
30	35	40	45	50	180	185	190	195	200	330	335	340	345	350	480	485	490	495	500
51	56	61	66	71	201	206	211	216	221	351	356	361	366	371	501	506	511	516	521
52	57	62	67	72	202	207	212	217	222	352	357	362	367	372	502	507	512	517	522
53	58	63	68	73	203	208	213	218	223	353	358	363	368	373	503	508	513	518	523
54	59	64	69	74	204	209	214	219	224	354	359	364	369	374	504	509	514	519	524
55	60	65	70	75	205	210	215	220	225	355	360	365	370	375	505	510	515	520	525
76	81	86	91	96	226	231	236	241	246	376	381	386	391	396	526	531	536	541	546
77	82	87	92	97	227	232	237	242	247	377	382	387	392	397	527	532	537	542	547
78	83	88	93	98	228	233	238	243	248	378	383	388	393	398	528	533	538	543	548
79	84	89	94	99	229	234	239	244	249	379	384	389	394	399	529	534	539	544	549
80	85	90	95	100	230	235	240	245	250	380	385	390	395	400	530	535	540	545	550
101	106	111	116	121	251	256	261	266	271	401	406	411	416	421	551	556	561	566	571
102	107	112	117	122	252	257	262	267	272	402	407	412	417	422	552	557	562	567	572
103	108	113	118	123					273					423			563		
104	109	114	119	124					274					424			564		
105	110	115	120	125	255	260	265	270	275	405	410	415	420	425	555	560	565	570	575
				146					296					446			586		
				147					297					447			587		
128	133	138	143	148					298					448			588		
				149					299					449			589		
	100			150	000	DOC	000	DOC	300	1 100	100	440	4.45	150	1 500	COL	500	595	600

Name				
Address				
City		State	_ Zip	
Telephone ()_			
Occupation				_
80mic	ro	MARCH 1988		3

80 micro MARCH 1988



80 Micro P.O. Box 306 Dalton, MA 01227



80 Micro P.O. Box 306 Dalton, MA 01227

80 MICRO'S LIST of ADVERTISERS

March 1988

n.ə.#	Advertiser Pag	e#
378	A.T.D	CII
378	A.T.D.	
3	Abracadata	54
11	Aerocomp	
141	Anitek Software	.9
152	BCCompco	75
21	Best of Model 4	79
1	Best of Model III	79
301	Big D Computers	63
95	Center Computer Service	54
421	Clone Computers	28
404	Clone Computers	29
133	Computer Discount of America	
18	Computer Plus	12
29	Cornucopia Software	44
282	DFW Computer Center	
40	Discount Computer Supplies	35
204 85	Diskcount Data	59
60	Educational Micro	40
549	Classified Ads 78.	70
548	Micro Source Ads	
540	Starter Pak 1000	64
27	FirsTrack.	
214	Fort Worth Computers14,	15
	G.E. Information Service	
38	Gray Fox Enterprises	
20	Howe Software	
46	Hypersoft	55
	Info-Napse Micro Services	
515	Intuit	17
41	Matthew Electronics Inc.	65
250	Marymac Industries	43
19	Megahaus	61
225	Merritt Computer Products	
464	Micro-Labs Inc	62
60	Micro Systems	65
37	Microtech Consultants	57
416	Montezuma Micro	.2
424 167	Montezuma Micro	.3
232	National Computer Supply	3/
*	NRI Electronics	
	NRI Electronics	
22	Nuclear Subroutines	79
5	Pacific Computer Exchange	
44	Parsons Technology.	.7
124	Perry Computers	
308	Powersoft	
449	Professor Jones	76
16	QuarterdeckC	
75	Radio Shack 10,	11
55	Renco Computer Printer Supplies	
15	Shamrock Computer	
81	Total Access	
227	Trisoft	76
247	True Data Products	
4	Utility Pak	
6	Zeus Computer	19

*This advertiser prefers to be contacted directly.

Advertising Sales (603) 924-7138 or (800) 441-4403 West Coast Sales (415) 328-3470

HARD DRIVES & MORE

TANDY 1000, 1000SX & TX HARD	DRIVES
20 Meg Internal Hard Disk	
30 Meg Internal Hard Disk	
40 Meg Internal Hard Disk	
20 Meg Hard Card	
30 Meg Hard Card	

All Hard Drives and Hard Cards have 40 ms to 65 ms access time, depending on model. All include a WD controller and are Pre-Formatted and Tested.

TANDY 3000, 3000HL & 4000 DRIVES

20 Meg Internal Hard	Drive
40 Meg Internal Hard	Drive
70 Meg Internal Hard	Drive999.00

All Drives come with a 16 bit Hard/Floppy Controller

60 Meg Tape Backup Unit For MSDOS or Xenix....649.00 4 Meg Memory Board with 4 Megs of 120ns RAM....699.00

EGA CARDS For The 1000SX & TX, 3000's 149.00
1200/300 Baud Modem Internal w/software79.00
2400/1200/300 Baud Modem Int
2 Meg Memory Board with 120ns RAM
360k 5¼" Floppy Drive
720k 3.5" Floppy Drive
1.2 Meg Floppy Drive
RS232/Clock Calendar/Printer Port Board79.00
All Products Come With A 1 Year Warranty and A 30 Day

All Products Come With A 1 Year Warranty and A 30 Day Money Back Guaranteel CALL FOR LATEST PRICESI Many Other Products Call or Write For Catalog P.O. Box 1750 VISA, M/C, COD, Check, M.O. Glen Burnie, MD 21061 MD Res. add 5% Tax

(301) 768-1890

Circle 227 on Reader Service card.



available from

TriSoft

All your Tandy Model-II, -12, -16, and -6000 CP/M-2.2 and CP/M-68K needs!

From: TriSoft 1825 East 38½ St. Austin, Texas 78751

1-800-531-5170 (512) 472-0744

READER FORUM

edited by Mare-Anne Jarvela

USING SORT AND SHELL

■I am using the Sort command with the Shell command by placing them in Basic programs. The example in the Program Listing will sort and show time started and completed. Lines 1030–1050 delete and rename files. I'm using drive C in the sample.

Shell works with random or sequential files. You can sort on any variable within the file. With sequential files, make sure you provide equal length for all



variables, or the program won't work. Add the following lines to the Listing:

 3775
 1000 LOCATE 13,1:PRINT"SORTING JOHN'S MAILING LIST "; TIMES

 3086
 1010 SHELL "SORT <C:JOHNFLE.DAT >C:SORTOUT.DAT"

 2940
 1020 LOCATE 15,1: PRINT"SORT COMPLETED "; TIMES

 1855
 1030 SHELL "DEL C:JOHNFLE.DAT"

 2954
 1040 SHELL "RENAME C:SORTOUT.DAT JOHNFLE.DAT"

 2533
 1050 OPEN "C:JOHNFLE.DAT" FOR INPUT AS #1

Program Listing. Sort routine shows starting and ending times.

OH, MY ACHING BACKSLASH

■After using a hard disk on my Tandy 1000 for a while, I became frustrated with the backslash (\) key's inconvenient location on the numeric keypad. I wrote a short data file that allows me to use the control-slash (^ /) combination to enter the backslash.

The file is a sequence of codes that inform the ANSI.SYS video driver to substitute the scan code for a backslash with the scan code for a controlslash. Make sure you have ANSI.SYS installed in your system by adding it to your Config.SYS file (DEVICE = ANSI.SYS).

To create the data file with the code sequence necessary to perform the substitution, you need to do two things. First, create the data file with the Copy con routine and then use Debug to fill in the proper binary codes and save the modified file.

Type the following lines from DOS, pressing the enter key at the end of each line: COPY CON CTRLSLSH.DAT +[0;251;92p^AZ

Note that you can enter the control-Z by pressing the F6 key. This creates the file CTRLSLSH.DAT with 11 characters plus 1A hexadecimal (*Z) as the terminating

byte. The first byte in this string (+) is not the correct byte for the file; it should be an escape character (27 decimal). Since the Copy con routine can't enter the escape character from the keyboard, you have to use Debug to enter the proper code. Type in the following command:

DEBUG CTRLSLSH.DAT

When you see the dash (--) press "D" and enter to see what the byte representation of the data file looks like (see Figure 1).

The first four digits of the address might be different on your computer and can be ignored. The bytes marked with xx will vary and can also be ignored. The codes indicated for the first 12 bytes on the first line, including the end-offile marker 1A hex, should show from address xxxx:0100. If they don't, press "Q" to exit and start again from creating the data file.

If everything matches up, you can continue by typing in and pressing enter after the following lines:

- E0100

- 52F0:0100 2B.1B

(Note that the dash (-) is the prompt provided by Debug.)

Now type D0100 and press enter to check your result. You should see something like 900 INPUT N\$ 995 IF LEN(N\$)<25 THEN N\$=N\$+" ": GOTO 995

If you assume that LEN (N\$) = 25, LEN(A\$) = 30, and LEN(C\$) = 40, and you want to sort on A\$, change line 1010 to: 1010 SHELL "SORT / + 26 <C:

Figure 2. If the first 12 bytes of line 0100 are the same as shown below, you are ready to write the file to disk and exit Debug by typing these lines and pressing enter:

- W
- -Q

Your data file is now ready. To invoke the ⁴/ feature, all you need to do is send it to the console by entering:

TYPE CTRLSLSH.DAT

Now try pressing $^{/}$ a few times; you should see a backslash on the screen. Be aware that some application programs don't honor the ANSI.SYS driver and therefore won't recognize the $^{/}$ combination.

Include the command "type CTRLSLSH.DAT" in your Autoexec.BAT file on your boot disk to invoke the [^]/ every time you turn on your computer.

For those who are interested in learning more about the ANSI.SYS driver, the CTRL-SLSH.DAT file basically consists of four parts of information: the code that notifies the driver that a keyboard JOHNFLE.DAT>C:SORTOUT. DAT"

To sort on C\$, change line 1010 to:

1010 SHELL "SORT / + 56 <C: JOHNFLE.DAT>C:SORTOUT. DAT"

> Tom Limerick Williamsburg, VA

switch follows; the scan code of the key to change; the scan code to which it's to be changed; and the end-of-file marker. Specifically, the first 2 bytes are the escape code, 1B hex, followed by the left bracket code, 5B hex, which tells the driver that a screen control code follows.

The second part of information consists of the next 5 bytes, which make up the scan code for the control-slash given in decimal ASCII format. Scan codes that begin with a zero are called extended ASCII codes and are 2 bytes long. The scan code for $^{/}$ is 0;251. The third part of information is the scan code for the backslash, which is 92 decimal. And finally, the last part is the end-of-file marker (^{*}Z), which is 1A hex.

The ANSI.SYS screen driver provides a myriad of screen control options. The *Programmers Reference Manual* for the Tandy 1000 provides more information about this most useful driver.

> Robert A. Petolillo Jacksonville, NC

Figure 1. Byte representation of data file.



CALL TOLL-FREE FOR PRICES

TANDY COMPUTERS

1000 HX 256K 1-3 1/2" 720K Drive 8088 Processor 7.16/4.77 MHz.	535.00	
1000 TX 640K 1-3 1/2" 720K Drive 80286 Processor 8 MHz.	875.00	
3000 5 1/4" 1.2M Drive 640K Ram		
80286 Processor 6/12 MHz.	1500.00	
3000 HL 512K 5 1/4" 360K Drive		
80286 Processor 4/8 MHz.	1110.00	
4000 3 1/2" Drive 1Meg Ram		
80386 Processor 16 MHz.	1930.00	
1400LT 768K 2-3 1/2" 720K Drives		
Nec V-20 Processor 7.16MHz.	1215.00	
Color Computer 3 128K	165.00	
102 Portable Computer 24K	375.00	

TANDY PRINTERS

DMP-106 Dot-Matrix	150.00
DMP-130 Dot-Matrix	255.00
DMP-440 Dot-Matrix	595.00
DMP-2120 Dot-Matrix	1325.00
DWP-230 Daisy Wheel	335.00
DWP-520 Daisy Wheel	730.00
LP-1000 Laser Printer	1635.00

DRIVES

5 1/4 External 1000EX/HX	180.00
3 1/2 External 1000EX/HX	200.00
3 1/2 Internal 1000SX/TX	145.00
Adaptor Kit 1000SX/TX 3 1/2"	25.50
360K Drive Tandy 3000	140.00
1.2 Meg Drive Tandy 3000	215.00
1.4 Meg 3 1/2" Drive 3000/4000	255.00
Color Computer Drive 0	220.00
Color Computer Drive 1(Internal)	150.00
Portable Drive (100/102/200)	155.00
Tandy 20 Meg Hardcard	595.00
Tandy 20 Meg Cart. Internal	1325.00
Tandy 40 Meg Tape Internal	595.00
Seagate ST-225 20 Meg H.D.	265.00
Seagate ST-251 40 Meg H.D.	495.00
Miniscribe M6085 70 Meg H.D.	905.00
Miniscribe M3053 40 Meg H.D.	705.00
Microscience HH1050 40 Meg HD	705.00
AT Hardrive & Floppy Controller	200.00
AT Hardrive Controller	175.00
Tandy 1000SX/TX Controller	90.00

ZUCKERBOARD PRODUCTS

0K Board For 1000	55.00
512K Board For 1000	135.00
0K MFB For 1000	98.00
512K MFB For 1000	178.00
0K MFB For 1000-SX	130.00
Serial Board For 1000/SX	55.00
Clock Option Kit	30.00
Clock Board For 1000/SX/TX	37.50
30 Meg Hardcard 1000/SX/TX	495.00
Mono Graphics Card	110.00
300/1200 Baud Modem Card	83.00

MEMORY CHIPS

2.50 5.00

95.00

220.00

335.00

510.00

240.00

160.00

485.00

580.00

64K 150NS (Each)	
256K 150NS (Each)	

EPSON PRINTERS

LX-800 Dot-Matrix	195.00
FX-86E Dot-Matrix	355.00
FX-286E Dot-Matrix	520.00
EX-800 Dot-Matrix	425.00
EX-1000 Dot-Matrix	585.00
LQ-850 24Pin Matrix	520.00
LQ-1050 24Pin Matrix	715.00
LQ-2500 24Pin Matrix	940.00
GO-3500 Laser	1580.00
EX800/1000 Color Kit	68.00

WICE		
Microsoft Pntbrush/Menu	115.00	
Microsoft Pntbrush/Windows	125.00	
Microsoft Pntbrush/Cad	135.00	
Mouse Systems Serial	115.00	
Logitech Serial Mouse	85.00	
Tandy Serial Mouse	42.50	
Deluxe Joystick	25.00	

MICE

MONITORS

VM-4 Mono Green CM-5 Color RGB CM-11 Color RGB EGM-1 Color EGA CM-8 Color (Color 3) Amdek 410 Mono Amdek 722 EGA Color NEC Multisync Color

VIDEO ADAPTOR CARDS

Tandy Dual Display	145.00
Tandy EGA Card	235.00
Video 7 Mono/Graphics	135.00
Video 7 Vega/Deluxe	275.00
Hercules Color Card	150.00
Hercules Graphics Card Plus	195.00
Hercules InColor Card	320.00
Zucker Mono/Graphics	105.00
Paradise Color EGA 350	240.00
Paradise Color EGA 480	330.00
Paradise Basic EGA Card	175.00

EXPANSION BOARDS

Memory Plus/1000	155.00
Memory Plus/EX 128K	110.00
Tandy 512K COCO 3	127.50

MODEMS

Tandy Plus 300 Baud	75.00
Tandy Plus 1200 Baud	150.00
Hayes 1200 Baud	295.00
Hayes 2400 Baud	445.00
Practical 1200 1/2 Card	115.00
Practical 1200	140.00

PANASONIC PRINTERS


KX-P1080 I Dot-Matrix	175.00
KX-P1091 I Dot-Matrix	195.00
KX-P1092 I Dot-Matrix	325.00
KX-P1592 Dot-Matrix	425.00
KX-P1595 Dot-MAtrix	440.00
KX-P3131 Dot-Matrix	285.00
KX-P3151 Dot-Matrix	450.00

OKIDATA PRINTERS

Laserline 6 Laser	1840.00
ML-182 Dot-Matrix	250.00
ML-192 Dot-Matrix	370.00
ML-193 Dot-Matrix	550.00
ML-292 Dot-Matrix	555.00
ML-293 Dot-Matrix	705.00
ML-294 Dot-Matrix	1110.00
Please Call for Current Prices Send For Complete Catalog	5

Technical Questions and Information CALL 1-517-625-4161. FOR ORDERS ONLY CALL 1-800-248-3823. Monday thru Friday 9 am - 5 pm Perry Computers 124 S. Main St. Perry, Mi. 48872

FINE LINES



Back to Front

Occasionally, I forget that some of you may have wandered into this corner only recently. In just such a fit of oblivion, I suggested you devise an efficient way to take a list of strings and reverse its order (see "As Time Goes By," December 1987, p. 29). List manipulation, a recurring theme in this column, is important in certain kinds of programs—text editors and data managers, to name two.

I assumed everyone knew that S% is my standard designation for the current size of the list, regardless of how much larger the array may be, and that the first item in the list is number 1. (The zeroth element of the array remains available as a place to put things that need a place to be put.)

Although I took things for granted, a couple of new readers didn't, with fortunate results for the rest of us. Reading S% as the unknown size of some array, they invented ways to find the highest numbered element, also known, as the upper bound, of any array.

Out of Bounds

Sure, you can argue (correctly) that when you write a Basic program, you know exactly how you've dimensioned each array; that even when a program's events determine a dimension of some array, you'll keep the dimension in a variable, if you intend to use it; that if compiled versions of the language like Quick Basic and Turbo Basic include among their features a function to return the upper bound of an array, it's because they also have the tools, including the upper bound function itself, to generalize subroutines; that interpretive Basic doesn't lend itself to generalization; and that, therefore, a synthesized upper bound routine has no practical value in interpretive Basic.

That's all that practical stuff. But what if you were curious and wanted to find out how and where Basic stores the dimensions of its arrays? What if, just for the heck of it, you wanted to see if you could discover the size of any given array if you had to? How would you go about it?

Lewis Seiden (Tappan, NY) wrote a routine that made creative use of the purposeful error. He climbed the array until

🖬 by Harry Bee 🔳

a subscript out of range error message signaled he'd gone too far by one. In general, it looks like this:

100 E = 0:ON ERROR GOTO 1000 110 X = ARRAY(E):E = E + 1:GOTO 110 120 UBOUND = E - 1:ON ERROR GOTO 0 130 ' More program code here... 1000 RESUME 120

Kenneth Gash (Rancho Palos Verdes, CA) consulted the description of the array in the table where Basic stores such things. When you use the VARPTR function with the lowest element of an array, the address the function returns is 1 byte above the array descriptor. The 2 bytes immediately below the VARPTR address hold the number of elements in the array's first dimension. If it has more than one dimension, each lower pair of bytes describes the next dimension.

I made a general function out of Ken's routine, and Program Listing 1 demonstrates how it works. In the function, FNU-bound, the variable D represents the dimension you're interested in. When the lowest element (lower bound) is zero, the number of elements is one more than the highest numbered element, which accounts for subtracting one at the end of the function. That brings up a question or two—just for the heck of it.

Can you write a complementary function, FNLbound, to determine which base, zero or 1, is in force? And can you use such a function to modify FNUbound and make it accurate for both bases? Can you think of a legitimate application for both functions?

Back to Backward

Meanwhile, I asked you to take a list of strings and reverse its order. S% is the current size of the list, and the first item is number 1. The reversed list had to wind up in the original array. One application of such a routine is to let you change your mind after you sort a list into ascending or descending order. You could sort again, but what a waste of energy!

I also asked you to do the job efficiently,

because I'd seen a couple of examples of how to reverse a list inefficiently. Program Listing 2 shows you both of those subroutines. Both of them work. They reverse lists. Therefore, neither is wrong. According to Bee's first rule of programming, anything that gets the job done is correct, but some routines are more efficient than others. The ideal is the most efficient way to accomplish every task; the most compelling reason to keep working at programming is that ideals are elusive and rarely attained.

The routine that starts at line 100 of Listing 2 uses a second array, TEMP\$. To transfer the list from the original array to the temporary one and back again, it steps through the entire list twice. The temporary array is temporary only in the way the routine uses it. The list, held in two arrays, takes up twice the memory in the variable table and at least three times the string storage space. If the list and program are long, the routine guarantees garbage collection-those irksome pauses while Basic cleans the deadwood out of its string storage area. You can make the TEMP\$ array truly temporary and improve the routine in the bargain by creating the second array with DIM TEMP\$(S%) at the beginning and destroying it with ERASE TEMP\$ at the end.

The second routine, at line 200, is a big improvement. It uses the original array exclusively, and the loop steps just half way up the list: INT(S%/2). (You can use Fix in place of Integer [INT]). If S% is even, the loop cycles through exactly half the list; if S% is odd, the routine never handles the middle element.

However, to exchange the bottom half of the list with the top, the routine uses a temporary string, and each exchange takes three statements. While the variable table isn't unnecessarily elongated by an extra array, the amount of deadwood left in the string storage area is still enormous. You can eliminate half the arithmetic in the loop by adding 1 to S% once (T = S% + 1) at the beginning. You can get rid of the three-step exchange, a throwback to earlier Basic dialects, with a Swap command: SWAP LST\$(LOOP),LST\$(T = LOOP).

James Haher (Oneonta, NY) came up with

a couple more noteworthy improvements. You'll find them in line 1000 of Program Listing 3. In the first place, he figured out that you don't have to fix S%/2 to define the loop. FOR L = 1 TO 3.5 will run its last cycle with L as 3. In the second place, the purpose of TOP = TOP - 1 is much easier to understand than S% + 1 - LOOP or even T-LOOP. The program demonstrates that the routine works equally well for odd and even numbers of elements.

Side Orders

Fully half the string reversal routines that came in this month didn't use Swap. This is a valuable command, especially when used with strings.

Swap doesn't use the string storage area. When you swap the contents of two string variables, all the command does is quickly and cleanly exchange the pointers between the two string descriptors in the variable table.

Swap or no Swap, when you work with strings, you can't avoid collecting a lot of junk in string storage. Several events will cause Basic to take time out to tidy up the space. The most certain cause of so-called garbage collection is the storage area growing too large to accept another string without crashing into something. If a program gets to that point, you can have piles of deadwood lying around, and your program may slow down noticeably while Basic sorts things out.

In any program that manipulates a lot of string data, it's a good idea to take control of string storage yourself. One way to do that is to write efficient string handling routines. Another aid is the FRE function, with which you can pick the places in your program where it's convenient to sweep up and put things away.

The FRE function operates two ways. When you use it with a numeric argument, PRINT FRE(X), it returns the amount of free memory your program has to play with. With a string for an argument, X = FRE(X\$), the function still returns the amount of free memory but after Basic straightens up string storage.

Reversals

I also asked you to take the same principle you used to reverse the order of a list and use it to turn a string around—to turn *reviled* into *deliver*, for example. No one came up with a way to use Swap to do the job, nor did I, short of stuffing each character of the string into an array, which is too much investment for the payoff.

In fact, there is no very efficient way to reverse a string. You could find the string in storage and peek and poke the characters. It's easy on storage space but slow. The equivalent routine using Mid\$ functions and another variable for transient storage is quicker, even though cleaning up string storage is a factor. (See Program Listing 4, line 100.) More importantly, such a routine is easier to read and understand.

Notice how that routine, which represents the most popular method of string reversal among the ones you sent, follows my suggestion and applies principles from list reversal routines: It steps half way through the string and performs simulated swaps.

Tony Kyle (Oklahoma City, OK) was one of a few who ignored my advice and looked for an easier way. His was the earliest postmarked example of building a second string backwards. (Listing 4, line 200.)

But the grand prize for inventiveness has to go back to James Haher. Instead of a second, temporary string, James builds the reversed string onto the end of the original string and slices it off with a Right\$ function. (Listing 4, line 300.) No, it's not efficient, but it's cute.

On the Menu

The art and craft of menu making has come a long way since Scripsit on the Model I. These days menus are slick. If you've ever used a product of Software Publishing Corporation—PFS: this or that—you know what I mean by slick. They pop up, pull down, and push over. They're in neat boxes or attractive bars. You can point and shoot at them (i.e., highlight your selection, and press the enter key) or select by number or initial letter. Even when the menu isn't visible, you can still select from it with a function key or a hot key.

I have a dessert menu. On it are Apple Pan Dowdy, Bananes Flambés, Croissants au Courant, Dainty Doughnut Holes, and Etruscan Eclairs. If an 80 Micro T-shirt, not to mention fame, is your heart's desire, put the menu in a box or bar, and give me the three methods of selection I mentioned—point and shoot, number, and letter—to branch to subroutines at lines 1000, 2000, 3000, 4000, and 5000. If you want to add more ways to select, that's fine. If you want to include ways to use a joystick or a mouse, that's good too, but make sure that folks without those peripherals can still use their arrow keys. For extra credit, you might set up some hot keys I can use when I can't see the menu.

As always, the routines I'm looking for are small, compact, efficient, and clever. Amusing wouldn't hurt. Don't get too fancy with the menu; it's the selection routine that's important.

The Rules:

 Write your program(s) or routine(s) in Basic.
 Your solution(s) to this month's poser(s) must reach us by March 15, 1988, to be considered for the June 1988 issue and a T-shirt if we use it.
 Employees of IDG Communications already

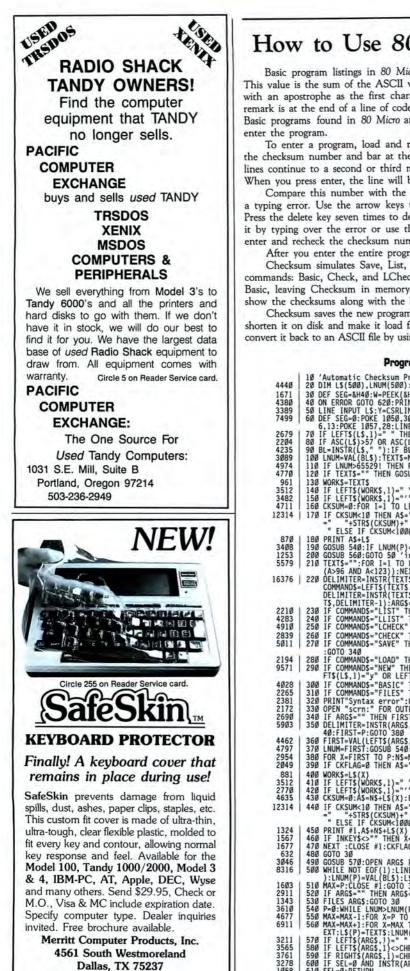
have T-shirts and are not eligible.

4. Send your solutions, comments, criticism, suggestions, and T-shirt size to: 80 Micro, Fine Lines, 80 Elm St., Peterborough, NH 03458. We cannot return entries.

Harry Bee is a free-lance writer, programmer, puzzle creator, and dreamer. You can contact him at P.O. Box 567, Cornish, ME 04020, or on Compuserve (74076,3461).

Program Listing 1. Dr. Gash's upper bound.

322Ø 16Ø2 413Ø 3Ø9Ø 3Ø21 4812 4898	100 DEF FNUBOUND(V,D)=PEEK(V-2-2*D)+256*PEEK(V-1-2*D)-1 110 DIM X5(29),Y(444),Z#(11,22) 200 PRINT"The highest numbered element of:":PRINT 210 PRINT"X5 array =";FNUBOUND(VARPTR(X5(0)),0) 220 PRINT"X4 array =";FNUBOUND(VARPTR(Y(0)),0) 230 PRINT"Z4 array, first dimension =";FNUBOUND(VARPTR(Z#(0,0)),0) 240 PRINT"Z4 array, second dimension =";FNUBOUND(VARPTR(Z#(0,0)),1)
	Program Listing 2. Two array reversers.
3469 4739	100 ' The double reverse assuming TEMPS array properly dimensioned. 110 FOR LOOP=1 TO S%:TEMPS(LOOP)=LSTS(LOOP):NEXT LOOP 120 FOR POOL=S% TO 1 STEP -1:LSTS(S%-POOL+1)=TEMPS(POOL):NEXT POOL:RETUR N
7146	199 7 200 7 The end around. 210 FOR LOOP=1 TO INT(S%/2):TEMP\$=LST\$(LOOP):LST\$(LOOP)=LST\$(S%-LOOP+1): LST\$(S%-LOOP+1)=TEMP\$:NEXT LOOP:RETURN
	Program Listing 3. James Haher plays fair about turns.
36Ø6 6997	10 DIM LST\$(18):FOR L=1 TO 18:READ LST\$(L):NEXT L:CLS:S%=18 20 DATA ark,bog,cam,dot,elf,fig,gum,hat,ink,jug,kit,lap,mud,nut,owl,pig,
2381 787 3136 3725	rag.sun 100 FOR L=1 TO S%:PRINT LSTS(L):NEXT L 110 GOSUB 1000 120 FOR L=1 TO S%:LOCATE L,25:PRINT LSTS(L):NEXT L 130 IF INKEYS="" THEN 130 ELSE IF S%=18 THEN CLS:S%=17:GOTO 100
418 5989	999 END 1000 TOP=S%:FOR BOTTOM=1 TO S%/2:SWAP LST\$(BOTTOM),LST\$(TOP):TOP=TOP-1:N EXT BOTTOM:RETURN
	Program Listing 4. Reviled solos deliver!
4123 2527 1Ø148	10 LINE INPUT"Enter a string: ",W\$:LN=LEN(W\$):S=LN+5:PRINT 20 PRINT"String"TAB(S)"Time":PRINT 30 PRINT W\$TAB(S):SI=TIMER:GOSUB 1000:GOSUB 100:PRINT W\$TAB(S):GOSUB 100 0:GOSUB 200:PRINT W\$TAB(S):GOSUB 1000:GOSUB 300:PRINT W\$TAB(S):GOSUB 1000:PRINT:GOTO 10
6Ø23	99 ' 1000 ' The hard way. 1100 T=LN+1:FOR L=1 TO LN/2:TS=MIDS(WS,L,1):MIDS(WS,L,1)=MIDS(WS,T-L,1):M IDS(WS,T-L)=TS:NEXT L:RETURN
4254	200 'Tony Kyle's clear example. 210 TS=WS:WS="":FOR L=LN TO 1 STEP -1:WS=WS+MID\$(TS,L,1):NEXT L:RETURN
6777	300 'James Haher's devious thinking. 310 WS-WS-STRIMGS(UN,32):T=LEN(WS):FOR L=1 TO LN:MIDS(WS,T)-MIDS(WS,L,1) ;T=T-1:NEXT L:WS-RIGHTS(WS,LN):RETURN and iterational interval in the statement of the statement
49Ø5	999 ' 1000 S2=TIMER:PRINT USING"#.## seconds.";S2-S1:X=FRE(X\$):S1=TIMER:RETURN



How to Use 80 Micro Program Listings

Basic program listings in 80 Micro include a checksum value at the beginning of each line. This value is the sum of the ASCII values of all characters and spaces in the line. If a line begins with an apostrophe as the first character after the line number, no checksum is calculated. If a remark is at the end of a line of code, it is not included in the checksum. Use Checksum to enter Basic programs found in 80 Micro and test the accuracy of your typing a line at a time as you enter the program.

To enter a program, load and run Checksum. Enter the program exactly as listed, omitting the checksum number and bar at the beginning of the line. Omit the indentations when program lines continue to a second or third magazine line. Do not type in comments at the end of a line. When you press enter, the line will be redisplayed with a checksum.

Compare this number with the one found in 80 Micro. If they are not the same, you made a typing error. Use the arrow keys to move the cursor to the first space of the line just typed. Press the delete key seven times to delete the checksum. Move the cursor to the error, and correct it by typing over the error or use the insert and delete keys to add or delete information. Press enter and recheck the checksum number.

After you enter the entire program, save it to disk with the Save command.

Checksum simulates Save, List, LList, Load, Files, and New commands and adds three new commands: Basic, Check, and LCheck. The Basic command exits the Checksum program back to Basic, leaving Checksum in memory. Check and LCheck work like List and LList, except they show the checksums along with the listing.

Checksum saves the new program as an ASCII file. By saving the program again with Basic, you shorten it on disk and make it load faster, but you can no longer edit it with Checksum unless you convert it back to an ASCII file by using the SAVE"file name", A command in Basic.

Program Listing. Checksum.

10 'Automatic Checksum Program Version 1.0 by Randall D. Hamilton 20 DIM L\$(500),LNUM(500):COLOR 13,1,1:KEY OFF:CLS:MAX=0:LNUM(0)=655361:CLS 10 Altomatic CiteCisum Program Program Ready." 20 DIM LS(500).LDNN(550):CCOR 13.1.1:KEY OF:CLS:MAX=0:LNDM(0)=655361:CLS 30 DEF SEG=&H40:W=PEEK(&H4A) 46 ON ERROR GOTO 620:PRINT:PRINT"Checksum Program Ready." 50 LINE INPUT LS:Y=CSRLIN-INT(LEN(LS)/W)-1:LOCATE Y,1 67 DEF SEG=@:POKE 1050,30:POKE 1052,34:POKE 1054,0:POKE 1055,79:POKE 105 6.13:POKE 1057.28:LINE INPUT LS:DEF SEG:IF LS:=""THEN 50 70 IF LEFTS(LS,1)=" "THEN LS=MIDS(LS,2):GOTO 70 80 IF ASC(LS)>57 OR ASC(LS)<48 THEN 210 90 BL=INSTR(LS, "):IF BL=0 THEN BLS=LS:GOTO 100 ELSE BLS=LEFTS(LS,BL-1) 100 ILNUM>652501 THEN PRINT"Line number greater than 65529":GOTO 30 120 IF TEXTS="" THEN GOSUB 540:IF LNUM=LNUM(P) THEN GOSUB 550:GOTO 50 ELSE 50 130 WORKS=TEXTS 140 IF LEFTS(WORKS,1)=" " THEN WORKS=MIDS(WORKS,2):GOTO 140 150 IF LEFTS(WORKS,1)=" " THEN WORKS=MIDS(WORKS,2):GOTO 140 150 IF CKSUM<10" THEN PRINT 170 IF CKSUM<10" THEN AS=" ":LOCATE Y,1:GOTO 180 160 CKSUM=0:FOR I=1 TO LEN(LS):CKSUM=CKSUM+ASC(MIDS(LS,I)):NEXT:LOCATE Y,1 170 IF CKSUM<10:0000 THEN AS=" "+STRS(CKSUM)+" "LSE IF CKSUM<1000 THEN AS=" "*STRS(CKSUM)+" "ELSE IF CKSUM<10000 THEN AS=" "+STRS(CKSUM)+" " ELSE IF CKSUM<10:0000 THEN AS=" "+STRS(CKSUM)+" " 180 PRINT AS=LES ASC(LS) THEN AS=" "+STRS(CKSUM)+" " 180 PRINT AS=LES ASC(LS) TO STO STO STRS(CKSUM)+" " 180 PRINT AS=LES ASC(LS) TO STO STRS(CKSUM)+" "ELSE IF CKSUM<1000 THEN AS=" "+STRS(CKSUM)+" " 180 PRINT AS=LES ASC(LS) THEN AS=" "THEN AS=" "STRS(CKSUM)+" " 180 PRINT AS=LES ASC(LS) THEN AS=" "STRS(CKSUM)+" " 180 PRINT AS=LES ASC(LS) THEN AS=" "+STRS(CKSUM)+" " 180 PRINT AS=LES ASC(LS) THEN AS=" "+STRS(CKSUM)+" " 180 PRINT AS=LES ASC(LS) THEN AS=" "STRS(CKSUM)+" " 180 PRINT AS=LES ASC(LS) THEN AS=" "STRS(CKSUM)+" " 180 PRINT AS=LES ASC(LS) THEN AS=" "STRS(CKSUM)+" " 180 PRINT AS=LES ASC(LS) THEN AS=" ASCR 180 CKSUM=35155 180 CKSUM=35155 180 CKSUM=35155 180 CKSUM=35155 180 CKSUM=35155 180 CKSUM= ELSE IF CKSUM/10000 THEN AS=""*STRS(CKSUM)+"" ELSE AS STRS(CKSUM)+""
870 | 180 PRINT AS+LS
8408 | 190 GOSUB 560:GOTO 50 'insert the line
1253 200 GOSUB 560:GOTO 50 'insert the line
1253 200 GOSUB 560:GOTO 50 'insert the line
16376 | 220 DELIMITER-INSTR(TEXTS, "):COMMANDS=TEXTS:ARGS="":IF DELIMITER THEN
16376 | 220 DELIMITER-INSTR(TEXTS, "):COMMANDS=TEXTS:ARGS="":IF DELIMITER THEN
COMMANDS=LEFTS(TEXTS,OELIMITER-I):ARGS=MIDS(TEXTS,DELIMITER+I) ELSE
DELIMITER-INSTR(TEXTS,CHRS(34)):IF DELIMITER THEN COMMANDS=LEFTS(TEXTS,DELIMITER-I)
2210 | 230 IF COMMANDS="LIST" THEN GOTO 330
2403 240 IF COMMANDS="LIST" THEN GOTO 330
2403 IF COMMANDS="LIST" THEN GOTO 330
250 IF COMMANDS="CHECK" THEN CKFLAG=1:OPEN "JPLI:" FOR OUTPUT AS #1:GOTO 340
2539 260 IF COMMANDS="CHECK" THEN GOSUB 570:OPEN ARGS FOR OUTPUT AS #1:ARGS=""
160TO 340
160TO 340 380 FOR X=FIRST TO P:NS=MIDS(STRS(LNUM(X)),2)+" "
390 IF CKFLAG=0 THEN AS="":GOTO 450
400 WORKS=LS(X)
410 IF LEFTS(WORKS,1)="" THEN ASE" ":GOTO 450
430 CKSUM=0:AS=NS+LS(X):FOR I=1 TO LEN(AS):CKSUM=CKSUM=ASC(MIDS(AS,I)):NEXT
440 IF CKSUM=0:AS=NS+LS(X):FOR I=1 TO LEN(AS):CKSUM=CKSUM=ASC(MIDS(AS,I)):NEXT
440 IF CKSUM=0:AS=NS+LS(X):FOR I=1 TO LEN(AS):CKSUM=CKSUM=ASC(MIDS(AS,I)):NEXT
440 IF CKSUM=0:AS=NS+LS(X):FOR I=1 TO LEN(AS):CKSUM=CKSUM=CKSUM=CASUM=ASC(MIDS(AS,I)):NEXT
440 IF CKSUM=0:AS=NS+LS(X)
450 PRINT #1,AS+NS+LS(X)
450 PRINT #1,AS+NS+LS(X)
450 PRINT #1,AS+NS+LS(X)
450 PRINT #1,AS+NS+LS(X)
450 IF INKEYS<*" THEN X=P
450 GOTO 30
450 GOSUB 570:OPEN ARGS FOR INPUT AS #1:MAX=0:P=0
550 WHILE NOT EOF(1):LINE INPUT #1,LS:BL=INSTR(LS," "):BLS=LEFTS(LS,BL-1
):LNUM(P)=VAL(BLS):LS(P)=MIDS(LS,LEN(STRS(VAL(BLS)))+1):P=P+1:WEND
550 MAX=MAX-1:FOR X=P
550 MAX=MAX-1:FOR X=P
550 MAX=MAX-1:FOR X=P
550 MAX=MAX+1:FOR X=P
550 MAX=MAX+1:FOR X=P P+1:WEND:RETURN
550 MAX=MAX+1:FOR X=P P+1:MEN(X=LNUM(X+1):LS(X)=LS(X-1):N
EXT:LS(P)=TEXTS:LNUM(P)=LNUM:RETURN
550 MAX=MAX+1:FOR X=P
550 MAX=MAX+1:FOR X=P
550 IF LEFTS(ARGS,1)<-CHRS(34) THEN ARGS=2):GOTO 570
560 IF LEFTS(ARGS,1)=CHRS(34) THEN ARGS=ARGS+":BAS"
560 PRINT "Error #";ERR:RESUME 50
560 PRINT "Error #";ERR:RESU 3211 3565 3761 3278 1Ø58 2218

(214) 339-0753



Putting AI to Work

Anyone with even a passing interest in computer technology has certainly heard the term "artificial intelligence" (AI). Whether you believe that computers have intelligence or ever will depends more upon your definition of the term than on computer technology: It's possible to define intelligence to include even the most primitive If...Then constructs, and it's also possible to define it in such a way that only human beings could ever be classified as intelligent.

More important than the terminology and arguments it has provoked, AI research has resulted in new software technologies that can be applied to a number of programming problems. These techniques are built into Prolog and other AI languages and can be implemented in less esoteric computer languages such as C, Pascal, and Basic. This month, I'll explore one of the fundamental techniques of AI as it might be implemented in a Basic program.

Much of this month's column was inspired by the early chapters of Herbert Schildt's book, Artificial Intelligence Using C. Published by Osborne McGraw-Hill in 1987, it's an excellent introduction to AI programming techniques, regardless of what language you prefer to use.

Searching Data Bases

Most significant computer programs either create or manipulate a group of data. Database programs often search through the data, either collecting a set of records that meet a certain criterion or looking for a specific piece of information. Programming techniques for this kind of search are well known and often depend on indexes or specialized organization of the data records.

AI programs frequently have another purpose for searching through a data base: finding a path from one record to another. This month's programs show how such a search can be performed.

Suppose you have a data base consisting of airline schedule information. A data-base program could retrieve information about any flight and could probably generate a list of all the direct flights between any two cities. However, if no direct flight is scheduled between the two cities that

📓 by Hardin Brothers 📓

you're interested in, the data-base program would be of only marginal use. An "intelligent" program could suggest an indirect route that would get you from one city to another until you reached your destination.

Perhaps the most obvious way to perform such a search would be to make a list of all the possible combinations of flights in the data base and then search the list to see which combinations connect the two cities. Unfortunately, building such a list is nearly impossible if the data base has more than a few entries. A mere 10 items can be arranged in over 3.6 million ways; the list of possible arrangements of 100 flights is more than 9 * 10^157, or 9 followed by 157 zeros. Even if a computer could generate such a list in a reasonable amount of time (and no current computer could), it would still have to search through the list, perhaps forever, to find all the possible routes.

Since such an exhaustive, brute-force search is impossible, an intelligent program must use a different tactic to find possible flights between two cities. Creating algorithms for searches like this is a fundamental problem for AI researchers, somewhat akin to a data-base programmer's quest for a perfect sort routine.

Searching and Backtracking

A basic tenet of this kind of data-base search is that no reasonable way to find all possible solutions exists—but a program can find one or more good solutions to any problem presented to it. Nor is there any reasonable way to prove that any particular solution is the best, since doing so would necessitate generating all possible solution paths.

At first it may be difficult to get used to the idea that a computer program cannot find all solutions—or just the one best solution—to such a seemingly simple problem. If a mailing list program can name everyone who lives in Illinois, it seems logical to expect an airline flight program to list all possible routes from Boston to Boise. But should flights through Mexico City or Anchorage be included? How about flight lists that require plane changes in 50 different cities? Or one-week stopovers in Aspen? The problem is so complex that you could probably *walk* from one city to the next before the computer could list all possibilities.

The second important concept in search programs like this, as well as in most AI programming in general, is backtracking. Most such programs work towards a goal one step at a time, in a method reminiscent of a mouse in a maze. If they reach a dead end, they back up to the last decision point, select a different branch, and try again.

Assume that our program is looking for a set of airline flights that will take us from Boston to Boise. It begins by finding a flight from Boston to St. Louis. Then it finds a flight from St. Louis to Denver and one from Denver to San Diego. But then it discovers that there aren't any direct flights—perhaps not even any connecting flights—out of San Diego. It must then backtrack to Denver and try to find another path, perhaps one to San Francisco. But again, it may arrive at a dead end.

Suppose the program backtracks to Denver and discovers that there are no remaining choices to try. It then backtracks to St. Louis and tries other flights from there. Perhaps it finds a flight to Salt Lake City and, from there, a flight to Boise.

In its search, the program has visited "choice nodes" at St. Louis (twice), Denver (three times), and San Diego, San Francisco, and Salt Lake City (once). It obviously needs a way to keep track of where it has been and a method of marking the unsuccessful routes it has tried so that it won't try them again.

The second problem, marking the unsuccessful routes, is easier to solve. As the program explores each choice, it sets a flag to show that a particular route was tried. When it backtracks to look for a different route, it ignores the paths for which flags have been set.

The first problem, remembering where the program has been and to what city it should return, is easily solved with a data

structure called a stack. Technically, a stack is a last-in, first-out (LIFO) queue or line of data. Less technically, a stack is analogous to a stack of plates in a cafeteria. The new plates added to the top of the stack are the first ones available to be used.

Almost all programs and all programming languages use stacks internally to keep track of subroutine calls and other program structures. In fact, all microprocessors of which I'm aware use a hardware stack (often a section of regular memory) to do the same. This month's program, however, creates its own stack to control backtracking. It does so by designating a special array as a stack and keeping a separate stack pointer that always contains the index number of the first available position in the stack array.

This month's program uses four stack operations: "pushing" a new piece of data on the top of the stack, "popping" the top stack item off the stack, reading the entire stack from beginning to end to find a history of choices, and clearing the stack of all data. To push a new data item on the stack, the program stores that item at the location stack(stacktop). ("Stack" is the name of the array; "stacktop" is the stack pointer.) After pushing a data value on the stack, the program then increments stacktop to point to the next free location on the stack.

Popping a value from the stack is a similar operation. The program decrements the value of stacktop to point to the last item pushed and then reads the value at stack (stacktop). This leaves the stacktop with the correct value for the next push or pop operation.

Reading the stack is a matter of examining every value stored in the stack array from zero to stacktop-1 (remember that stacktop points to the first unused stack position). To clear the stack, the program sets stacktop to zero. Notice that it's never necessary to actually erase the values stored in the stack array. Unused stack positions, locations in the array from stacktop to the end of the array, are always assumed to contain garbage values and are ignored by the program.

The Program

I wrote this month's program in Microsoft's Quick Basic 4, which, in my opinion, is a quantum leap ahead of every other Basic I've seen, both as a programming language and as a programming environment. The program will need revisions to run under other Basics, including earlier versions of Quick Basic.

The most important change necessary will be rewriting the declared subprograms and functions as normal subroutines and handling the values returned from the functions. Also, the recursion in the FindFlight function will have to be eliminated unless you are using Turbo Basic.

To make the program as clear as possible, I have adopted the following convention: Basic's own keywords are always in uppercase letters (Quick Basic does that automatically), names of subprograms and functions are in mixed case, and names of variables are in lowercase.

Program Listing 1 demonstrates the simplest kind of path search. The program knows nothing about geography or which flights are most likely to lead to an acceptable solution. However, it will find a set of flights between any two cities in a data base if such a set exists. Before you read the following description, I urge you to type in the program and try it. The description will then be much clearer.

First Search Program

Listing 1 begins by declaring a number of functions and subprograms. Actually, Quick Basic (which I'll refer to as "QB4" from now on) writes the declarations automatically; I've rearranged them and added comments. As you read through the program, you can look back at these declarations to find out how the program blocks are related.

Next, the program defines a number of constants, which are values that won't change during the program but will make the program easier to read. The last constant in the list is perhaps the most interesting. If you set the value of trace equal to true, the program will display each step it takes. If you set trace equal to false, the program will find an answer and display it. The constant trace is used by procedures throughout the program to determine if they should report what they are doing.

The next section declares global or shared variables as well as a record structure, KBItem, which holds one entry in the data base (or "knowledge base," as AI programmers like to call it). Each record in the data base contains a city of origin, a city of destination, the distance between the two, and a flag used to control traceback. The program creates an array of the data-base records and a variable to record how many items actually exist.

The main program loop begins by calling

New York,	Chicago,	1000
Chicago,	Denver,	1000
New York,	Toronto,	800
New York,	Denver,	1900
Toronto,	Calgary,	1500
Toronto,	Los Angeles,	1800
Toronto,	Chicago,	500
Denver,	Salt Lake Cit	
Denver,	Houston,	1500
Houston,	Los Angeles,	1500
Denver,	Los Angeles,	1000

Figure. A sample data base for Program Listing 1.

the Setup subprogram continually until there is at least one entry in the knowledge base. It then enters a main loop that clears the traceback flags, making all entries available. Next, the program gets the names of the target cities from the user and sends those names to the FindFlight subprogram for processing. If FindFlight finds a path from the origin to the destination cities, it leaves that path on the stack, and the PrintAnswer routine then searches through the stack and prints the result.

The Routines

QB4 prints out subprograms and functions in alphabetical order, but that isn't necessarily the best order for discussing the logic of a program. I'll therefore follow the order of the declarations at the top of the program; you'll have to skip back and forth in the program to read the individual procedures.

The Setup and Input routines are fairly standard. The program asks if you want to read the data base from a disk file or type it in directly. The KeyInput routine ends by asking if you want to save what you've typed to a disk file. The Figure shows the data base that I used for testing the program. You can either create it with a text editor or select keyboard input the first time you run Listing 1 and then read the data base from the file every other time. Whenever Listing 1 asks for a file name, you can press the enter key to use the default name, if you want, a feature that is built into the GetFilename\$ function.

The interesting part of the program is in the FindFlight subprogram and its associated functions. FindFlight begins by searching for a direct route from the city of origin to the destination. If it finds such a flight, it pushes its location in the data base onto the stack by calling the Push subprogram and then returns. That's all it has to do.

If it can't find a direct flight, it calls FindAnyFlight to find a flight from the city of origin to anywhere else at all. If the subprogram finds such a flight, it is pushed onto the traceback stack. The destination of that flight then becomes the new city of origin. FindFlight calls itself recursively to look for this new path.

Any time a program routine calls itself, the program is using recursion. This means a routine is invoking itself with new values. The key to writing a recursive routine (besides using a language that supports recursion) is to make sure that there is always a condition that will cause the routine to come to an end eventually. FindFlight ends if it finds a direct flight, a flight from the city of origin to anywhere else (after calling itself recursively), or if it can't find any flight at all.

You can eliminate the recursion in FindFlight, if you want, by changing the values of orig\$ and dest\$ directly and then using Gotos to return to the top of the routine. However, be sure that you don't alter the original values of targetorig\$ and targetdest\$ in the main program.

If no flight exists from the current orig\$ to anywhere, FindFlight attempts to trace back to the last choice point and try again. The last section of the routine pops a value, if one exists, from the stack and then looks for a new route.

The secret to finding a new route is in the FindAnyFlight function. This function not only searches the data base to find a flight from one city to anywhere else but also marks the flights that should no longer be considered. Whenever FindAnyFlight finds a possible route, it resets the traceback flag for that route. For example, if FindAnyFlight is looking for a flight from Denver to anywhere, it may find a flight from Denver to Houston. It then sets the flag for the Denver to Houston flight so it won't choose that flight again. Otherwise, the entire program could lock up in a loop and try the same flights repeatedly.

Both FindAnyFlight and FindMatch read through the data base, one record at a time, to locate a particular flight. In a more complex data base, this would take too long. Such routines are more likely to use a data-base index, perhaps one based on a B-tree, to determine quickly if a flight exists. I'll explore such indexing techniques in a future column.

Once FindFlight ends, by either finding a route or determining that none exists, the PrintAnswer routine is responsible for displaying the actual route. It does so by reading through the entire stack and printing the flights it finds. It also adds up the distances between cities and reports the total mileage.

The remainder of the routines provide support for the search. Push and Pop manipulate the stack. Each must check the condition of the stack to make sure there isn't an overflow or underflow. The Pop function returns a value of zero if an underflow has occurred. Push reports an error and halts the entire program if there's a stack overflow, since no other routine could then function properly.

All the other routines should be selfexplanatory. They are routines that could occur in any program: prompting for a yes/ no response, asking if the user wants to run the program again, etc. One thing to notice throughout the program is that fixed-length strings are used for the city names. If you have enabled tracing, this makes the trace reports a little messy but keeps the string comparisons simpler. The PrintAnswer routine, however, strips trailing blanks from each city name before printing them.

Adding Intelligence

Listing 1 isn't very smart. It always selects the first possible record it comes to during each search, regardless of how promising that flight looks. If you ask it to find a flight from New York to Los Angeles, for example, it finds neither the shortest route nor the route with the fewest plane changes—it finds the first possible answer it can find.

By changing the FindAnyFlight routine, you can modify Listing 1 so that it makes more intelligent choices as it moves through the data base.

Program Listing 2 shows one such change. Instead of selecting the first available flight from a city, the FindAnyFlight function in Listing 2 looks for the longest possible flight. This algorithm makes the assumption that a longer flight will take you closer to the desired

THE NEXT STEP

destination; therefore, you can get there in fewer steps. If you use the FindAnyFlight routine in Listing 2, you'll find that, with the sample data base, this assumption holds true.

Program Listing 3 is another version of FindAnyFlight that looks for the shortest possible flight from a given city. It is based on the assumption that we can find the shortest route from one city to another by constantly selecting the shortest flight at



each choice node. With the sample data base, it does indeed find the shortest flight from New York to Los Angeles.

Both Listing 2 and Listing 3 make assumptions about the data base in general. If we had a flight from New York to London in the data base and another from London to Chicago, Listing 2 would produce a ridiculous solution, finding a flight from New York to Los Angeles by way of London. On the other hand, if the data base included a number of short flights from New York to Boston, from Boston to Washington, D.C., from Washington, D.C. to Philadelphia, etc.—Listing 3 would generate an inefficient total path. Although the algorithms in Listings 2 and 3 know nothing about the nature of the data base, selecting one to use means that the programmer needs to have an idea about how the information is arranged. Some programs generate solutions by several different algorithms and then compare the results before presenting a solution to the user.

Perhaps you'd like to generate more than one solution. You can do this by removing one or more parts of the data base after every solution is generated. Program Listings 4 and 5 show two ways it could be done. The first leaves the traceback flags set on the solution path so none of the original flights can be used in a later solution. Listing 5 removes the final flight from the data base by erasing the name of the city of origin.

It's interesting to note that each modification of Listing 1 results in a different solution or set of solutions if the program is asked to find a flight from New York to Los Angeles. Even a data base as simple as this one contains many different possibilities, and a slight change in the program can cause a major change in the outcome. Also, the order of the information in the data base is often as important in finding an acceptable solution as the algorithm chosen.

These programs are only an introduction to the kinds of algorithms used in pathfinding and goal-finding AI programs. Schildt's book and several new ones provide additional insight into the problems and techniques of AI programming. You may not need to create a full-fledged expert system, but these techniques can often be used to solve otherwise difficult problems in more traditional programs.

Write Hardin Brothers at 280 N. Campus Ave., Upland, CA 91786. Enclose a stamped, self-addressed envelope for a reply. You can also contact Hardin on Compuserve's WESIG (PCS-117).

Program Listing 1. Simplest kind of path search finds sets of flights between any two cities if such sets exist.

Depth-first search program This program is designed specifically to search a knowledge base of air distances between cities Compiled with QuickBasic v. 4.0 ************** These routines initialize the database DECLARE SUB Setup () DECLARE SUB KeyInput () DECLARE SUB FileInput () DECLARE SUB FileInput () DECLARE FUNCTION GetFilename\$ () '++++++++++ ' These routines do the actual searching DECLARE FUNCTION FindAnyFlight% (origS) DECLARE SUB FindFlight (origS, destS) DECLARE FUNCTION FindMatch% (origS, destS) ' These routines handle the traceback stack DECLARE SUB Push (p%) DECLARE SUB Pop (p%) '+++++++++ ' Miscellaneous routines '+++++++++ DECLARE SUB ClearFlags () DECLARE SUB GetTarget () DECLARE SUB PrintAnswer () ********* 'Handy utility routines 'Hendy utility routines' 'Hendy utility Variable declarations: ******** DEFINT A-7 CONST false = Ø CONST true = NOT false CONST available = true CONST available = false CONST forever = true CONST forever = true CONST maxint = 32767 CONST maxsize = 1ØØ CONST trace = false 'These values don't change ' during the program. "const" declarations are 'available to all functions 'and subprograms in this 'module (the entire program) 'Maximum size of database 'Set to true watch the action DIM SHARED stack(Ø TO maxsize) COMMON SHARED stacktop 'Define the stack and stack pointer COMMON SHARED filenames DIM SHARED targetorig AS STRING * 20 DIM SHARED targetdest AS STRING * 20 COMMON SHARED defaults '+++++++ ' Each entry in the knowledge base has 4 parts: ' a city of origin, a city of destination, a distance, and a flag. '+++++++++ TYPE KBItem origin AS STRING * 20 destination AS STRING * 20

distance AS INTEGER flag AS INTEGER END TYPE DIM SHARED kb(1 TO maxsize) AS KBItem COMMON SHARED entries 'Number of entries in the 'knowledge base ******** ' Main Program Loop defaults = "KBASE.DAT" 'Default database file name DO Setup LOOP WHILE entries = Ø 'Initialize the database DO ClearFlags 'Make all routes available GetTarget 'Get user's origin & destination FindFlight (targetorig\$), (targetdest\$) 'Can we get there from here? PrintAnswer 'Let's find out LOOP WHILE Again\$ = "Y" 'Repeat if user is still curious CLS END FUNCTION Again\$ 't++++++++ ' Does user want to run program again? ++++++++++ CLS PRINT "Run program again? "; Again\$ = YesNo\$ END FUNCTION SUB ClearFlags STATIC +++ +++++ Clear all knowledge base flags and stack FOR 1p = 1 TO entries kb(1p).flag = available NEXT 1p stacktop = Ø END SUB SUB FileInput Read the database from a file +++++++++ entries = Ø filename\$ = GetFilename\$ OPEN filename\$ FOR INPUT AS 1 DO UNTIL EOF(1) IF entries >= maxsize THEN entries >= maxsize THEN PRINT "The database is full" Pause EXIT DO EXIT DO END IF entries = entries + 1 INPUT #1, kb(entries).originS INPUT #1, kb(entries).destinationS INPUT #1, kb(entries).distance LOOP CLOSE END SUB FUNCTION FindAnyFlight (orig\$) Look for a flight from OrigS to anywhere '++++++++ IF trace THEN Listing 1 continued

Listing 1 continued

PRINT "Looking for a flight from "; orig5; " to anywhere" WHILE INKEYS = "": MEND FOR 1p = 1 TO entries IF orig5 = kb(1p).originS AND kb(1p).flag = available THEN kb(1p).flag = unavailable FindAnyFlight = 1p END IF NEXT 1p FINDANyFlight = 8 END FMUCTION SUB FindFlight (orig5, dest5) '********* ' Find a flight path from Orig5 to Dest5 '********* ' Find a flight path from Orig5 to Dest5 '********* ' Find a flight path from Orig5 to Dest5 '********* ' Find a flight path from Orig5 to Dest5 '********** ' Find a flight path from Orig5 to Dest5 '********** ' Find a flight path from Orig5 to Meno END IF '********** P = FindMatch(orig5, dest5) IF trace THEN PRINT "Com't flight found" WHILE INKEYS = "": WEND ELSEIF trace THEN PRINT "Can't find a direct flight" WHILE INKEYS = "": WEND END IF IF p THEN Push p END IF 'MO direct flight so find a flight from Orig5 to anywhere '**********

p = FindAnyFlight(orig\$)

IF trace AND p THEN

Listing 1 continued

NEW PRINTERS ADDED! FIND YOURS BELOW. Good This Month	RIBE	ON SALE	EXA	CT REPLACEMENTS			
PRINTER MAKE, MODEL NUMBER Contact us If your printer is not listed. We have many more in stock. We can probably RELOAD your old cartridges.	RIBBON SIZE Inches by Yards	NEW CARTRIDGES From the various manufacturers or made in our own shop. Ready to use.	RELOADS You SEND your used CARTRIDGES to us. WE put OUR NEW INSERTS in them.	INSERTS EZ-LOAD1m DROP IN, NO WINDING! EXACT REPLACEMENTS made in our own shop. Cartridges NOT included.			
C ITOH Prowriter 1550-8510, NEC 8023-8025, APPLE DMP - IMAGEW	1/2 x18	\$4.00/1 \$3.95/6 \$3.90/12	\$3.90/1 \$3.85/6 12 or more	\$3.25/1 \$3.10/12 \$2.95/72			
IBM PROPRINTER (Standard Paper) (4201) IBM PROPRINTER XL (4202)	7/16 x 20 7/16 x 27	\$18/2 \$51/6 \$96/12 \$18/2 \$51/6 \$96/12	\$8/1 \$7 ea 2 or more \$8/1 \$7 ea 2 or more	\$18/3 \$66/12 \$360/72 \$18/3 \$66/12 \$360/72			
RADIO SHACK-TOSHIBA-COMMODORE-PANASONIC-RICOH Carbon Film - DWP 210, DIABLO HYTYPE II Black (1445) DW II, DWP 410-510, RICOH 1200-1300-1600 Black (1419) Blue, Brown Colors (1419) Fabric (Long Life), DWP 210, DIABLO HYTYPE II Black (1458) DW II, DWP 410-510, RICOH 1200-1300-1600 Black (1458) DW II, DWP 410-510, RICOH 1200-1300-1600 Black (1458) DMP - 100, LP VII, COMMODORE 1525, GORILLA BANANA (1424) DMP - 200, 120, 130 (430 INSERTS & RELOADS) (1483) DMP - 400 - 420, LP VI-VIII, PANASONIC KXP-130-1093 (1418) DMP - 500 (1482) DMP - 2100, TOSHIBA P1340-1350-1351-351 (1442) DMP - 2200, C ITOH 3500 (1233) LP III-V, CANON A 1200 (New Only) (1/2 x 5) (1414) (1414)	5/16 x 145 1/4 x 145 1/4 x 130 5/16 x 17 NOTE2LOAD 1/2 x 20 5/16 x 14 1/2 x 20 5/16 x 14 1/2 x 20 1/2 x 52 1/2 x 52 1/2 x 15	RS LP-I-II-IV, CENTRON \$18/3 \$60/12 \$342/72 \$18/3 \$60/12 \$342/72 \$21/3 \$72/12 \$414/72 \$18/2 \$51/6 \$96/12 \$18/2 \$51/6 \$96/12 \$20/2 \$57/6 \$108/12 \$4.00/1 \$3.95/6 \$3.90/12 \$22/2 \$63/6 \$120/12 \$4.00/1 \$3.95/6 \$3.90/12 \$3.00/11 \$3.95/6 \$3.90/12 \$3.00/1 \$3.95/6 \$3.90/12 \$3.00/1 \$3.95/6 \$3.90/12 \$3.00/1 \$3.95/6 \$3.90/12 \$4.00/1 \$3.95/6 \$3.90/12 \$3.00/1 \$3.95/6 \$3.90/12 \$4.00/1 \$3.95/6 \$3.90/12 \$3.00/1 \$3.95/6 \$3.90/12 \$4.00/1 \$3.95/6 \$3.00/12 \$4.00/1 \$3.95/6 \$3.00/12 \$4.00/1 \$3.95/6 \$3.00/12 \$	730-737-739-779 (ZIP PACK) \$5 ea 3-11 \$4 ea 12 or more \$5 ea 3-11 \$4 ea 12 or more \$6 ea 3-11 \$5 ea 12 or more \$8/1 \$7 ea 2 or more \$8/1 \$7 ea 2 or more \$8/1 \$7 ea 2 or more \$3.90/1 \$3.85/6 12 or more \$3.90/1 \$3.90/1 \$3.85/6 12 or more \$3.90/1 \$	\$12/3 \$45/12 \$252/72 \$24/6 \$42/12 \$234/72 \$2.85/1 \$2.65/12 \$2.45/72 \$30/6 \$54/12 \$234/72 \$21/3 \$78/12 \$432/72 \$15/3 \$78/12 \$432/72 \$15/3 \$54/12 \$432/72 \$3.25/1 \$3.10/12 \$2.95/72 \$3.25/1 \$3.10/12 \$2.95/72 \$3.25/1 \$3.10/12 \$2.95/72 \$3.03 \$ 57/6 \$108/12 \$3.25/1 \$3.10/12 \$2.95/72 \$3.25/1 \$3.10/12 \$2.95/72 \$3.25/1 \$3.10/12 \$2.95/72			
STAR MICRONICS RADIX 10 STAR MICRONICS RADIX 15	1/2 x 55 1/2 x 25	\$18/2 \$ 51/6 \$ 96/12 \$19/2 \$ 54/6 \$102/12	\$7/1 \$6 ea 2 or more \$8/1 \$7 ea 2 or more	\$15/3 \$54/12 \$288/72 \$18/3 \$66/12 \$360/72			
EPSON LQ 1000 MX-FX-RX 70-80-85, LX 80-90 (5/16 x 7) MX-FX-RX 100-185-286, LQ 800 (1/2 x 18) LQ 1500 (1/2 x 14) EPSON LQ 2500 (INSERTS & RELOADS ONLY) DX 20-35 Carbon Film (Multistrike), OLIVETTI ET-121-221	1/2 x 18 1/2 x 20 1/2 x 30 1/2 x 15 5/16 x 290	\$22/2 \$ 63/6 \$120/12 \$14/2 \$ 36/6 \$ 66/12 \$18/2 \$ 51/6 \$ 96/12 \$21/3 \$72/12 \$414/72	\$8/1 \$7 ea 2 or more \$7/1 \$6 ea 2 or more \$8/1 \$7 ea 2 or more \$7/1 \$6 ea 2 or more \$7/1 \$6 ea 2 or more	\$18/3 \$66/12 \$360/72 \$15/3 \$54/12 \$288/72 \$3.25/1 \$3.05/12 \$2.85/72 \$4.25/1 \$4.05/12 \$3.85/72			
NEC Spinwriter-Carbon Film - 2000-3500 (Reloads BCCOMPCO Only) - 5500-7700 (Can Reload Most Types) PC PR 103 / 105A Pinwriter P1-P2-P6, P-5 (1/2 x 14) P3-P7	5/16 x 145 NOT EZ LOAD 1/2 x 13 1/2 x 20 1/2 x 27	\$18/3 \$60/12 \$342/72 \$18/3 \$60/12 \$342/72 \$25/2 \$ 69/6 \$126/12 \$30/2 \$ 84/6 \$156/12	\$5 ea 3-11 \$4 ea 12 or more \$5 ea 3-11 \$4 ea 12 or more \$7/1 \$6 ea 2 or more \$7/1 \$6 ea 2 or more \$8/1 \$7 ea 2 or more	\$24/6 \$42/12 \$234/72 \$24/6 \$42/12 \$234/72 \$3.25/1 \$4.05/12 \$3.85/72 \$4.25/1 \$4.05/12 \$3.85/72 \$18/3 \$66/12 \$360/72			
COMREX 420 Fabric (INSERTS & RELOADS ONLY) DX-15, II BROTHER HR-15-25-35 Fabric Carbon Film (Multistrike)	5/16 x 52 5/16 x 17 5/16 x 82	\$15/2 \$ 42/6 \$ 78/12 \$18/3 \$60/12 \$342/72	\$10/1 \$9 ea 2 or more	\$30/3 \$57/6 \$108/12			
OKIDATA Pacemark 2350-2410 Black Microline 293-94 Microline 182-183-192-193 292 (7/8 x 16) ML-80-82-83-92-93 (Call for ML-84 Prices)	1/2 x 100 7/8 x 28 Inker Loop 1/2 x 16	\$20 EACH \$30/2 \$ 84/6 \$156/12 \$20/2 \$ 57/6 \$108/12 \$21/6 \$36/12 \$198/72	\$20/1 \$18ea 2 or more SEND CHECK, MONEY	MPCO			
MANNESMAN-TALLEY MT-160, RITEMAN INFORUNNER (Inker Loop) MT-180-290 RITEMAN 15 -SPIRIT 80 (SP80) COMMODORE 1526 (Multistrike)	9mm x 11 9mm x 13 1/4 x 7 1/2 x 35	\$19/2 \$54/6 \$102/12 \$20/2 \$57/6 \$108/12 \$22/2 \$63/6 \$120/12 \$16/2 \$45/6 \$84/12	800 South Summersville, MO 65 WE PAY UPS GROUND SHIP PLEASE INCLUDE STREET FOREIGN ADD 1	571 • (417) 932-4196 PING on PREPAID ORDERS ODDRESS for UPS DELIVERY			
PANASONIC KXP-1080-1090-1091-1092-1592-1595	Inker Loop	\$16/2 \$ 45/6 \$ 84/12	MISSOURI RESIDENTS				

Circle 152 on Reader Service card.



THE NEXT STEP Listing 1 continued LINE INPUT files files = Strips(files) IF files = "THEN files = defaults END IF GetFilenames = files END FUNCTION SUB GetTarget Get Target Origin and Destination Cities CLS UU PRINT "Find flight from ==> "; LINE IMPUT targetorig\$ targetorig\$ = Strip\$(targetorig\$) LOOP WHILE targetorig\$ = SPACE\$(20) D0 _____ LINE INPUT targetdest\$ targetdest\$ = Strip\$(targetdest\$) LOOP WHILE targetdest\$ = SPACE\$(20) FND SUB SUB KeyInput ' Get database from the user ' Get database from the user ' Save it in a file 'f the user wishes PRINT "Enter up to"; maxsize; "sets of data. Press <Enter> as origin city" PRINT "to signal the end of the data list" PRINT DO 1F entries >= maxsize THEN PRINT "The database is full" Pause EXIT DO END IF PRINT "Origin city =>> "; LINE INPUT origins origins = Strips(origins) IF origins = " IHEN EXIT DO entries = entries + 1 kb(entries).origins = origins DO ==> "; DO PRINT "Destination city ==> "; LINE INPUT destinationS destinationS = StripS(destinationS) kb(entries).destinationS = destinationS LOOP WHILE destinationS = "" DO PRINT "Distance =>>"; LINE INPUT distanceS kb(entries).distance = VAL(distanceS) LOOP WHILE kb(entries).distance = Ø PRINT LOOP WHILE forever IF entries > Ø THEN PRINT PRINT "Save the database in a file "; IF veskos = "Y" THEN filenames = Getfilenames OPEN filenames FOR OUTPUT AS 1 OPEN filenames FOR OUTPUT AS 1 Figure 1 De entries WRITE #1, kb(lp).originS, kb(lp).destinationS, kb(lp).distance WRITE #1, kb(lp).originS, kb(lp).destinationS, kb(lp).distance CLOSE 1 END IF END IF END SUR SUB Pause Wait for user to read the screen +++++++ LOCATE 25, 27 PRINT "Press any key to continue"; WHILE INKEYS <> "": WEND WHILE INKEYS = "": WEND END SUB ++++++++ SUB Pop (p) Retrieve a database entry from the traceback stack IF stacktop <= Ø THEN ELSE Ø stacktop = stacktop - 1 p = stack(stacktop) IF trace THEN PRINT "Popping ": kb(p).origin\$; ", "; kb(p).destination\$ WHILE INKEYS = "": WEND LTE END IF END IF SUB PrintAnswer distance = Ø fOR p = Ø TO stacktop - 1 PRINT RRIMS(k0(stack(p)).originS); " to "; distance = distance + kb(stack(p)).distance IF distance > Ø THEN ppsword = Ø THEN ppsword = Ø THEN ppsword = Ø THEN distance > Ø THEN PRINT targetdests PRINT targetdests PRINT distance; "miles" FI SE Listing 1 continued

End

Listing 1 continued PRINT "No path exists from "; RTRIMS(targetorigS); PRINT " to "; RTRIMS(targetdestS) END IF Pauce Pause END SUB SUB Push (p) Save a database entry on the traceback stack stacktop >= maxsize THEN PRINT "Stack overflow -- program halting" IF ELSE SE stack(stacktop) = p stacktop = stacktop + 1 IF trace THEN PRINT "Pushing "; kb(p).originS; ", "; kb(p).destinationS END IF END IF END SUR SUB Setup Heau Life entries = Ø 'Clear the database CLS PRINT "Input the database from keyboard or file (k/f) ==> "; DO DO chS = UCASES(INPUTS(1)) LOOP UNTIL INSTR("KF", chS) PRINT chS SELECT CASE chS CASE "K" KeyIpput CASE "F" FileInput END SELECT END SUB FUNCTION Strins (ss) FUNCTION YesNos /*********
/ Prompt and wait for a y/n response
/********
PRINT "(y/n) ==> "; DO chs = UCASES(INPUTS(1)) LOOP UNTIL INSTR("YN", chS) PRINT chS YesNos = chS END FUNCTION Program Listing 2. The FindAnyFlight function looks for the longest possible flight. FUNCTION FindAnyFlight (origS) Alternate FindAnyFlight function.
 Alternate FindAnyFlight function.
 This routine looks for the longest flight leaving a city,
 assuming that longer flights will take us closer to our destination
 and therefore lead to a solution sooner.

IF trace THEN PRINT "Looking for a flight from "; orig\$; " to WHI!E INKEY\$ = ""; WEND END IF maxdist = Ø
maxpos = false
FOR lp = 1 TO entries
IF orig\$ = kb(lp).origin\$ AND kb(lp).flag = available THEN
IF kb(lp).distance > maxdist THEN
maxdist = kb(lp).distance
maxpos = lp
for te NEXT lp FindAnyFlight = maxpos IF maxpos IHEN kb(maxpos).flag = unavailable END IF End

End

Program Listing 3. Alternate FindAnyFlight subroutine seeks shortest possible route between cities.

```
FUNCTION FindAnyFlight (origS)
  Second alternate FindAnyFlight function.
This routine looks for the shortest flight leaving a city,
assuming that selecting shorter flights will lead to a
solution with a shorter total distance
                 "IF trace THEN
PRINT "Looking for a flight from "; origS; " to anywhere"
WHILE INKEYS = "": WEND
END IF
```

```
Listing 3 continued
                 leastdist = maxint
leastpos = false
FOR lp = 1 TO entries
IF orig5 = kb(lp).originS AND kb(lp).flag = available THEN
IF kb(lp).distance < leastdist THEN
leastdist = kb(lp).distance
leastpos = lp
END IF
FND IF
FND IF</pre>
        END IF
END IF
NEXT 1p
FindAnyFlight = leastpos
IF leastpos THEN
kb(leastpos).flag = µnavailable
END IF
END FUNCTION
```

Program Listing 4. To generate more than one solution, remove one or more parts of the data base after every solution is generated. This approach omits previously tried routes.

```
Changes to search for more than one solution:

1. Change the main program loop as shown below

2. Add the function Another shown below

3. Remove the call to Pause at the end of the PrintAnswer routine
      *********
      ' Main Program Loop
     defaults = "KBASE.DAT"
                                                                       'Default database file name
     DO
     Setup
LOOP WHILE entries = Ø
                                                                       'Initialize the database
     DO
          ClearFlags
GetTarget
DO
                                                                        'Make all routes available
'Get user's origin & destination
          DO

FindFlight (targetorig$), (targetdest$)'Can we get there from here?

PrintAnswer 'Let's find out

LOOP WHILE Another

PWHILE Again$ = "Y" 'Repeat if user is still curious
     LOOP
CLS
END
     FUNCTION Another
          NLIUM ANOTHER
PRINT
PRINT "Press <Space> for another route, any other key to end"
PRINT
     PRINI
Another = (INPUTS(1) = "")
stacktop = Ø
END FUNCTION
                                                                      'Reset the stack
                                                                                                                                   End
Program Listing 5. This approach allows multiple solutions by deleting the
city of origin.
          A second way to generate multiple solutions:

1. Change the main loop as shown below

2. Change Function Another as shown below

3. Be sure the Pause is removed from the end of PrintAnswer
     *********
          Main Program Loop
      ********
     defaults = "KBASE.DAT"
                                                                             'Default database file name
     DO
                  DO
   ClearFlags 'Make all routes available
GetTarget 'Get user's origin & destination
FindFlight (targetorig$), (targetdest$)'Get there from here?
LOOP WHILE Another
LOOP WHILE Again$ = "Y" 'Repeat if
END
                  Setup
LOOP WHILE entries = Ø
DO
     FUNCTION Another
PRINT
PRINT "Press <Space> for another route, any other key to end"
PRINT
          PRINT
Another = (INPUTS(1) = " ")
IF stacktop THEN
p = stack(stacktop-1)
kb(p).originS = ""
                                                               'Erase last flight of last solution
          END IF
    stacktop = Ø
END FUNCTION
                                                                'Reset the stack
                                                                                                                                    End
```



NEW LOW PRICE! Only 50¢ per word. Ads must be received by the 20th of the month 3 months prior to publication. Send your ad today! Ads cannot be accepted without full payment. Please make check payale to 80 Micro and mail to: 80 Micro Cassifieds, 80 Elm Street, Peterborough, NH 03458. Attn: Classified manager.

SOFTWARE

Test Writing Package, all types. For IBM compatibles. Satisfaction guaranteed. Thirty day return privilege. Cost \$49.00, single station, \$99.00, site license. Bob King, 105 Elizabeth Lane, Dillon, SC 29536. 1-800-774-9307, 1-800-449-5007.

IBM Shareware! \$1.95 per disk. Send for free catalog. PS Enterprise, PO Box 4932, Lake Charles, Louisiana 70606.

Finally, the ideal label program for all users. Prints labels sorted by name, zip code, or record number on one, two or three across label sheets. Prints Xref list. Even prints multiple labels per addressee. \$24.95 pp. Family Tree tware, 6418 ambassador Drive, Tampa, FL 33615 (Specify type computer).

Tandy PC#7 Pipeline, Design Program Tandy PC#7 Pipeline, Design Program prints to screen or printer. Details \$1.00, Send SASE. Basic listing \$3.95, Encoded cassette tape with bonus game program \$5.95, George Chaney, 255 N Cielo, Suite 657, Palm Springs, CA 92262.

Bible Concordance 25 disks \$50.00 or K.J.V. Bible 16 disks \$40.00, both \$75.00. ASCII Text Files comes with program, Utilities \$3.00 for S/H over 500 bible disks, two stamps for catalog. Demo \$3.00. PH# 208-337-4766. BibleSoft Co., Box 308 Dept-T, Greenleaf, Idaho 83626

Tandy Software-Limited Quantities-Priced to sell at 60-90% off Radio Shack list prices! Software available for ALL Tandy and TRS-80 Computers. Send \$1.00 & SASE for list. King Micro, Box 72189, Co-lumbus OH, 43207

Public Domain, Shareware. Model Four and MS-DOS Software for only \$1.00! Send \$1.00 for catalog(s), SC Software, Box 1226, Taylors, SC 29687

Public Domain Software for IBM compat-Ibles Send \$2.00 (refundable with purchas for Directory Disk set. R.A. Higgins, 307 Park, Clinton, TN 37716

IBM Compatible Public Domain Software \$1.00 per disk. Send for free catalog or \$3.00 for catalog on disk. RFR Enterpris Suite 313, 50 Burnstead Rd., Monson, MA 01057

Wonder Lotto for IBM compatible, \$24,95 postpaid. Use with Pick 3/6 for All States! Scientifically analyzes past numbers ... gives most probable next number! Also used for matching. Not a toy-easy to use! Gamester Software 9 Southmoor Circle, Kettering, Ohio 45429. Cash/Check/Visa/MC (RUSH credit card orders 1-6 pm (513) 299-2558 Monday-Friday).

Programs for Home, Business or Fun. Models 1, 3 and 4. Elite Enterprises, PO Box 4382, Springfield, IL 62708.

\$\$ LOTTO USA \$\$ Pick the winning num-

bers in all states that have LOTTO games. Easy to run menu. Lottery games for daily picks, LOTTO 40, 48 etc. Diskette only C-64 or IBM. Allow 3-4 weeks for delivery. Send \$19.95 + \$3.50 S/H. New York residents add tax. To: QUEENS SOFTWARE, PO Box 7297, Grand Central station N.Y., N.Y. 10163-6028

\$\$\$WIN with Thoroughbred/Harness, Grey hound Handicapping Software \$52.95. Foot-ball, Baseball, Basketball Handicapping Software. . \$52.95 each. Software Ex-change, PO Box 5382-M, W. Bloomfield, MI 48033. Free information. (313) 626-7208. VISA/MC. Orders:1-800-527-9467.

Model 4 Software Don't pay top dollar for application software and utilities. We have the software you need at prices you won't believe (nothing over \$15.00.) Free details. SAF Industries, 200 E. Washington; Grove City, PA 16127-1934

Readability Analyst. How to clear is your writing? Find out with Prose, the Readability Analyst. Prose is the Ultimate readability program for any computer; micro, mini, or main frame. Prose estimates the grade level of your writing, using 11 different readability formulas including the fog Index, Flesch Reading Ease Score, Dale-Chall Index, and the DRP Index. Prose lets you check the readability of all or part of a document, and displays the text being analyzed on screen. Prose works with ASCII files, and files from Word Perfect (TM), WordStar (TM), WordStar 2000 (TM), PC-Write (TM), and MicroSoft Word (TM). Prose is lightning fast, easy to use, unprotected, and features a Lotus (TM) style interface with pop-up windows. It comes with a detailed user manual that includes a complete overview of readability techniques. Prose will make you a better writer! To order, send \$79.95 to Micro-Brothers, PO Box 339, Lafayette, CO 80026.

Games! Entertainment Software! We have quality software chosen specially for your IBM home computer for just \$4.00/disk. New games additions for this month include a collection of great casino games including DRAW POKER, BACCARAT, ROULETTE and BLACKJACK. Play ZAXXON and fly your spacefighter on attack runs on alien bases. And THE KINGDOM OF KROZ is an action packed arcade/adventure game. For entertainment, BONZOWARE is an adult game package of trivia and poker. WORLD displays any area of the globe on your dis-play. PIANOMAN turns your PC into a player plano. And THE LOTTO BUSTER may improve your odds at winning the lottery. We also have education, utilities, home applications and more. 48 HR. SERVICE. MONEY BACK GUARANTEE. Send for FREE detailed catalog. The PC Arcade, 276-M Morehouse Rd., Easton CT 06612.

Budget/Plus Highspeed Budget Management System. Friendly program brings you one step closer to a balanced budget. Free user support. For free information write: Elran Software Systems, PO Box 201166, San Antonio, TX 78220

Free IBM Software for trying award-winnig education programs. Geography, Math, Science, Spelling, Vocabulary, etc. for catalog write: Quaker Enterprises, PO Box 133, Leetsdale, PA 15056. DE

Disk Service Manual (\$20), Computer phreaking (\$15), Cryptanalysis techniques (\$15), Absolute computer secutity (\$15), In-tegrated software (\$15). Catalog \$1 (100 Computer/Electronic Manuals/Software). Consumertronics, 2011 Cresent, Alamogordo, NM 88310. (505) 434-0234

Insure Your Computer. Safeware provides full replacement of hardware, media, and purchased software. As little as \$39 a year provides comprehensive coverage. With blanket coverage, no lists of equipment are needed. One phone call does it all! Call 8am to 10pm ET (Sat 9 to 5). SAFEWARE, The Insurance Agency Inc., 2929 N. High St./PO Box 02211 Columbus, OH 43202 800-848-3469 (Nat); 614-262-0559 (OH)

TRS-80 Software, Models 1/3/4/4P/4D, Send \$2 for listing: Practical Programs, 1104 Aspen Drive, Toms River, NJ 08753.

Computer Software Color computer programs. Only 50 cents each! Write for our free catalog containing over 600 programs. CoCo Programs, PO Box 1256, Holland, MI 49422

BEST OF MODEL III 15 exceptional utilities and applications from the pages of 80 MICRO. Only \$21.45. Send payment with order to: The 80 MICRO DISK SERIES 80 Elm St., Peterborough, NH 03458. Or call toll free 1-800-258-5473

STARTER PAK 1000 13 exciting and useful programs to get you up and running on your model 1000. Send payment with order to: The 80 MICRO DISK SERIES 80 Eim St., eterborough, NH 03458.Or call toll free 1-800-258-5473

Public Domain Software, Model 3 and 4, computer programs at affordable prices. Free catalog disks. The JaRick Co., PO Box 22708, Robbinsdale, MN 55422. DE 88

Games for IBM compatibles. Public domain, \$4/disk. Buy 3, get one free. Send large SASE with 2 stamps for catalog. KNA Sales, 16 Emerson Rd., Northboro, MA 01532. MA

Federal Tax Program. Fifth year, revised for 1987 law changes. TEN most used sched-ules. MS/PCDOS, TRS-80 III/4, Color Computer. \$47.99. Try-O-Byte, Dept. 80, 1008 Alton Circle, Florence, SC 29501. 803-662-9500, MA

Get the attention you deserve. For only 50 cents per word, your ad will will be seen by over 100,000 dedicated TRS-80/Tandy mi-crocomputer users. Ads must be received by the 20th of the month 3 months prior to publication. (For example, ads received by No-vember 20th will appear in the February issue.) Send your ad today!

send	your	ad	toda

City	State	Zip
Telephone (days)		
Category		
		(3words)
		(6)
	((9)
		(12)
((15)
		(18)
		(24)
	rds × 50¢/word = be accepted without fur s payable to 80 Micro a 80 Micro Classifieds 80 Elm Street Peterborough, NH 03458 Attn: Classified Manager	ll payment. Ind mail to:

PUBLICATIONS

TRS-80 Support Computer News 80. Support for Model I, II, III, 4/4P and 4D. Monthly Newsletter (\$18) per year. One month sample (\$2). C N Publishing Co., PO Box 680, Casper, WY 82602, 307-265-6483.

IBM Public Domain— Send two stamps for free catalog. Our disks have Games/Word Processors/Data Base/Spread Sheets/ Graphics/Inventory Control/Budget/Checking/Artificial Intellengence/And Much More. For home or business. All programs on DD/ DS high quality disks, only \$3.00 per disk. Hundreds to choose from. ECHO Disk Copy, Dept. 80, PO Box 50132, Mobile, AL 36605.

Radio Shack, Tandy Owners! Find the computer equipment Tandy no longer sells. Pacific Computer Exchange buys and sells used Tandy TRS-DOS, MS-DOS, and Xenix computers and peripherals. We sell everything from Model 3's to Tandy 6000's and all the printers and hard disks to go with them. If we don't have it in stock, we will do our best to find it for you. We have the largest database of used Tandy equipment to draw from. All equipment comes with warranty. Pacific Computer Exchange: The ONE source for used Tandy equipment. Call 503-236-2949. 1031 SE Mill, Suite B, Portland, OR 97214. DE

Free IBM Software Catalog. Powerful, quality software of all types, edited and menudriven to run with A>GO at the prompt. From \$3.75 a disk. Ask for the PACKAGE DEAL: Games #1, Edit, Oubecalc, PC-File +, Omodem. 6 disks for \$20.00. 3.5 and 5.2 inch formats. Interface Software & Systems, D, Box 329, Cookstown, Ontario, Canada LOL 1L0. Call 705-435-6972. AP

Disk Service Manual. (\$20), Computer Phreaking (\$15), Cryptanalysis Techniques (\$15), Absolute Computer Security (\$15), Integrated Software (\$10). Catalog \$1 (40 + Publications/Software). Consumertronics, 2011 Crescent, Alamogordo, NM 88310. Tandy 1000 programs/Newsletter. Send for information. Soda Pop Software, PO Box 653, Kenosha, WI 53141.

HARDWARE

Nationserv. Online information Network, 3960 Covert Ave., Evansville, IN 47715, (812) 477-5343.

FOR SALE

Modem Owners—Order software, hardware, supplies, on-line at discount prices. Faulkner Supply, 919-383-4905, MY

COMMUNICATIONS

Free Adventure Game Hints!! IBM & Comp., Please state game and puzzle problem. For that little nudge, send S.A.S.E. to: A.C.T.S. P.O. BOX 32, Williamston, MI 48895

SERVICES

MODEM PARTY LINE! 1-818-842-3322

Personal Computer Owners Can Earn \$1000 to \$5000 monthly offering simple services performed by their computer. Work at home in spare time. Free list of 100 best services to offer. A.I.M.M.K., Box 60369, San Diego, CA 92106

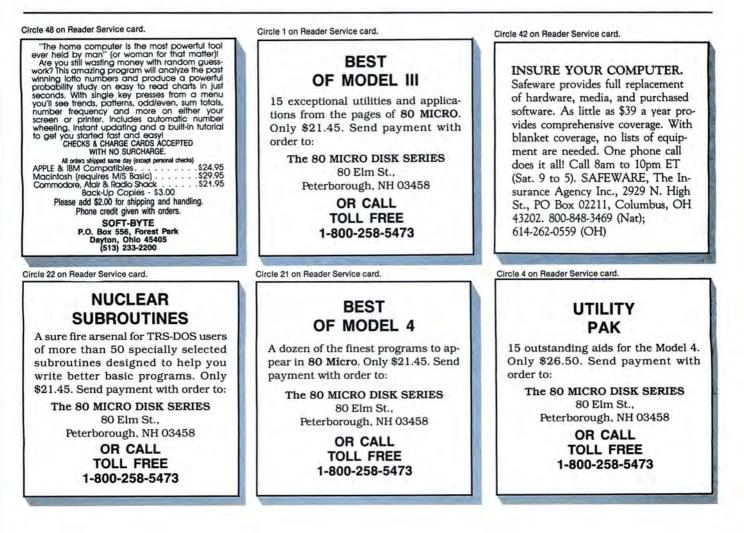
Where DId It Go? With our "Ultimate Finance" system managing your personal or business money, you would know. User defined categories and analysis bring order to your finances and unlock hidden resources. \$27.95 for package. Post paid. Only on Commodore 64/128. Prism Information Services, PO Box 295, Sterling, MA 01564 AP

Media Conversion for Tandy Models to over 1000 systems including Magtape, Micro Computers, Mini Computers, Word Processors and Typesetters. Pivar Computing Services, Inc., 165 Arlington Hgts. Rd., Number 80, Buffalo Grove, IL 60089. 312-459-6010.



HOW TO PLACE YOUR AD IN THE MICRO SOURCE

Carefully type your message, or send camera-ready copy. Logos welcome. Each $\frac{1}{2}$ th page ad is 13.5 picas square (2 $\frac{1}{4}$ "). Include your complete return address and phone number. Rates are \$300 1x, \$275 3x, \$250 6x, and \$225 12x. Send copy, rate indication, and complete payment in check or money order, made out to Micro Source, to: 80 Micro, 80 Elm Street, Peterborough, NH 03458. c/o Micro Source Manager. Materials due the 15th of each month, 3 months prior to cover date. (Example: material received May 15 will appear in the August issue.) Ads received after the deadline will appear in the next scheduled issue. No ad will be published unless accompanied by full payment. There are no agency discounts available.



INPUT

Let's All Vote

Votes From the Raspberry Patch

■ I did not understand the invective Eric Maloney used to describe the Tandy market—in his last editorial, he said it consists of misfits and rednecks (see "Farewells," December 1987, p. 9). Whom does he include in this group? I consider myself neither a misfit nor a redneck.

Maloney has a right to his opinion, but he should justify his opinion with a few qualifying statements.—Edward J. Ganley, Melfa, VA

■ In the December 1987 issue, Peter Hutchinson calls Eric Maloney a "first-rate curmudgeon" (see "Changing of the Guard," p. 109). I agree wholeheartedly—but I don't consider it a compliment.

Maloney said he'll miss Tandy Corp. like he'll miss his last migraine. I feel the same way about his disparaging remarks, belligerent attitude, and propensity to quote an expert (himself).


Many owners of Tandy products realize better ones exist, but they also feel they have a good product at a generally reasonable price. Don't just badmouth those items—teach us about them.

With Maloney's departure, I may consider renewing my subscription.—Lowry Riggins, Monroe, LA

■ As a longtime subscriber to 80 Micro and an owner of Models I, III, 4, and a Tandy 1000 SX, I've fought the battle of Tandy along with your staff and other computerists. We all agree that often the people selling computers don't know enough to help solve our problems, but I've also dealt with Tandy's competitors; I can't say they were much better.

In spite of all this, I stick with Tandy because it answers my questions, solves my problems, and gives me more value for my money than the competition. What sends me into orbit is how Wayne Green used to tell Tandy how to run its business; now we get Maloney lipping off in his Side Tracks column. I suppose they both made a good living all these years because of Tandy. Maloney reminds me of a spoiled kid who has to have the game played his way, or he'll go home.—Larry R. Moore, Mount Vernon, IA

Send your correspondence to Input, 80 Micro, 80 Elm St., Peterborough, NH 03458. We reserve the right to edit letters.



■ Eric Maloney's constant destructive criticism of Tandy is nauseating. I've agreed with some of his points, but most seem unfounded. Not everyone has had his bad experiences.

Maloney is a good writer, and he exudes an authoritative and knowledgeable style. But he should be wary of how his readers will interpret his editorials. Many of them accept his writing as law.

I've been a Tandy customer for five years and have never found a reason to complain about the service I got from the people at its computer centers. If I had a problem with hardware, they fixed or replaced it. If I had a problem with software, they taught me how to run it correctly or gave me a new copy.

If Maloney knows so much about how a company should market its products, run its manufacturing plants, price its products, and handle its customers, why isn't he the president of a Fortune 500 company? Why doesn't he become president of our great nation and solve the country's economic problems?—*Rick Perry, El Sobrante, CA*

A Vote for Eric

■ I would like to commend Eric Maloney for his editorial guts in writing his "Farewells" column. He said what seemed to bother him in a most direct manner.

Unfortunately for Model 4/4P owners, what Maloney said about Tandy was true. Tandy never intended to fully support the Model 4 line for any length of time. Otherwise, it would have reduced the price of the 4 and factory-installed a high-resolution board, color, and considerably more RAM. Tandy seemed to purposely keep the price high enough to inhibit further sales of the 4 and thereby phase it out completely. We all know the 4 is a "dead duck," and many of us are now looking to upgrade to MS-DOS.—Fred Mass, Gamerville, NY

A Vote for Misosys

■ In response to the fireworks between David Williams and Roy Soltoff of Misosys Inc. (see "At Sixes and Sevens with ED/ ASM," December 1987, p. 110), I side with Soltoff. In reply to Soltoff's comment that reviewers should call software publishers and report their response when something is wrong with a product, Williams said he was tired of serving as a quality-control department for software developers.

But I want to know how a business responds to its customers, reviewers or not. I've bought almost \$3,000 worth of hardware and software in eight months. For my company, the sum is quite a bit higher.

I also want tutorials, even when they discuss what is supposedly fundamental knowledge for a data processing manager such as myself. Too much information exists for one person to keep track of, and there isn't a master reference to all the other references. Believe it or not, even professionals use tutorials. Tutorials also sprout legs.

If a company makes the effort to include a tutorial, they must be trying to produce a quality product. Successful products deliver, despite the level of the user's computer illiteracy.

Know what else? I prefer a line editor. That's because I usually correct one line at a time. It's easier to read and correct the target line when it's away from the rest of the text, even if by only one blank line.— David L. Kuzminski, Petersburg, VA

Missing One

■ In "Save Pictures to Disk," (Feedback Loop, January 1988, p. 13), the number for screen modes 1 and 2 should be 16384, not 6384. I apologize for the inconvenience.—Beverly Woodbury


80 Micro's BBS is open 24 hours a day. It offers programs you can download, special-interest groups, and a classified section. You can reach the board at 603-924-6985; UART settings are 300/ 1,200 baud, 8-bit words, 1 stop bit, no parity.



Feel like a Fat Cat online with GEnie.™

66 GEnie changed my mind about what an online service can do for me! I always knew that GEnie offered enough Special Interest Groups to last me through all nine lives, with thousands of software files, dynamic bulletin boards, lively discussions and "tips" from the experts. But now I'm lapping up valuable information with services like Comp-u-store OnLine® shopping service, USA Today Decisionlines, American Express® ADVANCE and access to Dow Jones News/ Retrieval[®] And with GEnie's LiveWire[™] CB Simulator and GE Mail[™] I stay in touch with others who share my interests. I'm a regular guy who feels like a fat cat-making new friends and more informed decisions with GEnie. A. P. Critter

You don't need to be on the fence about which service to choose, because only GEnie offers you so much online, for less."



**Get 2 Free Hours with Sign-Up.

Just \$5 per hour. Get online today!

1. Have your major credit card or checking account number ready. 2. Set your modem for local echo (half duplex)-300 or 1200 baud. 3. Dial 1-800-638-8369. When connected, enter HHH 4. At the U#= prompt enter XJM11814,GEnie then RETURN.

Need help or more information? No modem vet? We can help. In U.S. or Canada call 1-800-638-9636 or write GEnie, 401 N. Washington St., Rockville, MD 20850.



We bring good things to life.

*Basic rates and services in effect 9/87 apply in U.S. only. *Non-prime time rates apply Mon-Fri. 6 PM-8 AM local time and all day Sat, Sun, and nat, holidays. Subject to service availability. Some services offered on GEnie may include additional charges. *\$10 credit applies. © 1987 Ceneral Electric Company, U.S.A.

How to tell the difference between DESQview[®]2.0 and any other environment.

electing DESQview, the environment of choice, can give you the productivity and power you crave, without the loss of your old programs and hardware. If you like your existing programs, want to use them together, transfer data between them. print, sort, communicate with or processin-background, yet still have the need to keep in place your favorite PC(8088, 8086, 80286 or 80386), DESQview is the "proven true" multitasking, multiwindowing environ-



One picture is worth a thousand promises.

ment for you. Best of all, DESQview 2.0 is here now, with all the money saving, time saving, and productivity features that others can only promise for the alltoo-distant future.

And with DESQview's new graphics enhancements for Hercules, CGA, EGA, and VGA, Version 2.0 still offers the same award winning and pioneering features for programs that earned DESQview its leadership, only now you can also run desktop publishing programs, CAD programs, even GEM-™ Topview-™ and Microsoft Windows-™ specific programs. In some cases you'll add as little as 10-40K to your system overhead. Now you can have multi-tasking, multi-windowing, break the 640K habit too and still get an auto dialer, macros, menus for DOS and, for advanced users, a new complete application programmer's interface capability. No wonder that over the years, and especially in

recent months, DESQview, and now DESQview 2.0 have earned extravagant praise from some of the most respected magazines in the industry. "Product of the Year" by readers

vote in InfoWorld.

"Best PC Environment" by popular vote at Comdex Fall in PC Tech Journal's "System Builder" Contest.

"-I wouldn't want to run an IBM



	"Windows, prom-
	ises, but DESQview
Quino ?	delivers'-MICRO-
<u>(a. 17</u>	TIMES, Birell Walsh.

or compatible

computer without

DESQview"-Info-

World, Michael Miller.

windowing environ-

Week, Marvin Bryan.

ments" ... "will run almost anything"-PC

"A colossus among

No other environment has consistently pioneered features, openness, and productivity. See for yourself. Send in the coupon. The possibilities are endless with DESQview 2.0.

Attention Programmers: For more information about Quarterdeck's API, and future 386 program extensions, call us today.

SYSTEM REQUIREMENTS IBM Personal Computer and 100% compatibles (with 8086, 8088, 80286 or 80386 processors) with monochrome or color display; IBM Personal System/2 Memory; 640K recommended; for DESQview itself 0-145K Expanded Memory (Optional): expanded memory boards compatible with the Intel AboveBoard; enhanced expanded memory boards compatible with the AST RAMpage Disk: Two diskette drives or one diskette drive and a hard disk Graphics Card (Optional): Hercules, IBM Color/Graphics (CGA), IBM Enhanced Graphics (EGA), IBM Personal System/2 Advanced Graphics (CGA), IBM Enhanced Graphics (EGA), IBM Personal System/2 Advanced Graphics (CGA), IBM Enhanced Graphics (EGA), IBM Personal System: PC-DOS 2.0-3.3; MS-DOS2.0-3.2 Software: Most PC-DOS and MS-DOS application programs; programs specific to TopView 1.1, GEM 1.1 and Microsoft Windows 1.03 Media: DESQview 2.0 is available on either 5¼" or 3½" floppy diskettes

			DESQview 2.0				\$129.95			5	\$			
Shipping & Handling USA Outside USA								5.00 0.00		\$	\$			
Sales Tax (CA residents) 6.5%								1	\$					
Payment:	∕isa □N	IC 🗆	AMEX		heck			mon	unt	\$				
Credit Card: Va	lid Since		/		E	Expi	ration	·	_					
Card Number:														
Credit Card Name				_		_					_	_	_	
Shipping Address.		_	_	_		_		_	_	_	_	_	_	
City			S	tate		_Zip			Te	lephor	e	_	_	
Mail to: Quarte NOTE: If you or registration car	wn DESQ	view ca	ll us for	a spe	cial upgr	ade							ew	

DITORY

NOV. 24, 1987



Quarterdeck Office Systems • 150 Pico Boulevard, Santa Monica, CA 90405 • (213) 392-9851

DESQview is a trademark of Quarterdeck Office Systems. AboveBoard is a trademark of Intel Corporation. Hayes is a trademark of Hayes MicroComputer Products Inc. IBM, PC, Personal System/2 and TopView are trademarks of International Business Machines Corporation. Microsoft Windows and MS are registered trademarks of Microsoft Corporation. Mouse Systems is a trademark of Metagraphics/Mouse Systems. RAMpage is a trademark of A ST Research, Inc. CEM is a trademark of Digital Research. Hercules is a trademark of Hercules.